Collective excitations in circular atomic configurations, and single-photon traps

Hanno Hammer

Department of Mathematics

University of Manchester Institute of Science and Technology (UMIST)

P.O. Box 88

Manchester M60 1QD

United Kingdom

(Dated: February 22, 2019)

Correlated excitations in a plane circular configuration of identical atoms with parallel dipole moments are investigated. The collective energy eigenstates, their level shifts and decay rates are computed utilizing a decomposition of the atomic state space into carrier spaces for the irreducible representations of the symmetry group \mathbb{Z}_N of the circle. It is shown that the index p of these representations can be used as a quantum number analogously to the orbital angular momentum quantum number l in hydrogen-like systems. Just as the hydrogen s-states are the only electronic wave functions which can occupy the central region of the Coulomb potential, the quasi-particle corresponding to a collective excitation of the atoms in the circle can occupy the central atom only for vanishing \mathbb{Z}_N quantum number p. If a central atom is present, the p=0 state splits into two and shows level-crossing at certain radii; in the regions between these radii, damped Rabi oscillations between two "extreme" p=0 configurations occur. The physical mechanisms behind super- and subradiance at a given radius and the divergence of the level shifts at small interatomic distances are discussed. It is shown that, beyond a certain critical number of atoms in the circle, the lifetime of the maximally subradiant state increases exponentially with the number of atoms in the configuration, making the system a natural candidate for a *single-photon trap*.

PACS numbers: 42.50.Fx, 32.80.-t, 33.80.-b

I. INTRODUCTION

When a collection of identical atoms is located such that their mutual distances are comparable to the wavelength of an atomic transition, the mode structure of the electromagnetic field is altered, at least for photon states whose energy lies in the neighbourhood of the associated atomic transition; at the same time, level shifts and spontaneous emission rates of the states in the atomic ensemble undergo changes. Furthermore, the atoms in the sample become entangled with each other as well as with the radiation field via photon exchange. The sample then occupies collective states whose associated spontaneous emission rates can be greater or smaller than the single-atom decay rate and are called *super*- or *sub*radiant, accordingly. For a collection of two-level atoms, this phenomenon was discovered as early as 1954 by Dicke [1].

Super- and subradiance in the near-field regime has been studied by a number of authors. Reviews of the subject were given in [2, 3]. The theory of subradiance in particular was treated in a four-paper series in [4–7]. Wigner functions, squeezing properties and decoherence of collective states in the near-field regime have been presented in [3, 8, 9], while triggering of sub- and superradiant states was shown to be possible in [10]. Experimentally, super- and subradiance have been observed in [11, 12].

In all these investigations the so-called "small-sample approximation" played a crucial role: Here the atoms are assumed to be so close together that they are all subject to the same phase of the radiation field. "Closeness" here is mea-

sured on a length scale whose unit is the wavelength λ of the dominant atomic transition under consideration. The small-sample approximation is then manifested by using an interaction Hamiltonian which is independent of the spatial location of the constituents, similar to a long-wavelength approximation. Thus, in this approximation, super- and subradiance appears to be a near-field phenomenon.

In this paper we perform a detailed investigation of the simply-excited correlated states observed in a planar circular configuration of atoms *beyond* the small-sample approximation: That is to say, we determine the level shifts and decay properties of correlated states for atomic ensembles in configurations with arbitrary radius of the circle, not restricted to the small-sample limit.

On utilizing a non-perturbative treatment by taking into account arbitrarily large numbers of one-photon-exchange events between the atoms of the sample we show in detail how the complex eigenvalues, and eigenstates, of the non-Hermitean channel Hamiltonian governing the dynamics in the radiationless subspace of simply-excited atomic states can be determined by group-theoretical methods, taking advantage of the fact that the system has a symmetry group \mathbb{Z}_N . The decomposition of the atomic state space into subspaces whose elements transform as irreducible basis vectors of the symmetry group simplifies the diagonalization of the Hamiltonian to such an extent that eigenvalues and eigenvectors in the radiationless subspace can be computed analytically. The physical mechanism determining super- or subradiance of a given eigenstate is then discussed. In particular, it is clarified that the divergence of level shifts for vanishing interatomic distance is due to the Coulomb dipole-dipole interaction only. Furthermore, we show that each of the collective eigenstates has certain ranges of the radius for which it can

be the maximally super- or subradiant state. We demonstrate that, for an ensemble with N outer atoms in the circle, there are 1) states which are insensitive to the presence of a central atom; this means that the associated wavefunctions, level shifts and decay rates of the quasi-particle describing the collective excitation do not change when the atom at the center is removed, simply because the latter is not occupied. There are only two states in a circular ensemble which occupy the central atom: we show that they are analogues of the s-state wave functions in hydrogen-like systems: Just as the s states carry angular momentum quantum number l = 0 and therefore transform under the identity representation of SO(3), our collective p = 0 states correspond to the identity representation of the symmetry group \mathbb{Z}_N ; and just as the s states are the only ones which are nonvanishing at the center-of-symmetry of the Coulomb potential in a hydrogen-like system, so are our p = 0states the only quasi-particle states which occupy the central atom at the center-of-symmetry of the circle. These two p = 0states for the configuration with central atom exhibit Rabi oscillations between two extreme configurations, one, in which only outer atoms are occupied, the other, in which only the central atom is excited. At certain radii the two levels cross, and no Rabi oscillations occur; in this case the population transfer between the two extreme configurations is inhibited. For other radii, the Rabi frequency is so much slower than the decay of the collective state as a whole, that the decay proceeds like an aperiodic "population swap". Finally we show numerically that, by increasing the number of atoms in the circle for fixed radius, we arrive at a domain where the minimal spontaneous decay rate in the sample decreases exponentially with the number of atoms in the circle. Such configurations therefore are natural candidates for *single-photon traps*.

In this work we do not study the most general collective states in an atomic ensemble but focus on those states which are coupled to **one** resonant photon only; we shall call these states simply-excited. The simply-excited uncorrelated states of the sample are given as $\dot{r}_1; g_2;$ N;0;g $::; \dot{g}_1; g_2;$ $_N$;0; \dot{e} $\sqrt[3]{N}$, where $\sqrt[3]{A}$, $\sqrt[3]{A}$ i denote the ground and excited level of the Ath atom, and Di is the radiative vacuum. These states are coupled to the continuum of one-photon states $\dot{g}_1;g_2$; G; ksi, where (ks) denote the wave vector and polarization of the photon. The uncorrelated states 1/2;0i are occupied by a sample of atoms for which the following is true: 1.) the atoms have infinite mutual distance; and 2.) precisely one of the N atoms is excited.

Now let us think of adiabatically decreasing the spatial separation of the atoms to finite distances; in this case the atoms will begin to "feel" each other via their mutual Coulomb (dipole-dipole) interaction and their coupling to the radiation field, and the states \$\frac{1}{2}.0\frac{1}{2}\text{ will no longer be the stationary energy eigenstates. Rather, the sample now occupies *collective* states

$$\dot{\mathcal{L}} i = \sum_{B=1}^{N} c_B \, \mathcal{B}; 0 i \quad ; \tag{1}$$

whose precise form will be derived below. We shall continue to call the states 'L'i "simply-excited" since they still contain

the energy of one resonant photon only, albeit in a collective way in which all atoms are entangled with each other as well as with the radiation field.

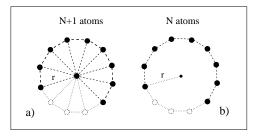


FIG. 1: The two circular configurations of N (+ 1) atoms which are examined: In configuration a), N outer atoms form a regular N-polygon with radius r, plus an atom at the center. Configuration b) is the same as a), but without the central element.

II. SPONTANEOUS DECAY AND LEVEL SHIFTS IN A SAMPLE OF CORRELATED ATOMS

We now present the details of the computation: Let us consider a physical system consisting of N neutral atoms, labelled by A = 1;2;...;N, each atom being localized around a fixed point \mathbf{R}_A in space. The quantities \mathbf{R}_A are c-numbers, not operators. The atoms are assumed to be identical, infinitely heavy, and having a spatial extent on the order of magnitude of a length scale a_0 . The point charges within each ensemble are labelled as $q_{A\alpha}$. The dynamics of this system coupled to the radiation field is governed by the Standard Hamiltonian of Nonrelativistic Quantum Electrodynamics [13]. With respect to wavelengths associated with optical transitions it is legitimate to ignore the spatial variation of the electromagnetic field over the extension a_0 of each atom, so that we may replace the field degrees of freedom A $(\mathbf{x}_{A\alpha};t)$ and $U(\mathbf{x}_{A\alpha};t)$ by $\mathbf{A}(\mathbf{R}_{\alpha};t)$ and $U(\mathbf{R}_{\alpha};t)$, respectively. This step constitutes the long-wavelength approximation. On the other hand, the charge ensembles A = 1;2;:::are assumed to have mutual distances $R_{AB} = {}_{1}\mathbf{R}_{A}$ \mathbf{R}_{B} jwhich are much larger than the typical extension a_0 of the atomic or molecular wavefunctions, so that wavefunctions belonging to different ensembles do not overlap. As a consequence, atomic operators associated with different ensembles commute,

$$[x_{A\alpha i}; p_{B\beta i}] = 0$$
 ; for $A \in B$: (2)

A unitary transformation, the *Göppert-Mayer transformation*, is now performed on the Standard Hamiltonian. This transformation maps states and operators into a different quantum picture, taking advantage of the fact that the radiation-matter interaction in the long-wavelength approximation no longer depends on the details of the atomic systems, but only on their electric (and possibly magnetic) multipoles. The lowest-order term is then the electric-dipole coupling term, so that the new

Hamiltonian, with the field operators in normal ordering, and omitting self-energy terms, is given by

$$H = \sum_{A} \sum_{\alpha} \frac{\mathbf{p}_{A\alpha}^{2}}{2 m_{A\alpha}} + \sum_{A} \sum_{\alpha \leq \beta} V_{A\alpha\beta} + \sum_{j} \hbar \omega_{j} a_{j}^{\dagger} a_{j}$$
 (3a)

$$\sum_{A} \mathbf{d}_{A} \quad \mathbf{E} \left(\mathbf{R}_{A} \right) = H_{0} + H_{I} \quad ; \tag{3b}$$

where the unperturbed Hamiltonian H_0 , given in (3a), contains the sum over atomic Hamiltonians H_{0A} including the Coulomb interaction $V_{A\alpha\beta}$ between the internal constituents of atoms A = 1; ...; N, but without the Coulomb dipole-dipole interaction V_{AB}^{dip} between atoms A and B, for $A \in B$; and the normallyordered radiation operators. The electric-dipole interaction is given in (3b), where $\mathbf{E}_{?}$ denotes the transverse electric field operator. The interatomic Coulomb dipole-dipole interaction V_{AB}^{dip} seems to be conspicuously absent in (3); however, it is a feature of the Göppert-Mayer transformation to transform this interaction into a part of the transverse electric field, so that the Coulomb interaction emerges when mean values of the electric field operator are taken with suitable states. Furthermore, since one "Coulomb-interaction-event" requires one emission followed by one absorption of a photon and hence at least two interactions H_I in a matrix element, we should expect the Coulomb dipole-dipole interaction to emerge in second-, and higher-order, perturbation theory, and even more so in a non-perturbative treatment, as performed in this work. This expectaion is confirmed, and is explained in formulae (25 - 27) below. This clarifies that the interatomic Coulomb interaction $V_{AB}^{\rm dip}$ is certainly contained in the Hamiltonian (3), albeit in a nonobvious way.

The process we study in this work consists of the radiative decay of a simply-excited correlated atomic state which is resonantly coupled to a continuum of one-photon states. For this reason, two-photon- or higher-photon-number processes can be expected to play a negligible role, so that it is admissible to truncate the possible quantum states of the radiation field to one-photon states ksi, and the vacuum 1 Furthermore, the simply-excited states of the atomic sample are all radiationless, i.e., there are no photons as spectators in the radiation field. Conversely, if a one-photon state in the radiation field is occupied, the atomic sample can be expected to be in the joint ground state Gi g_1, \dots, g_N i. The last two statements imply that inherently nonresonant processes such as the decay of the atomic sample accompanied by absorption of a photon etc. are consistently neglected; this step is usually called the rotating-wave approximation [14]. Thus, amongst the admissible single-photon transitions of our correlated atomic sample,

$$\mathcal{C}i! \mathcal{G}; \mathbf{k}si ;$$
 (4a)

$$\mathcal{C}i! \not AB; ksi :$$
 (4b)

we ignore processes (4b), which are the "non-rotating" ones.

The above reasoning clarifies that, in the rotating-wave approximation, the state space of our joint system atoms+radiation is spanned by the simply-excited radiationless states 3/0, and the continuum of one-photon states

 \mathcal{G} ; ksi; all other states are neglected. The states under consideration are eigenstates of the unperturbed Hamiltonian H_0 . We now split the state space into a radiationless subspace, spanned by the simply-excited states \mathcal{A} ; 0i, and the subspace of one-photon states \mathcal{G} ; ksi. The projector Q onto the radiationless subspace is

$$Q = \sum_{A=1}^{N} \frac{1}{2}A;0 \text{ i} h A;0 \text{ j} ; \qquad (5)$$

while P denotes the projector onto the subspace of one-photon states $G:\mathbf{k}s$:

We now formulate the decay of a given simply-excited correlated state \mathcal{L} into the continuum of one-photon states: Let U(t;0) be the evolution operator associated with the Hamiltonian (3) in the Schrödinger picture, and let us assume that, at time t=0, the atomic sample is in a correlated state, the radiation field is in the vacuum state \mathfrak{D} i, and no correlations between atoms and radiation are present, so that the state vector of the total system is $\mathfrak{W}_{t=0}$ i = \mathfrak{L} i. We wish to compute the probability that the radiation at time t>0 is still trapped in the system; in other words, the probability that the system at time t can be found within the radiationless Q-space,

$$P(t) = \sum_{A=1}^{N} h_{C} j U^{\dagger}(t;0) j A;0 i A;0 j U(t;0) j C i : (6)$$

The evolution operator U(t;0) can be expressed as a Fourier transform over the Green operator, so that, for t > 0,

$$hA;0;U(t;0);\mathcal{C}i = \sum_{B=1}^{N} \frac{1}{2\pi i}^{Z} dE e^{-\frac{i}{\hbar}Et}$$

$$hA;0;QG(E)Q;\mathcal{B};0ic_{B};$$
(7)

where we have used eq. (1). We see that the central quantity is the Q-space Green operator $QG(E_+)Q$, which can be computed by standard methods as

$$QG(z)Q = Q \quad z \quad H_0 \quad QHQ$$

$$QHP(z \quad H_0 \quad PHP)^{-1}PH_IQ \qquad (8)$$

In the case at hand, the *P*-space is spanned by one-photon states only, so that $PH_1P = 0$. Then we see that the *Q*-space Green operator QG(z)Q contains the energy-dependent non-Hermitean *Q*-channel Hamiltonian

$$Q\mathcal{H}(z)Q = H_0 + QH_IP(z - H_0)^{-1}PH_IQ \quad : \qquad (9)$$

The left and right eigenvectors of $\mathcal{H}(z)$,

$$hp ;zj\mathcal{H}(z) = \Lambda_p(z) hp ;zj ; \qquad (10a)$$

$$\mathcal{H}(z) \dot{p}_i z \dot{1} = \Lambda_p(z) \dot{p}_i z \dot{1}$$
; (10b)

satisfy a generalized orthonormality relation [15],

$$hp ;zjq;zi = \delta_{pq} ; \qquad (10c)$$

while the Q-space completeness is expressed as

$$Q = \sum_{p} \dot{p} z ihp zj : \qquad (10d)$$

The projector property, $Q^2 = Q$, immediately follows from (10c) and (10d).

Relations (10) can be used to write

$$\mathcal{H}(z) = \sum_{p} \dot{p}_{i} z i \Lambda_{p}(z) h p_{i} z j_{i}; \qquad (11)$$

while the Q-space Green operator now can be written as

$$QG(z)Q = z \quad \mathcal{H}(z) \quad \stackrel{1}{=} \sum_{p=1}^{N} \frac{\dot{p}_{i}z \text{ih}p_{i}z \text{j}}{z \Lambda_{p}(z)} \quad : \quad (12)$$

If this is inserted into (7) for $z = E + i\epsilon$ we obtain an expression for the transition amplitude which is still exact. Let us now consider the expression (12) in the neighbourhood of the unperturbed initial energy E_i ,

$$E_i = (N - 1)$$
 $_g E_i E_e = E_G + E_{eg}$; (13a)

$$E_G = N \quad E \quad ; \tag{13b}$$

$$E_{eg} = E_e \quad E_g \quad \hbar c k_{eg} \quad : \tag{13c}$$

It can be expected that the variation of QG(z)Q near $z = E + i\varepsilon$ due to the quasi-resonant behaviour of the denominator is much stronger than the variation due to the functional dependence $z \in \mathcal{H}(z)$; for this reason, $\mathcal{H}(z)$ can be replaced by its value $\mathcal{H}(E_{i+})$ at the dominant energy of the process under consideration. Then (12) becomes

$$QG(z)Q'$$
 z $\mathcal{H}(E_{i+})$ $=\sum_{p=1}^{N}\frac{\dot{p}_{i}E_{i+} \text{ in } p_{i}E_{i+} \text{ j}}{z \Lambda_{p}(E_{i+})}$:

We need the matrix representation of this operator in the uncorrelated basis A;0± Let us abbreviate

$$\mathcal{C}_{p}$$
i \mathcal{P}_{i} ; \mathcal{C}_{p} \mathcal{C}_{p} \mathcal{C}_{i+} ; \mathcal{C}_{p} \mathcal{C}_{i+} ; \mathcal{C}_{p} \mathcal{C}_{i+}) : (15)

Then the matrix of (14) in the basis ‡4;0i is given by

$$A_{i} = \frac{1}{2} \frac{1}$$

When (16) is inserted into (7), the Fourier integral can be performed by means of the method of residues, since the complex eigenvalues Λ_p are now energy-independent. We note that the eigenvalues Λ_p are generally complex, and all imaginary parts must be *negative*,

$$\operatorname{Im} \Lambda_p < 0 \quad \text{for all } p = 1; \dots; N \quad ; \tag{17}$$

since all states in the Q-space have a finite lifetime and therefore must eventually decay; this carries over into the condition (17). The result for the transition amplitude is then

$$hA;0 \not U \notin (0) \not C i = \sum_{Bp} hA;0 \not C_p i C_p B;0 i C_B e^{-\frac{i}{\hbar}\Lambda_p t} :$$

$$\tag{18}$$

We now go back to equation (9) for the non-Hermitean Q-channel Hamiltonian. At the dominant energy $E_{i+} = E_i + i\varepsilon$ we can write

$$\mathcal{H}\left(E_{i+}\right) = QH_0Q + \hbar\Delta\left(E_i\right) \quad i\frac{\hbar}{2}\Gamma\left(E_i\right) \quad ; \tag{19}$$

where $\Delta(E_i)$ contains the level shifts in the Q-space, while $\Gamma(E_i)$ contains the (spontaneous) decay characteristics. In terms of the uncorrelated basis A_i 01 we have

$$hA;0\;j\mathcal{H}(E_{+})\;\mathcal{B};0\;i=$$

$$=E_{i}\delta_{AB}+\hbar\Delta_{AB}(E_{i})\qquad i\frac{\hbar}{2}\Gamma_{AB}(E_{i})\qquad ; \tag{20a}$$

where

$$\hbar\Delta_{AB}(E) \qquad \mathcal{P} \quad d^{3}k \sum_{s=1}^{2} \frac{\mathrm{i}A;0\;\mathrm{j}H_{I}\;\mathrm{j}G;\mathbf{k}s\;\mathrm{i}\mathrm{i}G;\mathbf{k}s\;\mathrm{j}H_{I}\;\mathcal{B};0\;\mathrm{i}}{E\;E_{G}\;\hbar\omega} \quad ; \tag{20b}$$

$$\frac{\hbar}{2}\Gamma_{AB}(E) \qquad \pi^{Z} \qquad d^{3}k \sum_{s=1}^{2} \operatorname{hA}; 0 \, jH_{I} \, jG; \mathbf{k}s \, \mathbf{j}H_{I} \, \mathcal{B}; 0 \, \mathbf{i} \, \delta \, (E - E_{G} - \hbar \omega) \quad : \tag{20c}$$

The initial energy is $E_i = E_G + \hbar c k_{eg}$, where k_{eg} is defined in (13c). The decay matrix at the initial energy can be computed

by integrating out the delta function,

$$\Gamma_{AB}(E_i) = \Gamma D_1(k_{eg}R_{AB})$$
 ; (21a)

$$\Gamma = \frac{d^2 k_{eg}^3}{3\pi\epsilon_0 \hbar} \quad ; \tag{21b}$$

$$D_1(X) = \frac{3}{2} \frac{\sin X}{X} + \frac{\cos X}{X^2} \frac{\sin X}{X^3}$$
; (21c)

[Remark: In the more general case of arbitrarily aligned atoms there are two correlation functions D_1 ; D_2 emerging in the decay matrix rather than just one. This is indicated by our denotation. For parallely aligned atoms, the contribution of D_2 vanishes.]

A function similar to D_1 , but within a classical context, is the dyadic Green function of the electromagnetic field [16].

The level-shift matrix Δ_{AB} and the decay matrix Γ_{AB} are connected by a dispersion relation which, for the case at hand, reads

$$\Delta_{AB}(E) = \frac{1}{2\pi} \int_{0}^{2\infty} dE^{0} \mathcal{P} \frac{\Gamma_{AB}(E_G + E^{0})}{E E_G E^{0}} : \qquad (22)$$

The energy $E_G = N$ Eof the unperturbed joint atomic ground state will be negative in general. Using (22) the level shifts can be computed using appropriate complex contour integrals,

$$\Delta_{AB} (E_i) = \frac{d^2}{6\pi\epsilon_0 \hbar} k_{eg}^3 S(k_{eg} R_{AB}) =$$

$$= \frac{1}{2} \Gamma S(k_{eg} R_{AB}) ; \qquad (23a)$$

$$S(X) = \frac{3}{2} \frac{\cos X}{X} \frac{\sin X}{X^2} \frac{\cos X}{X^3}$$
: (23b)

The spatial dependence of the correlations between the atoms is now fully contained in the functions D_1 (X) ("decay") and S (X) ("shift"). Both functions D_1 and S tend to zero as X! ∞ ; this is clear on physical grounds, since $X = \frac{2\pi \Re_A \Re_B j}{\lambda_{eg}}$ implies that the interatomic distance tends to infinity in this limit, in which case all correlations between the atoms must cease to exist. The only exception of course is the self-correlation of atom A with itself, as expressed by the fact that the diagonal elements Γ_{AA} are equal to one at each distance. Thus, the decay matrix Γ_{AB} tends to Γ 1 as X! ∞ , implying that the spontaneous emission rate for any simply-excited collective state \mathcal{L} i tends to the single-atom rate Γ in this limit, as expected.

Now we study the opposite limit: The decay matrix Γ_{AB} has a well-defined limit for vanishing interatomic distance, since

$$\lim_{X \to 0} D_1(X) = 1 \quad ; \tag{24}$$

and as a consequence, Γ_{AB} ! Γ 8*A*; *B* in this limit. The reason for this behaviour is as follows: The limit X! 0 defines the *small-sample limit*, in which all atomic dipoles are within each other's near zone. It is easy to compute that, in this limit, their degree of correlation is proportional to the cosine \mathbf{e}_A where \mathbf{e}_A and \mathbf{e}_B are unit vectors in the direction of the atomic dipoles. Thus, in the small-sample approximation, parallely aligned dipoles are maximally correlated while dipoles oriented perpendicularly are not correlated at all. Since all atoms in our sample are parallel, the above result can be understood.

On the other hand, the function S(X) diverges in the limit $X \,! \, 0$. The reason for this divergence is different depending on whether off-diagonal or diagonal elements of Δ_{AB} are considered. Let us first study the off-diagonal case:

Here, $R_{AB} \in 0$, and we can rewrite (23a) in the form

$$\Delta_{AB} (E_i) = \frac{d^2}{4\pi\epsilon_0 \hbar} \frac{1}{R_{AB}^3} f(R_{AB}) \quad ; \tag{25}$$

where $f(R_{AB})$ is an analytic function of R_{AB} which tends to one as R_{AB} tends to zero. This last result should be compared with the Coulomb dipole-dipole interaction between the two atoms A and B,

$$V_{AB}^{\text{dip}} = \frac{\mathbf{d}_A \quad \mathbf{d} \quad 3 \quad (\mathbf{d}_A \quad \mathbf{g}_B) \quad (\mathbf{d}_B \quad \mathbf{g}_B)}{4\pi\epsilon_0 R_{AB}^3} \quad : \tag{26a}$$

For two classical dipoles which are parallel, $\mathbf{d}_A = \mathbf{d} = d^2$, and which are aligned perpendicularly to their axis \mathbf{e}_{AB} of connection, $\mathbf{d}_A = \mathbf{e}_B = \mathbf{d}_B = \mathbf{e}_B = 0$, (26a) takes the simpler form

$$V_{AB}^{\text{dip}}(R_{AB}) = \frac{d^2}{4\pi\epsilon_0 R_{AB}^3}$$
: (26b)

It then follows that the level shifts in (25) indeed contain the dipole-dipole Coulomb interaction between the charged ensembles A and B, since eq. (26b) is contained as a factor in the off-diagonal matrix element $\hbar\Delta_{AB}$ (E_i) describing the level shift of the system due to the coupling to the radiative degrees of freedom *as well as* the dipole-dipole Coulomb interaction between atoms A and B. So we could indeed write

$$\hbar\Delta_{AB}(E_i) = V_{AB}^{\text{dip}}(R_{AB}) \quad f(R_B) \quad ; \tag{27}$$

where f now contains the effect of the purely radiative degrees of freedom. As mentioned above, in the limit R_{AB} ! 0 we have $f(R_{AB})$! 1; eq. (27) then implies that

$$\lim_{R_{AB} \downarrow 0} \hbar \Delta_{AB} (E_i) = \lim_{R_{AB} \downarrow 0} V_{AB}^{\text{dip}} (R_{AB}) \quad ; \quad A \in B \quad ; \quad (28)$$

in other words, the divergence of the off-diagonal elements in the level-shift matrix is caused by the Coulomb interaction only.

We now turn to discuss the behaviour of the diagonal elements Δ_{AA} : These quantities are infinite, since $R_{AA} = 0$. It is interesting to see that this divergence remains even if only a single atom is considered. This means that the physical reason for this divergence cannot lie in the presence of the other atoms, but must have to do with the inevitable coupling of the atom to the longitudinal and transverse degrees of freedom of the radiation field. Two physical reasons for the divergence come to mind: The first follows from our analysis (25 - 27)of the off-diagonal matrix elements of Δ , from which we learn that part of the divergence comes from the Coulomb dipole self-energy of atom A. The other contribution to the selfenergy is associated with emission and reabsorption of virtual photons of the dipole which is an ongoing process even if only one atom is embedded in the vacuum. It emerges explicitly as a radiative dipole self-energy (an infinite c-number term),

when the Göppert-Mayer transformation is performed on the Standard Hamiltonian. These processes are usually summarized by saying that the energy levels, together with the states, undergo *radiative corrections*.

Another way of saying the same is that the unperturbed states are not really the true physical states; rather, they are abstract constructions whose coupling to the continuum of radiation modes shifts their unperturbed energy by an infinite, but *unobservable* amount, an effect which is well-known in Quantum Field Theory [17–22]. This amount must be absorbed into the definition of the unperturbed energy, so that the energy of the unperturbed states A_i 0 ibecomes *renormalized*. In particular, for the energy E_i of the initial state $y_{t=0}$ i = y_t i we have

$$E_{i} \quad ! \quad E_{i} \quad \lim_{X \downarrow 0} \hbar \Delta_{AA} (E_{i})$$

$$= E_{i} \quad \frac{\hbar}{2} \Gamma (k_{eg}) \lim_{X \downarrow 0} S(X) \quad E_{i} \quad ;$$
(29)

where E_i is now assumed to have a finite value, namely the value unperturbed by the presence of N-1 other atoms; as a consequence, E_i must be assumed to have been infinite in the first place.

We now see that the level shifts have two independent physical reasons: The first contribution to the shift comes from the coupling of each atom to the zero-point fluctuations in the radiation field and from the Coulomb self-interaction, which gives rise to energy-renormalization of the levels; this shift exists whether or not other atoms are present. The second contribution is due to interatomic interactions, namely, the Coulomb dipole-dipole interaction and the radiative interaction between distinct atoms.

This discussion clarifies that the renormalization of the unperturbed energy levels is equivalent to subtracting from Δ_{AB} the diagonal matrix whose diagonal elements are given by $\lim_{N\to 0} \Delta_{AA} (E_i)$, which amounts to a redefinition

$$\Delta_{AB}(\mathcal{E}_i) \quad ! \, \mathfrak{A}_{AB}(\mathcal{E}_i) \qquad \begin{array}{c} (\\ \Delta_{AB}(\mathcal{E}_i) \\ 0 \end{array} ; \quad A \in \mathcal{B}; \\ (30)$$

As a consequence, the only observable level-shifts are now those due to *inter*atomic interactions.

Using the functions D_1 and S we can now express the matrix element (20a) as

$$\begin{array}{ccc}
& & \text{A}; 0 \text{ j} \mathcal{H} (E_i) \mathcal{B}; 0 \text{ i} = \\
\geqslant & & \frac{\hbar \Gamma}{2} \quad S (k_{eg} R_{AB}) + i D_1 (k_{eg} R_{AB}) \quad ; A \in B; \\
\geqslant & & \qquad E_i \quad i \frac{\hbar \Gamma}{2} \qquad ; A = B :
\end{array} \tag{31}$$

This can be written in the form

$$hA_iOj\mathcal{H}(E_i)\mathcal{B}_iOi=E_i\mathbb{1}_N\quad \frac{\hbar\Gamma}{2}\mathcal{R}\quad ; \qquad (32a)$$

$$\mathcal{R} = \overset{0}{\overset{}_{\mathbf{C}}} \overset{i}{\overset{}_{\mathbf{C}}} \overset{S+iD_1}{\overset{i}{\overset{}_{\mathbf{C}}}} \overset{1}{\overset{C}{\overset{}_{\mathbf{C}}}} \overset{C}{\overset{}_{\mathbf{C}}} = \mathcal{R}^T : \qquad (32b)$$

From (32b) we see that the matrix elements \mathcal{R}_{AB} are determined by the function $M(X) = S(X) + iD_1(X)$, which can be determined from (21c) and (23b) to be

$$M(X)$$
 $S(X) + iD_1(X) =$

$$= \frac{3}{2}e^{iX} \frac{1}{X} + \frac{i}{X^2} \frac{1}{X^3} :$$
 (33)

Evidently, if we have found the left/right eigenvectors of \mathcal{R} , then we have diagonalized the whole channel Hamiltonian, for μ_p is an eigenvalue of \mathcal{R} if and only if

$$E_i = \frac{\hbar\Gamma}{2}\mu_p \tag{34}$$

is an eigenvalue of $E_i \mathbb{1}_N$ $\frac{\hbar\Gamma}{2} \mathcal{R}$. It follows from eq. (11) that the matrix of the channel Hamiltonian $\mathcal{H}(E_i)$ in the basis \mathcal{H}_i ;0ican be written as

$$hA_{i}0j\mathcal{H}(E_{i})\mathcal{B}_{i}0i=$$

$$=\sum_{p=1}^{N}hA_{i}0j\mathcal{C}_{p}i\mathcal{E}_{i}\frac{\hbar\Gamma(k_{eg})}{2}\mu_{p}\mathcal{C}_{p}\mathcal{B}_{i}0i:$$

$$(35)$$

We must be aware that E_i has been renormalized by an infinite amount and is now to be regarded as the finite, physically meaningful energy of the simply-excited atomic sample when all interatomic distances are infinite. This also means that we have to redefine all previous occurrences of E_i by E_i ! E_i . A comparison of (35) with (20a) now shows that the quantities $\frac{\hbar\Gamma}{2}\mu_p$ are the right eigenvalues of the matrix

$$\hbar \mathfrak{A}_{AB}(E_i) \quad \frac{\hbar}{2} \Gamma_{AB}(E_i) \quad : \tag{36}$$

It is therefore appropriate to denote the real and imaginary parts of these eigenvalues according to

$$\frac{\hbar\Gamma}{2} \operatorname{Re}\mu_p + i\operatorname{Im}\mu_p = \hbar \mathfrak{A}_p \quad \stackrel{\hbar}{\stackrel{\cdot}{\sim}} \Gamma_p \quad ; \qquad (37)$$

and hence

$$\mathfrak{A}_p = \frac{\Gamma}{2} \operatorname{Re} \mu_p \quad ; \tag{38a}$$

$$\Gamma_p = \Gamma \operatorname{Im} \mu_p \quad ; \tag{38b}$$

where \mathfrak{A}_a now denotes the renormalized level-shifts. A comparison of (35) with (11), on the other hand, shows that the quantities in curly brackets in (35) are equal to Λ_p . From (35, 36, 37) it then follows that Λ_p should be decomposed according to

$$\Lambda_p = \mathcal{E}_i + \hbar \mathfrak{A}_p \quad \frac{\hbar}{2} \Gamma_p \quad ; \tag{39a}$$

$$\Gamma_p > 0$$
 ; (39b)

where all imaginary parts Γ_p must be positive due to (17).

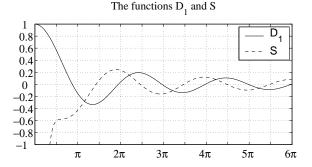


FIG. 2: Plots of the correlation functions $D_1(X)$ and S(X) which are responsible for spontaneous decay ("D") and level shifts ("S"), respectively. D_1 becomes maximal at zero interatomic distance while S tends to minus infinity there, due to Coulomb- and radiative self-energy of the atomic dipole. Both functions tend to zero as $X \,! \, \infty$, expressing the fact that any kind of correlation must cease to exist for infinite distance.

We now insert (39) into equation (18) for the transition amplitude and compute our target quantity, namely the probability P(t) for the atomic sample at time t > 0 to be found in the radiationless Q-space, as defined in (6); the result is

$$P(t) = \sum_{B_1, B_2} c_{B_2} P_{B_2B_1} c_{B_1} ; \qquad (40a)$$

$$P_{B_2B_1} = \sum_{A; p_1; p_2 = 1}^{N} h_{B_2; 0} j C_{p_2} h_{C_{p_2}} j A; 0 i e^{i (3p_2 - 3p_1)t}$$

$$e^{-\frac{1}{2} (\Gamma_{p_1} + \Gamma_{p_2})t} h_{A; 0} j C_{p_1} i C_{p_1} B_1; 0 i : (40b)$$

For the given radius r, number of atoms N, and configuration (a) or (b), let Λ_{\min} be the eigenvalue with the smallest decay rate,

$$\Gamma_{\min}$$
 Γ_p for all $p = 1; \dots; N$: (41)

Then the associated correlated state

$$\dot{\mathcal{L}}i = \frac{1}{P - \frac{1}{W_{min} \dot{\mathcal{L}}_{min} \dot{\mathbf{I}}}} \dot{\mathcal{L}}_{min} \dot{\mathbf{I}}$$
 (42)

is the most stable one with respect to spontaneous decay [saying nothing about stability against environmental perturbations], and hence is a candidate for a single-photon trap.

III. CYCLIC SYMMETRY OF THE CIRCULAR ATOMIC CONFIGURATIONS

We now construct the eigenvectors $\mathcal{L}_p \text{iof } \mathcal{H}(E_i)$ explicitly by group-theoretical means, taking advantage of the fact that the system has a cyclic symmetry group

$$G = e; T; T^2; \dots; T^{N-1}$$
 ; (43a)

$$T^N = e ; (43b)$$

where the generator T is realized by a (passive) rotation at the angle $2\pi = N$ about the symmetry axis of the circle, and N is the

$$\Gamma^{p} T^{A} = \exp \frac{2\pi i p A}{N}$$
 ; $A = 1;2;:::;N$; (44)

where

$$p = 0;1;:::;N 1 : (45)$$

The atoms are located at the center and along the perimeter of a circle with radius r such that

$$\mathbf{R}_{z} = (0;0) ;$$

$$\mathbf{R}_{A} = r \cos \frac{2\pi (A - 1)}{N}; \sin \frac{2\pi (A - 1)}{N} ; \qquad (46)$$

$$A = 1; \dots; N :$$

As mentioned above, the basic symmetry operation in our system is the shift T, corresponding to a *passive* rotation T_c about the symmetry axis by an angle 2π =N. T_c transforms the coordinates \mathbf{R}_A of the outer atoms and the central atom \mathbf{R}_z according to

$$T_c \mathbf{R}_A = \mathbf{R}_{A-1}$$
 ; $N+1=1 \mod N$;
 $T_c \mathbf{R}_Z = \mathbf{R}_Z$: (47)

Here \mathbf{R} denotes the triple of coordinates with respect to an orthonormal basis which undergoes rotation, and not the invariant vector.

Next we need to construct the action of the unitary operator T associated with the coordinate transformation T_c given in (47) on the state vectors of the system. T operates on the atomic degrees of freedom only, so we can ignore the photon states for the time being. It is sufficient to specify the action of T on product states; superscripts denote the label of the atoms:

$$T \quad \psi_{i_{z}}^{z} \quad \psi_{i_{1}}^{1} \qquad \qquad \psi_{i_{N}}^{N} = \\ E \qquad \qquad E \qquad \qquad E \qquad \qquad E \qquad (48)$$

$$= \psi_{i_{z}}^{z} \quad \psi_{i_{2}}^{1} \qquad \qquad \psi_{i_{N}}^{N} \quad 1 \qquad \psi_{i_{1}}^{N} \quad :$$

This action derives from eq. (47), and preserves the subspaces of any given degree of excitation. On the single-excitation subspace, T acts according to

$$T \not\exists i = \not\exists i \quad i \quad ;$$

$$T \not\exists i = \not\exists i \quad ;$$

$$(49)$$

and hence has the matrix elements

$$T_{AB} = hA jT \mathcal{B}i = \delta_{A;B} :$$
 (50)

The matrix of the operator T in the uncorrelated basis in the

single-excitation subspace is therefore

$$T = \begin{bmatrix} 0 & 1 & 0 & 0 & 0 & 0 & 0 & 1 \\ 0 & 0 & 1 & 0 & 0 & 0 & 0 & 0 \\ 0 & 0 & 0 & 1 & 0 & 0 & 0 & 0 \\ \vdots & \vdots & \vdots & \ddots & \ddots & \vdots & \vdots & \vdots \\ 0 & 0 & 0 & 0 & 0 & 0 & 1 & A \\ 0 & 1 & 0 & 0 & 0 & 0 & 0 \end{bmatrix}$$

$$(51)$$

The inverse is given by the transposed matrix, $T^{-1} = T^{T}$, expressing the fact that T is a unitary operator.

Eqs. (49) are consistent with the transformation behaviour of a scalar wave function: Suppose that $\psi(\mathbf{x}) = h\mathbf{x} + \psi \mathbf{i}$ is a wave function in the coordinate system \mathbf{x} , and $T_c\mathbf{x} = \mathbf{x}^0$ is a coordinate transformation. The wave function is a scalar under the associated unitary transformation T on the state space if, in the new coordinates \mathbf{x}^0 , the new state vector \mathbf{y}^0 **i** with wave function $\psi^0(\mathbf{x}^0) = hT_c\mathbf{x} + T\psi$ is satisfies

$$\psi^{0}(\mathbf{x}^{0}) = \psi(\mathbf{x}) \quad ; \tag{52a}$$

and as a consequence

$$T \dot{\mathbf{x}} = \mathcal{T}_c \mathbf{x} i :$$
 (52b)

This should be compared with the case of the simply-excited correlated states at hand: Here we can consider the sites \mathbf{R}_{z} ; \mathbf{R}_{A} of the atoms as discrete locations analogous to the parameters \mathbf{x} in (52b). The simply-excited state \mathcal{L}_{i} may be regarded to describe a scalar quasi-particle for which the states Ti; Ai are the analogues of the state vectors *xi for an ordinary spinless particle. The transformations (47) then imply (49), in full analogy to (52b).

The channel Hamiltonians of both configurations are invariant under this transformation,

$$T^{-1}\mathcal{H}T = \mathcal{H}$$
 ; $T^{-1}\mathcal{R}T = \mathcal{R}$; (53)

where the matrix \mathcal{R} was defined in eq. (32b). Relations (53) can be proven as follows: The matrix \mathcal{R} is symmetric by construction, and, for configuration (a), has components

$$\mathcal{R} = \begin{bmatrix} i & \mathcal{R}_{z1} & \mathcal{R}_{z2} & & & 1\\ \mathcal{R}_{1z} & i & \mathcal{R}_{12} & & & 1N & \mathcal{C} \mathcal{R} \\ \mathcal{R}_{2z} & \mathcal{R}_{21} & i & & \vdots & \mathcal{C} \\ \vdots & \vdots & & \ddots & \vdots & \mathcal{C} \\ \mathcal{R}_{Nz} & \mathcal{R}_{N1} & \mathcal{R}_{N2} & & i \end{bmatrix}$$

$$(54)$$

such that

$$\mathcal{R}_{z1} = \mathcal{R}_{z2} = z \mathcal{R} \mathcal{R}_{z}$$
 (55a)

$$\mathcal{R}_{A:B} = \mathcal{R}_{A+C:B+C} \quad \text{for} \quad 1 \quad A:B \quad N \quad ; \tag{55b}$$

where in (55b) all indices are to be taken modulo N. The relations (55) follow from the fact that

$$R_{71} = R_{72} = r$$
; (56a)

$$R_{z1} = R_{z2} = \sum_{zN} = Rr$$
; (56a)
 $R_{AB} = R_{A+C;B+C}$ for 1 $A;B$ N ; (56b)

and arbitrary C, where r is the radius of the circle. If the matrix representation (51) of the operator T is used on (54) we obtain (53). Similarly, for the configuration (b) without central atom, the relevant operators are given by the lower right block matrices in eqs. (51) and (54), so that again (53) holds. Thus, we have proven that the generator T of the cyclic group \mathbb{Z}_N commutes with the matrix \mathcal{R} , and hence with the (non-Hermitean) channel Hamiltonian $\mathcal{H}(E_i)$, at least on the single-excitation subspace; but these arguments can easily be extended to show that T and \mathcal{H} commute on all subspaces. Hence we have

h i h i
$$T; \mathcal{R}_{\cdot} = 0 \quad ; \quad T; \mathcal{H} = 0 \quad : \quad (57)$$

Just as in the case of Hermitean operators, the commutativity (57) implies the existence of a common system of eigenvectors of \mathcal{H} and T: Suppose that v is an eigenvector of T, regarded as a complex column vector of dimension N or (N + 1), with eigenvalue t, so that Tv = tv. Then

$$T \mathcal{H}v = t \mathcal{H}v \qquad ; \tag{58}$$

where we have used (57). Eq. (58) says that $\mathcal H$ preserves all eigenspaces of T, i.e. if T (t) is the subspace corresponding to the eigenvalue t, then

$$\mathcal{H} \mathsf{T} (t) \quad \mathsf{T} (t) : \tag{59}$$

On the other hand we must have $T^A v = t^A v$, and in particular

$$v = 1 v = T^N v = t^N v$$
 ; (60)

from which it follows that

$$t = \exp \frac{2\pi i p}{N} = \Gamma^p (T) \tag{61}$$

for some $p \ge f0;1;...;N$ 1q, and we see that the eigenvalues of T are just the one-dimensional matrices Γ^p , eq. (44), of the irreducible representations of the cyclic group \mathbb{Z}_N . Accordingly, we can label the eigenspaces of T by the index p of the \mathbb{T}^p . representation as T (t)

We see that the eigenvectors v of T in the state space of the atomic system satisfy $Tv = \Gamma^p(T)v$ and therefore span carrier spaces for the irreducible representations (44) of the symmetry group. Since T is unitary, these carrier spaces are orthogonal, and their direct sum is the total atomic state space. Since the channel Hamiltonian $\mathcal H$ preserves the eigenspaces T^p of T according to (59) we have found a method to simplify the diagonalization of \mathcal{H} :

1. We first determine the eigenspaces T^p of T on the state space of the atomic degrees of freedom. These eigenspaces are comprised by vectors v each of which transforms as a basis vector for a definite irreducible representation $\Gamma^p(T)$ of the symmetry group \mathbb{Z}_N ,

$$Tv = \Gamma^p(T)v$$
 for all $v 2 T^p$: (62)

2. The channel Hamiltonian \mathcal{H} preserves each eigenspace \mathbb{T}^p , so that we can diagonalize \mathcal{H} on each \mathbb{T}^p separately.

Since the eigenspaces T^p are smaller in dimension than the original state space we can expect a significant simplification of the diagonalization procedure for \mathcal{H} . This will be explicitly demonstrated in the following sections.

IV. EIGENSPACES OF THE GENERATOR T OF THE SYMMETRY GROUP

We now construct the eigenspaces T^p of T on the single-excitation subspaces of the atomic systems with and without a central atom. These eigenspaces may be constructed by a standard procedure [23] by writing down the projection operators \mathcal{P}^p onto T^p on the state space of atomic degrees of freedom. These projectors have the following property: Given an arbitrary element \mathcal{L} of the (single-excitation) state space, its image \mathcal{P}^p \mathcal{L} it transforms like a basis vector for the one-dimensional unitary irreducible representation Γ^p (T) defined in (44),

$$T^{A} \mathcal{P}^{p} \mathcal{L}_{i} = \Gamma^{p} T^{A} \mathcal{P}^{p} \mathcal{L}_{i} =$$

$$= \exp \frac{2\pi i p A}{N} \mathcal{P}^{p} \mathcal{L}_{i} : \qquad (63)$$

For the cyclic group \mathbb{Z}_N at hand, the projectors are defined by [23]

$$\mathcal{P}^{p} = \frac{1}{N} \sum_{A=0}^{N-1} \Gamma^{p} \quad T^{A} \qquad T^{A} =$$

$$= \frac{1}{N} \sum_{A=0}^{N-1} \exp \frac{2\pi i pA}{N} \quad T^{A} \quad ; \tag{64a}$$

where the action of T was defined in (49). In (64a), p ranges between 0 and (N-1) and covers all irreducible representations. The fact that T is unitary implies that the \mathcal{P}^p are Hermitean and have the projector property

$$\mathcal{P}^p \mathcal{P}^q = \delta_{pq} \mathcal{P}^p$$
 : (64b)

The sum over all \mathcal{P}^p gives the identity on the atomic state space,

$$\sum_{p=0}^{N-1} \mathcal{P}^p = 1 \quad : \tag{64c}$$

The completeness relation (64c) implies that the state space of the atomic system may be spanned by a basis such that each of its members transforms as a basis vector (63) of an irreducible multiplet (In the present case, all multiplets are singlets, since all Γ^p are one-dimensional).

We now construct such a basis in the single-excitation subspace of the atomic state space which has dimension (N + 1) for configuration (a) and N for configuration (b). We first treat case (a): We start with an arbitrary correlated state $\mathcal{L}i$,

$$\dot{\mathcal{C}}_{i} = c_z \dot{\mathcal{I}}_{i}; 0 \dot{\mathbf{I}} + \sum_{A=1}^{N} c_A \dot{\mathcal{A}}_{i}; 0 \dot{\mathbf{I}} ;$$
(65)

and apply the projector \mathcal{P}^p ; the result is

$$\mathcal{P}^{p} \mathcal{C}i = \begin{pmatrix} 1 \\ N \\ N \end{pmatrix} \sum_{A=0}^{N-1} \exp \left(\frac{2\pi i p A}{N} \right) c_{z} \mathcal{I};0i + \begin{pmatrix} 1 \\ N \\ N \end{pmatrix} \sum_{B=1}^{N} \exp \left(\frac{2\pi i p B}{N} \right) c_{B}$$

$$\sum_{A=1}^{N} \exp \left(\frac{2\pi i p A}{N} \right) \mathcal{I};0i :$$
(66)

The factor before c_z is equal to δ_{p0} ; thus we see that the general form of a normalized basis vector carrying the irreducible representation Γ^p is

$$\mathcal{P}^{p} \mathcal{L}i = \delta_{p0} c_{z} \mathcal{L}; 0i + c \sum_{A=1}^{N} \exp \frac{2\pi i pA}{N} \mathcal{L}; 0i ;$$

$$\dot{y}_{z} \mathcal{L}^{2} + \dot{y} \mathcal{L}^{2} = 1 :$$
(67)

It follows that, for $p \in 0$, the eigenspaces of T are one-dimensional, and are spanned by basis vectors

$$\mathcal{L}_{p}i = \frac{1}{N} \sum_{A=1}^{N} \exp \frac{2\pi i p A}{N} \quad \mathcal{A}_{i}0i \quad ;$$

$$\mathcal{L}_{p}\mathcal{L}_{p}i = 1 \quad :$$
(68)

This statement is true for both configurations (a) and (b). We emphasize again that, here, N denotes the number of *outer* atoms. The coefficients of states (68),

$$c_A^p = \frac{1}{P} \exp \frac{2\pi i pA}{N} \qquad ; \tag{69}$$

have the property that

$$c_A^{N-p} = c_A^p \qquad : \tag{70}$$

In Fig. 3 we plot the real parts of c_A^p for some of the *p*-states with N = 50 and N = 51 outer atoms.

If p = 0, the associated eigenspace T^0 is one-dimensional for configuration (b), and is spanned by

$$\dot{\mathcal{C}}_0 i = \frac{1}{\overline{N}} \sum_{A=1}^{N} \dot{A}_i 0 i \quad : \tag{71}$$

For configuration (a), the eigenspace T^0 is two-dimensional, with basis vectors \mathcal{L}_0 i as in (71) and a second basis vector

$$\dot{\mathcal{C}}_z$$
i $\dot{\tau}_i$ 0i : (72)

On account of (64b), basis vectors pertaining to different irreducible representations are automatically orthogonal. For the case of the two-dimensional p=0 subspace of configuration (a) the two basis elements may always be chosen as orthonormal, as we have done in (71, 72).

Thus we have accomplished the decomposition of the space of atomic degrees of freedom into carrier spaces \mathbb{T}^p for the irreducible representations Γ^p of the symmetry group \mathbb{Z}_N for both configurations (a) and (b). All that remains to be done now is to diagonalize the channel Hamiltonian \mathcal{H} on each of these subspaces separately.

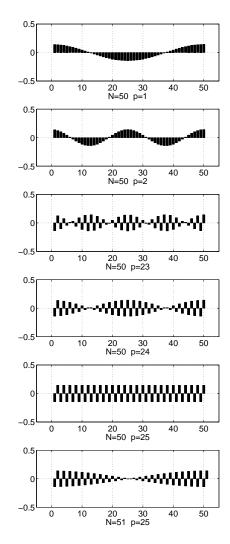


FIG. 3: The real parts $R = c_A^p$ of the coefficients (69) for the eigenstates p = 1;2;23;24;25 of a configuration with N = 50 outer atoms, and for p = 25 with N = 51 outer atoms. Since $p \in 0$, these coefficients are the same for both configurations (a) and (b).

V. DIAGONALIZATION OF THE CHANNEL HAMILTONIAN ON CARRIER SPACES OF THE SYMMETRY GROUP

A. Configuration (b)

We first discuss configuration (b) without central atom. In this case, each of the eigenspaces of T is one-dimensional, and is spanned by states (68, 71). Since \mathcal{H} commutes with T, it follows that each of the \mathcal{L}_p i, p = 0;:::;N 1, is automatically a right eigenvector of \mathcal{H} , or equivalently, of the matrix \mathcal{R} . It is easy to check that this is indeed true: Denoting $(\mathcal{L}_p)_A$ for the Ath component A;0; \mathcal{L}_p i of \mathcal{L}_p i in the uncorrelated basis A;0i, we find from (68) that

$$(\mathcal{R}_{C_p})_B = \sum_{A=1}^N \mathcal{R}_{BA} (C_p)_A = \sum_{A=1}^N \frac{1}{P} \overline{N} \mathcal{R}_{BA} \exp \frac{2\pi i p A}{N}$$
(73)

Level degeneracy for configurations (a) and (b)

	N=2n+1	N=2n
degenerate	$p = \frac{1; \dots; n}{2n; \dots; n+1}$	$p = \begin{cases} 1; \dots, n & 1 \\ 2n & 1; \dots, n+1 \end{cases}$
non-degenerate	p=0 ()	$p=0 \ (\);n$

TABLE I: Degeneracy of the eigenvalues for quantum numbers p = 0 ();:::;N 1, for odd and even N, for configurations (a) and (b). Vertically stacked p values in the second row are mutually degenerate.

The symmetry (55b) of the matrix elements of $\mathcal R$ implies that we can write

$$(\mathcal{R}, C_{p})_{2} = \sum_{A=1}^{N} \mathcal{R}_{2A} \frac{1}{P \overline{N}} e^{\frac{2\pi i p A}{N}} =$$

$$= \sum_{A=1}^{N} \mathcal{R}_{1A} \frac{1}{1 P \overline{N}} e^{\frac{2\pi i p}{N}} e^{\frac{2\pi i p (A \ 1)}{N}} = e^{\frac{2\pi i p}{N}} (\mathcal{R}, C_{p})_{1} ;$$
(74)

where indices and summations are to be taken modulo N. From (74) we infer that

$$(\mathcal{R} \, \mathcal{C}_p)_m = e^{\frac{2\pi i p \, (m \, 1)}{N}} \, (\mathcal{R} \, \mathcal{C}_p)_1 = e^{\frac{2\pi i p \, \mathcal{P}}{N}} \, \overline{N} \, (\mathcal{R} \, \mathcal{C}_p)_1 \, (\mathcal{C}_p)_m$$

$$(75)$$

which implies that \mathcal{L}_p i is indeed an eigenvector of \mathcal{R} , with eigenvalue

$$\mu_p = e^{\frac{2\pi i p}{N}} \stackrel{\mathcal{D}}{\overline{N}} \left(\mathcal{R} \, \mathcal{C}_p \right)_1 \quad : \tag{76}$$

On inserting the matrix elements (32) of $\mathcal R$ and using (103) we obtain

$$\mu_p = i + \sum_{A=2}^{N} M (k_{eg} R_{1A}) \cos \frac{2\pi i p (A - 1)}{N}$$
; (77)

which shows that

$$\mu_{N-p} = \mu_p \quad ; \tag{78}$$

hence some of the eigenvalues are degenerate; the exact result is presented in Table I. On making use of (33) we finally find

$$\mu_{p} = \sum_{A=2}^{N} S(k_{eg}R_{1A}) \cos \frac{2\pi p (A - 1)}{N} + i + \sum_{A=2}^{N} D_{1}(k_{eg}R_{1A}) \cos \frac{2\pi p (A - 1)}{N}$$
(79)

where the first/second line contains the level shifts and decay rates, respectively. A plot of these quantities for the first four eigenvalues for N = 7 outer atoms is given in Fig. 4.

B. Mechanisms for super- and subradiance

The Figures 3 and 4 give some insight into the mechanism of super- and subradiance. Studying first the limit of vanishing radius $r \,! \, 0$, hence vanishing interatomic distance, we

see in Fig. 4 that the p = 0 state is the only one which has a nonvanishing decay rate in this limit: All atomic dipoles are aligned parallely in this state [see eq. (71)], and vanishing distance on a length scale of wavelength means that all radiation emitted coherently from the sample must interfere completely constructively. Hence, the sample radiates faster than a single atom by a factor N, since the decay rate is

$$\lim_{r \to 0} \Gamma_{p=0} = N \quad \Gamma \quad ; \tag{80}$$

as follows from eqs. (79) and (24). Conversely, the suppression of spontaneous decay for the states with p > 0 is a consequence of the fact that the dipoles have alternating orientations, see eqs. (68, 69), and Fig. 3, so that, in the small-sample limit $r \,! \, 0$, roughly one-half of the atoms radiate in phase, while the other half has a phase difference of π ; hence

$$\lim_{r \downarrow 0} \Gamma_{p > 0} = 0 \quad : \tag{81}$$

This behaviour is exemplified by the plots of Γ_1 ; Γ_2 ; Γ_3 in Fig. 4. However, the destructive interference in the (p > 0) states is independent of how adjacent dipoles are oriented. For example, in the limit $r - \lambda$, the decay rate should not be noticeably affected by rearranging the dipoles in different patterns as long as the 50:50 ratio of parallel-antiparallel dipoles is kept fixed. What will be affected by such a redistribution is the level shift, since the Coulomb interaction between the dipoles in the sample may change towards more attraction or repulsion between the atoms. By this mechanism we can explain the divergent behaviour of the level shifts in the small-sample limit: The shift of the p = 0 state always behaves like

$$\lim_{r \to 0} \Delta_{p=0} = +\infty \quad ; \tag{82}$$

which arises from the Coulomb repulsion of the parallely aligned dipoles. On the other hand, the level shifts for the (p > 0) states depend on the relative number of parallely aligned dipoles in the immediate neighbourhood of a given dipole, or conversely, on the degree of balancing the Coulomb repulsion by optimal pairing of antiparallel dipoles. As a consequence, states for which p is close to zero always have positive level shifts, since the Coulomb repulsion between adjacent dipoles is badly balanced, as seen in the first two plots in Fig. 3, and the behaviour of Δ_0 ; Δ_1 in Fig. 4. On the other hand, states for which p is close to N=2 tend to have antiparallel orientation between adjacent dipoles, hence the Coulomb interaction is now largely attractive, which explains why these states have negative level shifts in the limit rλ. This is seen in the last four plots in Fig. 3 and the behaviour of Δ_2 ; Δ_3 in Fig. 4.

The same mechanism clearly also governs the super- or subradiance of the sample with finite interatomic distance. In this case the information about the orientation of surrounding dipoles at sites \mathbf{R}_A is contained in the transverse electric field, which arrives at the site \mathbf{R}_1 with a retardation \mathbf{R}_A $\mathbf{R}_l \ni c$. Thus, in addition to the phase difference imparted by the coefficients c_A^p , there is another contribution to the phase from the spatial retardation, which accounts for the dependence of the level shifts and decay rates on the radius r. Apart from this

additional complication, the physical mechanism determining whether a given state is super- or subradiant is clearly the same as in the small-sample limit, and can be traced back to the mutual interference of the radiation emitted by each atom, arriving at a given site \mathbf{R}_1 . This radiation is emitted coherently by the atoms on account of the fact that the sample occupies a collective state.

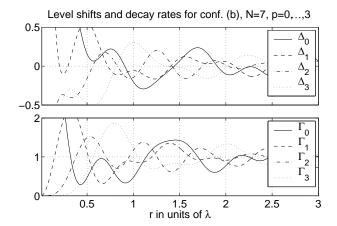


FIG. 4: Relative level shifts $\mathfrak{A}_p = \Gamma$ and decay rates $\Gamma_p = \Gamma$ for the states p = 0; 1; 2; 3 with N = 7 outer atoms and no central atom. From the second plot we see that none of the p-states can generally be declared as super- or subradiant; rather, for each state there exist ranges of the radius r for which the state C_p is maximally super- or maximally subradiant. The physical reason for this dependence lies in the interference due to varying phase differences between spatially retarded radiative contributions from all but one atom, at the site of a given atom.

C. Configuration (a)

Now we turn to compute the complex energy eigenvalues and eigenvectors for configuration (a) with central atom. For $p=1;:::;\mathcal{N}$ 1, the basis vectors carrying irreducible representations of the symmetry group are the same as before, and are given in eq. (68). Consequently, they are also right eigenvectors of the matrix \mathcal{R} . The associated eigenvalues μ_p turn out to be the same as for configuration (b) and thus are given by formulae (77, 79). This result means that the presence or absence of the central atom makes no difference if the system occupies one of the modes \mathcal{L}_p , $p=1;:::;\mathcal{N}$ 1, since the central atom is not occupied in the states (68).

On the other hand, the eigenspace \mathbb{T}^0 of T corresponding to the p=0 representation is now two-dimensional and is spanned by Γ^0 -basis vectors (71) and (72). Since \mathbb{T}^0 is preserved by $\mathcal{H}(E_i)$, we now need to diagonalize the channel Hamiltonian in this subspace: The representation of the matrix \mathcal{R} in the basis $\mathcal{L}_0\dot{\mathbf{1}}_i\mathcal{L}_i\dot{\mathbf{1}}$ is

$$\mathcal{R}^{0} = \mathcal{R}^{1}_{\mathcal{L}_{0} \text{ is } \mathcal{L}_{z} \text{ i}} = \mathcal{R}^{0}_{0} \frac{\sum_{A=1}^{N} \mathcal{R}_{lA}}{p} \frac{p}{N} \mathcal{R}_{lz} \frac{1}{A} \quad : \quad (83)$$

Thus, we must diagonalize a (non-Hermitean) matrix of the form

$$\mathcal{R}^{0} = \begin{array}{c} & ! \\ a & b \\ b & i \end{array} \qquad : \tag{84}$$

The diagonalization yields

$$\mathcal{R}^{0} \mathcal{L}_{0;} = \mu_{0} \mathcal{L}_{0;}$$
 (85)

where temporarily we have defined

$$\mu_0 = \frac{a+i}{2} \frac{1}{2}^{q} \overline{(a-i^2+4b^2)};$$
 (86)

and

$$\mathcal{L}_{0+} = \frac{1}{1+c^2}; \frac{c}{1+c^2}$$
; (87a)

$$\mathcal{C}_{0} = \frac{c}{P \cdot \overline{1 + c^{2}}}; \frac{1}{P \cdot \overline{1 + c^{2}}}, \qquad (87b)$$

$$c = \frac{2b}{a + \frac{2b}{(a + i)^2 + 4b^2}} : \tag{87c}$$

These definitions will undergo some refinement, as we shall explain below. The eigenvectors \mathcal{L}_0 i corresponding to the column vectors (87) then can be written in terms of a complex "mixing angle" angle θ such that

$$\dot{\mathcal{L}}_{0+} i = \cos \theta \, \dot{\mathcal{L}}_{0} i + \sin \theta \, \dot{\mathcal{L}}_{z} i \quad ; \tag{88a}$$

$$\mathcal{C}_0 = \sin \theta \mathcal{C}_0 i + \cos \theta \mathcal{C}_z i$$
; (88b)

where

$$tan \theta = c \quad : \tag{89}$$

Such an angle always exists, but is not unique:

$$\theta = \frac{i}{2} \ln \frac{i+c}{i-c} \quad : \tag{90}$$

The eigenvectors (87, 88) are *not* orthogonal, consistent with the fact that the matrix \mathcal{R}^0 is not Hermitean. However, (87) form an orthonormal system together with vectors \mathcal{C}_0 , which are the duals of the right eigenvectors of $\mathcal{R}^0 = \mathcal{R}^0$; since the latter are given by the complex conjugates of (87),

$$C_{0+} = \mathcal{C}_{0+}$$
); $C_0 = \mathcal{C}_0$); (91)

we obtain

$$C_{0+} = \cos \theta \, h C_0 \, j + \sin \theta \, h C_z \, j ;$$

$$C_0 = \sin \theta \, h C_0 \, j + \cos \theta \, h C_z \, j ;$$
(92)

The eigenvectors (88) together with the duals (92) now satisfy generalized orthonormality relations according to (10c),

and completeness in the two-dimensional space \mathbb{T}^0 can be expressed as

$$\mathcal{C}_{0+}$$
 i \mathcal{C}_{0+} + \mathcal{C}_{0} i \mathcal{C}_{0-} = 1 \mathbb{I}_{0} : (94)

The eigenvalues μ_0 can be expressed in terms of the matrix elements of \mathcal{R}^0 ,

where the function $M = S + iD_1$ was defined in eq. (33), and r is the radius of the circle.

The definition of eigenvalues μ_0 as given in eqs. (86, 95) is not yet the final one, however. In (86) we have assigned μ_{0+} to the "positive" square root of the complex number $(a + i)^2 + 4b^2$, i.e. the square root with positive real part. From (38a) we then see that the μ_{0+} so defined always comes with a negative level shift, and therefore the associated real energy $E_i + \hbar \Delta_{0+}$ is always smaller than the energy associated with μ_0 . This state of affairs would be acceptable as long as the levels would never cross; but crossing they do, as can be seen in Fig. 5: For radii greater than a certain lower

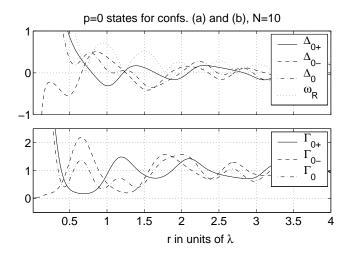


FIG. 5: For N=10 outer atoms, the level shifts \mathfrak{A}_0 exhibit level crossing twice on every wavelength, for r λ . At the radius r of a crossing, the Rabi frequency (100) vanishes, preventing any population transfer between \mathcal{L}_0 i and \mathcal{L}_z i. The states \mathcal{L}_0 i are defined such that, as r! 0, the level shifts \mathfrak{A}_0 tend to ∞ , respectively. — Plotted are relative quantities $\mathfrak{A}_0 = \Gamma$, $\Gamma_0 = \Gamma$, $\omega_R = \Gamma$. For comparison, level shifts and decay rates of the state \mathcal{L}_0 i without central atom are included.

bound r_0 , which depends on the number N of outer atoms, we see two level-crossings per unit wavelength. For N=10 this radius is roughly r_0 λ . At each crossing we have to reverse the assignment of square roots to eigenvalues in order to obtain smooth eigenvalues. We therefore have to redefine μ_0 , and the associated eigenvectors, in order to take

account of this reversal at each crossing. The final task is then to uniquely determine which of these smooth eigenvalues is to be labelled μ_{0+} and μ_{0-} . A look at Fig. 5 shows that, for 0.7λ, no crossings occur, so that we can uniquely identify the eigenvalues by their behaviour in the limit $r \,! \, 0$. In this spirit we finally define μ_0 to be that eigenvalue whose associated level shift $\mathfrak{L}_0 = \Gamma \mathbb{R} = \mu_0 = 2$ tends towards respectively. Physically, the dipoles in the associated state \mathcal{L}_{0+} i=k \mathcal{L}_{0+} k are aligned parallely, which in the limit r : 0produces Coulomb repulsion, and hence the positive level shift. It follows that the state (p = 0+) is the natural analogue of the (p = 0) state in configuration (b), since they both have the same behaviour at small radii. It is also expected to decay much faster than a single atom, an expectation which is indeed confirmed by the behaviour of the imaginary part Im $\mu_{0+} = \Gamma_{0+} = \Gamma$, which tends to N+1 as $r \mid 0$. Again this follows the pattern of the p = 0 state in configuration (b). A visual comparison between states (p = 0+) and (p = 0) is given in Fig. 5 for N = 10 outer atoms.

On the other hand, in the state \mathcal{C}_0 i=k \mathcal{C}_0 k, the central atom is now oriented antiparallelly to the common orientation of the outer dipoles, and, in the limit r! 0, is much stronger occupied than the outer atoms, as follows from eq. (88b). Hence, as a consequence of Coulomb attraction between the outer atoms and the central atom, the energy is shifted towards ∞ , and at the same time, the system has become extremely stable against spontaneous decay: This is reflected in the fact that, as r! 0, the decay rate Γ_0 tends to zero as well.

As mentioned above, the states with higher quantum numbers p=1;:::;N-1 are the same as in configuration (b), and have the same eigenvalues. The two levels p=(0-) are non-degenerate, except for accidental degeneracy, and also are non-degenerate with the (p>0) levels. As a consequence, the level degeneracy is similar to case (b), and is again expressed in Table I.

In a *Gedankenexperiment* we may think of switching off the coupling of the central atom to the radiation field; in this case $\mathcal{R}_{Az} = 0$, hence $\theta = 0$, and the energy eigenstates coincide with \mathcal{L}_0 i and \mathcal{L}_z i. As soon as the central atom "feels" the radiation field, the true eigenstates are (non-unitarily) rotated away from this basis. The modulus \mathcal{L}_a in θ jof the tangens of the mixing angle θ may be taken as a measure of the degree of correlation between the two "unperturbed" states \mathcal{L}_0 i and \mathcal{L}_z i, or as a measure of the strength of the interaction that couples the two states. Alternatively, we could take the Rabi frequency ω_R of the oscillation between the two unperturbed states as a correlation measure:

D. Rabi oscillations between unperturbed p = 0 states

As follows from eqs. (88), the true eigenstates \mathcal{L}_0 i are in general linear combinations of the "unperturbed" irreducible basis vectors \mathcal{L}_0 i, eq. (71), and \mathcal{L}_z i, eq. (72); as a consequence, the true eigenstates will give rise to Rabi oscillations between \mathcal{L}_0 i and \mathcal{L}_z i. In order to determine the Rabi frequency we compute the amplitude for the transition

 \mathcal{L}_z i! \mathcal{L}_0 i[both states being normalized], using eq. (18),

$$hC_0 \mathcal{J}U(t;0) \mathcal{L}_z i = hC_0 \mathcal{L}_{0+} i e^{-\frac{i}{\hbar}\Lambda_{0+}t} C_{0+} \mathcal{L}_z + hC_0 \mathcal{L}_0 i e^{-\frac{i}{\hbar}\Lambda_0 t} C_0 \mathcal{L}_z ;$$

$$(96)$$

where

$$\Lambda_0 = \mathcal{E}_i \quad \frac{\hbar \Gamma}{2} \mu_0 \qquad ; \tag{97}$$

as follows from eqs. (38, 39). Using (88, 92) and (97) we obtain

$$P_{\mathcal{L}_{z}i!} \mathcal{L}_{0i}(t) = \underset{(}{\text{hC}_{0}}\mathcal{J}U(t;0) \mathcal{L}_{z}i^{2} = \sin\theta\cos\theta^{2}$$

$$e^{\Gamma_{0+}t} + e^{\Gamma_{0}t} 2e^{\frac{1}{2}(\Gamma_{0+} + \Gamma_{0})t}$$

$$\underset{(}{\text{h}} \text{cos } \mathfrak{A}_{0+} \mathfrak{A}_{0} t : (98)$$

The last line shows that the oscillation between the two states occurs at the Rabi frequency

$$\omega_R = \mathfrak{A}_{0+} \mathfrak{A}_0 \qquad : \tag{99}$$

The Rabi frequency can be expressed in terms of the function M, eq. (33), as

$$\omega_{R} = \frac{\Gamma}{2} R e^{\frac{V}{L}} \sum_{A=2}^{N} M (k_{eg} R_{1A}) + 4NM^{2} (k_{eg} r) : (100)$$

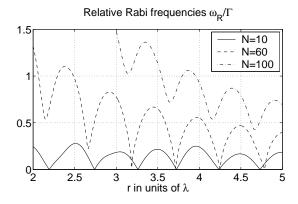


FIG. 6: The Rabi frequency eq. (100) for three different values N = 10;60;100 of outer atoms, for radii between 2 and 5 wavelengths. At the radius of a level crossing $\mathfrak{B}_{0+} = \mathfrak{B}_0$, the Rabi frequency vanishes. It can be seen that the greater the number of outer atoms N, the greater becomes the radius r_0 beyond which level crossing occurs.

For a given number of outer atoms, there can exist discrete radii at which the Rabi frequency ω_R vanishes. From formula (99) we see that this is the case precisely when the two levels cross, and hence the normalized states \mathcal{L}_{0+} i and

 \mathcal{L}_0 ; i are degenerate in energy. This is demonstrated in Figs. 5 and 6.

The Rabi frequency ω_R so computed has to be treated with a grain of salt, however. The reason is that the dynamics in the radiationless Q-space does not preserve probability flux, since the latter decays into the P-space when occupying the modes of outgoing photons. This is reflected in the presence of damped exponentials in formula (98). Depending on the number of atoms involved and the radius of the circle, this damping may be so strong, compared to the amplitude of the Rabi oscillations, that the dynamical behaviour effectively becomes *aperiodic*, i.e., exhibits no discernable oscillations. An example is given by the N = 10 plot in Figure 7.

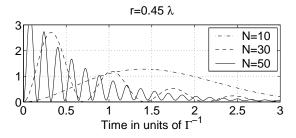


FIG. 7: The probability $P(t) = \sin \theta \cos \theta \hat{j}$ for the transition $\mathcal{L}_z i !$ $\mathcal{L}_0 i$, as given in eq. (98), for N = 10;30;50 outer atoms. The Rabi oscillations for N = 10 are practically invisible, making the transfer effectively aperiodic.

E. Analogy between p = 0 states and hydrogen-like s states

It is interesting to note that for the $p \in 0$ states, the central atom is unoccupied, irrespective of the radius of the circle, or the number of atoms in the configuration. This means that the central atom takes part in the dynamics only in a p = 0 state. This is strongly reminiscent of the behaviour of single-particle wavefunctions in a Coulomb potential, such as a spinless electron in a hydrogen atom: In this case, the electronic wavefunction vanishes at the origin of the coordinate system, i.e., at the center-of-symmetry of the potential, for all states with orbital angular momentum quantum number greater than zero. On the other hand, in the case of our planar atomic system, the circular configurations also have a center-of-symmetry, namely the center of the circle. And, as we have remarked earlier, we can interpret the single-excitation correlated states $\mathcal{L}_p i = k \mathcal{L}_p k$ as wavefunctions of a *single quasi-particle*, much like a phonon or exciton, etc., which is distributed over the set of discrete locations \mathbf{R}_z ; \mathbf{R}_A corresponding to the sites of the atoms. Then the amplitudes $hA : 0 : \mathcal{C}_p i = c_A^p$ play a role analogous to a spatial wavefunction $hx \psi i = \psi(x)$; and just as the hydrogen-like wavefunctions vanish at the origin for angular momentum quantum numbers $l \in 0$ [24], so vanish our quasi-particle wavefunctions at the central atom for all quantum numbers other than p = 0. In both cases, the associated wave functions are *isotropic*: The s states transform under the identity representation (l = 0) of SO(3) in the case

of hydrogen, and states C_{0} under the identity representation (p = 0) of \mathbb{Z}_N in the case of our circular configurations.

VI. PHOTON TRAPPING IN MAXIMALLY SUBRADIANT STATES

In this section we are interested in the photon-trapping capability of maximally subradiant states, for large numbers of atoms in the circle. To this end we choose a fixed radius, increase the number of atoms in the configuration gradually, and, for each number N, compute the decay rate Γ_{\min} of the maximally subradiant state for the given pair (r;N), in configuration (b) only. We then expect a more or less monotonic decrease of Γ_{\min} as N increases. But what precisely is the law governing this decrease? A numerical investigation gives the following result: In Fig. 8 we plot the negative logarithm

 $\ln (\Gamma_{\min} = \Gamma)$ of the minimal relative decay rate at the radii r = 1; 15; 2; 25 λ for increasing numbers of atoms. We see that from a certain number $N = \hat{N}$ onwards, which depends on the radius, $\ln (\Gamma_{\min} = \Gamma)$ increases approximately linearly with N; in the figure, we have roughly $\hat{N} = 14$ for $r = \lambda$, $\hat{N} = 20$ for r = 15 λ , $\hat{N} = 26$ for r = 2 λ , $\hat{N} = 33$ for r = 25 λ . We also see that the slope is a function of the radius r.

We note that the four curves in Fig. 8 imply the existence of a common *critical interatomic distance*: For large N, the next-neighbour distance R_{nn} between two atoms on the perimeter of the circle is roughly equal to $2\pi r = N$; if we compute this distance for the pairs of values $(r;\hat{N})$ as found above we obtain $R_{nn} = 0.45$; 0.47; 0.48; 0.48 λ , respectively. We see that a critical distance of R_c 0.5 λ presents itself: If, for fixed radius r, the number of atoms in the configuration is increased, the next-neighbour distance R_{nn} decreases; as soon as $R = R_c$ is reached, the order of magnitude by which spontaneous emission from the maximally subradiant state is suppressed becomes approximately proportional to N. Based upon this reasoning we see that, for a given radius r, the critical number \hat{N}

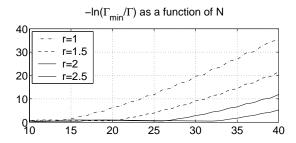


FIG. 8: The negative logarithm of the minimal relative decay rate, being proportional to the order of magnitude of suppression of spontaneous decay, as a function of N, for fixed radii as given in the legend. We see that for each radius there exists a critical number \hat{N} of atoms in the configuration beyond which the order of magnitude by which spontaneous emission is suppressed is roughly proportional to N. In the Figure, these critical values are roughly at $\hat{N} = 14;20;26;33$ atoms. Beyond these values, the next-neighbour distance, which is roughly equal to $2\pi r = N$, becomes smaller than the critical distance $\lambda = 2$.

of atoms in configuration (b) is given by $\hat{N} = \frac{4\pi r}{\lambda}$. Then, we infer from Fig. 8 that, approximately,

$$\Gamma_{\min} ' \Gamma e^{s(r)(\hat{N} \hat{N})} ; \text{ for } n > \hat{N} ;$$
 (101)

where s(r) determines the slopes of the curves in Fig. 8; this function decreases monotonically with r. We must have the limit $s(r)^{-r!}$ $\stackrel{\sim}{=}$! 0, because for large radii all correlations between atoms must cease to exist, and hence Γ_{\min} ! Γ in this limit. Let τ 1= Γ denote the lifetime of the excited level in a single two-level atom; then formula (101) tells us that the lifetime τ_{\min} of a maximally subradiant state pertaining to Γ_{\min} increases exponentially with the number of atoms,

$$\tau_{\min} = \tau \quad {}^{s} \mathcal{C}^{(N-\hat{n})} \quad ; \quad \text{for } n > \hat{N} \quad : \quad (102)$$

VII. SUMMARY

Simply-excited correlated states together with associated level shifts and decay rates in a planar circular configuration of identical two-level atoms with parallel atomic dipoles are examined. The state space of the atomic system can be decomposed into carrier spaces pertaining to the various irreducible representations of the symmetry group \mathbb{Z}_N of the system. Accordingly, the channel Hamiltonian in the radiationless subspace of the system can be diagonalized on each subspace separately, making an analytic computation of eigenvectors and eigenvalues feasable. Each eigenvector is a carrier of an irreducible representation of the symmetry group and can be uniquely labeled by the index p of this representation. The mechanism behind super- and subradiance of collective states is discussed; it is shown that the divergence of the level shifts at vanishing interatomic distance is solely due to the Coulomb interaction between the dipoles. The presence or absence of the central atom is felt only in states for which the quantum number p is greater than zero, so that the wavefunction of the associated quasi-particle describing the collective excitation of the sample occupies the central atom only in a p = 0 state. It is explained how this feature is analogous to the behaviour of hydrogen-like s states in a Coulomb potential. The presence of a central atom causes level splitting and -crossing of the p = 0 state, in which case damped Rabi oscillations between two "extreme" p = 0 configurations occur. For strong damping, the population transfer between the two extreme configurations is effectively aperiodic. Finally, the behaviour of the minimal decay rate in maximally subradiant states for varying numbers of atoms in the configuration is investigated; a critical number of atoms, corresponding to a next-neighbour distance of λ =2 on the circle, exists, beyond which the lifetime of the maximally subradiant state increases exponentially with the number of atoms in the configuration.

VIII. APPENDIX

Here we prove a technical result which is used in the main part of the paper:

Let R_{1A} denote the distance between atoms 1 and A (i.e., outer atoms only). Let F be any function of this distance, $F = F(R_{1A})$. Let p be an integer. Then

$$\sum_{A=2}^{N} F(R_{1A}) \sin \frac{2\pi p}{N} (A \quad 1) = 0 \quad : \tag{103}$$

Proof:

The sum S can be written as

$$S = \sum_{A=2}^{N} F(R_{1;N-A+2}) \sin \frac{2\pi p}{N} (N - A + 1) \qquad : \qquad (104)$$

The sines are equal to

$$\sin \frac{2\pi p}{N} (N + 1) = \sin \frac{2\pi p}{N} (A + 1)$$
; (105)

while the distances satisfy the equations

$$R_{1:N-A+2} = R_{1A}$$
 : (106)

If this is inserted into (104) we obtain an expression which is the negative of (103), and as a consequence, S must be zero.

Acknowledgments

Hanno Hammer acknowledges support from EPSRC grant GR/86300/01.

^[1] R. Dicke, Phys. Rev. 93, 99 (1954).

^[2] M. Gross and S. Haroche, Physics Reports 93, 301 (1982).

^[3] M. G. Benedict, A. Ermolaev, V. Malyshev, I. Sokolov, and E. Trifonov, *Superradiance* (Institute of Physics, Bristol, 1996).

^[4] A. Crubellier, S. Liberman, D. Pavolini, and P. Pillet, J. Phys. B 18, 3811 (1985).

^[5] A. Crubellier and D. Pavolini, J. Phys. B 19, 2109 (1986).

^[6] A. Crubellier, S. Liberman, D. Pavolini, and P. Pillet, J. Phys. B 20, 971 (1987).

^[7] A. Crubellier and D. Pavolini, J. Phys. B 20, 1451 (1987).

^[8] M. G. Benedict and A. Czirják, Phys. Rev. A 60, 4034 (1999).

^[9] P. Földi, M. G. Benedict, and A. Czirják, Phys. Rev. A 65, 021802(R) (2002).

^[10] C. H. Keitel, M. O. Scully, and G. Süssmann, Phys. Rev. A 45, 3242 (1992).

^[11] D. Pavolini, A. Crubellier, P. Pillet, L. Cabaret, and S. Liberman, Phys. Rev. Lett. 54, 1917 (1985).

^[12] R. G. DeVoe and R. G. Brewer, Phys. Rev. Lett. 76, 2049 (1996).

^[13] C. Cohen-Tannoudji, J. Dupont-Roc, and G. Grynberg, Photons

- and Atoms (John Wiley and Sons, Inc., 1989).
- [14] R. Loudon, The Quantum Theory of Light (Clarendon Press, Oxford, 1983), 2nd ed.
- [15] P. M. Morse and H. Feshbach, Methods of Theoretical Physics, vol. 1 & 2 (McGraw-Hill, New York, 1953).
- [16] P. de Vries, D. V. van Coevorden, and A. Lagendijk, Rev. Mod. Phys. 70, 447 (1998).
- [17] Bjorken and S. D. Drell, Relativistische Quantenmechanik (BI Wissenschaftsverlag, Mannheim, 1990).
- [18] Bjorken and S. D. Drell, Relativistische Quantenfeldtheorie (BI Wissenschaftsverlag, Mannheim, 1990).
- [19] N. N. Bogoliubov and D. V. Shirkov, Introduction to the theory

- of quantized fields (Wiley, New York, 1959).
- [20] C. Itzykson and J.-B. Zuber, *Quantum Field Theory* (McGraw-Hill, New York, London, 1980).
- [21] L. H. Ryder, Quantum Field Theory (Cambridge University Press, Cambridge, 1996), 2nd ed.
- [22] D. Bailin and A. Love, *Introduction to Gauge Field Theory* (Institute of Physics Publishing, Bristol, 1986).
- [23] J. F. Cornwell, *Group Theory in Physics*, vol. 1 (Academic Press, London, 1984).
- [24] B. H. Bransden and C. J. Joachain, *Physics of atoms and molecules* (Prentice Hall, Harlow, 2003), 2nd ed.