Intrinsic vs. laboratory frame description of the deformed nucleus ⁴⁸Cr.

E. Caurier¹⁾, J.L. Egido²⁾, G. Martínez-Pinedo²⁾, A. Poves ²⁾, J. Retamosa²⁾, L.M. Robledo²⁾ and A.P. Zuker^{1,2)}

Physique Théorique. Bât 40/1 Centre de Recherches Nucleaires BP28 F-67037 Strasbourg Cedex-2, France

Departamento de Física Teórica C-XI. Universidad Autónoma de Madrid E-28049 Madrid, Spain

The collective yrast band of the nucleus ⁴⁸Cr is studied using the spherical shell model and the HFB method. Both approaches produce basically the same axially symmetric intrinsic state up to the - accurately reproduced - observed backbending. Agreement between both calculations extends to most observables. The only significant discrepancy comes from the static moments of inertia and can be attributed to the need of a more refined treatment of pairing correlations in the HFB calculation.

21.10.Re 21.10.Ky

The study of the collective behavior of deformed nuclei is a classical problem in Nuclear Physics. Traditionally, mean field descriptions in the intrinsic frame have been favoured, as they take naturally advantage of the spontaneous breakdown of rotational symmetry. The price to pay for the gain in physical insight is the loss of angular momentum as good quantum number.

In the laboratory frame description, as provided by spherical shell model calculations (SM), angular momentum is conserved but the physical insight, associated to the existence of an intrinsic state is lost, except in the very rare cases where Elliott's SU3 symmetry [1] operates. Furthermore, the approach suffers form numerical limitations. Hence, so far, it had been implemented mostly in regions such as the p and sd shells where the number of active particles is too small for collective features to become dominant. Nonetheless, there are a few nuclei - such as $^{20}\mathrm{Ne}$ and $^{24}\mathrm{Mg}$ - that are well reproduced by the SM calculations and do exhibit collective properties, whose origin can be traced to the approximate validity of the SU3 symmetry, for which the relationship between the intrinsic and laboratory frame descriptions is well understood.

In regions where the SU3 symmetry is poorly respected, as in in the pf shell [2], the study of potentially good "rotors" was impaired by lack of experimental evidence, and by the difficulty of an exact SM treatment beyond 5 active particles. The situation has changed through recent measurements [3] demonstrating that 48 Cr is a good rotor up to spin J=10 where the yrast band bends back. This behavior is reminiscent of the situation in much heavier deformed nuclei. Simultaneously, full pf calculations [4] have become available, that reproduce in detail the observed properties of A=48 isobars, and in particular those of 48 Cr.

Therefore, this nucleus provides an unique testing

ground to compare the SM (laboratory frame) description of permanent deformation with Cranked Hartree-Fock-Bogoliubov (CHFB) calculations [5] with the finite range density dependent Gogny force [6]; which represent the (self-consistent) state of the art formulation of the intrinsic frame approach.

From the comparison it should be possible to obtain a better understanding of the intrinsic structure of the SM solutions, which in turn, may indicate in what sense the CHFB description falls short of an exact one.

Computational procedures. In the Spherical Shell Model (SM) 48 Cr is described in a $0\hbar\omega$ space, i.e. eight particles are allowed to occupy all the states available in the pf shell (1963461 states). The effective interaction is given by a minimally modified version of the Kuo-Brown's G-matrix [7] denoted KB3 in [4]. The single particle energies are taken from the 41 Ca experimental spectrum. The effect of core polarization on the quadrupole properties is taken into account by the use of effective charges $q_{\pi}=1.5, q_{\nu}=0.5$. The Hamiltonian is treated by the Lanczos method and diagonalized by the code ANTOINE [8].

In the intrinsic frame calculations we have used the Self Consistent Cranking Hartree- Fock- Bogoliubov method (CHFB) with the density dependent Gogny force. The CHFB equations determining the mean field intrinsic state $|\phi_{\omega}\rangle$ are obtained by imposing the condition that the mean value of the Routhian be stationary against small variations of the intrinsic state, i.e.,

$$\delta \langle \phi_{\omega} | \hat{H} - \omega \hat{J}_x - \lambda_N \hat{N} - \lambda_Z \hat{Z} | \phi_{\omega} \rangle = 0.$$
 (1)

The Lagrange multipliers ω , λ_N and λ_Z are determined by the usual angular momentum and particle number constraints $\langle \phi_{\omega} | \hat{J}_x | \phi_{\omega} \rangle = \sqrt{I(I+1)}$, $\langle \phi_{\omega} | \hat{N} | \phi_{\omega} \rangle = N$ and $\langle \phi_{\omega} | \hat{Z} | \phi_{\omega} \rangle = Z$.

The HFB wave functions have been expanded in a triaxial harmonic oscillator basis $|n_x n_y n_z\rangle$ with different oscillator lengths. Ten oscillator shells are included in order to ensure the convergence of the mean field results. The parameters of the Gogny force used in this calculation were adjusted more than ten years ago to reproduce ground state bulk properties of nuclei (DS1 set [9]). Without further changes, this force has proven capable of describing successfully many phenomena, and in particular high spin behaviour [5].

In order to understand more qualitatively the physics involved and to make contact with the Shell Model cal-

culations we have computed the following quantities in a spherical representation of the basis:

The "fractional shell occupancy"

$$\nu(n,l,j) = \frac{1}{2j+1} \sum_{m=-j}^{m=j} \langle \phi_{\omega} | c_{nljm}^{\dagger} c_{nljm} | \phi_{\omega} \rangle, \qquad (2)$$

the "shell contribution to $\langle J_x \rangle$ "

$$j_x(n,l,j) = \sum_{m,m'} (J_x)_{(nljm),(nljm')} \langle \phi_\omega | c_{nljm}^+ c_{nljm'} | \phi_\omega \rangle$$
 (3)

and the "shell contribution to the quadrupole moment"

$$Q_{20}(n,l,j;n',l',j') = \sum_{m,m'} (q_{20})_{(nljm),(n'l'j'm')} \langle \phi_{\omega} | c_{nljm}^{+} c_{n'l'j'm'} | \phi_{\omega} \rangle.$$
 (4)

In the above formulae $|\phi_{\omega}\rangle$ is the intrinsic CHFB wave function expressed in the triaxial basis and c_{nljm}^+ are the operators creating a particle in the harmonic oscillator orbit $|nljm\rangle$ with oscillator length $b_0 = (b_x b_y b_z)^{1/3}$. In order to obtain these quantities the triaxial basis has been expanded in a spherical one following a procedure similar to that of Ref. [10]. As the triaxial basis has, in general, different oscillator lengths the expansion contains in principle an infinite number of terms. In our case, an efficient truncation is obtained by allowing the spherical basis to contain four major shells beyond those in the triaxial basis. The convergence of the truncation has been checked by comparing $\sum_{nlj}(2j+1)\nu(nlj)$, $\sum_{nlj}j_x(nlj)$ and $\sum_{nlj;n'l'j'}q_{20}(nlj;n'l'j')$ with $\langle N\rangle$, $\langle J_x\rangle$ and $\langle Q_{20}\rangle$ respectively. The differences are typically of the order of 0.01 %.

Energetics.In Fig. 1 the SM, CHFB and experimental gamma ray energies $E_{\gamma}(J) = E(J) - E(J-2)$ are plotted as a function of the angular momentum J. The SM results nicely reproduce the experiment including the backbending seen at J=10. On the other hand, the mean field values of E_{γ} follow the same trend as the experimental and SM ones but they are shifted downwards by ≈ 0.5 MeV. This means that the mean field dynamic moment of inertia $(\mathcal{J}^{(2)}(J) = 4/\Delta E_{\gamma})$ is similar to the SM and experimental ones although the static moment of inertia $(\mathcal{J}^{(1)}(J) = (2J-1)/E_{\gamma})$ is on the average a factor 1.5 bigger. (The origin of this discrepancy will be explained later.)

Quadrupole properties. The striking similarity between the SM and CHFB results up to the backbend can be gathered from the lower part of fig. 2, in which the intrinsic quadrupole moment is plotted along the yrast band. The SM values are extracted from the BE2 values, assuming K=0. The existence of an intrinsic state common to the members of the band can be guessed directly by calculating the contribution of a given configuration to each SM wave function, (i.e., by summing the

square of the amplitudes of all basic states having the same number of particles in each subshell). These contributions are practically identical in all the eigenstates up to J=10. At higher spins rapid changes occur, and the configuration in which all the particles are in the $f_{7/2}$ orbit becomes increasingly dominant. It is clear that the intrinsic state is becoming J-dependent at the backbending region, and the discrepancies in fig. 2 beyond J = 10, suggest that it is no longer possible to extract an intrinsic Q_0 from the SM results assuming a K=0 band. In the upper part of the figure an alternative is proposed, by comparing the B(E2) values, obtained directly in the SM case with those derived from CHFB by applying the generalization of the rotational model prescription to small triaxialities (see [5]). The agreement is again nearly perfect up to J=10 but then deteriorates, although not as much as in the lower figure.

In assessing the significance of these results we should keep in mind that they are in both cases (rotational) model dependent. They indicate that the model is as good as exact up to the backbend, and then breaks down - at least in the standard implementation proposed here. They certainly *do not* indicate that the SM and CHFB descriptions are becoming different. On the contrary, we shall find evidence of their closeness.

Orbital occupancies. In figure 3 are have plotted the fractional occupancies of the spherical orbits in the CHFB solution (eq. (2)) (upper part) and in the SM one (lower part). In all cases they are quite constant up to the backbending where the $f_{7/2}$ orbit becomes rapidly the only relevant one.

However: the $f_{7/2}$ occupancy is always the largest by far, and in the CHFB case the contribution $j_x(f_{7/2})$ to $\langle J_x \rangle$ in eq.(3) is always greater than 99 %. It means that the $f_{7/2}$ orbit plays a major part in the two yrast regimes: below backbend as the major contributor to the deformed wavefunctions; and above through the $f_{7/2}^8$ configuration that becomes increasingly dominant. This picture is consistent with the usual idea that the backbend is associated with alignment of $f_{7/2}$ particles, which are also massively present in the collective regime at low spin.

Magnetic properties. In Figure 4 we present the CHFB and SM results for the gyromagnetic factor g. In both cases and up to the backbending zone they are close to the rotational limit $g_R = Z/A = 0.50$. For a pure $f_{7/2}$ configuration the value of g is also constant and equal to 0.55 explaining the slight increase in g as we enter the backbending region where these configurations become dominant.

Pairing properties. From all we have said, it follows that the SM and CHFB results are basically the same, except for a difference in the static moment of inertia . Its origin can be understood by redoing the SM calculations reducing the JT=01 two-body matrix elements involving orbits r and t according to

$$W_{rrtt}^{01} \longrightarrow W_{rrtt}^{01} + 0.165\sqrt{(j_r + 1/2)(j_t + 1/2)},$$
 (5)

which amounts to subtracting a standard pairing term (j_r) is the angular momentum of orbit r). The resulting E_{γ} pattern for an exact calculation with the modified interaction is shown as SM(E) in fig. 5. To gain further insight we have also calculated in SM(P) the energies by taking expectation values of the modified interaction (5) using the SM wavefunctions obtained with KB3. (The coefficient 0.165 was chosen - somewhat arbitrarily - to make the first point coincide for CHFB and SM(P)). The conclusion is that:

Although the energetics of the yrast band are strongly affected by the pairing modifications, the other properties are not, since the wavefunctions change little. (The overlaps < SM(E), J | SM, J > exceed 0.97 in all cases).

The large static moments of inertia obtained in the CHFB calculations should be attributed to an inadequate treatment of pairing effects in a weak correlation regime: Exploratory tests using the Lipkin-Nogami approach on top of the CHFB scheme suggest that it is not the Gogny force that is responsible for the discrepancies but the limitations of the mean field treatment.

⁴⁸Cr as axial rotor It has been recently argued [12] that the building blocks of wavefunctions describing good rotors are constructed by allowing particles to move in spaces defined by $\Delta j=2$ sequences of major shell orbits, starting on the one with the largest j. For these blocks, an approximate form of SU3 symmetry is valid (quasi-SU3). One of the predictions of this model is that ⁴⁸Cr is an axially symmetric rotor, contrary to what happens to its counterpart in the sd shell, ²⁴Mg, that obeys Elliott's SU3 and is triaxial. Experimentally no second 2⁺ state is found in ⁴⁸Cr at low excitation energy, while in ²⁴Mg the second 2⁺ is degenerate with the yrast 4⁺. In figure 6 we present the values of the deformation parameters β and γ coming from the CHFB calculation.

At first, β stays constant at $\beta \approx 0.3$, while $\gamma \approx 0$ which means that ^{48}Cr behaves indeed as an axial rotor up to the backbend. Above it, as β decreases fast and the system moves to a spherical regime making it difficult to interpret in a simple way the γ behaviour.

Effective charges. Finally, we can separate from the total quadrupole moment Q_{20} in CHFB, the valence contribution $Q_{20}pf(\mathrm{HO})$ by summing $q_{20}(n,l,j;n',l',j')$ in eq. (4) over the 0f and 1p orbits, *i.e.*, by identifying the valence orbits with harmonic oscillator ones. The ratio

$$Q_{20}/Q_{20}pf(HO) = 1.99(J=0) \cdots 1.83(J=14)$$

is quite consistent with the isoscalar effective charge used in the SM calculations $q_{\nu} + q_{\pi} = 2$.

Alternatively, we can define $Q_{20}pf(\mathrm{HF})$ by summing over all the values of l, j and l', j' corresponding to the pf shell, which amounts to use spherical HF orbits. This choice naturally reduces the effective charges but they remain quite constant since

$$Q_{20}/Q_{20}pf(HF) = 1.70(J=0)\cdots 1.63(J=14).$$

Conclusions. The quantitative equivalence of the SM and CHFB descriptions has two direct and welcome consequences:

- It suggests that the Gogny force must be reasonably close to the realistic ones, consistent with NN data and known to yield high quality spectroscopy once their bad monopole properties are corrected.
- It confirms the validity of the SM choice of a model space restricted to orbits in the vicinity of the Fermi level.

Clearly there is much to be gained by combining the simplicity and rigour of CHFB with the SM precision and generality.

This work has been partially supported by the DGI-CyT, Spain under grants PB93-263 and PB91-0006, and by the IN2P3-(France) CICYT (Spain) agreement.

- [1] J.P. Elliott, Proc. Roy. Soc. 245 128, 256 (1956)
- [2] K.H. Bhatt and J.B. Mc Grory, Phys. Rev. <u>C3</u>, 1137 (1971)
- [3] J.A. Cameron et al., Phys. Rev. C49, 1347 (1994); J.A.
 Cameron et al., Phys. Lett. B319, 58 (1993); T. W. Burrows, Nucl. Data Sheets 68, 1 (1993)
- [4] E. Caurier, A.P. Zuker, A. Poves and G. Martínez-Pinedo, Phys. Rev. C50, 225 (1994).
- [5] J.L. Egido, L.M. Robledo, Phys. Rev. Lett. 70, 2876 (1993);
 J.L. Egido, L.M. Robledo and R.R. Chasman, Phys. Lett. B322, 22 (1994);
 M. Girod, J.P. Delaroche, J.F. Berger and J. Libert, Phys. Lett. B325, 1 (1994).
- [6] D. Gogny. Nuclear Selfconsistent fields. Eds. G. Ripka and M. Porneuf (North Holland 1975).
- [7] T.T.S. Kuo and G.E. Brown, Nucl. Phys. A114, 241 (1968)
- [8] E. Caurier, code ANTOINE, Strasbourg 1989.
- [9] J.F. Berger, M. Girod and D. Gogny. Nucl. Phys. A428, 23c (1984).
- [10] R.R. Chasman and S. Wahlborn, Nucl. Phys. A90, 401 (1967)
- [11] A. Poves and A. Zuker. Phys. Rep. 70, 235 (1981)
- [12] A. Zuker, J. Retamosa, A. Poves and E. Caurier, nuclth/9505008. To appear in Phys. Rev. C Rap. Comm.

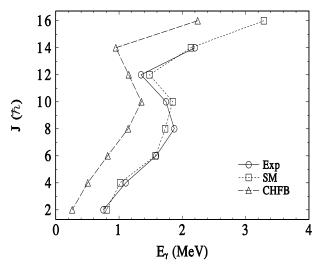


FIG. 1. Yrast energies $E_{\gamma} = E(J) - E(J-2)$.

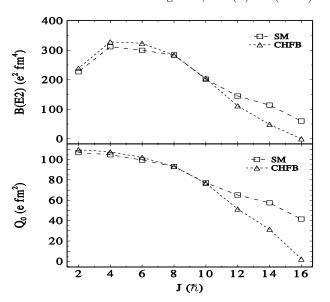


FIG. 2. Comparing B(E2) and Q_0 trends.

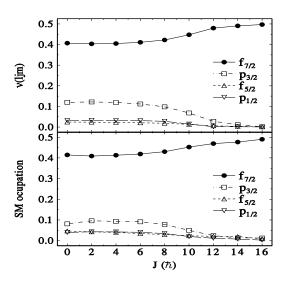


FIG. 3. Orbital occupancies.

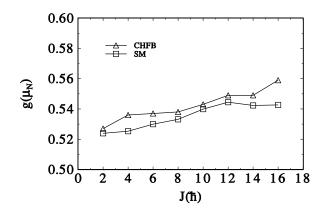


FIG. 4. Gyromagnetic ratios

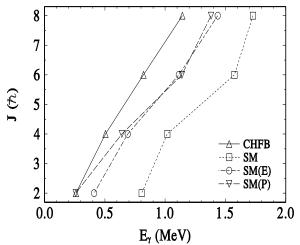


FIG. 5. Influence of the pairing strength on the moment of inertia. See text.

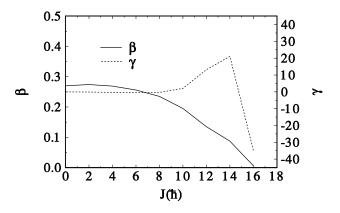


FIG. 6. The CHFB deformation parameters.