# Detecting non-classicality with quandle difference invariants

Natasha Harrell

Sam Nelson knots@esotericka.org

Department of Mathematics, University of California, Riverside 900 University Avenue, Riverside, CA, 92521

#### Abstract

Non-classical virtual knots may have non-isomorphic upper and lower quandles. We exploit this property to define the quandle difference invariant, which can detect non-classicality by comparing the numbers of homomorphisms into a finite quandle from a virtual knot's upper and lower quandles. The invariants for small-order finite quandles detect non-classicality in several interesting virtual knots. We compute the difference invariant with the six smallest connected quandles for all non-evenly intersticed Gauss codes with 3 and 4 crossings. For non-evenly intersticed Gauss codes with 4 crossings, the difference invariant detects non-classicality in 86% of codes which have non-trivial upper or lower counting invariant values.

KEYWORDS: Virtual knots, finite quandles, symbolic computation

2000 MSC: 57M27, 57M25

#### 1 Introduction

Virtual knots are equivalence classes of Gauss codes under the equivalence relation determined by Reidemeister moves. A Gauss code is realizable if it determines a planar knot diagram; virtual knots which include realizable Gauss codes are classical and those which do not are non-classical. A non-classical virtual knot requires at least one virtual crossing to complete its knot diagram in the plane; alternatively, we can draw the knot diagram on a surface  $\Sigma$  with genus and consider the virtual knot to be a genuine knot living in  $\Sigma \times [0,1]$ ; see [12] and [2] for more.

Detecting the non-classicality of a virtual knot is not always simple since each classical knot type includes some Gauss codes which cannot be realized without virtual crossings. Various methods have been proposed for detecting non-classicality of Gauss codes; see [13] and [5].

In this paper we define quandle difference invariants which can detect non-classicality of certain virtual knots. As observed in [8], every virtual knot diagram determines two knot quandles, the usual upper quandle and the lower quandle, which is the knot quandle of the the flipped version of the knot. If a knot is classical, its upper and lower quandles are isomorphic, since "flipping over" is an ambient isotopy. If the difference between the number of homomorphisms from the upper and lower quandles of each knot to a target quandle is non-zero, then the upper and lower quandles are not isomorphic and the knot is non-classical.

We show that quandle difference invariants detect non-classicality in some interesting examples of virtual knots, including one virtual knot whose non-classicality is not detected by the (upper) knot quandle or by the one or two strand bracket polynomials, though its non-classicality is detected with

the three-strand bracket polynomial in [5]. We describe an algorithm and provide an implementation in Maple for computing these invariants from a Gauss code and a finite quandle matrix.

In order to test the effectiveness of quandle difference invariants at detecting non-classicality, we generated a list of all Gauss codes with three and four crossings, eliminating codes which are obviously classical or trivial. From this list, we then computed the quandle difference invariant for each such code; the results are collected in table 1.

The paper is organized as follows. Section 2 gives a brief review of virtual knots, section 3 introduces the quandle difference invariants and 2-component invariants, and section 4 contains computational results and Maple code. This code is available at www.esotericka.org/quandles; bugfixes and improvements will be made as necessary.

# 2 Virtual knots and non-classicality

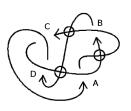
We begin with a definition from [12].

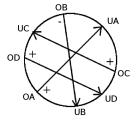
**Definition 1** Let *K* be an oriented knot diagram with crossings labeled with names and signs. A *Gauss code* is a sequence of crossing labels with over/under and sign information recorded in the order encountered while following the orientation of the knot; it is defined up to cyclic permutation. A *Gauss diagram* is obtained from a Gauss code by writing the code counterclockwise around a circle and joining the two instances of each crossing with an arrow oriented "in the direction of gravity", that is, toward the undercrossing label, and noting the sign for each such arrow.

A Gauss code or diagram determines a knot diagram in a neighborhood of each crossing and specifies which strands are to be connected; thus a knot diagram can be reconstructed from its Gauss code. We can then consider doing knot theory combinatorially by defining a "knot" to be an equivalence class of Gauss codes under the equivalence relation determined by the Reidemeister moves. However, there is no guarantee that a given Gauss code determines a planar knot diagram; we may be forced to introduce additional crossings not mentioned in the code in order to draw the diagram in the plane. These *virtual crossings* are drawn as circled self-intersections, and since they're not really there, we're permitted to redraw any section of an arc with only virtual crossings on its interior arbitrarily provided we put only virtual crossings in the interior.

**Definition 2** A *virtual knot* is an equivalence class of Gauss codes under the equivalence relation generated by the Reidemeister moves.

**Example 1** The Gauss code UA + OB - UC + OD + OA + UB - UD + OC + corresponds to the pictured virtual knot diagram and Gauss diagram.





Virtual crossings may be avoided by drawing our non-planar knot diagrams on a surface with genus; we may then regard the Gauss code as describing a knot in a thickened surface  $\Sigma \times [0, 1]$ . The equivalence relation defining virtual knots then translates into isotopy of the knot in  $\Sigma \times [0, 1]$  modulo stabilization and destabilization moves [2], [14].

Classical knot theory forms a subset of virtual knot theory, since every classical knot may be considered a virtual knot without virtual crossings, and, crucially, virtually isotopic classical knots are classically isotopic [8], [14], [16]. Many invariants of classical knots extend to virtual knots by simply ignoring virtual crossings; these include the knot group, the knot quandle and biquandle, the various skein polynomials, finite type invariants, etc.

Given a Gauss code, one asks whether the Gauss code corresponds to a classical knot. If reconstruction yields a planar knot diagram, then the answer is clearly yes; however, every classical knot has representative Gauss codes which determine non-planar, i.e., virtual, diagrams, [16]. Thus, if a Gauss code is not obviously classical, the code may well represent either a classical or non-classical virtual knot. In the next section, we discuss a method for detecting non-classicality of virtual knots using quandle difference invariants.

## 3 Quandle difference invariants

**Definition 3** A quandle is a set Q with a binary operation  $\triangleright: Q \times Q \to Q$  satisfying

- (i) for all  $a \in Q$ ,  $a \triangleright a = a$ ,
- (ii) for every  $a, b \in Q$  there is a unique  $c \in Q$  such that  $a = c \triangleright b$ , and
- (iii) for all  $a, b, c \in Q$ ,  $(a \triangleright b) \triangleright c = (a \triangleright c) \triangleright (b \triangleright c)$ .

The term quandle is due to Joyce; in [11], a quandle is associated to each knot diagram by a Wirtinger-type presentation. By construction, this knot quandle is an invariant of Reidemeister moves and hence virtual isotopy. While it is difficult to directly compare quandles given by presentations, we can exploit the fact that knot quandles are finitely presented to obtain a computable invariant of quandle isomorphism type by counting homomorphisms onto a finite quandle. This quandle counting invariant is studied in various papers and has been jazzed up with quandle 2-cocyles from various quandle homology theories [6], [4], [1].

In [8] it is observed that virtual knots have two knot groups, the *upper group* obtained by the usual Wirtinger presentation and the *lower group* obtained by first flipping the virtual knot over, i.e., looking at the knot diagram from the other side of its supporting surface, and then using the usual Wirtinger presentation. For classical knots, flipping over is an ambient isotopy, so for classical knots, the upper and lower groups are isomorphic. However, flipping over virtual knots involves doing forbidden moves which potentially change the virtual knot type (see [17]), so in general a virtual knot can have non-isomorphic upper and lower groups. Exactly the same observation applies to quandles.

**Theorem 1** Let K be a virtual knot diagram and let Flip(K) be the virtual knot diagram obtained from K by viewing K from a base point on the other side of the supporting surface. Then Flip(K) is an invariant of virtual isotopy.

**Proof.** Reidemeister and virtual Reidemeister moves on the flipped knot are simply Reidemeister and virtual Reidemeister moves on the original knot.

Corollary 2 Let  $\Phi$  be any virtual knot invariant. Then

$$\Phi_2(K) = (\Phi(K), \Phi(\operatorname{Flip}(K)))$$

is an invariant of virtual isotopy.

The two-component version of a virtual knot invariant does not reveal any additional information about K when K is classical, but they can be very helpful in distinguishing non-classical virtual knots. Obvious examples of 2-component invariants include the 2-component group, quandle and biquandle counting invariants, 2-component CJKLS 2-cocyle invariants, the 2-component Alexander, Jones and Homfly polynomials, etc.

Corollary 2 suggests the following

**Definition 4** Let T be a finite quandle and K a virtual knot. Let U denote the upper quandle of K and L the lower quandle of K. The two-component counting invariant is the ordered pair

$$Q2_T(K) = (|\operatorname{Hom}(U,T)|, |\operatorname{Hom}(L,T)|).$$

The quandle difference invariant  $QD_T(K)$  of K associated to T is the difference between the number of the number of homomorphisms from U to T and the number of homomorphisms from L to T. That is,

$$QD_T(K) = |\text{Hom}(U,T)| - |\text{Hom}(L,T)|.$$

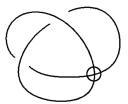
The fact that classical knots have isomorphic upper and lower quandles implies


**Theorem 3** If a virtual knot K is classical, then  $QD_T(K) = 0$  for every finite quandle T.

**Corollary 4** If  $QD_T(K) \neq 0$  for any finite quantle T, then K is not classical. In particular, if  $QD_T(K) \neq 0$  for any finite quantle T, then K is not the unknot.

Moreover, since the individual components of  $QD_T$  are invariants of virtual isotopy,  $QD_T$  is itself an invariant of virtual knots;  $QD_T(K) \neq QD_T(K')$  implies K is not virtually isotopic to K'. In the present work, however, we focus on using the quandle difference invariant to detect non-classicality of virtual knots. We know already that the quandle difference invariant does not always detect non-classicality.

#### Example 2





The knot on the left is Kauffman's virtual trefoil. It is known to be non-trivial and non-classical [12]. However, its upper and lower quandles are both isomorphic to the free quandle on one generator, that is, the knot quandle of the unknot. The knot on the left is a variant of the Kishino knot; it has rotational symmetry about the horizontal axis, so its upper and lower quandles have identical presentations.

**Definition 5** We say a virtual knot is *pseudoclassical* if its upper and lower quandles are isomorphic.

Clearly, the quandle difference invariant cannot detect the non-classicality of pseudoclassical virtual knots for any finite quandle T. However, the quandle difference invariants are effective at detecting non-classicality in many virtual knots. Using the smallest connected quandle, for example, we detect the non-classicality (and hence non-triviality) of the non-alternating Kishino knot in figure 1. It only took two tries to find a quandle difference invariant which detects the non-classicality of the virtual knot  $K_D$  in 1; this knot is not distinguished from the unknot by either the Jones polynomial or 2-strand bracket polynomial, though the 3-strand bracket polynomial does the trick [5].

$$K = \begin{bmatrix} 1 & 3 & 2 \\ 3 & 2 & 1 \\ 2 & 1 & 3 \end{bmatrix}$$

$$QD_T(K) = -6$$

$$T_2 = \begin{bmatrix} 1 & 3 & 4 & 2 \\ 4 & 2 & 1 & 3 \\ 2 & 4 & 3 & 1 \\ 3 & 1 & 2 & 4 \end{bmatrix}$$

$$QD_{T_2}(K_D) = -12$$

Figure 1:  $QD_T$  detects non-classicality of a Kishino knot and the virtual knot  $K_D$ .

To compute the upper and lower quandle presentations from a Gauss diagram, we divide the outer circle at each arrowhead to obtain a list of arcs in the diagram, and the quandle relations at each crossing are determined according to the crossing sign. As figure 2 shows, the rule is that if the arrowhead dividing  $x_i$  from  $x_{i+1}$  has tail on arc y, the relation determined is  $x_i \triangleright y = x_{i+1}$  if the crossing sign is  $y_i + y_i = x_i$  and  $y_i + y_i + y_i = x_i$  if the crossing sign is  $y_i + y_i + y_i = x_i$ .

Dividing the same Gauss diagram at the arrowtails and applying the same procedure yields a presentation of the lower quandle L. Alternatively, we can obtain a presentation of the lower quandle by reversing the direction of the arrows, then getting the upper quandle presentation of the resulting diagram.

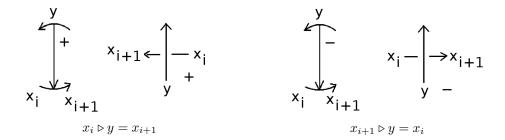


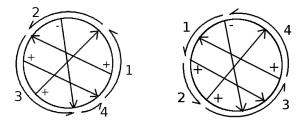
Figure 2: Quandle relations from a Gauss diagram.

**Example 3** Let K be the virtual knot from example 1. Then K has upper quandle presentation

$$U = \langle 1, 2, 3, 4 \mid 1 \triangleright 3 = 2, 2 \triangleright 1 = 3, 4 \triangleright 2 = 3, 4 \triangleright 3 = 1 \rangle$$

and lower quandle presentation

$$L = \langle 1, 2, 3, 4 \mid 1 \triangleright 3 = 2, 2 \triangleright 4 = 3, 3 \triangleright 1 = 4, 1 \triangleright 3 = 4 \rangle.$$



From these presentations, we can compute the quandle difference invariant  $QD_T(K)$  for any choice of finite target quandle T by systematically considering all assignments of element of T to each generator in the quandle presentation and checking whether the assignment satisfies the required relations in the target quandle. In the next section, we describe our computational procedure for computing the quandle difference invariant for any choice of Gauss code and finite target quandle and give some computational results.

### 4 Computational results and code

We compute the quandle difference invariant  $QD_T(K)$  using the quandle matrix notation used in [9]. Specifically, let  $T = \{x_1, \dots, x_n\}$  be a finite quandle. Then the matrix of T,  $M_T$  is the matrix abstracted from the operation table of T by dropping the xs, keeping only the subscripts. A list of all finite quandles with up to 5 elements appears in [9]; lists of all finite quandles with 6, 7 and 8 elements along with software for computing such lists are available from the second author's website at www.esotericka.org/quandles.<sup>1</sup> The file quandles-maple.txt contains Maple code for counting homomorphisms from a knot quandle to finite quandle specified by a matrix.

<sup>&</sup>lt;sup>1</sup>An independently derived list of quandles with up to 6 elements, obtained by Yamada, is included in [3].

We represent a finitely presented quandle with a quandle presentation matrix as described in [10]. That is, we put

$$M_{ij} = \begin{cases} k, & x_i \triangleright x_j = x_k, \\ 0, & \text{else.} \end{cases}$$

If a Gauss code has a negative undercrossing label  $x_i$  such that the next undercrossing label  $x_{i+1}$  has sign + and both overcrossings lie on the same arc  $x_j$ , then the quandle relations determined are  $x_i \triangleright x_j = x_{i-1}$  and  $x_i \triangleright x_j = x_{i+1}$ , which determine conflicting entries for the i, j position in the presentation matrix. In this situation we can do a type I Reidemeister move to obtain a presentation with no conflicting entries; the program gfix finds and corrects this problem.

**Example 4** The virtual knot diagram in example 1 has upper and lower quandle presentation matrices

$$U = \begin{bmatrix} 0 & 0 & 2 & 0 \\ 3 & 0 & 0 & 0 \\ 0 & 0 & 0 & 0 \\ 0 & 3 & 1 & 0 \end{bmatrix} \quad \text{and} \quad L = \begin{bmatrix} 0 & 0 & 2 & 0 & 0 \\ 0 & 0 & 0 & 0 & 3 \\ 0 & 0 & 0 & 0 & 0 \\ 0 & 3 & 0 & 5 & 0 \\ 0 & 1 & 0 & 0 & 0 \end{bmatrix}.$$

We represent Gauss codes in Maple as vectors with (appropriately?) Gaussian integer entries, using the convention

$$OX + \leftrightarrow X$$
,  $UX + \leftrightarrow -X$ ,  $OX - \leftrightarrow X + i$ ,  $UX + \leftrightarrow -X - i$ ,  $X \in \mathbb{Z}$ .

Our quandle-difference computing algorithm then takes a Gauss code and first runs it through gfix, which detects the situation described above and does Reidemeister I moves as necessary until the code has an upper quandle presentation matrix with no conflicting entries. The program gauss2pres then reads off the upper quandle presentation matrix from the Gauss code. Our main program, qdiff, uses homcount from quandles-maple.txt to compute the number of homomorphisms from the upper quandle of the matrix returned by gfix into the specified target quandle. Then, the program simply multiplies each entry in the code by -1 to switch the direction of the arrows and cycles through to put the  $-1 \pm i$  entry in the first position, then repeats the procedure to get the lower quandle presentation matrix and its counting invariant. Finally, the program reports the difference between these two numbers. We also include q2chom which computes the 2-component quandle counting invariant.

In order to get some feeling for the effectiveness of quandle difference invariants at detecting non-classicality of virtual knots, we generated lists of all non-evenly intersticed Gauss codes with three and four crossings, removing codes which reduce by an obvious type I or type II move, using rglist. The non-evenly intersticed condition guarantees non-planarity of the corresponding virtual knot, which may be classical, pseudoclassical or non-classical. There are 172 such 3-crossing Gauss codes; however,  $QD_T$  does not detect non-classicality in any of these 3-crossing codes for the six smallest connected quandles. There are 17040 such 4-crossing codes. We then computed the number of codes in which non-classicality was detected using some connected quandles of order up to six. The results are collected in table 1. It is not clear what percentage of the Gauss codes with  $QD_T = 0$  are classical (i.e., diagrams of the unknot, trefoil, or figure eight), what percentage are pseudoclassical, and what percentage may have non-classicality detected by larger finite quandles, nor is it clear how

many distinct virtual knots are represented. However, eliminating the codes which have trivial values for the quandle counting invariants for both upper and lower quandles for all six listed quandles, a step which eliminates the classical and pseduoclassical codes from the lists, gives a list of 16 3-crossing codes and 4140 4-crossing codes. Of these 4-crossing codes, 3570 or 86% have non-classicality detected by at least one of the six listed quandle difference invariants.

Target quandle	Number detected / 174	Number detected/ 17040
T	(3-crossing codes)	(4-crossing codes)
$   \begin{bmatrix}     1 & 3 & 2 \\     3 & 2 & 1 \\     2 & 1 & 3   \end{bmatrix} $	0	3060
$ \left[\begin{array}{ccccc} 1 & 3 & 4 & 2 \\ 4 & 2 & 1 & 3 \\ 2 & 4 & 3 & 1 \\ 3 & 1 & 2 & 4 \end{array}\right] $	0	1350
$ \left[\begin{array}{cccccccccccccccccccccccccccccccccccc$	0	492
$ \left[\begin{array}{cccccccccccccccccccccccccccccccccccc$	0	72
$ \left[\begin{array}{cccccccccccccccccccccccccccccccccccc$	0	426
$ \begin{bmatrix} 1 & 4 & 5 & 2 & 3 & 1 \\ 4 & 2 & 6 & 1 & 2 & 3 \\ 5 & 6 & 3 & 3 & 1 & 2 \\ 2 & 1 & 4 & 4 & 6 & 5 \\ 3 & 5 & 1 & 6 & 5 & 4 \\ 6 & 3 & 2 & 5 & 4 & 6 \end{bmatrix} $	0	3060

Table 1: Number of non-evenly intersticed Gauss codes in which qdiff detects non-classicality.

### 4.1 Maple Code

The following Maple code uses the file quandles-maple.txt, which is available from the second author's website at www.esotericka.org/quandles, as is the following code. Improvements and bugfixes will be made as necessary.

```
gfix := proc (v)
# Fix Gauss code by doing type I moves
1:=coldim(matrix([v]))/2;
c:=true;
w := [];
for i from 1 to 2*1 do
w := [op(w), v[i]];
od;
while c do
c:=false;
f:=array(1..1); # position in v of undercrossing label of ith arc
m:=array(1..2*1); # arc labels at crossings
b:=array(1..1); # overcrossing arc of ith arc
 j:=0;
 for i from 1 to 2*1 do
 if Re(w[i])<0 then
   j := j+1;
  f[j]:=i;
 fi;
   m[i]:=eval(j);
 od;
 for i from 1 to 2*1 do
 if m[i]=0 then
  m[i]:=eval(1);
 fi;
 od;
 for i from 1 to 1 do
 j:=1;
 while w[j]+w[f[i]] \Leftrightarrow 0 do
   j:=j+1;
 od;
 b[i]:=eval(m[j]);
 od;
 for i from 1 to 1-1 do
  if not c and Im(w[f[i]]) <> 0 and Im(w[f[i+1]]) = 0
   and b[m[f[i]]]=b[m[f[i+1]]] then
   z := [];
    for k from 1 to f[i] do
```

```
z:=[op(z),eval(w[k])];
    z := [op(z), eval(1)+1];
    z := [op(z), -1*eval(1)-1];
   if f[i]<>2*1 then
    for k from f[i]+1 to 2*1 do
     z:=[op(z),eval(w[k])];
    od;
   fi;
   c:=true;
   1:=1+1;
  fi;
 od;
 if not c and Im(w[f[1]]) <> 0 and Im(w[f[1]]) = 0
  and b[m[f[1]]]=b[m[f[1]]] then
   z := [];
   for k from 1 to f[1] do
   z:=[op(z),eval(w[k])];
   z := [op(z), eval(1+1)];
   z := [op(z), eval(-l-1)];
   if f[i]<>2*1 then
   for k from f[i]+1 to 2*1 do
     z:=[op(z),eval(w[k])];
    od;
   fi;
   c:=true;
   1:=1+1;
 fi;
 if c then
 w := [];
 for i from 1 to 2*1 do
  w := [op(w), z[i]];
  od;
 fi;
od;
eval(w);
end;
gauss2pres := proc(v)
# converts Gauss code to upper quandle presentation matrix
n:=coldim(matrix([v]))/2;
f:=array(1..n); # position in v of undercrossing label of ith arc
m:=array(1..2*n+1); # arc labels at crossings
```

```
b:=array(1..n); # overcrossing arc of ith arc
j:=0;
for i from 1 to 2*n do
 if Re(v[i])<0 then
  j:=j+1;
 f[j]:=i;
 fi;
 if j>n then
 j:=1;
 fi;
 m[i]:=eval(j);
for i from 1 to 2*n do
 if m[i] = 0 then
 m[i]:=eval(j);
 fi;
od;
m[2*n+1] := eval(m[1]);
for i from 1 to n do
 while v[J]+v[f[i]] <> 0 do
  J := J + 1;
 od;
 b[i]:=eval(m[J]);
od;
temp:=[];
for i from 1 to n do
 temp:=[op(temp),0];
od;
T := [];
for i from 1 to n do
 T:=[op(T),eval(temp)];
M:=matrix(T);
for i from 2 to n do
 if Im(v[f[i]]) <> 0 then
 M[i,b[i]]:=i-1;
 else
 M[i-1,b[i]]:=i;
 fi;
if Im(v[f[1]]) <> 0 then
M[1,b[1]]:=n;
else
 M[n,b[1]]:=1;
fi;
```

```
evalm(M);
end;
q2chom :=proc(v,T)
# compute 2-component quandle counting invariant for Gauss
# code v and target quandle T
U:=homcount(gauss2pres(gfix(v)),T);
w := [];;
for i from 1 to coldim(matrix([v])) do
w:=[op(w),-1*eval(v[i])];
x:=0;
while Re(w[1]) <> -1 do
x := w[1];
w:=subsop(1=NULL,w);
w := [op(w), eval(x)];
L:= homcount(gauss2pres(gfix(w)),T);
eval([U,L]);
end;
qdiff :=proc(v,T)
# compute quandle counting difference for Gauss
# code v and target quandle T
U:=homcount(gauss2pres(gfix(v)),T);
w:=[];;
for i from 1 to coldim(matrix([v])) do
w := [op(w), -1*eval(v[i])];
od;
x := 0;
while Re(w[1]) <> -1 do
x := w[1];
w:=subsop(1=NULL,w);
w := [op(w), eval(x)];
od;
L:= homcount(gauss2pres(gfix(w)),T);
eval(U-L);
end;
glist := proc(n)
```

```
# list Gauss codes with n crossings
T := [];
U:=[];
for i from 1 to n do
T:=[op(T),[0,I]];
S:=cartprod(T);
while not S[finished] do # S[nextvalue]()
U:=[op(U),S[nextvalue]()];
A:=permute(2*n);
B:=[];
for v in U do
for i from 1 to (2*n)! do
  w := A[i];
 t:=[];
  if w[1]=1 then
  for j from 1 to 2*n do
    if w[j] \mod 2 = 1 then
     z:=(eval(w[j])+1)/2;
     t:=[op(t),z+eval(v[z])];
    elif w[j] \mod 2 = 0 then
     z:=eval(w[j])/2;
     t:=[op(t),-1*z-eval(v[z])];
    fi;
   od;
   B:=[op(B),eval(t)];
  fi;
 od;
od;
eval(B);
end;
redI := proc(A)
# return the sublist of Gauss codes with no type-I reducibility
#
B := [];
n:=coldim(matrix([A[1]]));
for a in A do
 c:=false;
if a[1]+a[n]=0 then
  c:=true;
 fi;
 for i from 1 to n-1 do
```

```
if a[i]+a[i+1]=0 then
   c:=true;
   break;
  fi;
 od;
 if not c then
  B:=[op(B),eval(a)];
 fi;
od;
eval(B);
end;
redII := proc(A)
# return the sublist of Gauss codes with no type-II reducibility
B:=[];
n:=coldim(matrix([A[1]]));
for v in A do
 c:=false;
 a:=[];
 for i from 1 to n do
  a:=[op(a),eval(v[i])];
 od;
 a:=[op(a),eval(v[1])];
 for i from 1 to n do
  if ((Re(a[i])>0 \text{ and } Re(a[i+1])>0) \text{ or } (Re(a[i])<0 \text{ and } Re(a[i+1])<0))
   and (Im(a[i]) \Leftrightarrow Im(a[i+1])) then
   for j from 1 to n do
    if (a[j] = -1*eval(a[i]) and a[j+1] = -1*a[i+1]) or
       (a[j] = -1*eval(a[i+1]) and a[j+1] = -1*a[i]) then
     c:=true;
    fi;
   od;
  fi;
 od;
 if not c then
  a:=subsop(n+1=NULL,a);
  B:=[op(B),eval(a)];
 fi;
od;
eval(B);
end;
noevenint := proc(A)
```

```
# return the sublist of Gauss codes which are not evenly intersticed
B := [];
n:=coldim(matrix([A[1]]));
for a in A do
c:=true;
for i from 1 to n-1 do
  if c then
   j:=1;
  while a[i]+a[j] <> 0 do
   j:=j+1;
   od;
   if (j-1) \mod 2 = 0 then
   c:=false;
  fi;
  fi;
 od;
 if not c then
 B:=[op(B),eval(a)];
 fi;
od;
eval(B);
end;
rglist:= proc(n)
# generates list of n-crossing Gauss codes with
# no obvious classicality or reducibility
eval(noevenint(redI(redII(glist(n)))));
end;
qdcount:=proc(L,T)
\# counts how many codes have non-classicality detected by QD_T
#
for i from 1 to coldim(matrix([L])) do
if qdiff(L[i],T)<>0 then
 j:=j+1;
fi;
od;
eval(j);
end;
```

## References

- [1] Carter, J. Scott; Jelsovsky, Daniel; Kamada, Seiichi; Langford, Laurel; Saito, Masahico Quandle cohomology and state-sum invariants of knotted curves and surfaces. Trans. Amer. Math. Soc. 355 (2003) 3947-3989.
- [2] Carter, J. Scott; Kamada, Seiichi; Saito, Masahico Stable equivalence of knots on surfaces and virtual knot cobordisms. J. Knot Theory Ramifications 11 (2002) 311-322.
- [3] Carter, Scott; Kamada, Seiichi; Saito, Masahico Surfaces in 4-space. Encyclopaedia of Mathematical Sciences, 142. Low-Dimensional Topology, III. Springer-Verlag, Berlin, 2004.
- [4] Carter, J. Scott; Elhamdadi, Mohamed; Graña, Matias; Saito, Masahico Cocycle knot invariants from quandle modules and generalized quandle homology. Osaka J. Math. 42 (2005) 499-541.
- [5] Dye, H. A. Virtual knots undetected by 1 and 2-strand bracket polynomials, Topology Appl. 152 (2005) 141-160.
- [6] Dionsio, F. Miguel; Lopes, Pedro Quandles at finite temperatures. II. J. Knot Theory Ramifications 12 (2003) 1041-1092.
- [7] Fenn, Roger and Rourke, Colin. Racks and links in codimension two. J. Knot Theory Ramifications 1 (1992), 343-406.
- [8] Goussarov, Mikhail; Polyak, Michael; Viro, Oleg Finite-type invariants of classical and virtual knots. Topology 39 (2000) 1045-1068.
- [9] Ho, Benita and Nelson, Sam. *Matrices and Finite Quandles*, Homology, Homotopy and Applications 7 (2005) 197-208.
- [10] Henderson, Richard; Macedo, Todd; Nelson, Sam. Symbolic computation with finite quandles arXiv.org: math.GT/0508351.
- [11] Joyce, David. A classifying invariant of knots, the knot quandle J. Pure Appl. Algebra 23 (1982) 37-65.
- [12] Kauffman, Louis H. Virtual knot theory. European J. Combin. 20 (1999) 663-690.
- [13] Kauffman, Louis H. Detecting virtual knots. Atti Sem. Mat. Fis. Univ. Modena 49 (2001) 241-282.
- [14] Kuperberg, Greg. What is a virtual link? Algebr. Geom. Topol. 3 (2003) 587-591.
- [15] Kishino, Toshimasa; Satoh, Shin A note on non-classical virtual knots. J. Knot Theory Ramifications 13 (2004) 845-856.
- [16] Nelson, Sam. Virtual crossing realization, J. Knot Theory Ramifications 14 (2005) 931-951.
- [17] Nelson, Sam. Unknotting virtual knots with Gauss diagram forbidden moves, J. knot Theory Ramifications 10 (2001) 931-935.