Violation of Time Reversal Invariance in the Decays $K_L \to \pi^+\pi^-\gamma$ and $K_L \to \pi^+\pi^-e^+e^-$

L. M. Sehgal and J. van Leusen
Institute of Theoretical Physics, RWTH Aachen, D-52056 Aachen, Germany

The origin of the large CP-odd and T-odd asymmetry observed in the decay $K_L \to \pi^+\pi^-e^+e^-$ is traced to the polarization properties of the photon in the decay $K_L \to \pi^+\pi^-\gamma$. The Stokes vector of the photon $\vec{S} = (S_1, S_2, S_3)$ is studied as a function of the photon energy and found to possess CP-violating components S_1 and S_2 which are sizeable over a large part of the phase space, despite being proportional to the ϵ parameter of the K_L wave function. The component S_2 is T-even and manifests itself as a circular polarization of the photon, while S_1 is T-odd and gives rise to the asymmetry observed in $K_L \to \pi^+\pi^-e^+e^-$. The latter is shown to survive in the "hermitian" limit in which all unitarity phases are absent, and represents a genuine example of time reversal symmetry breaking in a CPT invariant theory.

13.20.Eb, 11.30.Er, 13.40.Hq

The KTeV experiment has reported the observation of a large CP-violating, T-odd asymmetry in the decay $K_L \to \pi^+\pi^-e^+e^-$ [1], in agreement with a theoretical prediction made some years ago [2,3]. In this letter, we trace the origin of this effect to a large violation of CP-invariance and T-invariance in the decay $K_L \to \pi^+\pi^-\gamma$, which is hidden in the polarization state of the photon. We explain why the effect is large, despite the fact that it stems entirely from the ϵ -impurity of the K_L wave function. Our analysis demonstrates that the T-odd asymmetry does not vanish in the limit in which unitarity phases, expressing the non-hermiticity of the effective Hamiltonian, are switched off, and thus represents a genuine example of time reversal non-invariance.

The decay $K_L \to \pi^+\pi^-\gamma$ is known empirically [4] to contain a bremsstrahlung component (IB) as well as a direct emisson component (DE), with a relative strength DE/(DE+IB)=0.68 for photons above 20~MeV. By contrast, the decay $K_S \to \pi^+\pi^-\gamma$ is well reproduced by pure bremsstrahlung. The simplest matrix element consistent with these features is [2]

$$\mathcal{M}(K_S \to \pi^+ \pi^- \gamma) = e f_S \left[\frac{\epsilon \cdot p_+}{k \cdot p_+} - \frac{\epsilon \cdot p_-}{k \cdot p_-} \right]$$

$$\mathcal{M}(K_L \to \pi^+ \pi^- \gamma) = e f_L \left[\frac{\epsilon \cdot p_+}{k \cdot p_+} - \frac{\epsilon \cdot p_-}{k \cdot p_-} \right]$$

$$+ e \frac{f_{DE}}{M_K^4} \epsilon_{\mu\nu\rho\sigma} \epsilon^{\mu} k^{\nu} p_+^{\rho} p_-^{\sigma}$$
(1)

where

$$f_L \equiv |f_S|g_{Br}, g_{Br} = \eta_{+-}e^{i\delta_0(s=M_K^2)},$$

$$f_{DE} \equiv |f_S|g_{M1}, g_{M1} = i(0.76)e^{i\delta_1(s)}.$$
 (2)

Here the direct emission has been represented by a CP-conserving magnetic dipole coupling g_{M1} , whose magnitude $|g_{M1}| = 0.76$ is fixed by the empirical ratio DE/IB. The phase factors appearing in g_{Br} and g_{M1} are dictated by the Low theorem for bremsstrahlung, and the Watson theorem for final state interactions. The factor i in g_{M1} is

a consequence of CPT invariance [5]. The matrix element for $K_L \to \pi^+\pi^-\gamma$ contains simultaneously electric multipoles associated with bremsstrahlung $(E1, E3, E5, \cdots)$, which have CP = +1, and a magnetic M1 multipole with CP = -1. It follows that interference of the electric and magnetic emissions should give rise to CP-violation.

To determine the nature of this interference, we write the $K_L \to \pi^+\pi^-\gamma$ amplitude more generally as

$$\mathcal{M}(K_L \to \pi^+ \pi^- \gamma) = \frac{1}{M_K^3} \left\{ E(\omega, \cos \theta) \right.$$

$$\times \left[\epsilon \cdot p_+ k \cdot p_- - \epsilon \cdot p_- k \cdot p_+ \right]$$

$$+ M(\omega, \cos \theta) \epsilon_{\mu\nu\rho\sigma} \epsilon^{\mu} k^{\nu} p_+^{\rho} p_-^{\sigma}$$

$$\left. + M(\omega, \cos \theta) \epsilon_{\mu\nu\rho\sigma} \epsilon^{\mu} k^{\nu} p_+^{\rho} p_-^{\sigma} \right\}$$

where ω is the photon energy in the K_L rest frame, and θ is the angle between π^+ and γ in the $\pi^+\pi^-$ rest frame. In the model represented by Eqs. (1) and (2), the electric and magnetic amplitudes are (omitting a common factor $e|f_S|/M_K$)

$$E = \left(\frac{2M_K}{\omega}\right)^2 \frac{g_{Br}}{1 - \beta^2 \cos^2 \theta}$$

$$M = g_{M1} \tag{4}$$

where $\beta = (1 - 4m_{\pi}^2/s)^{1/2}$, \sqrt{s} being the $\pi^+\pi^-$ invariant mass. The Dalitz plot density, summed over photon polarizations is

$$\frac{d\Gamma}{d\omega \, d\cos\theta} = \frac{1}{512\pi^3} \left(\frac{\omega}{M_K}\right)^3 \beta^3 \left(1 - \frac{2\omega}{M_K}\right) \times \sin^2\theta \left[|E|^2 + |M|^2\right]. \tag{5}$$

Clearly, there is no interference between the electric and magnetic multipoles if the photon polarization is unobserved. Therefore, any CP-violation involving the interference of g_{Br} and g_{M1} is encoded in the polarization state of the photon.

The photon polarization can be defined in terms of the density matrix

$$\rho = \begin{pmatrix} |E|^2 & E^*M \\ EM^* & |M|^2 \end{pmatrix} = \frac{1}{2} \left(|E|^2 + |M|^2 \right) \left[\mathbb{1} + \vec{S} \cdot \vec{\tau} \right]$$
(6)

where $\vec{\tau} = (\tau_1, \tau_2, \tau_3)$ denotes the Pauli matrices, and \vec{S} is the Stokes vector of the photon with components

$$S_{1} = 2Re (E^{*}M) / (|E|^{2} + |M|^{2})$$

$$S_{2} = 2Im (E^{*}M) / (|E|^{2} + |M|^{2})$$

$$S_{3} = (|E|^{2} - |M|^{2}) / (|E|^{2} + |M|^{2}).$$
(7)

The component S_3 measures the relative strength of the electric and magnetic radiation at a given point in the Dalitz plot. The effects of CP-violation reside in the components S_1 and S_2 , which are proportional to $Re\left(g_{Br}^{*}g_{M1}\right)$ and $Im\left(g_{Br}^{*}g_{M1}\right)$, respectively. Physically, S_2 is the net circular polarization of the photon: it is proportional to the difference of $|E-iM|^2$ and $|E+iM|^2$, which are the probabilities for left-handed and right-handed radiation. Such a polarization is a CPodd, T-even effect, which is known to be possible in decays like $K_L \to \pi^+\pi^-\gamma$ or $K_{L,S} \to \gamma\gamma$ whenever there is CP-violation accompanied by unitarity phases [5,6]. To understand the significance of S_1 , we examine the dependence of the $K_L \to \pi^+\pi^-\gamma$ decay on the angle ϕ between the polarization vector $\vec{\epsilon}$ and the unit vector \vec{n}_{π} normal to the decay plane (we choose coordinates such that $\vec{k} = (0, 0, k), \vec{n}_{\pi} = (1, 0, 0), \vec{p}_{+} = (0, p \sin \theta, p \cos \theta)$ and $\vec{\epsilon} = (\cos \phi, \sin \phi, 0)$:

$$\frac{d\Gamma}{d\omega \, d\cos\theta \, d\phi} \sim |E\sin\phi - M\cos\phi|^2$$

$$\sim 1 - [S_3\cos 2\phi + S_1\sin 2\phi]. \tag{8}$$

Notice that the Stokes parameter S_1 appears as a coefficient of a term $\sin 2\phi$ which changes sign under CP as well as T. Thus S_1 is a measure of a CP-odd, T-odd correlation. The essential idea of Refs. [2,3] is to use in place of $\vec{\epsilon}$, the vector \vec{n}_l normal to the plane of the Dalitz pair in the reaction $K_L \to \pi^+\pi^-\gamma^* \to \pi^+\pi^-e^+e^-$. This motivates the study of the distribution $d\Gamma/d\phi$ in the decay $K_L \to \pi^+\pi^-e^+e^-$, where ϕ is the angle between the $\pi^+\pi^-$ and e^+e^- planes.

To obtain a quantitative idea of the magnitude of CP-violation in $K_L \to \pi^+\pi^-\gamma$, we show in Fig. 1a the three components of the Stokes vector as a function of the photon energy. These are calculated from the amplitudes (4) using weighted averages of $|E|^2$, $|M|^2$, E^*M and EM^* over $\cos\theta$ [7]. The values of S_1 and S_2 are remarkably large, considering that the only assumed source of CP-violation is the ϵ -impurity in the K_L wave-function ($\epsilon = \eta_{+-}$). Clearly the factor $(2M_K/\omega)^2$ in E enhances it to a level that makes it comparable to the CP-conserving amplitude M. This is evident from the behaviour of the parameter S_3 , which swings from a dominant electric behaviour at low ω ($S_3 \approx 1$) to a dominant magnetic behaviour at large ω ($S_3 \approx -1$), with a zero in the region

 $\omega \approx 60\,MeV$. The essential difference between the T-odd parameter S_1 and the T-even parameter S_2 comes to light when we compare their behaviour in the "hermitian" limit: this is the limit in which the T-matrix or effective Hamiltonian governing the decay $K_L \to \pi^+\pi^-\gamma$ is taken to be hermitian, all unitarity phases related to real intermediate states being dropped. This limit is realized by taking δ_0 , $\delta_1 \to 0$, and $arg \epsilon \to \pi/2$. The last of these follows from the fact that ϵ may be written as

$$\epsilon = \frac{\Gamma_{12} - \Gamma_{21} + i \left(M_{12} - M_{21} \right)}{\gamma_S - \gamma_L - 2i \left(m_L - m_S \right)} \tag{9}$$

where $H_{eff} = M - i\Gamma$ is the mass matrix of the K^0 - \overline{K}^0 system. The hermitian limit obtains when $\Gamma_{12} = \Gamma_{21} = \gamma_S = \gamma_L = 0$. As seen from Fig. 1b, S_2 vanishes in this limit, but S_1 survives, as befits a CP-odd, T-odd observable. This difference in behaviour is obvious from the fact that in the hermitian limit

$$S_1 \sim Re(g_{Br}^* g_{M1}) \sim \sin(\phi_{+-} + \delta_0 - \delta_1) \to 1$$

 $S_2 \sim Im(g_{Br}^* g_{M1}) \sim \cos(\phi_{+-} + \delta_0 - \delta_1) \to 0$ (10)

Fig. 1c shows what happens in the CP-invariant limit $\epsilon \to 0$: the parameters S_1 , S_2 collapse to zero, while S_3 attains the uniform value -1. It is clear that we are dealing here with an exceptional situation in which a CP-impurity of a few parts in a thousand in the K_L wavefunction is magnified into a huge CP-odd, T-odd effect in the photon polarization.

We can now examine how these large CP-violating effects are transported to the decay $K_L \to \pi^+\pi^-e^+e^-$. The matrix element for $K_L \to \pi^+\pi^-e^+e^-$ can be written as [2,3]

$$\mathcal{M}(K_L \to \pi^+ \pi^- e^+ e^-) = \mathcal{M}_{br} + \mathcal{M}_{mag} + \mathcal{M}_{CR} + \mathcal{M}_{SD}. \tag{11}$$

Here \mathcal{M}_{br} and \mathcal{M}_{mag} are the conversion amplitudes associated with the bremsstrahlung and M1 parts of the $K_L \to \pi^+\pi^-\gamma$ amplitude. In addition, we have introduced an amplitude \mathcal{M}_{CR} denoting $\pi^+\pi^-$ production in a J=0 state (not possible in a real radiative decay), as well as an amplitude \mathcal{M}_{SD} associated with the short-distance interaction $s \to d \, e^+ e^-$. The last of these turns out to be numerically negligible because of the smallness of the CKM factor $V_{ts}V_{td}^*$. The s-wave amplitude \mathcal{M}_{CR} , if approximated by the K^0 charge radius diagram, makes a small ($\sim 1\%$) contribution to the decay rate. Thus the dominant features of the decay are due to the conversion amplitude $\mathcal{M}_{br} + \mathcal{M}_{mag}$.

Within such a model, one can calculate the differential decay rate in the form [3]

$$d\Gamma = I(s_{\pi}, s_{l}, \cos \theta_{l}, \cos \theta_{\pi}, \phi) ds_{\pi} ds_{l} d\cos \theta_{l} d\cos \theta_{\pi} d\phi.$$
(12)

Here s_{π} (s_l) is the invariant mass of the pion (lepton) pair, and θ_{π} (θ_l) is the angle of the π^+ (l^+) in the $\pi^+\pi^ (l^+l^-)$ rest frame, relative to the dilepton (dipion) momentum vector in that frame. The all-important variable ϕ is defined in terms of unit vectors constructed from the pion momenta $\vec{p_{\pm}}$ and lepton momenta $\vec{k_{\pm}}$ in the K_L rest frame:

$$\begin{split} \vec{n}_{\pi} &= \left(\vec{p}_{+} \times \vec{p}_{-} \right) / \left| \vec{p}_{+} \times \vec{p}_{-} \right|, \\ \vec{n}_{l} &= \left(\vec{k}_{+} \times \vec{k}_{-} \right) / \left| \vec{k}_{+} \times \vec{k}_{-} \right|, \\ \vec{z} &= \left(\vec{p}_{+} + \vec{p}_{-} \right) / \left| \vec{p}_{+} + \vec{p}_{-} \right|, \end{split}$$

$$\sin \phi = \vec{n}_{\pi} \times \vec{n}_{l} \cdot \vec{z} \ (CP = -, T = -),$$

$$\cos \phi = \vec{n}_{\pi} \cdot \vec{n}_{l} \quad (CP = +, T = +). \tag{13}$$

In Ref. [2], an analytic expression was derived for the 3-dimensional distribution $d\Gamma/ds_l ds_\pi d\phi$, which has been used in the Monte Carlo simulation of this decay. In Ref. [3], a formalism was presented for obtaining the fully differential decay function $I(s_\pi, s_l, \cos \theta_l, \cos \theta_\pi, \phi)$.

The principal results of the theoretical model discussed in [2,3] are as follows:

1. Branching ratio: This was calculated to be [2]

$$BR(K_L \to \pi^+ \pi^- e^+ e^-) = (1.3 \times 10^{-7})_{Br} + (1.8 \times 10^{-7})_{M1} + (0.04 \times 10^{-7})_{CR}$$
$$\approx 3.1 \times 10^{-7}, \qquad (14)$$

which agrees well with the result $(3.32\pm0.14\pm0.28)\times10^{-7}$ measured in the KTeV experiment [1]. (A preliminary branching ratio 2.9×10^{-7} has been reported by NA48 [8]).

2. Asymmetry in ϕ distribution: The model predicts a distribution of the form

$$\frac{d\Gamma}{d\phi} \sim 1 - (\Sigma_3 \cos 2\phi + \Sigma_1 \sin 2\phi) \tag{15}$$

which is in complete analogy with the distribution given by Eq. (8) in the case of $K_L \to \pi^+\pi^-\gamma$. The last term is CP- and T-violating, and produces an asymmetry

$$\mathcal{A} = \frac{\left(\int_0^{\pi/2} - \int_{\pi/2}^{\pi} + \int_{\pi}^{3\pi/2} - \int_{3\pi/2}^{2\pi}\right) \frac{d\Gamma}{d\phi} d\phi}{\left(\int_0^{\pi/2} + \int_{\pi/2}^{\pi} + \int_{\pi}^{3\pi/2} + \int_{3\pi/2}^{2\pi}\right) \frac{d\Gamma}{d\phi} d\phi} = -\frac{2}{\pi} \Sigma_1. \quad (16)$$

The predicted value [2,3] is

$$|\mathcal{A}| = 15\% \sin(\phi_{+-} + \delta_0(M_K^2) - \overline{\delta}_1) \approx 14\%$$
 (17)

to be compared with the KTeV result [1]

$$|\mathcal{A}|_{KTeV} = (13.6 \pm 2.5 \pm 1.2)\%$$
 (18)

The parameters Σ_3 and Σ_1 are calculated to be $\Sigma_3 = -0.133$, $\Sigma_1 = 0.23$. The ϕ -distribution measured by

KTeV agrees with this expectation (after acceptance corrections made in accordance with the model). It should be noted that the sign of Σ_1 (and of the asymmetry \mathcal{A}) depends on whether the numerical coefficient in g_{M1} is taken to be +0.76 or -0.76. The data support the positive sign chosen in Eq. (2).

3. Variation of $\Sigma_{1,3}$ with s_π : As shown in Fig. 2, the parameters Σ_1 and Σ_3 have a variation with s_π that is in close correspondence with the variation of S_1 and S_3 . (Recall that the photon energy ω in $K_L \to \pi^+\pi^-\gamma$ can be expressed in terms of s_π : $s_\pi = M_K^2 - 2M_K\omega$.) In particular the zero of Σ_3 and the zero of S_3 occur at almost the same value of s_π . The similarity in the shape of Σ_1 and S_1 confirms the assertion that the asymmetry seen in $K_L \to \pi^+\pi^-e^+e^-$ is related to the CP-odd, T-odd component of the Stokes vector in $K_L \to \pi^+\pi^-\gamma$. The difference in scale is a measure of the analyzing power of the Dalitz pair process, viewed as a probe of the photon polarization.

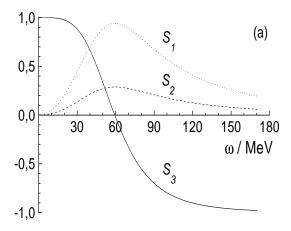
Finally, we remark that our analysis takes for granted the validity of CPT invariance in the decays $K_L \to \pi^+\pi^-\gamma$ and $K_L \to \pi^+\pi^-e^+e^-$. If the assumption of CPT invariance is relaxed, the asymmetry observed in the KTeV experiment may be interpreted as some combination of T- and CPT-violation [9]. From the point of view of the present paper, the effect is understandable in a CPT-invariant framework, and follows inexorably from the empirical features of the decays $K_{L,S} \to \pi^+\pi^-\gamma$ mentioned at the outset.

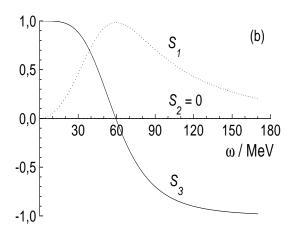
Some of the ideas of this paper were presented by L. M. S. at the Kaon 99 Conference in Chicago [10].

- KTeV collaboration, A. Alavi-Harati et al., hep-ex/ 9908020, submitted to Phys. Rev. Lett.; A. Ledovskoy, talk at the Kaon 99 Conference, to be published in the Proceedings.
- [2] L. M. Sehgal and M. Wanninger, Phys. Rev. D 46, 1035 (1992); *ibid.*. D 46, 5209(E) (1992).
- [3] P. Heiliger and L. M. Sehgal, Phys. Rev. D 48, 4146 (1993).
- [4] E. J. Ramberg et al., Fermilab Report No. Fermilab-Conf-91/258,1991; Phys. Rev. Lett. 70, 2525 (1993).
- [5] T. D. Lee and C. S. Wu, Annu. Rev. Nucl. Sci. 16, 511 (1966); G. Costa and P. K. Kabir, Nuovo Cimento A 61, 564 (1967); L. M. Sehgal and L. Wolfenstein, Phys. Rev. 162, 1362 (1967).
- [6] L. M. Sehgal, Phys. Rev. D 4, 267 (1971).
- [7] In our numerical work we take $\phi_{+-} = 43^{\circ}$, $\delta_0(M_K^2) = 40^{\circ}$, and an average value $\overline{\delta}_1 = 10^{\circ}$. We have also carried out a calculation which includes the s-dependence

of $\delta_1(s)$, as well as the measured form factor $g_{M1}(s)$ [1,4] in place of the constant value $g_{M1}=0.76$. The curves in Fig. 1a are mildly affected, the zero in S_3 and the maximum in S_1 , S_2 shifting to about $50\,MeV$.

- [8] NA48 collaboration, S. Wronka, talk at the Kaon 99 Conference, to be published in the Proceedings.
- [9] L. Wolfenstein, Phys. Rev. Lett. 83, 911 (1999);
 L. Alvarez-Gaume et al., hep-ph/9903458; J. Ellis and
 N. E. Mavromatos, hep-ph/9903386; I. I. Bigi and
 A. I. Sanda, hep-ph/9904484.
- [10] L. M. Sehgal, hep-ph/9908338, talk at the Kaon 99 Conference, to be published in the Proceedings.





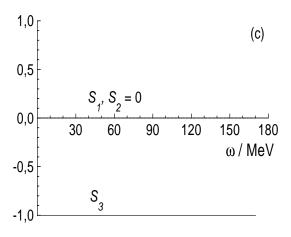


FIG. 1. (a) Stokes parameters of photon in $K_L \to \pi^+ \pi^- \gamma$; (b) Hermitian limit $\delta_0 = \delta_1 = 0$, $\arg \epsilon = \pi/2$; (c) CP-invariant limit $\epsilon \to 0$.

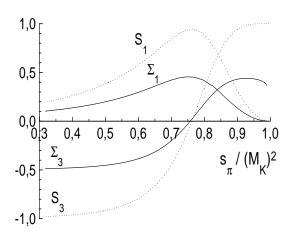


FIG. 2. Parameters Σ_1 and Σ_3 describing the ϕ - distribution in $K_L \to \pi^+\pi^-e^+e^-$, compared with the Stokes parameters S_1 and S_3 in $K_L \to \pi^+\pi^-\gamma$.