HEAVY FLAVOUR PRODUCTION¹

Paolo Nason

 $CERN^2$

Abstract

I review recent developments in the theory of heavy flavour production. In particular, I dicuss the next-to-leading resummation of soft gluon effects in heavy flavour hadroproduction, and the next-to-leading resummation of collinear radiation in the production of heavy flavour at large transverse momenta.

¹ Talk presented at the 12th Rencontre de Physique de la Valle d'Aoste, La Thuile, March 1998.

² From November 1st, INFN, Milan, Italy

1 Introduction

In this talk I will review recent progress in heavy flavour production. Current interest in this field is expecially motivated by the need to predict cross sections and estimating backgrounds for collider physics, and by its potential for QCD tests and for constraining the parton densities. The availability of relatively light (charm), moderately heavy (bottom), and very heavy (top) quarks opens the possibility of studying the impact of low scale, non perturbative effects in the production mechanism.

Heavy quark production cross sections in hadronic collisions are known to order α_s^3 for the total cross section [1] [2], for the 1-particle inclusive distributions [3] [4], and for the 2-particle inclusive distributions [5]. A recent review has appeared in [6], where a comprehensive bibliography can also be found.

Recently, calculations of heavy flavour production in e^+e^- annihilation at order α_s^2 have been completed [7] [8] [9]. Their most direct applications are in the field of jet studies. They are sometimes referred to as *b* mass measurements from jets [10] [11], or as studies of the flavour independence of the strong charge [12].

Other interesting applications are the study of correlations in $b\bar{b}$ momenta [13], which is an important systematics in the study of $R_{\rm b}$, and fragmentation function studies [14].

It is quite clear that other important applications will arise with future e^+e^- colliders above the $t\bar{t}$ threshold.

In this talk I will discuss in more detail problems that go beyond the fixed order perturbation theory. In particular, I will focus on a recent calculation of soft gluon resummation effects at next-to-leading order [15], and on the high transverse momentum heavy flavour production [16].

2 Limitations of Fixed Order Results

In special kinematic regions, large logarithms in the coefficients of the perturbative expansion spoil its convergence. In particular, for

• Total cross-sections:

- At very high energy, one expects terms of order $\operatorname{Born} \times [\alpha_s \log S/m_Q^2]^n$ to arise at all orders in perturbation theory. This problem, related to the small-x problem

in DIS physics, is relevent, for example, for bottom production at the Tevatron and at the LHC.

- When we approach the threshold region for the production of the heavy flavour pair, terms of order Born× $[\alpha_s \log^2(1-4m_Q^2/S)]^n$ arise. These terms are relevant for the production of top at the Tevatron, for the production of *b* at HERAb, and for the production of charm at relatively low CM energy.
- Differential distributions:
 - For the production of heavy flavour at high transverse momenta one expects terms of order $\operatorname{Born} \times [\alpha_s \log p_T / m_Q^2]^n$ to arise at all orders in perturbation theory. This problem is relevant for the production of charm and bottom at high transverse momentum at the Tevatron, but also, perhaps, for the production of very high transverse momentum top quarks at the LHC.
 - For the production of a heavy flavour pair, when the transverse momentum of the pair is small, one expects terms of order Born $\times [\alpha_{\rm s} \log^2 p_T/m_{\rm Q}]^n$. The resummation of these terms is analogous to the problem of computing the transverse momentum of the W in hadronic collisions.

Most of these problems have received some attention in the literature. In this talk I will discuss the resummation of logarithms arising from the threshold region, and the p_T spectrum of a heavy quark, since some progress has been made recently on these two topics.

3 Soft Gluon Resummation For Total Cross Sections

QCD favours soft gluon radiation. When radiation is restricted because of phase-space constraints, the cross section is reduced (Sudakov suppression). Suppression may become enhancement, depending upon how big a fraction of the gluon radiation effects are incorporated already in the structure functions, and must therefore be subtracted.

3.1 How the logarithms are organized

The organization of the large logarithms generated by soft gluon emissions is as follows

$$\sigma = \sigma_0 \times \exp\left[\log\xi \ g_1(\alpha_s\log\xi) + g_2(\alpha_s\log\xi) + \mathcal{O}(\alpha_s(\alpha_s\log\xi)^k)\right]$$
(1)

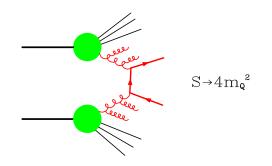


Figure 1: Soft gluon emission in heavy flavour production near threshold.

where $\xi = m_{\rm th}/m_{\rm Q}$, and $m_{\rm th}$ is a mass parameter related to the typical distance from threshold of the production process. For example, one may think of the $m_{\rm th}$ as the average value of $(\hat{s} - 4m_{\rm Q}^2)/2m_{\rm Q}$. The functions g_1 and g_2 have a power expansion in their argument:

$$g_{1/2}(\alpha_{\rm s}\log\xi) = g_{1/2}^{(1)} \alpha_{\rm s}\log\xi + g_{1/2}^{(2)} (\alpha_{\rm s}\log\xi)^2 + \dots$$
 (2)

Leading logarithmic (LL) resummation includes only the term g_1 in the exponent, while next-to-leading (NLL) resummation includes also the term g_2 .

In heavy quark production, the Born cross-section σ_0 is of order α_s^2 , and the resummation formula has the expansion

$$\sigma = \sigma_0 \times \left(1 + g_1^{(1)} \alpha_s \log^2 \xi + \ldots \right)$$
(3)

Since the Born and $\mathcal{O}(\alpha_s^3)$ terms are known exactly, one can replace them with the exact result. This procedure leads to a next-to-leading order (NLO), LL resummed cross section. Several groups have developed and applied the relevant formulae [17] [18] [19], and dangerous pitfalls to avoid when implementing the resummation have been discussed in [19].

It turns out that, with the addition of the LL resummation, no improvement in the scale dependence can be expected. In fact, for example, the scale in the value of α_s in the resummation formula is not specified exactly, since its scale variation is of NLL order:

$$\frac{d}{d\log\mu^2}\log\xi \ g_1(\alpha_{\rm s}\log\xi) = -b_0\alpha_{\rm s}^2\log^2\xi \ g_1'(\alpha_{\rm s}\log\xi) \tag{4}$$

(where I used the evolution equation $d\alpha_s/d\log\mu^2 = -b_0\alpha_s^2$).

3.2 NLO NLL resummed result

If NLL terms are included, one can expect a reduction in the scale dependence. Formulae for the NLL soft gluon resummation have been obtained by

- Kidonakis, Sterman: for the case of a heavy quark pair produced at fixed invariant mass [20].
- Bonciani, Catani: directly for the case of the total cross section [21]. This avoids the need to perform the angular integration numerically.

Phenomenological prediction have been obtained in [15].

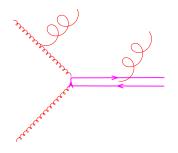


Figure 2: Intuitive graphical illustration of soft gluon radiation near threshold. Long wavelength gluons see the heavy quark pair as a single object.

When the $Q\bar{Q}$ pair is emitted near threshold, the quark and antiquark are at rest with respect to each other, and thus behave as a single particle as far as soft gluon emission is concerned (see fig. 2). A $Q\bar{Q}$ pair can be in a color singlet state, that is to say, in a globally colorless state. In this case it does not emit soft gluons: resummation is the same as for the Drell-Yan process. Or, it can be in a color octet state. In this case it can emit. Thus the resummation is performed by separating out the singlet and octet part of the Born cross section, and applying different soft-gluon resummation factors to them.

The scale dependence is considerably reduced after the inclusion of NLL resummation. This is illustrated in fig. 3 and in table 1 for top production at the Tevatron. The new uncertainty band at the Tevatron, including resummation effects, is contained in the NLO one, confirming the fact that soft gluon effects are not large for top production at the Tevatron. Analogous results for bottom production at HERAb are shown in fig. 4 and in table 2. Also in this case, NLL resummation leads to an improvement in the precision of the theoretical results.

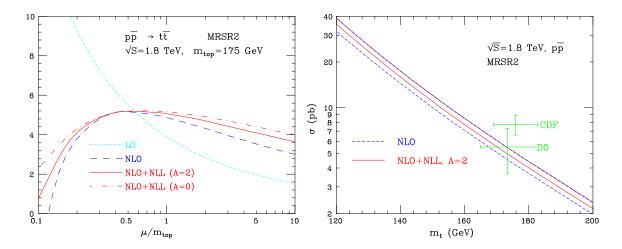


Figure 3: Resumantion results for the top cross section

	$p\bar{p}$ at $\sqrt{S} = 1.8$ TeV		$pp \text{ at } \sqrt{S} = 14 \text{ TeV}$		
$\mu_{\rm R}=\mu_{\rm F}$	NLO	NLO+NLL	NLO	NLO+NLL	
$m_{\rm top}/2$	5.17	5.19	893	885	
$m_{ m top}$	4.87	5.06	803	833	
$2m_{\rm top}$	4.31	4.70	714	794	

Table 1: Total $t\bar{t}$ cross-sections ($m_t = 175 \text{ GeV}$) at the Tevatron and LHC, in pb. PDF set MRSR2.

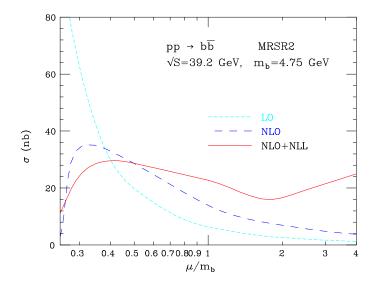


Figure 4: Scale dependence in bottom production at HERAb.

	$m_b=4.5~{ m GeV}$		$m_b = 5.0 \text{ GeV}$	
$\mu_{\rm R}=\mu_{\rm F}$	NLO	NLO+NLL	NLO	NLO+NLL
$m_b/2$	27.4	27.3	11.2	11.5
m_b	15.7	22.8	6.26	9.75
$2m_b$	8.74	18.0	3.43	7.63

Table 2: Total $b\bar{b}$ cross-sections (in nb) at HERAB (pp at $\sqrt{S} = 39.2$ GeV), as a function of the the b mass m_b . PDF set MRSR1.

4 Resummation of large logarithms of the transverse momentum

It is known that at order α_s^3 there are graphs (such as the ones shown in fig. 5) that give cross section contributions enhanced by a factor $\log p_T/m_Q$. It can be shown that at



Figure 5: Enhanced collinear regions in heavy flavour production at large transverse momenta

higher and higher order, the structure of these logarithms is as follows

$$\frac{d\sigma}{dp_T} = \frac{d\sigma_0}{dp_T} \times \left(1 + \sum_{i=1}^{\infty} c_i^{(1)} (\alpha_{\rm s} \log p_T / m_{\rm Q})^i + \sum_{i=1}^{\infty} c_i^{(2)} \alpha_{\rm s} (\alpha_{\rm s} \log p_T / m_{\rm Q})^i + \dots\right),$$
(5)

where one usually refers to the terms up to to first sum as leading-logarithmic terms (LL), and up to the second sum as next-to-leading logarithmic (NLL), and so on. The formalism for the resummation of these logarithms is the same as the formalism for the inclusive production of hadrons at large transverse momenta, based upon the factorization theorem formula

$$\frac{d\sigma_h}{dp_T^2} = \sum_{ijk} \int dx_1 \, dx_2 \, \frac{dz}{z^2} f_i(x_1) \, f_j(x_2) \, D_k^{(h)}(z) \frac{d\hat{\sigma}_{ij \to k}}{d\hat{p}_T^2} \, d\hat{p}_T^2$$

where the structure functions f, the fragmentation functions D, and the partonic cross section $\hat{\sigma}$, all depend upon a factorization and renormalization scale μ . In the case of a light hadron, i, j and k can be any parton, and the structure functions and fragmentation functions must be measured.

The same formalism applies when one looks at the production of a heavy quark at large transverse momentum, the only differences being that

- The fragmentation function $D_i^{(h)}$ is replaced by the heavy quark fragmentation function $D_i^{(Q)}$. All partons i, j and k may also be the heavy quark or antiquark.
- The fragmentation function $D_i^{(Q)}$ for the heavy quark can be computed [22].
- The parton density for finding a heavy quark in a hadron can be computed [23].

The formalism for the production of high momentum heavy quarks in e^+e^- annihilation has been developed in [22]. The formalism for the production of hadrons at large transverse momenta in hadronic collisions have been developed at NLO in [24], and the formalism for the production of heavy quark at large transverse momentum in hadronic collisions has been put together in [25].

Many applications to LEP physics, hadron collider physics, and HERA physics have appeared.

The problem that has remained unsolved until now is the following: The fragmentation function formalism neglects mass effects. It is never clear at what value of p_T mass effects are truly negligible.

It has been known from quite some time that the fixed order (NLO) and the resummed calculation of Cacciari and Greco match nicely at values of p_T above 10 GeV (see fig. 6). This would suggest that mass corrections are in fact small. As we will see, instead, the matching at 10 GeV is quite accidental, and mass corrections are large.

5 The matched calculation

The procedure can be schematically defined as follows. The NLO calculation gives the terms

$$\frac{d\sigma}{dp_T^2} = A(m)\alpha_s^2 + B(m)\alpha_s^3 + \mathcal{O}(\alpha_s^4)$$

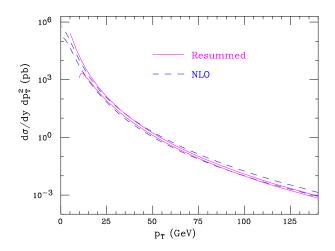


Figure 6: Comparison between the resummed and fixed order bottom production cross section at large transverse momenta, at the Tevatron.

The explicit dependence upon \hat{s} , p_T and μ is not indicated, and $\alpha_s = \alpha_s(\mu)$. The resummed calculation gives the terms

$$\frac{d\sigma}{dp_T^2} = \alpha_s^2 \sum_{i=0}^{\infty} a_i (\alpha_s \log \mu/m)^i + \alpha_s^3 \sum_{i=0}^{\infty} b_i (\alpha_s \log \mu/m)^i + \mathcal{O}(\alpha_s^4 (\alpha_s \log \mu/m)^i) + \mathcal{O}(\alpha_s^2 (m/p_T)^q) .$$
(6)

If $\mu \approx p_T \approx \hat{s}$, the coefficients a_i and b_i are not large (i.e., they contain no large logarithms). The only large logarithms are explicitly indicated. Our matched calculation should give

$$\frac{d\sigma}{dp_T^2} = A(m)\alpha_s^2 + B(m)\alpha_s^3 + \alpha_s^2 \sum_{i=2}^{\infty} a_i(\alpha_s \log \mu/m)^i + \alpha_s^3 \sum_{i=1}^{\infty} b_i(\alpha_s \log \mu/m)^i$$

+ $\mathcal{O}(\alpha_s^4(\alpha_s \log \mu/m)^i) + \mathcal{O}(\alpha_s^4(m/p_T)^q)$

This looks simple, but it is in fact not so simple, since the various terms in the resummed calculation are buried inside the structure functions and the fragmentation functions for the heavy quark.

We thus adopted the following approach: we computed the relevant combinations of a_0 , a_1 and b_1 , from the relations

$$A(m) = a_0 + \mathcal{O}((m/p_T)^q)$$

$$B(m) = a_1 \log \mu / m + b_0 + \mathcal{O}((m/p_T)^q)$$

In other words, with a mathematical procedure, we find the massless limit of the massive calculation. Notice that this is not a real limit, since there are logarithms of the mass that we must keep. In the following

- FO: fixed order calculation
- FOM0: massless limit (in the above sense) of the fixed order calculation
- RS: resummed calculation
- FONLL: FO-FOM0+RS, the result we seek

The FOM0 result is a linear function of $\log m$, everything else being kept fixed. As can be seen from fig. 7, mass effects are large: for m = 2GeV and $p_T = 5$ we still see substantial (100%) effects. Another consistency check is shown in fig. 8, which shows that

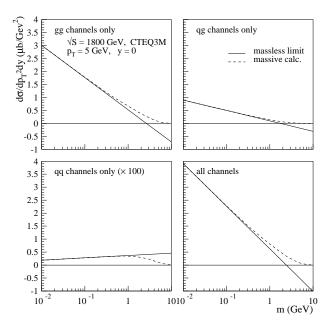


Figure 7: Massless limit of the fixed order calculation for the various incoming partons contributions. The straight lines represent the FOM0 approach.

the RS calculation tends to coincide with the FOM0 calculation for small α_s .

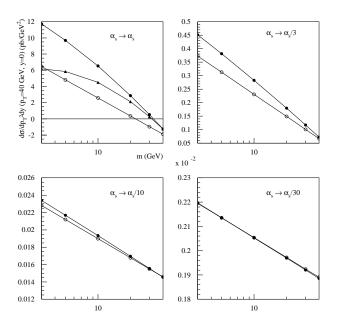


Figure 8: Cross section as a function of the mass at fixed p_T , for various values of α_s . The empty circles represent the FOM0 calculation, the triangles represent the exact RS calculation, and the full circles represent an appropriate approximation to the RS calculation (see ref [16] for details).

Our final result is given by the formula

FONLL = FO + (RS - FOM0)
$$\frac{p_T^2}{p_T^2 + (cm)^2}$$
.

This has the correct properties of being NLL accurate, and to include mass effects up to the order α_s^3 . RS and FOM0 calculation obtained at the same transverse mass as the FO, instead of same p_T (for FO this is different) to avoid large mismatch due to parton luminosity differences.

The value of c that we pick has the following meaning: it is the value of p_T/m at which we believe that the massless formulae make any sense at all. From fig. 9 it is apparent that a value $c \approx 5$ is adequate. Our final results are shown in fig. 10. A slight anhancement for intermediate values of the transverse momentum is present. At very large transverse momenta, a sensible reduction of scale dependence is found. At LL, we do not expect any improvement in scale dependence. This is illustrated in fig. 11, where the resummed calculation is included only at the LL level³.

³Our result in this case is at variance with the result of ref. [26].

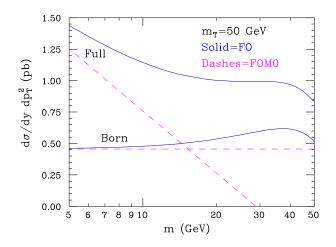


Figure 9: Differential cross section at fixed transverse mass, as a function of the mass. It is clear from the figure that the massless approximation is very bad for $p_T/m \lesssim 5$.

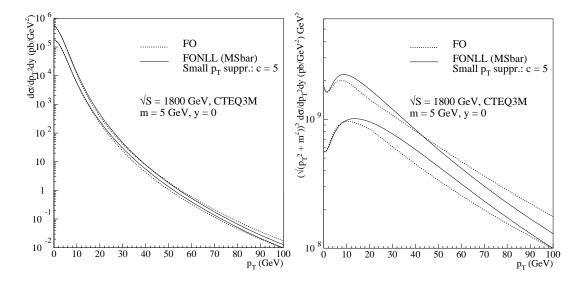


Figure 10: Comparison between the matched calculation and the fixed order one. A slight anhancement for intermediate values of the transverse momentum is present. At very large transverse momenta, a sensible reduction of scale dependence is found.

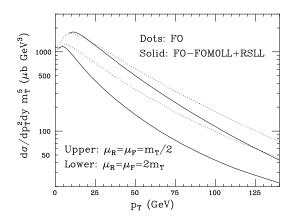


Figure 11: Matched calculation at the leading logarithmic level. No improvement in the scale dependence can be observed.

6 Conclusions

The study of all order resummation of enhanced effects helps to increase the precision of theoretical predictions in heavy flavour production. NLL resummation of soft gluon effects reduces the theoretical uncertainties in top cross sections for the Tevatron, and for b cross sections at HERAb.

Appropriately matched NLL resummation of large p_T logarithms gives a hint of slight increase in the predicted cross section, going towards a better agreement with data. Other ingredients of the calculation also go in the right direction. Non-perturbative effects in fragmentation functions (the ϵ parameter in the Peterson Fragmentation function) turn out to be smaller than previously thought. This is shown by the LEP measurements of the b fragmentation function, and by detailed study of charm production in e^+e^- annihilation [27]. A detailed study of the p_T spectrum, with all modern ingredients, is needed now.

References

- [1] P. Nason, S. Dawson and R. K. Ellis, *Nucl. Phys.* B303(1988)607.
- [2] W. Beenakker, H. Kuijf, W.L. van Neerven and J. Smith, *Phys. Rev.* D40(1989)54.
- [3] P. Nason, S. Dawson and R. K. Ellis, Nucl. Phys. B327(1989)49; erratum ibid. B335(1990)260.

- [4] W. Beenakker, W.L. van Neerven, R. Meng, G.A. Schuler and J. Smith, Nucl. Phys. B351(1991)507.
- [5] M. Mangano, P. Nason e G. Ridolfi, *Nucl. Phys.* B373(1992)295.
- [6] S. Frixione, M.L. Mangano, P. Nason and G. Ridolfi, "Heavy-Quark Production", hep-ph/9702287, published in "Heavy Flavours II", eds. A.J. Buras and M. Lindner, Advanced Series on Directions in High Energy Physics, (World Scientific Publishing Co., Singapore).
- [7] G. Rodrigo, Nucl. Phys. Proc. Suppl. 54A (1997) 60;
 G. Rodrigo, Ph. D. Thesis, Univ. of València, 1996, hep-ph/9703359.
- [8] W. Bernreuther, A. Brandenburg and P. Uwer, *Phys. Rev. Lett.* **79**(1997)189; A. Brandenburg and P. Uwer, *Nucl. Phys.* **B515**(1998)279.
- [9] P. Nason and C. Oleari, Nucl. Phys. B521(1998)237;
 C. Oleari, Ph. D. Thesis, hep-ph/9802431.
- [10] G. Rodrigo, A. Santamaria and M. Bilenkii, Phys. Rev. Lett. 79(1997)193
- [11] P. Abreu et al., DELPHI Coll. Phys. Lett. **B418**(1998)430.
- [12] D.A. Chrisman, talk presented at QCD98, Montpellier, France.
- P. Nason and C. Oleari, *Phys. Lett.* B387(1996)623, hep-ph/9607347;
 P. Nason and C. Oleari, *Phys. Lett.* B407(1997)57, hep-ph/9705295.
- [14] P. Nason and C. Oleari, *Phys. Lett.* B418(1998)199, hep-ph/9709358.
- [15] R. Bonciani, S. Catani, M. Mangano and P. Nason, Nucl. Phys. B529(1998)424, hep-ph/9801375.
- [16] M. Cacciari, M. Greco and P. Nason, JHEP05(1998)007, hep-ph/9803400,
- [17] E. Laenen, J. Smith and W.L. van Neerven, *Phys. Lett.* B321(1994)254;
 E. Laenen, J. Smith and W.L. van Neerven, *Nucl. Phys.* B369(1992)543.
- [18] E. Berger and H. Contopanagos, *Phys. Lett.* B361(1995)115, *Phys. Rev.* D54(1996)3085, *ibid.* 57(1998)253.
- S. Catani, M.L. Mangano, P. Nason and L. Trentadue, *Phys. Lett.* B351(1996)555;
 S. Catani, M.L. Mangano, P. Nason and L. Trentadue, *Nucl. Phys.* B478(1996)273.

- [20] N. Kidonakis and G. Sterman, Phys. Lett. 387(1996)867, Nucl. Phys. B505(1997)321.
- [21] R. Bonciani, University of Florence Thesis, July 1997 (in Italian).
- [22] B. Mele and P. Nason, *Nucl. Phys.* B361(1991)626.
- [23] J.C. Collins and Wu-Ki Tung, Nucl. Phys. B278(1986)934.
- [24] F. Aversa, P. Chiappetta, M. Greco and J.Ph. Guillet, Nucl. Phys. B327(1989)105.
- [25] M. Cacciari and M. Greco, Nucl. Phys. **B421**(1994)530, hep-ph/9311260.
- [26] F.I. Olness, R.J. Scalise and Wu-Ki Tung, preprint CTEQ-616, hep-ph/9712494.
- [27] M. Cacciari and M. Greco, *Phys. Rev.* D55(1997)7134. hep-ph/9702389.