Universal Behavior of Multiplicity Differences in Quark-Hadron Phase Transition

RUDOLPH C. HWA

Institute of Theoretical Science and Department of Physics University of Oregon, Eugene, OR 97403-5203, USA E-mail: hwa@oregon.uoregon.edu

The scaling behavior of factorial moments of the differences in multiplicities between well separated bins in heavy-ion collisions is proposed as a probe of quark-hadron phase transition. The method takes into account some of the physical features of nuclear collisions that cause some difficulty in the application of the usual method. It is shown in the Ginzburg-Landau theory that a numerical value γ of the scaling exponent can be determined independent of the parameters in the problem. The universality of γ characterizes quark-hadron phase transition, and can be tested directly by appropriately analyzed data.

I. INTRODUCTION

The study of multiplicity fluctuations as a phenomenological manifestation of quark-hadron phase transition (PT) has been pursued in recent years in the framework of the Ginzburg-Landau (GL) formalism for both the second-order [1]- [3] and first-order [4]- [6] PT. In both cases scaling behaviors of the factorial moments have been found and are characterized by scaling exponents ν . The value of ν for second order PT is independent of the details of the GL parameters. It therefore provides a distinctive signature for the existence of quark-gluon plasma, if its transition to hadrons is of the second order [7].

The experimental verification of ν has not been carried out so far in heavy-ion collisions, although it has been checked to a high degree of accuracy in quantum optics [8]. There are a number of reasons for the difficulties, which will be described below. The aim of this paper is to devise a method to circumvent the obstacles that stand in the way of extracting the signal from the experimental data. In so doing we also broaden the scope of the analysis to include aspects of wavelets and correlations, in addition to incorporating some evolutionary properties of heavy-ion collisions that are particularly relevant to hadron production during PT.

Let us now examine the difficulties in analyzing multiplicity fluctuations in heavy-ion collisions. The factorial moments that have been suggested to quantify the fluctuations are defined by [9]

$$F_q = \frac{\langle n(n-1)\cdots(n-q+1)\rangle}{\langle n\rangle^q} \quad , \tag{1}$$

where the averages are performed over a distribution, P_n , of the multiplicities n in a bin of size δ . Note that n must be $\geq q$ in order for an event to contribute to F_q , for which q is usually an integer ranging from 2 to 5. As δ is decreased, the average multiplicity $\langle n \rangle$ in a bin decreases, and may become $\ll q$ in a hadronic collision. Thus F_q measures the tail end of the distribution P_n , where $n \gg \langle n \rangle$, i.e. large multiplicity fluctuations. Intermittency refers to the power-law dependence of F_q on δ [9]

$$F_q \propto \delta^{-\varphi_q}$$
 , (2)

a behavior that has been found to be ubiquitous in hadronic and leptonic processes [10]. However, in nuclear collisions the situation is very different.

In the first place the average multiplicity in an event in nuclear collisions is so high that even in bins of small δ the values of n are large compared to the order q in (1) that has been examined experimentally. Thus unlike hadronic and leptonic processes the existent nuclear data have not been analyzed to study large multiplicity fluctuations, for which q must be increased to values $\gg \langle n \rangle$ in small bins. The moments F_q for q = 3, 4, and 5 that have been determined are dominated by contributions from the lower-order correlations. This point has been emphasized by Sarcevic and collaborators [11,12], where the nuclear data on the cumulants K_q are shown to be consistent with zero for $q \geq 3$. Whether K_q acquire nonvanishing values at smaller δ (so that $\langle n \rangle \ll q$) is not known. Thus until the experiments can be improved to render the analysis at very small δ feasible, a new method must be devised to circumvent this difficulty of extracting dynamical information at medium values of q. Our strategy is to consider the distribution of the differences in multiplicities between bins and to examine the scaling behavior of its moments.

Another difficulty associated with the problem of linking multiplicity fluctuations to the dynamics of phase transition is that the particles are integrated over the entire duration when quarks turn into hadrons, while the system undergoes an expansion. In a second-order PT the fluctuations in hadronization can be large relative to the average, but that average is over a short period near T_c where hadronization is not robust. When integrated over the whole history of the nuclear collision process, such fluctuations may well be averaged out, leaving no discernible effect at the detector, which collects all the particles produced in an event. This problem is present even if there is no thermalization of the hadrons in the final state, which we shall assume in order to focus our investigation here. Our present method is to apply the GL theory in increments of time when hadrons are produced near T_c , and to integrate the production process over the entire duration to yield the measurable multiplicity fluctuations. Our aim is to show that with appropriate care in treating the moments certain scaling behavior persists and characterizes the dynamics of phase transition.

Our result reveals a new scaling exponent γ , different from the one, ν , found in Refs. [1,2]. It is not a revision of ν but a new exponent, since different quantities are investigated. Independent of the theoretical considerations underlying this work, the proposed moments can be determined experimentally. Nuclear data should be analyzed in the way suggested, even if PT is not an issue. If the scaling behavior is found, but the scaling exponent does not agree with the predicted γ , it would not only imply that there has not been a PT of the GL type, but also present a numerical objective for a successful hadronization model to attain for heavy-ion collisions.

II. MULTIPLICITY DIFFERENCE CORRELATORS

To overcome the problem of high multiplicity per bin in heavy-ion collisions we introduce the factorial moments that we shall refer to as multiplicity difference correlators (MDC). They are a form of hybrid of factorial correlators [9] and wavelets [13]. MDC are not as elaborate as either one of the two separately, but are simpler combinations of the two, possessing the virtues of both.

Let us start with a brief look at the application of wavelet analysis to multiparticle physics [13,14] and astrophysics [15]. Given any event, the structure of a spatial pattern, exemplified here by a one-dimensional function g(x), can be analyzed by a multiresolution decomposition, using the basis functions $\psi_{jk}^{H}(x)$ such that the wavelet coefficients are

$$W_{jk} = \int_0^L dx \ \psi_{jk}^H(x) \ g(x) \quad , \tag{3}$$

where L is the domain of g(x) being analyzed. This is like a Fourier transform, except that instead of the exponential factor $\exp(in\pi x/L)$, one uses the Haar wavelets

$$\psi_{jk}^{H}(x) \equiv \psi^{H}(2^{j}x - k) \quad , \tag{4}$$

where

$$\psi^{H}(x) = \begin{cases} 1, & 0 \le x < 1/2 \\ -1, & 1/2 \le x < 1 \\ 0, & \text{elsewhere} \end{cases}$$
(5)

The basis function $\psi_{jk}^{H}(x)$ has a scale index j and a translation index k, which enable the wavelet analysis to identify the location and scale of an arbitrary fluctuation of g(x) in terms of W_{jk} .

While (3) and other transforms like it are very powerful and have various virtues, such as their invertibility, they offer more than what is needed at this point in our search for a measure of the multiplicity fluctuations in heavy-ion collisions that can convey the signature of phase transition. A complete set of W_{jk} records all the information in the spatial pattern in an event, whereas we look for an efficient way of capturing some general features averaged over all events.

The Haar wavelets, however, contain some features that we regard as important ingredients for an improvement of the usual factorial moments and correlators [9,10,17]. For a fixed set of the indices j and k, we have

$$\psi_{jk}^{H}(x) \Longrightarrow 1, \quad \text{for } x \in x_{+} = \left\{ x \mid k/2^{j} \le x < \left(k + \frac{1}{2}\right)/2^{j} \right\} - 1, \quad \text{for } x \in x_{-} = \left\{ x \mid \left(k + \frac{1}{2}\right)/2^{j} \le x < (k+1)/2^{j} \right\}$$
(6)

 \mathbf{so}

$$W_{jk} = n_{+} - n_{-}, \qquad n_{\pm} = \int_{x_{\pm}} dx \, g(x) \quad .$$
 (7)

It is the difference between the contributions in the neighboring bins, x_+ and x_- . In some wavelet analyses moments that involve sums over k are studied to reveal scaling behaviors in j [13]- [15]. That can be done for one event, sometimes referred to as horizontal analysis. For our purpose in what follows, we prefer to emphasize first the vertical analysis; i. e., we average over all events for fixed bins. For multiparticle production g(x) would be the particle density and n_{\pm} the multiplicities in the bins x_{\pm} . Studying the difference $n_+ - n_-$ of neighboring multiplicities is a way to overcome the problem of high multiplicity per bin without abandoning the focus on multiplicity fluctuations.

Once we consider multiplicity differences there is no reason why we should restrict the two bins to only the neighboring ones. Let Δ be the distance between two bins, each of size δ , and let n_1 and n_2 be the multiplicities in those bins in a given event. Define m to be the multiplicity difference, $m = n_1 - n_2$. We shall be interested in the distribution $Q_m(\Delta, \delta)$ after sampling over many events at fixed Δ and δ . The factorial moments we shall study are the MDC

$$\mathcal{F}_q = \frac{f_q}{f_1^q}, \quad f_q = \sum_{m=q}^{\infty} m(m-1)\cdots(m-q+1)Q_m$$
 (8)

They are not the same as the Białas-Peschanski correlators, which are normalized products of factorial moments of multiplicities in two bins, averaged over all events, [9]

$$F_{q_1q_2} = \frac{\langle n_1 (n_1 - 1) \cdots (n_1 - q_1 + 1) n_2 (n_2 - 1) \cdots (n_2 - q_2 + 1) \rangle}{\langle n_1 \rangle^{q_1} \langle n_2 \rangle^{q_2}} \quad , \tag{9}$$

but the two are similar to the extent that n_1 and n_2 are the multiplicities in the two bins separated by Δ . $F_{q_1q_2}$ have been found to depend on Δ , but not on δ [10], but \mathcal{F}_q as defined in (8) will depend on both. \mathcal{F}_q differ from F_q defined in (1) in that they are the moments of the multiplicity difference distribution (MDD) $Q_m(\Delta, \delta)$, which is a generalization of the usual multiplicity distribution in a way that incorporates the virtues of both wavelets and correlators.

Before we enter into the theoretical description of the MDD Q_m in the following sections, we note that the experimental determination of \mathcal{F}_q for hadronic and nuclear collisions should be performed independent of theory. Their dependences on Δ and δ will pose a challenge to any model of such collisions. Our concern in this paper is to make a theoretical prediction of what should be observed when there is a quark-hadron PT. But if there is no PT, the properties of \mathcal{F}_q will remain as valuable features of multiparticle production that a good model of soft interaction must explain.

III. STATISTICAL AND DYNAMICAL FLUCTUATIONS

Although our aim is to study the nature of the fluctuations due to quark-hadron PT in heavy-ion collisions, we begin with a formulation that is more generally valid for any hadronic or nuclear collisions. The multiplicities in the two bins discussed in the preceding section fluctuate both statistically and dynamically. Focusing on just the statistical part first, and using, as usual, the Poisson distribution \mathcal{P}_{n_i} for it, we have the statistical MDD

$$P_m(s_1, s_2) = \sum_{n_1, n_2} \mathcal{P}_{n_1}(s_1) \mathcal{P}_{n_2}(s_2) \delta_{m-n_1+n_2} \quad , \tag{10}$$

where s_1 and s_2 are the average multiplicities in the two bins, and

$$\mathcal{P}_{n_i}(s_i) = \frac{1}{n_i!} s_i^{n_i} e^{-s_i} \quad .$$
(11)

Note that, unlike the usual multiplicity, m can be both positive and negative. In fact, the sums in (10) can be analytically performed, yielding

$$P_m(s_1, s_2) = (s_1/s_2)^{m/2} I_m(2\sqrt{s_1s_2}) e^{-s_1 - s_2} \quad , \tag{12}$$

where I_m is the modified Bessel function.

In the following we shall not assign any intrinsic properties to the two bins and consider only the absolute difference between their multiplicities, i. e.

$$m = |n_1 - n_2| \quad . \tag{13}$$

Since I_m is symmetric under $m \leftrightarrow -m$, we have from (12) with $m \ge 0$

$$P_m(s_1, s_2) = \cosh\left(\frac{m}{2}\ln\frac{s_1}{s_2}\right) I_m(2\sqrt{s_1s_2}) e^{-s_1-s_2}(2-\delta_{m0}) \quad .$$
(14)

There is a discontinuity at m = 0 because for all m > 0 there is a reflection of -m in (12) to +m. P_m is properly normalized to $\sum_{m=0}^{\infty} P_m = 1$.

If s_1 and s_2 are large, then $\mathcal{P}_{n_i}(s_i)$ may be well approximated by Gaussian distributions, and P_m would also be Gaussian with a width proportional to $(s_1s_2)^{1/4}$. It is because of this reduced width that we consider MDD: as discussed in Sec. 1, we need smaller values of m to render lower-order moments effective in measuring the fluctuations. If s_1 and s_2 are small, then P_m becomes Poissonian also. For that reason we shall consider factorial moments of P_m , since the statistical fluctuations can thereby be filtered out [9]. In both experimental analysis and theoretical consideration the bin width δ is to be varied so that s_i will range over both large and small values; hence, no approximation of P_m will be made.

We now introduce the dynamical component of the fluctuations. Denoting it by $D(s_1, s_2, \Delta, \delta)$ we have for the observable MDD

$$Q_m(\Delta,\delta) = \int ds_1 ds_2 P_m\left(s_1, s_2\right) D\left(s_1, s_2, \Delta, \delta\right) \quad .$$
(15)

In essence this is a double Poisson transform of the dynamical D, which is a generalization of the formalism for photon counting in quantum optics, later adapted by BP for particle production [9]. It is this distribution Q_m that we have proposed to study by use of the MDC \mathcal{F}_q , defined in (8). Our aim is to examine the scaling properties of \mathcal{F}_q and extract universal features that are characteristic of the dynamics of the problem.

There are many directions in which one can pursue from here. For the dynamical distribution D one can consider the mathematical α model [18], or the more physical models such as the Fritiof model [19], VENUS [20] and ECCO [21]. Alternatively, one may want to emphasize the large-scale space-time structure by considering the small Δ behavior in an interferometry type of analysis [22]. For us in this paper we want to consider the opposite, namely: the large Δ behavior where the global size of the particle emitting volume is unimportant. The usual short-range correlation in rapidity in low- p_T multiparticle production [10] would also be not important, if Δ is sufficiently large, but not large enough to cause kinematical constraint. Our purpose is to go to a region where fluctuations due to the dynamics of PT are the only ones that need to be taken into account.

More specifically, we shall identify $D(s_1, s_2, \Delta, \delta)$ with the Boltzmann factor, $\exp(-F)$, in the Ginzburg-Landau theory, in which s_1 and s_2 will be functions of the order parameter. In fact, for two identical bins at large Δ apart in two regions of the expanding system that have similar spatial and temporal properties, we may set $s_1 = s_2$, ignore Δ and rewrite (15) as

$$Q_m(\delta) = \int ds \, P_m(s) D(s,\delta) \quad . \tag{16}$$

There remains a complication arising from the property that PT occurs over an extended period of time and that the detected hadrons are the result of an integration over that period. That is the subject we turn to in the next section.

IV. HADRONIZATION IN GINZBURG-LANDAU THEORY

The conventional view of the physical system in a heavy-ion collision at very high energy is that a cylinder of locally thermalized partons expands as a fluid, mainly in the longitudinal direction, but also in the radial direction at a slower rate. If the colliding nuclei are massive enough, and the incident energy high enough, the temperature in the interior of the cylinder may be higher than the critical temperature T_c for quarkhadron PT, which we shall assume to be second order. Due to the transverse expansion the temperature T decreases with increasing radius, at least initially and for the most part of the lifetime of the system. Thus hadronization takes place mainly on the surface of the cylinder where $T \approx T_c$. Being a second-order PT there is no mixed phase where quarks and hadrons coexist. We assume that there is no thermalized hadronic phase surrounding the partonic cylinder, so the hadrons formed on the surface move in free flow to the detector. With these simplifying assumptions, which are not unrealistic at extremely high collision energies, we can then focus on the issue of relating the hadronization process on the surface to the hadron multiplicity collected by the detector.

Consider first just one bin, which occupies $\delta\eta\,\delta\varphi$ in pseudorapidity η and azimuthal angle φ . We define δ^2 to be its area. Such an area selected by an analyst of the data corresponds to a similar area on the surface of the cylinder. Let the hadronization time be t_h , which is of order 1 fm/c: it is the average time for the formation of one hadron on the surface. During that time we use the GL description of PT to specify the probability $D(s,\delta)$ that s hadrons are created in the area δ^2 . The GL free energy, being time independent, does not track the time evolution of the system. It is also not equipped to describe the spatial variations on the surface, nor need it be. As a mean field theory, it is concerned with the probability for PT near T_c as a function of the order parameter ϕ . Let the two-dimensional coordinates on the surface be labeled by z, then the GL free energy is [23]

$$F[\phi] = \int_{\delta^2} dz \left[a \, |\phi(z)|^2 + b \, |\phi(z)|^4 + c \, |\partial\phi/\partial z|^2 \right] \quad , \tag{17}$$

where a, b, and c are GL parameters that depend on T. For hadronization within the bin of size δ^2 it is only necessary to integrate z over that area. For $T \lesssim T_c$ the GL theory requires that a < 0, and b > 0. We have found in [1,3] that for small bins the third term in (17) does not have any significant effect on the multiplicity fluctuations, so we shall set c = 0, as it has been done in all previous work [1]- [8]. Furthermore, we make the approximation that $\phi(z)$ is constant in δ^2 so that

$$F[\phi] = \delta^2 \left(a \left| \phi \right|^2 + b \left| \phi \right|^4 \right) \quad , \tag{18}$$

Assuming that this is valid for any local area on the cylindrical surface, the same free energy is to be used for both bins of P_m in (15), resulting in the same average multiplicity s_1 and s_2 . We now must specify the relationship between $s = s_1 = s_2$ and $|\phi|^2$. As discussed extensively in [2], the square of the order parameter $|\phi|^2$ is the hadron density ρ , which, in the absence of fluctuations around the minimum of (18) at $|\phi_0|^2$, is zero for $T > T_c$ but positive for $T < T_c$. Thus the average multiplicity in a bin is

$$\bar{n}_0 = \delta^2 \left|\phi\right|^2 \quad . \tag{19}$$

It should be borne in mind, however, that this is the average multiplicity during the hadronization time t_h , when the system is momentarily regarded as static, and the GL consideration is applied to describe the formation of hadrons from quarks at $T \stackrel{<}{\sim} T_c$. It is not the average multiplicity in δ^2 registered by the detector, since the experimental measurement integrates the hadronization process over the entire lifetime \mathcal{T} of the whole parton system, during which partons are continuously converted to hadrons. Thus the measured average multiplicity in δ^2 is

$$s = \delta^2 \int_0^{\mathcal{T}} dt \, |\phi(t)|^2 \quad , \tag{20}$$

where $\phi(t)$ is formally the time-dependent order parameter, which has to be varied in a functional-integral description of $Q_m(\delta)$. Indeed, s in (20) is the average multiplicity of $P_m(s)$ in (16), but \bar{n}_0 in (19) is the relevant average multiplicity for the GL description during t_h . Thus to adapt the formalism of the previous sections to the PT process in heavy-ion collisions, it is necessary to modify (16) into a functional integral

$$Q_m(\delta,\tau) = Z^{-1} \int \mathcal{D}\phi \ P_m\left(\delta^2\tau \left|\phi\right|^2\right) \exp\left[-\delta^2\left(a\left|\phi\right|^2 + b\left|\phi\right|^4\right)\right] \quad , \tag{21}$$

where $\mathcal{D}\phi = \pi d |\phi|^2$, $Z = \int \mathcal{D}\phi \exp\left[-F(\phi)\right]$ and the integral in (20) has been discretized into $\tau = \mathcal{T}/t_h$ segments. In each segment ϕ is spatially and temporally constant in δ^2 and is itself integrated over the whole complex plane. For collisions of large nuclei τ may be a large number. Herein lies the crux of the problem: PT at $T \stackrel{<}{\sim} T_c$ gives sparingly few hadrons within δ^2 in any time interval around t_h , but the detected number in a bin at the end of the collision process is roughly τ times as many. Our aim to find some universal feature of the problem that is essentially independent of a, b, δ and τ .

V. SCALING BEHAVIOR

We now proceed to determine the multiplicity difference correlator MDC, which in the present case of large Δ has no dependence on Δ and is just the normalized factorial moments \mathcal{F}_q of the MDD Q_m defined in (8). As we have mentioned in general terms earlier, an important reason for studying Q_m instead of the usual multiplicity distribution P_n in a single bin is the largeness of $\delta^2 \tau |\phi|^2$ in (21), when τ is large. In that case the bin multiplicity difference m is on the average proportional to $\sqrt{\tau}$, thus enabling \mathcal{F}_q to be more effective at low q.

Setting $s_1 = s_2 = s$ in (14), with

$$s = \delta^2 \tau \left| \phi \right|^2 \quad , \tag{22}$$

we have the distribution P_m in (21)

$$P_m(s) = (2 - \delta_{m0}) I_m(2s) e^{-2s} \quad , \tag{23}$$

where $m \ge 0$. Let us simplify (21) by using the variable $u^2 = \delta^2 b |\phi|^4$, getting

$$Q_m(\tau, x) = Z^{-1} \int_0^\infty du \ P_m(\tau x u) \, e^{xu - u^2} \quad , \tag{24}$$

where

$$Z = \int_{0}^{\infty} du \ e^{xu - u^{2}} \quad , \qquad x = |a| \, \delta/\sqrt{b} \quad .$$
 (25)

For notational economy τ has been redefined as

$$\tau = \frac{\mathcal{T}}{t_h \left| a \right|} \tag{26}$$

It is therefore the τ defined earlier in units of |a|. It makes physical sense because |a| is a measure of how readily hadronization can take place in the GL theory. The minimum of $F[\phi]$ in (18) is at $|\phi_0|^2 = |a|/2b$, for a < 0, so there would be virtually no hadron condensates apart from fluctuations, if $|a| \rightarrow 0$, resulting in $\tau \rightarrow \infty$. Thus the expanding parton system must drive the surface temperature to below T_c , making a sufficiently negative and $|\phi_0|^2$ large enough to produce hadrons at a rate just such as to carry away the necessary energy to maintain the hydrodynamical flow with $T < T_c$ at the surface. The beauty of the GL approach is that all the complications of the hydrodynamics of the problem are hidden in a few parameters, which would be in the final answer [like τ and x in (24)] unless we can find observables that are insensitive to them.

To find such observables we now calculate the normalized factorial moments \mathcal{F}_q of Q_m using (8). We first fix τ and examine \mathcal{F}_q as a function of x, which is proportional to δ . In Fig. 1 we show how $\ln \mathcal{F}_q$ depends on $\log_2 x$ for $\tau = 10$ and $2 \leq q \leq 6$. No simple behavior can be ascribed to the rising and falling of the curves. It should be noticed that the increase of \mathcal{F}_q with increasing δ is opposite to the usual behavior of the single-bin factorial moments F_q [1,3,7], which increase with decreasing δ . Thus \mathcal{F}_q do not have the intermittency behavior of BP [9].

The similarity of the dependences of \mathcal{F}_q on x for the various q values shown in Fig. 1 suggest that we should examine, as in [1], the dependences of \mathcal{F}_q on \mathcal{F}_2 for $3 \le q \le 6$. That is shown in Fig. 2, where the dots are the values of \mathcal{F}_q for $\log_2 x = i/2$ with i being integers in the range $-12 \le i \le 4$. The straightlines are fits of the linear portions. Clearly, \mathcal{F}_q exhibit the power-law behavior

$$\mathcal{F}_q \propto \mathcal{F}_2^{\beta_q}$$
 , (27)

which we shall call F-scaling. It is a scaling behavior that is independent of δ and b. The dependence on a is so far unknown, since the calculation is done at a fixed τ .

From the slopes of the straight lines in Fig. 2 we show in Fig. 3 the dependence of β_q on q. It can be well fitted by the formula

$$\beta_q = (q-1)^{\gamma} \quad , \tag{28}$$

where $\gamma = 1.099$. We use the symbol γ here for the scaling exponent, instead of ν , which we have used previously for a similarly defined quantity [as in (28)] for F_q . For comparison, we recall that [1]

$$\nu = 1.304$$
 . (29)

Thus the scaling exponent γ for MDC is significantly lower. Lower value of that exponent means larger fluctuations.

So far the result is for $\tau = 10$ only. To see the dependences on τ , we have repeated the calculation for a range of τ values. Scaling behavior as in (27) has been found in each case, and (28) is also well satisfied. Fig. 4 shows the dependence of γ on τ . Evidently, it is nearly constant for $3 < \tau < 30$ with the value

$$\gamma = 1.09 \pm 0.02$$
 . (30)

Thus, the result of this study is embodied in just one number, γ . It is independent of a, b, δ , and τ , provided that a is negative to allow hadronization.

The universality of γ is remarkable and should be checked experimentally. If a signature of quark-hadron PT depends on the details of the heavy-ion collisions, such as nuclear sizes, collision energy, transverse energy, etc., even after they have passed the thresholds for the creation of quark-gluon plasma, such a signature is likely to be sensitive to the theoretical model used. Here γ is independent of such details; it depends only on the validity of the GL description of PT for the present problem. The MDD Q_m can readily be measured

experimentally, and the moments \mathcal{F}_q directly determined as functions of bin size. If the scaling behavior (27), supplemented by (28), is satisfied with $\gamma \simeq 1.1$, then we may interpret the system as having undergone a second-order PT describable by the GL theory.

In the absence of PT we may regard the two bins separated by a large Δ to be totally uncorrelated. In that case $Q_m(\delta)$ can be identified with $P_m[s(\delta)]$, where, if we vary s in the range 1 < s < 100, the corresponding \mathcal{F}_q without PT can be calculated directly. Again, F-scaling is found, satisfying (27) and (28), but this time with

$$\gamma = 1.33 \pm 0.02$$
 (no PT) . (31)

This value is sufficiently separated from that of (30) derived for PT so that phenomenological distinguishability between the two cases should be quite feasible.

VI. CONCLUSION

In this work we have solved a number of problems that have obstructed the study of multiplicity fluctuations in heavy-ion collisions as a means of finding signatures of quark-hadron phase transition. One problem is the large multiplicities even in small bins, for which the usual factorial moments F_q fail to reveal distinctive features for $3 \le q \le 6$, since events with large fluctuations are submerged by generic events. That is mainly an experimental problem where the analysis of the data cannot be pushed to the regions $\langle n \rangle_{\delta} < q$. Another problem of more theoretical nature is that the application of the Ginzburg-Landau theory of PT needs special tailoring for a system whose lifetime is finite, but long compared to the transition time for individual hadrons, and whose observables are integrated over that time. We have overcome both of these problems by showing the effectiveness of studying the fluctuations of multiplicity differences.

We have started with wavelet analysis and found that it generates more information than can easily be filtered to yield a succinct signature of PT. However, we extracted a simple feature of the wavelets and considered the MDD, Q_m , involving two bins separated by a distance Δ . Although Δ can be any value, we have considered only large Δ in order to apply the simplest description of PT by the GL theory. The time integration problem of the detectable multiplicities is handled at the expense of an extra parameter τ , which cannot be specified without a hydrodynamical model lying outside the scope of this treatment. The goal has then been to find a measure of PT that is independent of the unknown parameters in the problem.

That goals was achieved by the discovery that the factorial moments \mathcal{F}_q of Q_m satisfy a scaling behavior that is characterized by a number $\gamma \simeq 1.1$. It is independent of the details of the dynamics, except that a PT occurs in a way describable by the the GL theory. Thus γ is a universal constant for the problem. We call γ a scaling exponent, but it has absolutely no connection with the critical exponents of the conventional critical phenomena. There is no need to know the temperature, which is not measurable, or the critical T_c . The moments \mathcal{F}_q can directly be determined from the data, and can therefore be checked for F-scaling, independent of any theoretical input. Whatever experimental value the exponent γ turns out to be would be of great interest, since a value different from 1.1 would demand an explanation. If it approaches 1.1 as energy or nuclear size is increased, it would suggest an approach to the condition required for the formation of quark-gluon plasma.

Experimentally, it should be easy to vary Δ and check not only how \mathcal{F}_q themselves depend on Δ , but also whether and how the scaling behavior is affected. The Δ dependence has not been investigated here. Theoretically, there are many other challenges that also await undertaking. A verification of $\gamma = 1.1$ will undoubtedly stimulate an upsurge of interest in the study of multiplicity fluctuations in particle and nuclear collisions.

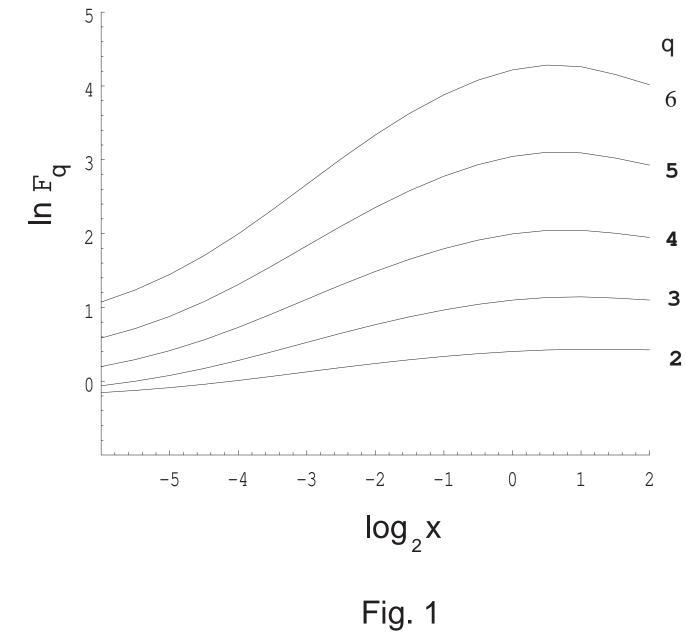
Acknowledgment

Discussion and communication with Z. Cao, L.Z. Fang and P. Lipa on wavelets during the early phase of this work have been beneficial. This work was supported in part by U.S. Department of Energy under Grant

- [1] R. C. Hwa and M. T. Nazirov, Phys. Rev. Lett. 69, 741 (1992).
- [2] R. C. Hwa, Phys. Rev. D 47, 2773 (1993).
- [3] R. C. Hwa and J. C. Pan, Phys. Lett. B297, 35 (1992).
- [4] R. C. Hwa, Phys. Rev. C 50, 383 (1994).
- [5] I. A. Lebedev and M. T. Nazirov, Mod. Phys. Lett. A 9, 2999 (1994).
- [6] A. K. Mohanty and S. K. Kataria, Phys. Rev. Lett. 73, 2672 (1994).
- [7] For a review of the subject see R. C. Hwa, in *Quark-Gluon Plasma 2*, edited by R. C. Hwa (World Scientific, Singapore, 1995).
- [8] Young et. al. M. R. Young, Y. Qu, S. Singh and R. C. Hwa, Optics Comm. 105, 325 (1994).
- [9] A. Białas and R. Peschanski, Nucl. Phys. B 273, 703 (1986); 308, 857 (1988).
- [10] E. A. DeWolf, I. M. Dremin, and W. Kittel, Phys. Rep. 270, 1 (1996).
- [11] I. Sarcevic, in *Fluctuations and Fractal Structure*, Proceedings of the Ringberg Workshop, Ringberg Castle, Germany 1991, edited by R. C. Hwa, W. Ochs, and N. Schmitz (World Scientific, Singapore, 1992).
- [12] H.-T. Elze and I. Sarcevic, Phys. Rev. Lett. 68, 1988 (1992) H. C. Eggers, H.-T. Elze and I. Sarcevic, Int. J. Mod. Phys. A9, 3821 (1994).
- [13] M. Greiner, P. Lipa and P. Carruthers, Phys. Rev. E 51, 1948 (1995); M. Greiner, J. Giesemann, P. Lipa and P. Carruthers, Z. Phys. C 69, 305 (1996).
- [14] P. Lipa, M. Greiner, and P. Carruthers, Acta Phys. Slovaca 46, 557 (1996).
- [15] L. Z. Fang and J. Pando, Erice lectures, Sept. 1996.
- [16] G. Kaiser, A Friendly Guide to Wavelets (Birkhäuer, Boston, 1994).
- [17] H. C. Eggers, P. Carruthers, P. Lipa, and I. Sarcevic, Phys. Rev. D 44, 1975 (1991).
- [18] A. N. Komogorov, Dod. Akad. Sci. USSR 30, 301 (1941); also Ref. [9].
- [19] B. Andersson, G. Gustafson and B. Nilsson-Almqvist, Nucl. Phys. B 281, 289 (1987).
- [20] K. Werner, Z. Phys. C 42, 85 (1989).
- [21] R. C. Hwa and J. C. Pan, Phys. Rev. D 45, 106 (1992); J. C. Pan and R. C. Hwa, Phys. Rev. D 46, 4890 (1992).
- [22] S. Pratt, in Quark-Gluon Plasma 2, edited by R. C. Hwa (World Scientific, Singapore, 1995).
- [23] V. L. Ginzburg and L. D. Landau, Zh. Eksp. Teor. Fiz. 20, 1064 (1950).

FIGURE CAPTIONS

- **Fig. 1** Factorial moments \mathcal{F}_q versus x in log-log plot for various values of q at $\tau = 10$.
- Fig. 2 Factorial moments \mathcal{F}_q versus \mathcal{F}_2 in log-log plot for various values of q at $\tau = 10$. Dots are calculated values at $x = 2^{i/2}$ for $-12 \le i \le 4$. Straight lines are fits of the linear portions of the dots.
- Fig. 3 Dots are the slopes of the straight lines in Fig. 2, plotted against q-1 in log-log plot. The straight line is the best fit of the dots, whose slope is γ , defined in Eq. (28).
- Fig. 4 Solid line shows the dependence of γ on τ ; dotted line is at $\gamma = 1.09$ to guide the eye.



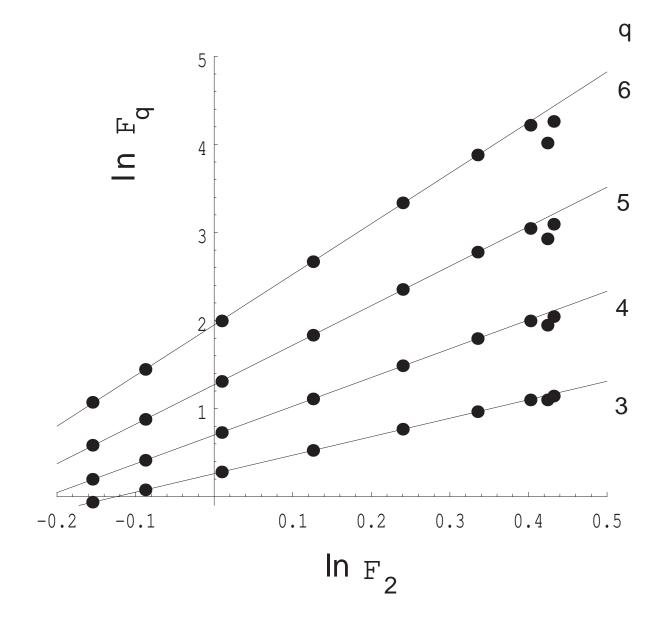


Fig. 2

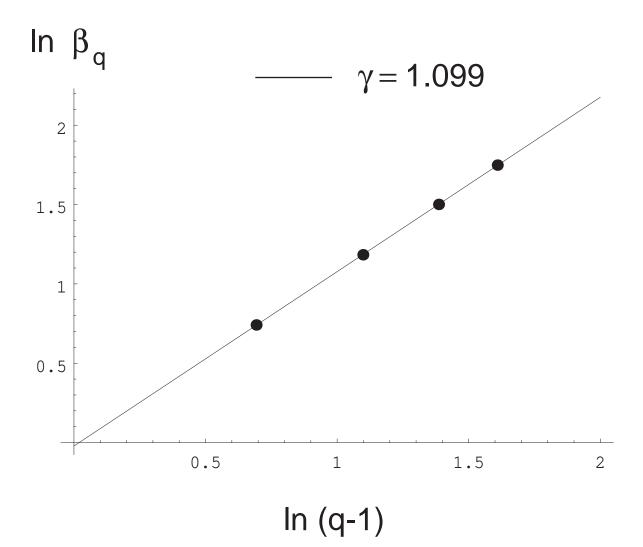


Fig. 3

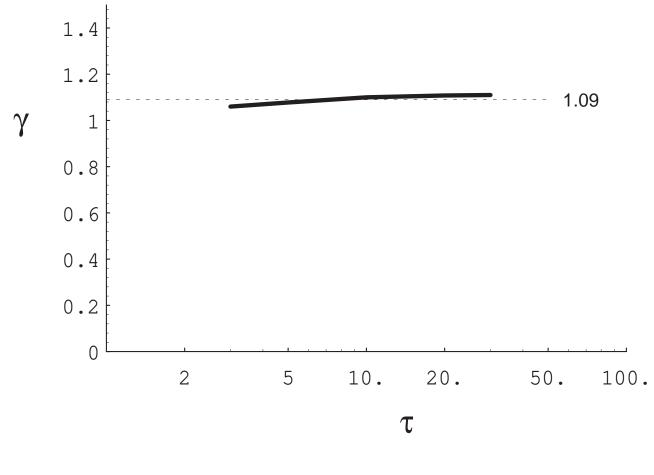


Fig. 4