## Neutral top-pion $\pi_t^0$ and $t\gamma(z)$ production at the HERA and THERA colliders

Chongxing Yue, Dongqi Yu, Zhengjun Zong

Department of Physics, Liaoning Normal University, Dalian 116029. P.R.China \*

November 1, 2018

## Abstract

In the context of top-color assisted technicolor (TC2) models, we calculate the contributions of the neutral top-pion  $\pi_t^0$  to  $t\gamma$  and tz production via the processes  $ep \to \gamma c \to t\gamma$  and  $ep \to \gamma c \to tz$  at the *HERA* and *THERA* colliders. Our results show that the cross sections  $\sigma_{t\gamma}(s)$  and  $\sigma_{tz}(s)$  are very small at the *HERA* collider with  $\sqrt{s} = 320 GeV$ . However, in most of the parameter space,  $\sigma_{t\gamma}(s)$  or  $\sigma_{tz}(s)$  is in the range of about  $0.1pb \sim 1pb$  at the *THERA* collider with  $\sqrt{s} = 1000 GeV$ .

<sup>\*</sup>E-mail:cxyue@lnnu.edu.cn

Single top quark production is very sensitive to the anomalous top quark couplings tqv, in which q represents the up quark or charm quark and v represents the gauge bosons z,  $\gamma$ , or g[1]. This type of couplings can be generated in supersymmetry, top-color scenario, and other specific models beyond the standard model(SM). Thus, studying the contributions of the tqv couplings to single top production is of interest. This fact has led to many studies involving single top production via the tqv couplings in lepton colliders[2,3] and hadron colliders[4,5].

The *HERA* collider and the *THERA* collider[6] with the center-of-mass energy  $\sqrt{s}$  = 320GeV and 1000GeV, respectively, are the experimental facilities where high energy electron-proton and positron-proton interactions can be studied. It is well known that, in the *SM*, single top quark can not be produced at an observable rate in these high energy colliders. However, it has been shown that the *HERA* collider and the *THERA* collider can provide a very good sensitivity on the *tqv* couplings via single top production[7]. This type of single top production may be detected in these colliders[5,8]. The *HERA* and *THERA* colliders are powerful tools for searching for the anomalous top quark couplings *tqv*.

The presence of the top-pions  $\pi_t^{0,\pm}$  in low-energy spectrum is an inevitable feature of top-color scenario[9]. These new particles have large Yukawa couplings to the third family quarks and can induce the tree-level flavor changing(*FC*) couplings, which have significant contributions to the anomalous top quark couplings tqv[10]. In Ref.[5] we study the contributions of the tqv couplings generated by  $\pi_t^0$  exchange to single top production via the t-channel process  $eq \rightarrow$  et at the *HERA* and *THERA* colliders. We have shown that it can generate significant effects on the process  $ec \rightarrow$  et, which may be observable in the *THERA* collider. The aim of this Letter is to consider the contributions of the tcvcouplings given by  $\pi_t^0$  exchange to the processes  $ep \rightarrow \gamma c \rightarrow t\gamma$  and  $ep \rightarrow \gamma c \rightarrow tz$  in the context of topcolor-assisted technicolor (*TC*2) models[11], and see whether the effects of the neutral top-pion  $\pi_t^0$  on  $t\gamma$  and tz production can be detected in the *HERA* collider.

For TC2 models [9,11], the underlying interactions, topcolor interactions, are assumed

to be chiral critically strong at the scale about 1 TeV and coupled preferentially to the third generation, and therefore do not posses GIM mechanism. The non-universal gauge interactions result in the tree-level FC coupling vertices when one writes the interactions in the mass eigen-basis, which can induce the anomalous top quark couplings tuv and tcv. However, the tuv couplings can be neglected because the FC scalar coupling  $\pi_t^0 tu$ is very small [12]. The effective forms of the  $tc\gamma$  and tcz coupling vertices  $\Lambda_{tc\gamma}$ ,  $\Lambda_{tcz}$  have been given in Eq.[4] and Eq.[5] of Ref.[10].

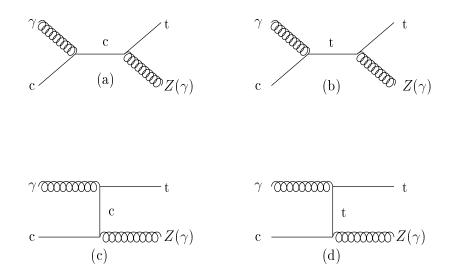


Figure 1: Feynman diagrams for  $t\gamma(z)$  production contributed by the anomalous top coupling vertices  $\Lambda_{tc\gamma}(\Lambda_{tcz})$ .

From the above discussion, we can see that the neutral top-pion  $\pi_t^0$  can generate contributions to the subprocesses  $\gamma c \to t\gamma$  and  $\gamma c \to tz$  via the anomalous top quark couplings  $tc\gamma$  and tcz generated by the  $\pi_t^0 \bar{t}c$  coupling. The relevant Feynman diagrams are shown in Fig.1.

For the subprocesses  $c(p_c) + \gamma(p_{\gamma}) \to t(p_t) + \gamma(p'_{\gamma})$  and  $c(p_c) + \gamma(p_{\gamma}) \to t(p'_t) + z(p_z)$ , we define the kinematical invariants  $\hat{s} = (p_t + p'_{\gamma})^2 = (p'_t + p_z)^2$ ,  $t = (p_{\gamma} - p_t)^2$ , and  $t' = (p_{\gamma} - p'_t)^2$ . The renormalized amplitudes for these processes can be written as:

$$M^{t\gamma} = M_s^{t\gamma} + M_t^{t\gamma} = \bar{u}_t \Lambda_{tc\gamma}^{\mu} i\varepsilon_{\mu} \frac{i[\gamma \cdot (p_t + p_{\gamma}') + m_c]}{\hat{s} - m_c^2 + i\mu} i\varepsilon^{\nu} (\frac{2}{3}ie\gamma_{\nu})u_c + \bar{u}_t (\frac{2}{3}ie\gamma^{\mu})i\varepsilon_{\mu} \frac{i[\gamma \cdot (p_t + p_{\gamma}') + m_t]}{\hat{s} - m_t^2 + im_t\Gamma_t} i\varepsilon^{\nu} \Lambda_{tc\gamma,\nu}u_c + \bar{u}_t \Lambda_{tc\gamma}^{\mu} i\varepsilon_{\mu} \frac{i[\gamma \cdot (p_{\gamma} - p_t) + m_c]}{t - m_c^2 + i\mu} i\varepsilon^{\nu} (\frac{2}{3}ie\gamma_{\nu})u_c + \bar{u}_t (\frac{2}{3}ie\gamma^{\mu})i\varepsilon_{\mu} \frac{i[\gamma \cdot (p_{\gamma} - p_t) + m_t]}{t - m_t^2 + im_t\Gamma_t} i\varepsilon^{\nu} \Lambda_{tc\gamma,\nu}u_c,$$
(1)

$$M^{tz} = M_s^{tz} + M_t^{tz} = \bar{u}_t \Lambda_{tc\gamma}^{\mu} i \varepsilon_{\mu} \frac{i [\gamma \cdot (p_t' + p_z) + m_c]}{\hat{s} - m_c^2 + i\mu} i \varepsilon^{\nu} (\frac{2}{3} i e \gamma_{\nu}) u_c + \bar{u}_t \Lambda_{tcz}^{\mu} i \varepsilon_{\mu} \frac{i [\gamma \cdot (p_t' + p_z) + m_t]}{\hat{s} - m_t^2 + i m_t \Gamma_t} i \varepsilon^{\nu} \Lambda_{tc\gamma,\nu} u_c + \bar{u}_t \Lambda_{tc\gamma}^{\mu} i \varepsilon_{\mu} \frac{i [\gamma \cdot (p_\gamma - p_t') + m_c]}{t' - m_c^2 + i \mu} i \varepsilon^{\nu} \Lambda_{zc\bar{c},\nu} u_c + \bar{u}_t (\frac{2}{3} i e \gamma^{\mu}) i \varepsilon_{\mu} \frac{i [\gamma \cdot (p_\gamma - p_t') + m_t]}{t' - m_t^2 + i m_t \Gamma_t} i \varepsilon^{\nu} \Lambda_{tcz,\nu} u_c$$
(2)

with

$$\Lambda^{\mu}_{zc\bar{c}} = \Lambda^{\mu}_{zt\bar{t}} = \frac{e}{s_W c_W} [(\frac{1}{2} - \frac{2}{3}s_W^2)\gamma^{\mu}\frac{1 - \gamma_5}{2} - \frac{2}{3}s_W^2\gamma^{\mu}\frac{1 + \gamma_5}{2}]$$

Where  $\mu$  is a real parameter, which is introduced to make the integral convergent.  $\Gamma_t$  is the total decay width of the top quark.

After calculating the cross section  $\hat{\sigma}_i(\hat{s})$  of the subprocesses  $\gamma c \to t\gamma$  or  $\gamma c \to tz$ , the total cross section  $\sigma_i(s)$  of  $t\gamma$  production or tz production can be obtained by folding  $\hat{\sigma}_i(\hat{s})$  with the charm quark distribution  $f_{c/p}(x)$  in proton and the backscattered high energy photon spectrum  $f_{\gamma/e}(\frac{\tau}{x})$ :

$$\sigma_i(s) = \int_{\tau_{min}}^{0.83} d\tau \int_{\tau/0.83}^1 \frac{dx}{x} f_{\gamma/e}(\frac{\tau}{x}) f_{c/p}(x) \hat{\sigma}_i(\hat{s})$$

with  $\hat{s} = \tau s$ ,  $\tau_{min} = \frac{m_t^2 + m_v^2}{s}$  and  $f_{\gamma/e}(x)$  can be written as [13]:

$$f_{\gamma/e}(x) = \frac{1}{1.84} \left[ 1 - x + \frac{1}{1 - x} \left[ 1 - \frac{4x}{x_0} \left( 1 - \frac{x}{x_0(1 - x)} \right) \right] \right] \quad (x_0 = 4.83).$$

The parton distribution function  $f_{c/p}(x)$  of the charm quark runs with the energy scale. In our calculation, we will take the CTEQ5 parton distribution function for  $f_{c/p}(x)$ [14].

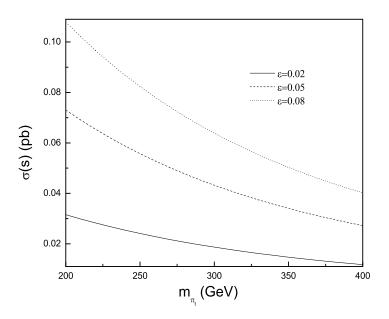


Figure 2: The cross section  $\sigma_{t\gamma}(s)$  as a function of the top-pion mass  $m_{\pi_t}$  for three values of the parameter  $\varepsilon$  at the HERA collider.

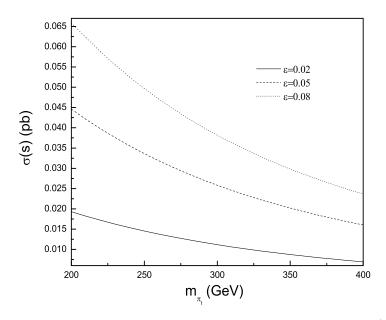


Figure 3: Same as Fig.2 but for the cross section  $\sigma_{tz}(s)$ 

To obtain numerical results, we take the fine structure constant  $\alpha_e = \frac{1}{128.8}$ ,  $m_t = 175 GeV$ ,  $m_c = 1.2 GeV$ ,  $m_z = 91.2 GeV$ , and assume that the total decay width  $\Gamma_t$  of the top quark is dominated by the decay channel  $t \to wb$ , which has been taken

 $\Gamma(t \to wb) = 1.56 GeV$  [15]. The limits on the mass  $m_{\pi t}$  of the top-pion  $\pi_t^0$  may be obtained via studying it's effects on observables[9]. It has been shown that  $m_{\pi t}$  is allowed to be in the range of a few hundred GeV depending on the models. For TC2 models, top-color interactions make small contributions to electroweak symmetry breaking and give rise to the main part of the top quark mass,  $(1-\varepsilon)m_t$ , with the parameter  $\varepsilon \ll 1$ . As numerical estimation, we will take  $m_{\pi t}$  and  $\varepsilon$  as free parameters.

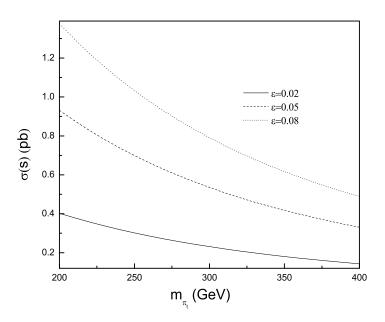


Figure 4: The cross section  $\sigma_{t\gamma}(s)$  as a function of  $m_{\pi_t}$  for three values of the parameter  $\varepsilon$  at the THERA collider.

Our numerical results are summarized in Fig.2-Fig.5. From these figures, we can see that the cross sections  $\sigma_{t\gamma}(s)$  and  $\sigma_{tz}(s)$  of  $t\gamma$  and tz production at the *HERA* and *THERA* colliders increase as the parameter  $\varepsilon$  increases and  $m_{\pi_t}$  decreases. In all of the parameter space, we have that the cross section  $\sigma_{t\gamma}(s)$  of the process  $ep \rightarrow \gamma c \rightarrow t\gamma$  is larger than the cross section  $\sigma_{tz}(s)$  of the process  $ep \rightarrow \gamma c \rightarrow tz$ . For  $\varepsilon \leq 0.08$  and  $m_{\pi_t} \geq 200 GeV$ ,  $\sigma_{t\gamma}(s)$  and  $\sigma_{tz}(s)$  at the *HERA* collider are smaller than 0.14pb and 0.066pb, respectively. However, at the *THERA* collider with  $\sqrt{s} = 1000 GeV$ ,  $\sigma_{t\gamma}(s)$ and  $\sigma_{tz}(s)$  are in the ranges of 0.14pb ~ 1.37pb and 0.13pb ~ 1.35pb, respectively, for  $0.02 \leq \varepsilon \leq 0.08$  and  $200 GeV \leq m_{\pi_t} \leq 400 GeV$ . If we assume that the *HERA* collider with  $\sqrt{s} = 320 GeV$  has a yearly integrated luminosity of  $\pounds = 160pb^{-1}$  and the *THERA* collider with  $\sqrt{s} = 1000 GeV$  has a yearly integrated luminosity of  $\pounds = 470pb^{-1}$ [6], then the yearly production events of  $t\gamma$  and tzcan be easily estimated. In most of the parameter space of *TC2* models, there may be only about 10 or less of  $t\gamma$  events or tz events generated a year in the *HERA* collider, which is very difficult to detect. However, there may be hundreds of  $t\gamma$  events or tzevents to be generated a year in the *THERA* collider. For example, for  $m_{\pi_t} = 300 GeV$ and  $\varepsilon = 0.05$ , the *THERA* collider can generate 252  $t\gamma$  events and 240 tz events. Thus, the effects of the neutral top-pion  $\pi_t^0$  on  $t\gamma$  production and tz production may be detected at the *THERA* collider.

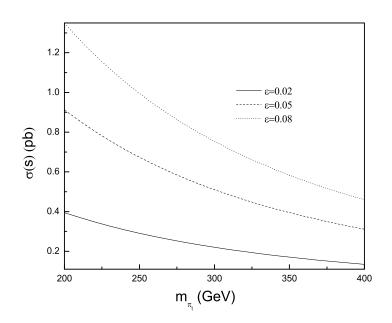


Figure 5: Same as Fig.4 but for the cross section  $\sigma_{tz}(s)$ .

In conclusion, TC2 models predict the existence of the neutral top-pion  $\pi_t^0$ , which can induce the anomalous top quark couplings  $tc\gamma$  and tcz and further contribute to single top quark production. In this letter, we calculated the contributions of  $\pi_t^0$  to  $t\gamma$  production and tz production via the processes  $ep \to \gamma c \to t\gamma$  and  $ep \to \gamma c \to tz$  at the *HERA* and *THERA* colliders. We find that the cross sections of  $t\gamma$  and tz production are very small at the *HERA* collider. The effects of the neutral top-pion  $\pi_t^0$  on  $t\gamma$  and tz production can not be observed at the *HERA* collider. However,  $\pi_t^0$  exchange can generate several hundred  $t\gamma$  or tz events at the *THERA* collider.

## Acknowledgments

Dongqi Yu would like to thank Professor Xuelei Wang for useful discussions. We thank the referee for carefully reading the manuscript. This work was supported by the National Natural Science Foundation of China (90203005) and the Natural Science Foundation of the Liaoning Scientific Committee(20032101).

## References

- For reviews see M. Beneke et al.(conveners), A. Ahmadov et al., Top quark physics, hep-ph/0003033.
- [2] K. J. Abraham, K. Whisnant, B. L. Young, *Phys. Lett B* **419** (1998) 381; V. F. Obraztsov, S. R. Slabospitsky, O. P. Yushchenko, *Phys. Lett B* **426** (1998) 393; T. Han, J. L. Hewett, *Phy. Rev. D* **60** (1999) 074051; S. Bar-Shalom, J.Wudka, *Phy. Rev. D* **60** (1999) 094916; J. A. Aguilar-Saavedra, *Phys. Lett B* **502** (2001) 115; J. A. Aguilar-Saavedra, T. Riemann, hep-hp/0102197; J. J. Cao, Z. H. Xiong, J. M. Yang, *Nucl. Phys. B* **651** (2003) 87; J. J. Cao, G. L. Liu, J. M. Yang, hep-ph/0311166.
- [3] C. Yue, et al., *Phys. Lett. B* **496**(2000)93; C. Yue, et al., *Phys. Lett. B* **525**(2002)301
- [4] E. Malkawi, T. Tait, Phys. Rev D 54 (1996) 5758; T. Han, et al., Phys. Lett B 385 (1996) 311; T. Tait, C.-P. Yuan, Phys. Rev D 55 (1997) 7300; M. Hosch, K. Whisnant, B.-L. Young, Phys. Rev. D56(1997) 5725; T. Han, et al., Phys. Rev. D 58 (1998)073008; F. del Aguila, J. A. Aguilar-Saavedra, Phys. Lett B 462 (1999) 310; T. Tait, C.-P. Yuan, Phys. Rev.D 63 (2000)014018; F. del Aguila, J. A. Aguilar-Saavedra, Nucl. Phys. B 576 (2000) 56; C. S. Li, X. Zhang and S. H. Zhu, Phys. Rev D 60 (2000)077702; Zhou Hong, Ma Wen-Gan, Jiang Yi, Zhang Ren-You and Wan Lang-Hui, Phys. Rev D 64 (2001)095006; J. J. Cao, Z. H. Xiong, J. M. Yang, Phys. Rev D 67 (2003)071701; N. Kidonakis and A. Belyaev, hep-ph/0310299.
- [5] Chongxing Yue, Hongjie Zong, Wei Wang, Nucl. Phys. B 667 (2003) 349.
- [6] A. K. Cifici, S. SuHandoy, Ö. Yavas, in: Proc. of EPAC2000, 2000, p. 388; P. J. Bussey, Int. J. Mod. Phys. A 17 (2002) 1065.
- [7] A. Belyaev, N. Kidonakis, *Phys. Rev. D* 65 (2002) 037501.
- [8] H. Fritzsch, D. Holtmannsp Ötter, *Phys. Lett B* 457 (1999) 186; O.Cakir, S. Sultansoy, M. Yilmaz, hep-ph/0105130. A. T. Alan, A. Senol, *Europhys. Lett.* 59 (2002) 669

- [9] K. Lane, Technicolor 2000, in: Nuclear, Subnuclear and Astroparticle Physics, Frascati, 2000, pp, 235-280; C. T. Hill, E. H. Simmons, *Phys. Rep.* 381 (2003) 235, [Erratum-ibid, 390 (2004) 553].
- [10] Chongxing Yue, Yuanben Dai, Qingjun Xu, Guoli liu, Phys. Lett B 525 (2002) 301.
- [11] C. T. Hill, Phys. Lett B 345 (1999) 483; K. Lane, T. Eichten, Phys. Lett B 352 (1995) 382; K. Lane, Phys. Lett B 433 (1998) 96; G. Cvetič, Rev. Mod. Phys. 71 (1999) 513.
- [12] H.-J. He, C.-P. Yuan, Phys. Rev. Lett. 83 (1999) 28; G. Burdman, Phys.Rev. Lett.
  83 (1999) 2888.
- [13] O. J. P. Eboli, et al., *Phys. Rev. D* 47 (1993) 889; King-Man Cheuny, Phys. Rev. D 47 (1993) 3750.
- [14] CTEQ Collaboration, H. L. Lai, et al., *Eur. Phys.* 12 (2000) 375; J. Pumplin, D.
   R. Stump, J. Huston, H. L. Lai, P. Nadolsky, W. K. Tung, JHEP 0207 (2002) 012, hep-ph/02011195.
- [15] Particle Data Group, D. E. Groom, et at., *Eur. Phys. J.C* 15 (2000) 1; K. Hagiwara, et at, *Phys. Rev. D* 66 (2002) 010001