December 1999 DESY 99–176

Transversity Distribution and Polarized Fragmentation Function from Semi-inclusive Pion Electroproduction

V.A. Korotkov a,b , W.-D. Nowak b1 , K.A. Oganessyan b,c,d

a IHEP Protvino, Russia
 b DESY Zeuthen, Germany
 c INFN, Laboratori Nazionali di Frascati, Italy
 d Yerevan Physics Institute, Armenia

Abstract

A method is discussed to determine the hitherto unknown u-quark transversity distribution $\delta u(x)$ from a planned HERMES measurement of a single-spin asymmetry in semi-inclusive pion electroproduction off a transversely polarized target. Assuming u-quark dominance, the measurement yields the shapes of the transversity distribution $\delta u(x)$ and of the ratio $H_1^{\perp(1)u}(z)/D_1^u(z)$, of a polarized and the unpolarized u-quark fragmentation functions. The unknown relative normalization can be obtained by identifying the transversity distribution with the well-known helicity distribution at large x. The systematic uncertainty of the method is dominated by the assumption of u-quark dominance.

¹E-MAIL: Wolf-Dieter.Nowakw@ifh.de

Deep inelastic charged lepton scattering off a transversely polarized nucleon target is an important tool to further study the internal spin structure of the nucleon. While a lot of experimental data on the longitudinal spin structure of the nucleon has been collected over the last 10 years, the study of its transverse spin structure is just about to begin. Only a very limited number of preliminary experimental results is available up to now:

- measurements of the nucleon structure function $g_2(x)$ at CERN [1] and SLAC [2]-[4],
- first measurement of azimuthal correlations for particles produced from opposite jets in Z decay at DELPHI [5],
- first measurement of a single target-spin asymmetry for pions produced in lepton scattering off longitudinally polarized protons at HERMES [6],
- first study of hadron azimuthal distributions in DIS of leptons off a transversely polarized target at SMC [7].

A quark of a given flavour is characterized by three twist-two parton distributions. The quark number density distribution $q(x, Q^2)$ was studied over decades and is well known for all flavours². The helicity distribution $\Delta q(x, Q^2)$ was only recently measured accurately for u and d quarks [8] and is still essentially unknown for s quarks. The third parton distribution, known generally as 'transversity distribution' and denoted $\delta q(x, Q^2)$ characterizes the distribution of the quark's transverse spin in a transversely polarized nucleon.

For non-relativistic quarks, where boosts and rotations commute, $\delta q(x) = \Delta q(x)$. Since quarks in the nucleon are known to be relativistic, the difference between both distributions will provide further information on their relativistic nature. The transversity distribution does not mix with gluons under QCD evolution, i.e. even if transversity and helicity distributions coincide at some scale, they will be different at Q^2 values higher than that.

The chiral-odd nature of transversity distributions makes their experimental determination difficult; up to now no experimental information on $\delta q(x,Q^2)$ is available. It can not be accessed in *inclusive* deep inelastic scattering (DIS) due to chirality conservation; it decouples from all hard processes that involve only one quark distribution (or fragmentation) function (see e.g. Ref. [9]). This is in contrast to the case of the chiral-even number density and helicity distribution functions which are directly accessible in inclusive lepton DIS.

In principle, transversity distributions can be extracted from cross section asymmetries in polarized processes involving a transversely polarized nucleon. The corresponding asymmetry can be expressed through a flavour sum involving a product of two chiral-odd transversity distributions in case of hadron-hadron scattering, while in case of semi-inclusive DIS (SIDIS) a chiral-odd quark distribution function always appears in combination with a chiral-odd quark fragmentation function. These fragmentation functions can in principle be measured in e^+e^- annihilation.

The transversity distribution was first discussed by Ralston and Soper [10] in doubly transverse polarized Drell-Yan scattering. Its measurement is one of the main goals of the spin program at RHIC [11]. An evaluation of the corresponding asymmetry A_{TT} was carried out [12] by assuming the saturation of Soffer's inequality [13] for the transversity distribution. The maximum possible asymmetry at RHIC energies was estimated to be $A_{TT}=1 \div 2\%$. At smaller energies, e.g. for a possible fixed-target hadron-hadron spin experiment HERA- \vec{N} [14] ($\sqrt{s} \simeq 40$ GeV), the asymmetry is expected to be higher.

 $^{^2}$ Kinematical variables are defined on p.6 bottom.

In semi-inclusive deep inelastic lepton scattering off transversely polarized nucleons there exist several methods to access transversity distributions; all of them can in principle be realized at HERMES. One of them, namely twist-3 pion production [15], uses longitudinally polarized leptons and a double spin asymmetry is measured. The other methods do not require a polarized beam, they rely on *polarimetry* of the scattered transversely polarized quark:

- measurement of the transverse polarization of Λ 's in the current fragmentation region [16]-[18],
- observation of a correlation between the transverse spin vector of the target nucleon and the normal to the two-meson plane [9, 19],
- observation of the Collins effect in quark fragmentation through the measurement of pion single target-spin asymmetries [20]-[23].

The HERMES experiment [24] has excellent capabilities to investigate semi-inclusive particle production. Taking the measurement of the Collins effect as an example, it will be shown in the following that HERMES will be capable to extract both transversity and a chiral-odd fragmentation function at the same time and with good statistical precision.

A complete analysis of polarized SIDIS with non-zero transverse momentum effects in both the quark distribution and fragmentation functions was performed in the framework of the quark-parton model in Ref. [22] and in the field theoretical framework of QCD in Ref. [23]. An important ingredient of this analysis is the factorization property that was proven for k_T -integrated functions and that can reasonably be assumed for k_T -depending functions [23]. In the situation that the final state polarization is not considered, two quark fragmentation functions are involved: $D_1^q(z, z^2k_T^2)$ and $H_1^{\perp q}(z, z^2k_T^2)$. Here k_T is the intrinsic quark transverse momentum and z is the fraction of quark momentum transferred to the hadron in the fragmentation process. The 'polarized' fragmentation function $H_1^{\perp q}$ allows for a correlation between the transverse polarization of the fragmenting quark and the transverse momentum of the produced hadron. It may be non-zero because time reversal invariance is not applicable in a decay process, as it was first discussed by Collins [20].

Since quark transverse momenta cannot be measured directly, integrals over k_T (with suitable weights) are defined to arrive at experimentally accessible fragmentation functions:

$$z^{2} \int d^{2}k_{T} D_{1}^{q}(z, z^{2}k_{T}^{2}) \equiv D_{1}^{q}(z)$$
 (1)

is the familiar unpolarized fragmentation function, normalized by the momentum sum rule $\sum_h \int dz \, z D_1^{q \to h}(z) = 1$. Correspondingly, the polarized fragmentation function is obtained as

$$z^{2} \int d^{2}k_{T} \left(\frac{k_{T}^{2}}{2M_{h}^{2}}\right) H_{1}^{\perp q}(z, z^{2}k_{T}^{2}) \equiv H_{1}^{\perp (1)q}(z), \tag{2}$$

where the superscript (1) indicates that an originally k_T -dependent function was integrated over k_T with the weight $\frac{k_T^2}{2M_t^2}$.

To facilitate an access to transversity and polarized fragmentation functions from SIDIS, singlespin asymmetries may be formed through integration of the polarized cross section over $P_{h\perp}$ with appropriate weights. In the particular case of an unpolarized beam and a transversely polarized target the following weighted asymmetry provides access to the quark transversity distribution via the Collins effect [25]:

$$A_T(x,y,z) \equiv \frac{\int d\phi^{\ell} \int d^2 P_{h\perp} \frac{|P_{h\perp}|}{zM_h} \sin(\phi_s^{\ell} + \phi_h^{\ell}) \left(d\sigma^{\uparrow} - d\sigma^{\downarrow} \right)}{\int d\phi^{\ell} \int d^2 P_{h\perp} (d\sigma^{\uparrow} + d\sigma^{\downarrow})}.$$
 (3)

Here \uparrow (\downarrow) denotes target up (down) transverse polarization and $P_{h\perp}$ is the transverse momentum of the final hadron. The azimuthal angles are defined in the transverse space giving the orientation of the lepton plane (ϕ^{ℓ}) and the orientation of the hadron plane ($\phi^{\ell}_h = \phi_h - \phi^{\ell}$) or spin vector ($\phi^{\ell}_s = \phi_s - \phi^{\ell}$) with respect to the lepton plane. The angles are measured around the z-axis which is defined by the momenta q and P of the virtual photon and the target nucleon, respectively. From Eq. (3) follows

$$A_T(x, y, z) = P_T \cdot D_{nn} \cdot \frac{\sum_q e_q^2 \, \delta q(x) \, H_1^{\perp (1)q}(z)}{\sum_q e_q^2 \, q(x) \, D_1^q(z)},\tag{4}$$

where P_T is the target polarization and $D_{nn} = (1 - y)/(1 - y + y^2/2)$ is the transverse spin transfer coefficient. The magnitude of the asymmetry depends on the unknown functions $\delta q(x)$ and $H_1^{\perp(1)q}(z)$.

No experimental data are available yet on any of the transversity distributions $\delta q(x)$, while their behaviour under QCD-evolution is theoretically well established [17]. An example for the leading order evolution of the proton structure functions $g_1(x,Q^2) = \frac{1}{2} \sum_i e_i^2 \Delta q_i(x,Q^2)$ and $h_1(x,Q^2) = \frac{1}{2} \sum_i e_i^2 \delta q_i(x,Q^2)$ is shown in fig. 1. It was assumed that $h_1^p(x)$ coincides with $g_1^p(x)$ at the scale $Q_0^2 = 0.4 \text{ GeV}^2$ and both functions were evolved to the scale $Q^2 = 10 \text{ GeV}^2$. The evolution was performed using the programs from Ref. [27] and Ref. [28] for g_1 and h_1 ,

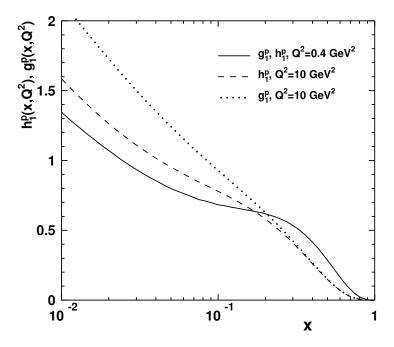


Figure 1: The transversity distribution $h_1^p(x, Q_0^2)$ (continuous line) which coincides with the helicity distribution $g_1^p(x, Q_0^2)$ at the scale $Q_0^2 = 0.4 \text{ GeV}^2$ (as given by the GRSV LO parameterization [26] in the 'standard' scenario). Their evolved LO distributions $h_1^p(x, Q^2)$ (dotted) and $g_1^p(x, Q^2)$ (dot-dashed) are shown at $Q^2 = 10 \text{ GeV}^2$.

respectively. As important conclusion, which was already discussed earlier (see e.g. Ref. [29]), follows that with increasing Q^2 the two functions are becoming more and more different for decreasing x while at large x the difference remains quite small.

Results from two independent measurements indicate that the polarized fragmentation function $H_1^{\perp(1)q}(z)$ may be non-zero: i) azimuthal correlations measured between particles produced from opposite jets in Z decay at DELPHI [5] and ii) a single target-spin asymmetry measured for pions produced in SIDIS of leptons off a longitudinally polarized target at HERMES [6]. The approach of Ref. [25] is adopted to estimate a possible value of $H_1^{\perp(1)q}(z)$. Collins [20] suggested the following parameterization for the analyzing power in transversely polarized quark fragmentation:

$$A_C(z, k_T) \equiv \frac{|k_T| H_1^{\perp q}(z, z^2 k_T^2)}{M_h D_1^q(z, z^2 k_T^2)} = \frac{M_C |k_T|}{M_C^2 + |k_T^2|},\tag{5}$$

with $M_C \simeq 0.3 \div 1.0$ GeV being a typical hadronic mass. Choosing a Gaussian parameterization for the quark transverse momentum dependence in the unpolarized fragmentation function

$$D_1^q(z, z^2 k_T^2) = D_1^q(z) \frac{R^2}{\pi z^2} \exp(-R^2 k_T^2), \tag{6}$$

leads to

$$H_1^{\perp(1)q}(z) = D_1^q(z) \frac{M_C}{2M_h} \left(1 - M_C^2 R^2 \int_0^\infty dx \, \frac{\exp(-x)}{x + M_C^2 R^2} \right). \tag{7}$$

Here $R^2 = z^2/b^2$, and b^2 is the mean-square momentum the hadron acquires in the quark fragmentation process. In the following the parameter settings $M_C = 0.7$ GeV and $b^2 = 0.25$ GeV² are used because they are consistent [30] with the single target-spin asymmetry measured at HERMES [6]. They are also compatible with the measurement of DELPHI [5], as can be seen by evaluating the ratio

$$R(z_{min}) = \frac{\int_{z_{min}}^{1} dz H_{1}^{\perp}(z)}{\int_{z_{min}}^{1} dz D_{1}(z)},$$
(8)

where $H_1^{\perp}(z)$, in contrast to Eq.(2), is defined as unweighted polarized fragmentation function:

$$z^{2} \int d^{2}k_{T} H_{1}^{\perp q}(z, z^{2}k_{T}^{2}) \equiv H_{1}^{\perp q}(z). \tag{9}$$

The BKK parameterization [31] was used to estimate the integral over the unpolarized fragmentation function $D_1(z)$. The values obtained for the ratio, R(0.1) = 0.048 and R(0.2) = 0.070, are to be compared to the DELPHI result: 0.063 ± 0.017 .

A full analysis to extract transversity and polarized fragmentation functions through Eq. (4) requires to take into account all quark flavours contributing to the measured asymmetry. According to calculations with the HERMES Monte-Carlo program HMC, the fraction of positive pions originating from the fragmentation of a struck u-quark ranges, in dependence on the value of x, between 70 and 90% for a proton target and is only slightly smaller for a deuteron target. Therefore, in a first analysis, the assumption of u-quark dominance in the π^+ production cross-section appears reasonable. This is supported by a sum rule for the chiral-odd fragmentation functions recently derived in Ref. [32]. They concluded that contributions from non-leading parton fragmentation, like $d \to \pi^+$, is severely suppressed for all chiral-odd fragmentation functions.

Consequently, the assumption of u-quark dominance was used to calculate projections for the statistical accuracy in measuring the asymmetry $A_T^{\pi^+}(x)$. The expected statistics for scattering

at HERMES unpolarized leptons off a transversely polarized target (proton or deuteron options are under consideration) will consist of about seven millions reconstructed DIS events. An average target polarization of $P_T = 75\%$ is used for the analysis. DIS events are defined as those satisfying the following set of kinematic cuts³:

$$Q^2 > 1 \text{ GeV}^2$$
, $W > 2 \text{ GeV}$, $0.02 < x < 0.7$, $y < 0.85$.

Considering only u-quarks the expression for the asymmetry (4) reduces to the simple form

$$A_T(x, y, z) = P_T \cdot D_{nn} \cdot \frac{\delta u(x)}{u(x)} \cdot \frac{H_1^{\perp (1)u}(z)}{D_1^u(z)}$$
(10)

for a proton target, and

$$A_T(x, y, z) = \left(1 - \frac{3}{2}\omega_D\right) \cdot P_T \cdot D_{nn} \cdot \frac{\delta u(x) + \delta d(x)}{u(x) + d(x)} \cdot \frac{H_1^{\perp(1)u}(z)}{D_1^u(z)}.$$
 (11)

for a deuteron target. Here $\omega_D=0.05\pm0.01$ is the probability of the deuteron to be in the D-state.

To simulate a measurement of A_T , the approximation $\delta q(x) = \Delta q(x)$ could be used in view of the relatively low Q^2 -values at HERMES, in accordance with the above discussion. The Gehrmann-Stirling parameterization in leading order [33] was taken for $\Delta q(x)$ and the GRV94LO parameterization [34] for q(x). The Q^2 evolution of the quark distributions was neglected and $Q^2 = 2.5 \text{ GeV}^2$ was taken as an average value for the HERMES kinematical region. The HERMES Monte-Carlo program HMC was used to account for the spectrometer acceptance. The following cuts were applied to the kinematic variables of the pion⁴:

$$x_F > 0., z > 0.1, P_{h\perp} > 0.05 \text{ GeV}$$
.

The simulated data were divided into 5x5 bins in (x, z). The expectations for the asymmetry $A^{\pi^+}(x)$, as it would be measured by HERMES using a proton target, are presented in fig. 2a in different intervals of the pion variable z. The projected accuracies for the asymmetry were estimated according to $\delta A = \left\langle \left(\frac{P_{h\perp}}{zm_-}\sin(\phi_s^\ell + \phi_h^\ell)\right)^2 \right\rangle^{\frac{1}{2}} \cdot \frac{1}{\sqrt{N_-}}, \tag{12}$

 $\sim zm_{\pi}$ where N_{π} is the total number of measured positive pions after kinematic cuts. In this way the

product of the transversity distribution and the ratio of the fragmentation functions,

$$K(x,z) = \delta u(x) \cdot \frac{H_1^{\perp(1)u}(z)}{D_1^u(z)},\tag{13}$$

as well as the projected statistical accuracy for a measurement of this function were calculated and are shown in fig. 2b, again for the case of a proton target.

The factorized form of expression (10) with respect to the variables x and z allows the simultaneous reconstruction of the shape for both unknown functions $\delta u(x)$ and $H_1^{\perp(1)u}(z)/D_1^u(z)$, while

 $^{^3}Q^2$ and ν are the photon's virtuality and laboratory energy, $x = Q^2/2M\nu$ is the Bjorken scaling variable, $y = \nu/E$ is the fractional photon energy and W is the c.m. energy of the photon-nucleon system; E = 27.5 GeV at HERMES

 $^{^{4}}x_{F}$ is the Feynman variable.

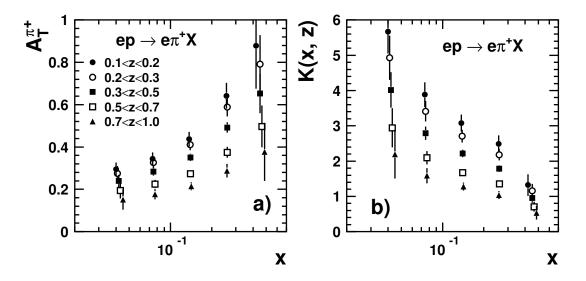


Figure 2: Proton target. a) The weighted asymmetry $A^{\pi^+}(x)$ in different intervals of z; b) the function K(x, z).

the relative normalization cannot be fixed without a further assumption. As it was discussed above, the transversity quark distribution $\delta q(x)$ conceivably coincides with the helicity quark distribution $\Delta q(x)$ at small values of Q^2 where the relativistic effects are expected to be small. According to fig. 1 the differences are smallest in the region of intermediate and large values of x. Hence the assumption

$$\delta q(x_0) = \Delta q(x_0) \tag{14}$$

at $x_0 = 0.25$ was made to resolve the normalization ambiguity. The experimental data then consist of 25 measured values of the function $K(x_i, z_j)$, as opposed to 9 unknown function values: 4 values for $\delta u(x_i)$ and 5 values for $H_1^{\perp(1)u}(z_j)/D_1^u(z_j)$, where the indices i and j enumerate the experimental intervals in x and in z, respectively. The standard procedure of χ^2 minimization was applied to reconstruct the values for both $\delta u(x)$ and $H_1^{\perp(1)u}(z)/D_1^u(z)$ and to evaluate their projected statistical accuracies expected for a real measurement at HERMES. The results are shown in fig. 3a and fig. 3b, respectively.

In an analogous way the consideration of the deuteron asymmetry (11) allows the evaluation of the projected statistical accuracies for a measurement of the functions $\delta u(x) + \delta d(x)$ and $H_1^{\perp(1)u}(z)$ (see fig. 4a and fig. 4b, respectively). The projected statistical accuracy is considerably worse than that for the proton target, caused mainly by the smaller expected value of the asymmetry (11), which in turn is due to the lower value of $(\delta u(x) + \delta d(x))/(u(x) + d(x))$ compared to $\delta u(x)/u(x)$.

Two sources of systematic uncertainties arising from approximations used in the analysis were investigated. To evaluate the contribution of the normalization assumption (14), the relative difference between transversity distribution $\delta u(x,Q^2)$ and helicity distribution $\Delta u(x,Q^2)$ was studied as a function of x and Q^2 in the HERMES kinematics. Starting from $\delta u(x) = \Delta u(x)$ at the scale $Q_0^2 = 0.4$ GeV² both functions were evolved to higher values of Q^2 . The results are shown in fig. 5 and allow the conclusion that the relative difference is small for x above $0.2 \div 0.3$;

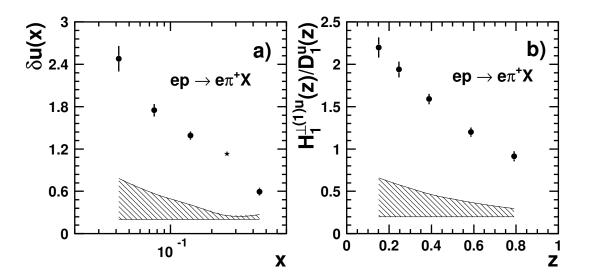


Figure 3: a) the transversity distribution $\delta u(x)$, and b) the ratio of the fragmentation functions $H_1^{\perp(1)u}(z)$ and $D_1^u(z)$ as it would be measured by HERMES with a proton target. The asterisk in a) shows the normalization point.

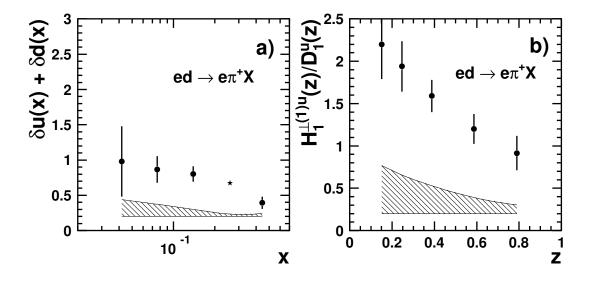


Figure 4: a) the transversity distribution $\delta u(x) + \delta d(x)$, and b) the ratio of the fragmentation functions $H_1^{\perp(1)u}(z)$ and $D_1^u(z)$ as it would be measured by HERMES with a deuteron target. The asterisk in a) shows the normalization point.

the corresponding systematic uncertainty is on the level of $2 \div 5\%$. The same conclusion is valid for the evolution of $\delta u(x) + \delta d(x)$. A larger contribution to the systematic uncertainty originates from the above mentioned 'contamination' of other quark flavours than u to π^+ production,

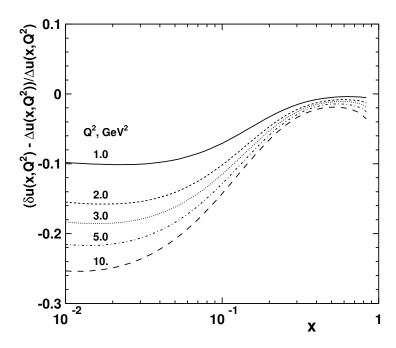


Figure 5: Relative difference between transversity distribution $\delta u(x,Q^2)$ and helicity distribution $\Delta u(x,Q^2)$ as a function of x and Q^2 in the kinematical region accessible to the HERMES experiment ($\langle Q^2 \rangle \simeq 2.5 \text{ GeV}^2$).

when assuming u-quark dominance in the analysis. The x- and z-dependence of this contamination was evaluated with HMC. Both contributions were added linearly; the resulting total projected systematic uncertainties on the extraction of the transversity distribution $\delta u(x)$ and the polarized fragmentation function $H_1^{\perp(1)u}(z)$, as it would be measured using a proton target, are shown as hatched bands in fig.s 3a) and b), as a function of x and z, respectively. The same procedure for a deuteron target yields projected systematic uncertainties for $\delta u(x) + \delta d(x)$ and $H_1^{\perp(1)u}(z)$, as shown as hatched bands in fig.s 4a) and b), respectively.

In conclusion, the HERMES experiment using a transversely polarized proton target will be capable to measure simultaneously and with good statistical precision the shapes of the u-quark transversity distribution $\delta u(x)$ and of the polarized fragmentation function $H_1^{\perp(1)}(z)$, both functions being unmeasured up to now. The normalization can be fixed under the assumption that in the HERMES Q^2 -range the transversity distribution is well described by the helicity distribution at large x. Using a deuteron target information on $\delta u(x) + \delta d(x)$ will be available, but with considerably less statistical accuracy compared to a measurement of $\delta u(x)$ from a proton target. The systematic uncertainty of the method proposed in this paper is dominated by the assumption of u-quark dominance.

We thank Klaus Rith for discussions which led to the development of the method described in this paper and the HERMES Collaboration for the kind permission to use their Monte Carlo Program. We are indebted to Ralf Kaiser for the careful reading of the manuscript.

References

- [1] SMC Coll., D. Adams et al., Phys. Rev. **D56**, 5330 (1997).
- [2] E154 Coll., K. Abe et al., Phys. Lett. **B404**, 377 (1997).
- [3] E143 Coll., K. Abe et al., Phys. Rev. **D58**, 112003 (1998).
- [4] P. Bosted, Very Preliminary Results for the Spin Structure Function g_2 from SLAC E155x, Proc. of 15th Int. Conf. on Part. and Nuclei (PANIC 99), Uppsala, Sweden, June 1999.
- [5] A.V. Efremov, O.G. Smirnova, L.G. Tkachev, Nucl. Phys. Proc. Suppl. 74, 49 (1999).
- [6] HERMES Coll., A. Airapetian et al., DESY 99-149, hep-ph/9910062, subm. to PRL
- [7] A. Bravar, Nucl. Phys. Proc. Suppl. **79**, 520 (1999)
- [8] HERMES Coll., K. Ackerstaff et al., Phys. Lett. **B464**, 123 (1999).
- [9] R.L. Jaffe, Proc. of the 2nd Topical Workshop Deep Inelastic Scattering off Polarized Targets: Theory Meets Experiment, DESY 97-200, Zeuthen, 1997, p.167, ed. by J. Blümlein, A. de Roeck, T. Gehrmann, and W.-D. Nowak; hep-ph/9710465.
- [10] J. Ralston, D.E. Soper, Nucl. Phys. **B152**, 109 (1979)
- [11] D. Hill et al., RHIC Spin Collaboration: Letter of Intent, BNL, May 1991.
- [12] O. Martin et al., Phys. Rev. **D60**, 117502 (1999)
- [13] J. Soffer, Phys. Rev. Lett. **74**, 1292 (1995).
- [14] V.A. Korotkov and W.-D. Nowak, Proc. of the Workshop *Polarized Protons at High Energies Accelerator Challenges and Physics Opportunities*, DESY-PROC-1999-03, 1999, p.19, ed. by A.de Roeck, D. Barber, and G. Rädel; DESY 99-122; hep-ph/9908490.
- [15] R.L. Jaffe, X.J. Ji, Phys. Rev. Lett. 71, 2547 (1993).
- [16] F. Baldracchini et al., Fortschritte der Phys. 29, 505 (1981).
- [17] X. Artru, M. Mekhfi, Zeit. Phys. C45, 669 (1990).
- [18] R.L. Jaffe, *Phys. Rev.*, **D54**, 6581 (1996).
- [19] R.L. Jaffe, X. Jin, J. Tang, Phys. Rev. Lett, 80, 1166 (1998).
- [20] J.C. Collins, Nucl. Phys. **B396**, 161 (1993).
- [21] J.C. Collins, S.F. Heppelmann, G.A. Ladinsky, Nucl. Phys. **B420**, 565 (1994).
- [22] A. Kotzinian, Nucl. Phys. **B441**, 234 (1995).
- [23] P.J. Mulders, R.D. Tangerman, Nucl. Phys. B461, 197 (1996);Erratum ibid. B484, 538 (1997).
- [24] K. Ackerstaff et al., Nucl. Instr. and Methods A417, 230 (1998).
- [25] A.M. Kotzinian, P.J. Mulders, *Phys. Lett.* **B406**, 373 (1997).
- [26] M. Glück et al., Phys. Rev. **D53**, 4775 (1996)
- [27] M. Hirai, S. Kumano, M. Miyama, Comp. Phys. Comm. 108, 38 (1998)
- [28] M. Hirai, S. Kumano, M. Miyama, Comp. Phys. Comm. 111, 150 (1998)
- [29] S. Scopetta, V. Vento, *Phys. Lett.* **B424**, 25 (1998)
- [30] A.M. Kotzinian et al., hep-ph/9908466.
- [31] J. Binnewies, B.A. Kniehl, G. Kramer, *Phys. Rev.* C65, 471 (1995).
- [32] A. Schäfer, O. Teryaev, hep-ph/9908412.
- [33] T. Gehrmann, W.J. Stirling, Phys. Rev. **D53**, 6100 (1996).
- [34] M. Glück, E. Reya, A. Vogt, Zeit. Phys. C67, 433 (1995).