CP¹+ U(1) Lattice Gauge Theory in Three Dimensions: Phase Structure, Spins, Gauge Bosons, and Instantons

Shunsuke Takashima and Ikuo Ichinose
Department of Applied Physics, Nagoya Institute of Technology, Nagoya, 466-8555 Japan

Tetsuo Matsui Department of Physics, Kinki University, Higashi-Osaka, 577-8502 Japan (November 4, 2012)

In this paper we study a 3D lattice spin model of CP^1 Schwinger-bosons coupled with dynamical compact U(1) gauge bosons. The model contains two parameters; the gauge coupling and the hopping parameter of CP^1 bosons. At large (weak) gauge couplings, the model reduces to the classical O(3) (O(4)) spin model with long-range and/or multi-spin interactions. It is also closely related to the recently proposed "Ginzburg-Landau" theory for quantum phase transitions of s=1/2 quantum spin systems on a 2D square lattice at zero temperature. We numerically study the phase structure of the model by calculating specific heat, spin correlations, instanton density, and gauge-boson mass. The model has two phases separated by a critical line of second-order phase transition; O(3) spin-ordered phase and spin-disordered phase. The spin-ordered phase is the Higgs phase of U(1) gauge dynamics, whereas the disordered phase is the confinement phase. We find a crossover in the confinement phase which separates dense and dilute regions of instantons. On the critical line, spin excitations are gapless, but the gauge-boson mass is nonvanishing. This indicates that a confinement phase is realized on the critical line. To confirm this point, we also study the noncompact version of the model. A possible realization of a deconfinement phase on the criticality is discussed for the $\operatorname{CP}^N + \operatorname{U}(1)$ model with larger N.

I. INTRODUCTION

The concept of gauge theory plays an important role not only in elementary particle physics but also in condensed matter physics. In particular, in strongly-correlated electron systems and quantum spin systems at quantum phase transitions, unconventional low-energy excitations with "fractional" and/or "exotic" quantum numbers are expected to appear. In order to describe these excitations, gauge-theoretical approaches are sometimes quite useful.

For example, in the fractional quantum Hall effect (FQHE), each electron in a strong magnetic field may be viewed as a composite of a so-called composite fermion (CF) and even number of fictitious magnetic flux quanta. Various experiments indicate that the CF's, instead of electrons, behave as quasiparticles. In a gauge theoretical approach to describing this phenomenon, a gauge field binding each CF and flux quanta is introduced². When the dynamics of this gauge field is realized in a deconfinement phase, CF's and flux quanta are to dissociate each other, and the CF's become quasiparticle moving in an effective magnetic field made of the external magnetic field and the condensation of flux quanta. Then the integer QHE of CF's explains the FQHE. This mechanism of FQHE was called particleflux separation (PFS), and the critical temperature of confinement-deconfinement transition below which the CF picture holds was estimated².

In the high- T_c superconductivity, a phenomenon called charge-spin separation (CSS)³ was proposed to explain

the anomalous behavior of the metallic phase of cuprates. In the CSS scenario, each electron in a cuprate is viewed as a composite of a holon and a spinon. A gauge-theoretical understanding of the CSS parallels the PFS as a deconfinement phenomenon of the gauge field binding a holon and a spinon^{4,5}. Then holons and spinons themselves behave as quasi-free particles.

Recently, importance of quantum phase transitions (QPT) has been recognized, and several interesting proposals have been made⁶. One of the most tractable systems of QPT is quantum spin models in low dimensions. By varying some parameters of a quantum spin Hamiltonian, a phase transition from one phase with a certain order (e.g. the Néel order) to another phase with different order (e.g. the dimer) may occur. Then one is interested in what is the low-energy effective theory of the system that corresponds to the Ginzburg-Landau theory (GLT) of a second-order phase transition, and how it describes the phase transition. One may also ask the nature of the low-energy excitations appearing just on the criticality.

For the conventional superconductivity, the GLT is well known and involves a collective scalar field describing Cooper pairs and a gauge field describing electromagnetic (EM) vector potential. The superconducting phase corresponds to the Higgs phase of the EM gauge dynamics, in which gauge bosons (photons) acquire a mass via the Anderson-Higgs mechanism. The normal phase correponds to the Coulomb phase with massless gauge bosons.

For a certain class of quantum s=1/2 spin models in two dimensions, it has been proposed that the correponding "GLT" is a ${\rm CP}^1$ model coupled with a dynamical

U(1) gauge field⁷. This is quite natural because the pathintegral representation involves a set of coherent states of s=1/2 quantum spin, which is conveniently labelled by a CP¹ (complex projective) variable, sometimes called Schwinger boson. The U(1) gauge field here appears as s=0 collective excitations to generate effective interactions between CP^1 spinons.

Then it is an urgent matter to set up a concrete CP¹ model coupled with a U(1) gauge field, and study its phase structure, low-energy excitations, etc. In this paper, we shall consider a three-dimensional (3D) lattice CP¹ model and study its properties by numerical methods very intensively. The model contains two parameters c_1 and c_2 ; c_1 controls the spin stiffness (the hopping parameter of CP^1 bosons) and c_2 is the inverse gauge coupling constant which controls fluctuations of the U(1) gauge field. This model may be viewed as an effective model of a quantum spin system on a 2D square lattice at zero temperature (T). It is also closely related to the t-J model of the cuprates^{4,5} and the gauge-theory approach to heavy fermion systems⁸.

Let us briefly explain the relation between the present model and the t-J model of strongly correlated electrons. In the previous papers⁹, we studied the t-J model in the slave-fermion (SF) representation, in which spinons are described by $\widehat{\mathrm{CP}^1}$ bosons and holons are described by fermions. At the half filling (no holons), the system becomes the 2D s = 1/2 antiferromagnetic (AF) Heisenberg spin model. At T=0 it is described by the 3D CP¹ model with infinite gauge coupling, which is just the present model at $c_2 = 0$. The model exhibits a phase transition at $c_1 = c_{1c}$ between the O(3) spin-ordered and disordered phases⁴. (See Sec.2B and Sec.4 for more details.) In lightly doped cases, holons can be integrated to "renormalize" the spin-stiffness constant c_1 and destroy the long-range Néel order as the holon density increases⁹. For larger dopings, holons generates nontrivial interactions between the gauge bosons. Such a system may be mimicked to certain extent by the present model with a suitable amount of the c_2 -term [See Sec.2B(ii)], although one needs certainly more quantitative study on this point.

The rest of the paper is organized as follows. In Sec. 2, we shall introduce the model and explain its relations to the classical O(3) and O(4) nonlinear sigma models, the GLT for quantum spin models, etc. In Sec.3, we study the phase diagram by mean-field theory (MFT). In Sec.4, we calculate the specific heat and present the global phase diagram of the model in the $c_2 - c_1$ plane. The model exhibits a second-order phase transition along the critical line $c_1 = c_{1c}(c_2)$, which separates confinement phase and Higgs phase. In Sec.5, we study spin-spin correlation functions. The results shows that the observed phase transition accompanies a spontaneous magnetization and the spin excitations are gapless on the critical line as well as in the spin-ordered phase. In Sec.6, we calculate instanton (monopole) density in various places in the phase diagram. This supplies us with useful information to understand the gauge dynamics. In Sec. 7, we measure the gauge-boson mass by calculating gaugeinvarinat correlation functions of field strength. Two mechanisms of generating a gauge-boson mass are explained; (i) condensation of instantons and (ii) Anderson-Higgs mechanism by condensation of the CP¹ variables. We also obtain the gauge-boson mass in $\lambda \phi^4$ Higgs models and compare the results with the previous calculations in order to check the present calculations. Section 8 is devoted to discussion.

II. THE 3D CP¹+U(1) LATTICE GAUGE MODEL

A. Model

Let us define the $CP^1+U(1)$ gauge model on the cubic lattice. We use x as the site index, and $\mu = 0, 1, 2$ as the direction index. We use μ also as the unit vector in the μ -th direction. On each site x we have a CP¹ variable z_x , which is a two-component complex number,

$$z_x \equiv \begin{pmatrix} z_{x1} \\ z_{x2} \end{pmatrix}, \qquad z_{x1}, z_{x2} \in C, \tag{2.1}$$

satisfying the CP¹ constraint,

$$\sum_{a=1}^{2} |z_{xa}|^2 = 1. (2.2)$$

On each link $(x, x + \mu)$ we have a U(1) gauge variable, $U_{x\mu} = \exp(i\theta_{x\mu}) [\theta_{x\mu} \in (-\pi, +\pi)].$ The partition function Z of the model is written as

$$Z = \int [dU] \int [dz] \exp(-S),$$

$$[dU] \equiv \prod_{x,\mu} dU_{x\mu} = \prod_{x,\mu} \frac{d\theta_{x\mu}}{2\pi},$$

$$[dz] \equiv \prod_{x} dz_{x1} dz_{x2} \delta(|z_{x1}|^2 + |z_{x2}|^2 - 1). \tag{2.3}$$

The action S of the model is given by

$$S = -\frac{c_1}{2} \sum_{x,\mu,a} \left(\bar{z}_{x+\mu,a} U_{x\mu} z_{xa} + \text{H.c.} \right)$$
$$-\frac{c_2}{2} \sum_{x,\mu<\nu} \left(\bar{U}_{x\nu} \bar{U}_{x+\nu,\mu} U_{x+\mu,\nu} U_{x\mu} + \text{H.c.} \right), \quad (2.4)$$

where c_1 and c_2 are real parameters of the model.

The action S is invariant under the following U(1) local (x-dependent) gauge transformation;

$$z_{xa} \to z'_{xa} = \exp(i\Lambda_x)z_{xa},$$

$$U_{x\mu} \to U'_{x\mu} = \exp(i\Lambda_{x+\mu})U_{x\mu}\exp(-i\Lambda_x).$$
 (2.5)

A genuine CP¹ variable is characterized by (i) the constraint (2.2) and (ii) the redundancy under the phase transformation $z_{xa} \to \exp(i\Lambda_x)z_{xa}$. The gauge symmetry (2.5) assures us of this redundancy.

B. Special cases

The present model reduces to some known models in certain limits of the parameters.

(i) Pure gauge model $(c_1 = 0)$

For $c_1 = 0$ the model reduces to the 3D compact U(1) gauge model without matter couplings, where c_2 is the inverse of the gauge coupling constant g, i.e., $c_2 \propto g^{-2}$. Polyakov¹⁰ showed that this model stays always in the confinement phase regardless of the value of c_2 due to the condensation of instantons (monopoles). We shall study the instanton effect and verify his result by numerical calculation in Sec.6.

(ii) O(3) spin model $(c_2 = 0)$

For $c_2 = 0$ the model reduces to a O(3) nonlinear sigma model (classical Heisenberg spin model) with a modified action. Here one can perform the integration over $U_{x\mu}$ exactly because the plaquette coupling between $U_{x\mu}$'s disappears. One obtains

$$Z = \int [d\vec{S}] \exp\left[\sum_{x,\mu} \ln I_0 \left(c_1 \sqrt{\frac{1 + \vec{S}_{x+\mu} \cdot \vec{S}_x}{2}}\right)\right], \quad (2.6)$$

with the following measure,

$$[d\vec{S}] = \prod_{x} \prod_{i=1}^{3} \delta(\sum_{i=1}^{3} S_{xi}^{2} - 1), \tag{2.7}$$

where $I_0(\gamma)$ is the modified Bessel function. \vec{S}_x is a three-component O(3) clasical spin vector, made of the CP¹ variable,

$$\vec{S}_x = \bar{z}_x \vec{\sigma} z_x, \quad \vec{S}_x \cdot \vec{S}_x = 1, \tag{2.8}$$

where $\vec{\sigma}$ is the 2 × 2 Pauli spin matrices. We note that \vec{S}_x is a gauge-invariant object. A global O(3) rotation of \vec{S}_x , which is a symmetry of the model, is induced by a global SU(2) transformation of z_x ,

$$\vec{S}_x \to \Omega \vec{S}_x, \Omega \in \mathcal{O}(3),$$

$$z_x \to V z_x, V \in \mathcal{SU}(2). \tag{2.9}$$

In Eq.(2.8) we have used the relation $[dz]f(\{\bar{z}_x\vec{\sigma}z_x\}) = [d\vec{S}]f(\{\vec{S}_x\})$. Since $\ln I_0(\gamma)$ is a monotonically increasing function of γ , it is almost obvious that the model (2.6) belongs to the same universality class as the standard O(3) model with the action $-J\sum \vec{S}_{x+\mu}\cdot\vec{S}_x$. Then the model (2.6) should exhibit a second-order phase transition at a certain critical value $c_1 = c_{1c}(O(3))$, which distinguishes the O(3) spin-ordered phase and the disordered phase. It is obvious from Eq.(2.6) that the parameter c_1 controls the spin stiffness.

For small c_2 , integration over the gauge field $U_{x\mu}$ can be done perturbatively in powers of c_2 . The plaquette term in Eq.(2.4) generates four-spin couplings like

 $(\vec{S}_{x+\mu}\cdot\vec{S}_x)(\vec{S}_{x+\mu+\nu}\cdot\vec{S}_{x+\nu})$ in the leading order of c_2 , which prefer a ferromagnetic order for $c_2 > 0$. The higher-order terms of c_2 become nonlocal and contain many spin variables.

(iii) O(4) spin model $(c_2 = \infty)$

In the limit $c_2 \to \infty$, fluctuations of $U_{x\mu}$ are totally suppressed and $U_{x,\mu}$ is restricted to pure gauge configurations, i.e., $U_{x\mu} = \exp(-i\Lambda_{x+\mu}) \exp(i\Lambda_x)$. Then Z is reexpressed in terms of four-component O(4) classical spin variables $R_{x\alpha}(\alpha = 1, 2, 3, 4) \in R$,

$$z_{x1} = R_{x1} + iR_{x2}, \quad z_{x2} = R_{x3} + iR_{x4},$$

$$\bar{z}_x z_x = \sum_{\alpha=1}^4 R_{x\alpha}^2 = 1,$$

$$[dz] = [d\vec{R}] = \prod_x \prod_{\alpha=1}^4 dR_{x\alpha} \cdot \delta(\sum_\alpha R_{x\alpha}^2 - 1) \qquad (2.10)$$

as

$$Z = \int [dR] \exp(c_1 \sum_{x,\mu} \vec{R}_{x+\mu} \vec{R}_x).$$
 (2.11)

This model is just the 3D nonlinear O(4) sigma model which exibits also a second-order phase transition at $c_1 = c_{1c}(O(4))$, which separates the O(4) spin-ordered phase and the disordered phase.

C. The nonuniform AF Heisenberg model

Let us explain how the model Eq.(2.4) is related to the recently proposed effective field theories (GLT's) for the quantum magnets. In Ref.¹¹, we studied a phase transition from the Néel state to the dimer state in the nonuniform $s=\frac{1}{2}$ AF Heisenberg model on a square lattice,

$$H_{\text{AF}} = \sum_{x,j} J_{xj} \hat{\hat{S}}_x \cdot \hat{\hat{S}}_{x+j},$$
 (2.12)

where j is the spatial direction index (j=1,2), \hat{S}_x is the quantum spin operator at site x and J_{xj} is the nonuniform exchange coupling. We rename the even lattice sites x=(o,i) where o denotes each odd site, and the index i=1,2,3 and 4 specifies its four nearest-neighbor(NN) even sites (see Fig.1).

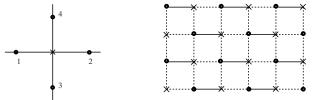


FIG. 1. 2D square lattice; crosses are odd sites, and filled circles are even sites. Solid bonds indicate that their exchange couplings are stronger than those on dotted bonds.

The exchange couplings $J_{xj} = J_{oi}$ may be position dependent, and in Ref.¹¹ we explicitly considered the following dimer configuration,

$$J_{oi} = J + \Delta J_{oi},
\Delta J_{oi} = \begin{cases} \Delta J_{oi} = \alpha J, & i = 1 \\ \Delta J_{oi} = -\alpha J, & i = 2, 3, 4 \end{cases}$$
(2.13)

where $0 \le \alpha \le 1$ is a parameter which interpolates between the uniform Heisenberg model $(\alpha = 0)$ and the dimer model $(\alpha = 1)$. Its effective field theory is derived by the standard method^{9,12} in path-integral formalism by integrating over the odd-site spins. It takes a form of a CP¹ model in (2+1)-dimensions (the extra one dimension is the direction along the imaginary time). Namely, the effective theory has the form of Eq.(2.4), where the effective parameter c_1 is expressed in terms of α and the lattice spacing a as

$$c_1 = \frac{1}{2\sqrt{2}a} \cdot \frac{1-\alpha}{2-\alpha} \sqrt{\frac{2(2+\alpha)}{1-\alpha}}.$$
 (2.14)

The bare effective parameter c_2 is vanishing in this effective field theory.

As explained in the case (ii) above, the model with $c_2 = 0$ exhibits a second-order phase transition at $c_1 = c_{1c}(O(3))$. Through the correspondence (2.14), this transition from the ordered state to the disordered state of the $\mathrm{CP^1}$ model describes the transition of the nonuniform AF magnet from the Néel state to the dimer state¹³. In Ref.¹¹ we pointed out the possibility that the *spinons* z_{xa} (a = 1, 2) appear as gapless excitations at the critical point. That is, a deconfinement phase like the Coulomb phase in the (3+1)-dimensions is realized there because of the appearance of long-range correlations among the gauge field. In this paper, among others, we shall reexamine this point, i.e., investigate the possibility whether the Coulomb phase is realized on the critical line of the model (2.4).

D. The uniform AF Heisenberg model with ring exchange

In a framework of the uniform AF Heisenberg model with multiple spin ring exchange, Senthil et al.⁷ argued that a phase transition from the Néel state to valence bond solid (VBS) takes place. They suppose that the system in the Néel state but near the *critical point* is described by a CP¹ field coupled to a *noncompact* U(1) gauge field, where nonperturbative contributions from instantons are totally suppressed. An effective field theory in the continuum space-time in this region was given by⁷

$$\mathcal{L}_{\text{deconfine}} = |(\partial_{\mu} - iA_{\mu})\tilde{z}_{a}|^{2} + s|\tilde{z}_{a}|^{2} + u(|\tilde{z}_{a}|^{2})^{2} + \frac{1}{g^{2}}(\epsilon_{\mu\nu\lambda}\partial_{\nu}A_{\lambda})^{2}, \qquad (2.15)$$

where \tilde{z}_a (a=1,2) are unconstrained complex scalar fields coming from the CP¹ spin variables, A_μ is the gauge potential, and s and u are parameters. For $s < s_c$, \tilde{z}_a are condensed $\langle \tilde{z}_a \rangle \neq 0$ which corresponds to the longrange Néel order. The gauge dynamics is in the Higgs phase and the gauge bosons acquire a mass gap $|\langle \tilde{z} \rangle|$. At the criticality $s=s_c$, $\langle \tilde{z}_a \rangle =0$, whereas the effect of instantons is negligible because of the cancellation mechanism via the Berry phase term¹⁴. On the other hand, in the VBS state, the instatons are relevant and proliferate to generate the confinement phase. The proposed phase diagram⁵ of the AF Heisenberg model is shown in Fig.2. We shall compare it with that of the present model in Sec.7C.

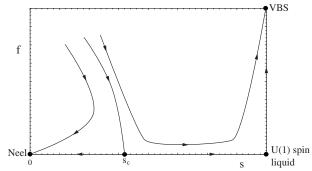


FIG. 2. Renormalization-group flows of the effective gauge theory of the AF Heisenberg model with the ring exchange⁷. The horizontal axis refers to the parameter s, and the vertical line to the instanton fugacity f.

III. MEAN FIELD THEORY

Before going into detailed numerical studies of the model, let us apply a MFT to the model to obtain a rough phase diagram.

The MFT below is based upon the variational principle¹⁵. We start with the variational action S_0 and use the following relations;

$$Z_0 \equiv \int [dz][dU] \exp(-S_0) \equiv \exp(-F_0),$$

$$F \equiv -\ln Z \le F_v \equiv F_0 + \langle S - S_0 \rangle_0,$$

$$\langle O \rangle_0 \equiv Z_0^{-1} \int [dz][dU] O \exp(-S_0). \tag{3.1}$$

From this Jensen-Peierls inequality, we adjust the variational parameters contained in S_0 optimally so that F_v is minimized.

For the trial action S_0 , we assume the translational invariance and consider the following sum of single-site and single-link energies;

$$S_0 = -\frac{1}{2} \sum_{x} \left(\sum_{\mu} \bar{W} U_{x\mu} + \sum_{a} \bar{H}_a z_{xa} + c.c. \right), \quad (3.2)$$

where W and H are complex variational parameters. Then we obtain the following free energy per site, $f_v \equiv F_v/N$, where N is the total number of the 3D lattice sites (we present the formulae for d-dimensional lattice);

$$h \equiv |H|, \ \omega \equiv |W|,$$

$$f_v = -d \ln(I_0(\omega)) - \ln(I_0(h) - I_2(h)) - c_1 dm^2 p$$

$$-c_2 \frac{d(d-1)}{2} p^4 + d\omega p + hm,$$

$$m \equiv \left(\sum_a |\langle z_{xa} \rangle_0|^2\right)^{1/2} = \frac{1}{2} \frac{I_1(h) - I_3(h)}{I_0(h) - I_2(h)},$$

$$p \equiv |\langle U_{x\mu} \rangle_0| = \frac{I_1(\omega)}{I_0(\omega)},$$
(3.3)

where $I_n(\gamma)$ (n is an integer) is the modified Bessel function,

$$I_n(\gamma) = \int_0^{2\pi} \frac{d\theta}{2\pi} \exp(\gamma \cos \theta + in\theta). \tag{3.4}$$

The stationary conditions for f_v w.r.t. ω, h read

$$\omega = c_1 m^2 + 2c_2(d-1)p^3 + 6c_3(d-1)m^2p^2,$$

$$h = 2dc_1 mp + 4c_3 d(d-1)mp^3.$$
 (3.5)

The MFT equations (3.3)-(3.5) for d=3 predict the existence of the three phases characterized as follows;

phase	$p = \langle U_{x\mu} \rangle$	$m = \langle z_x \rangle$	
Higgs	$\neq 0$	$\neq 0$	(3.6)
Coulomb	$\neq 0$	0	
Confinement	0	0	

The naming of each phase should be clear. We note that the fourth combination p = 0 and $m \neq 0$ is missing.

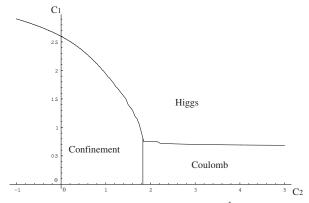


FIG. 3. Phase diagram of the 3D CP¹+U(1) model in MFT. There are three (Higgs, confinement, Coulomb) phases.

In Fig.3, we plot the phase boundaries obtained from Eqs.(3.3)-(3.5). The phase boundary of the MFT between the Higgs and Coulomb phases is of second order, whereas other two boundaries, the Higgs-confinement

and confinement-Coulomb, are of first order. Across the second-order transition, p and m vary continuously, while across the first-order transitions, p and/or m change discontinuously with finite jumps of Δp and/or Δm . For the Higgs-confinement transition, $\Delta p \neq 0$ and $\Delta m \neq 0$, and for the confinement-Coulomb transition, $\Delta p \neq 0$ and $\Delta m = 0$ since m = 0 in both phases.

The present MFT for the $CP^1 + U(1)$ model may have some inappropriate points:

- (i) As explained above, for the pure gauge case $c_1=0$, the confinement phase should survive up to $c_2\to\infty$ and the Coulomb phase in the MFT should disappear. In fact we verify the nonexistence of the Coulomb phase in the following section. However we shall see some crossover phenomenon close to this ficticious transition line. See later discussion.
- (ii) At $c_2 = 0$, the system reduces to the O(3) spin model (2.6) having a second-order transition at $c_1 = c_{1c}(O(3))$. Thus the first-order transition of the MFT at $c_2 = 0$ is incorrect. This MFT result should be modified by Monte Carlo simulations in the following section.

On the other hand, in the limit $c_2 \to \infty$, the MFT correctly predicts the order of transition, i.e., the second order one of the O(4) spin model.

IV. PHASE STRUCTURE

To study the phase structure of the model numerically, we performed Monte-Carlo simulations with Metropolis algorithm for the 3D cubic lattice of the size up to $N = 30^3$ with the periodic boundary condition (PBC).

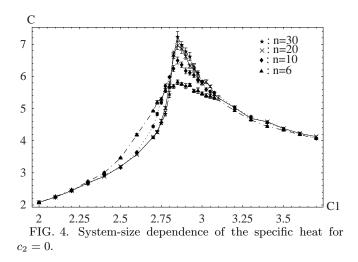
We first calculated thermodynamic quantities per site like the internal energy U and the specific heat C,

$$U = \langle S \rangle / N,$$

$$C = \langle (S - \langle S \rangle)^2 \rangle / N,$$
(4.1)

as functions of the parameters c_1 and c_2 . The specific heat C has a peak as a function of c_1 for each fixed c_2 . See Fig.4 for $c_2 = 0$ and Fig.5 for $c_2 = 2.0$. These peaks develop as the lattice size increases as $N = 6^3$, 10^3 , 20^3 and 30^3 . This behavior indicates second-order phase transitions. Fig.4 shows that the O(3) spin model of Eq.(2.6) has a phase transition at $c_{1c}(O(3)) = 2.85...$

Next, in Fig.6, we plot C at $c_1 = 0$ as a function of c_2 . It has certainly a peak at $c_2 = 1.4...$, which, however, does not develop as the lattice size increases. Thus this peak does not indicates any phase transition along $c_1 = 0$. This nondeveloping peak at $(c_1 = 0, c_2 = 1.4...)$ continues to the region $c_1 > 0$. This line of the peaks may exhibit some crossover. The physical meaning of this line will be discussed after calculating instanton density in Sec.6.



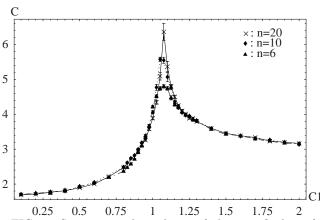


FIG. 5. System-size dependence of the specific heat for $c_2 = 2.0$.

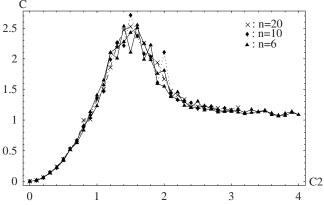


FIG. 6. System-size dependence of the specific heat peak for $c_1 = 0$. No developments of peaks are observed.

In Fig.7 we present the phase diagram in the c_2-c_1 plane obtained via these specific-heat measurements. We also show the locations of the nondeveloping peaks as crossovers.

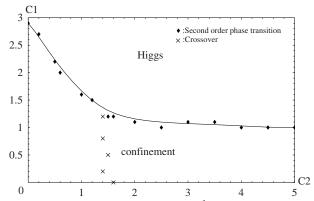


FIG. 7. The phase structure of $CP^1 + U(1)$ model in the c_1 - c_2 plane obtained by the measurement of the specific heat.

V. SPIN EXCITATIONS

In this section we study the spin-spin correlation functions and the energy gap of spin excitations. The correlator of O(3) spins, \vec{S}_x of Eq.(2.8), is defined as

$$C_S(t) = \langle \vec{S}_x \cdot \vec{S}_{x+t\mu} \rangle. \tag{5.2}$$

 $C_S(t)$ is a function of the distance t but does not depend on the reference point x nor the direction μ due to the PBC on the cubic lattice.

Let us first consider the case $c_2=0$. As explained before, this case corresponds to the nearest-neighbor spin model (2.6). In Fig.8 we plot $C_S(t)$ for the lattice size 20^3 . $C_S(t)$ changes its behavior around $c_1=c_{1c}(\mathrm{O}(3))=2.8...$, the critical point determined by the location of specific heat of Fig.4. At a higher $c_1=3.4$ [> $c_{1c}(\mathrm{O}(3))$], $C_S(t)$ exhibits a nonvanishing off-diagonal long-range order (magnetization) M, $M^2\equiv \lim_{t\to\infty} C_S(t)$, where $t\to\infty$ implies t=L/2 for a finite lattice of size $N=L^3$. $C_S(t)$ approaches to M^2 algebracally,

$$C_S(t) = M^2 + At^{-(1+\eta')},$$

 $\eta' = 0.0 \sim 0.1 \text{ for } L = 20.$ (5.3)

In contrast, at a lower $c_1 = 2.5$ [$< c_{1c}(O(3))$], M = 0 and $C_S(t)$ decays exponentially,

$$C_S(t) = A' \exp(-\gamma' t). \tag{5.4}$$

Thus the phase transition observed in the previous section corresponds to a spontaneous symmetry breaking of the SU(2) spin symmetry (2.9) of z_x , say $\langle z_x \rangle = (M^{1/2}, 0)^t$. To confirm this observation, we plot the magnetization M for $c_2 = 0$ in Fig.9. It exhibits a typical behavior of second-order phase transition.

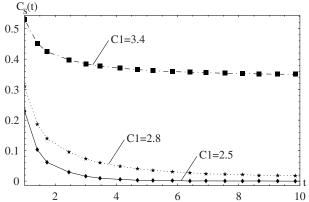


FIG. 8. Spin-spin correlations for $c_2=0$. For $c_1=2.5$, an exponential decay $A'\exp^{-\gamma't}$ fits it better. For $c_1=2.8$ and 3.4, an algebraic decay $M^2+At^{-\alpha'}$ fits it better.

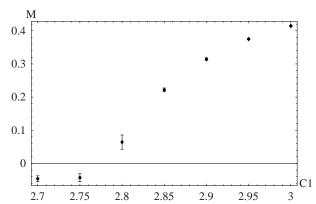


FIG. 9. Spontaneous magnetization for $c_2 = 0$. The result shows a typical behavior of second-order phase transition.

In Fig.10 we also show the magnetization M at various values of c_2 . M starts to develop at the critical points observed by the specific heat measurement.

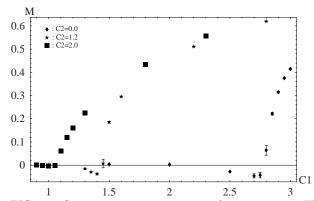


FIG. 10. Spontaneous magnetization for various c_2 . The result shows a typical behavior of second-order phase transition.

As we mentioned in Sec.2, the model reduces to the O(4) spin model in the limit $c_2 \to \infty$. We studied the phase structure of this O(4) model, and found that there exists a second-order order-disorder phase transition as in the pure \mathbb{CP}^1 model. The critical coupling is estimated as $c_{1c}(O(4)) = 1.0...$ which is fairly close to the critical value of c_1 for sufficiently large c_2 . We also investigate the spin correlation function in the ordered phase. The data can be fitted well in the form,

$$C_S(t) = M^2 + bt^{-(1+\eta^*)},$$

 $\eta^* = 0.1 \sim 0.2 \text{ for } L = 20.$ (5.5)

This result indicates that smooth transfer in the behavior of $C_S(t)$ occurs from the O(3) spin model at $c_2 \simeq 0$ to the O(4) spin model at $c_2 \simeq \infty$.

Next let us study the mass (energy gap) M_S of spin excitations. To measure M_S with good precision, we introduce a Fourier transform of the spin variables \vec{S}_x in the 2D plane (x_1, x_2)

$$\tilde{\vec{S}}(x_3; p_1, p_2) = \sum_{x_1, x_2} e^{ip_1 x_1 + ip_2 x_2} \vec{S}_x.$$
 (5.6)

In the continuum limit, one can readily find that the correlator of $\tilde{\vec{S}}(x_3; p_1, p_2)$ behaves as

$$\langle \tilde{\vec{S}}(x_3; p_1, p_2) \cdot \tilde{\vec{S}}(0; -p_1, -p_2) \rangle = \int dp_3 \frac{e^{ip_3 x_3}}{\vec{p}^2 + M_S^2}$$

$$\propto e^{-\sqrt{p_1^2 + p_2^2 + M_S^2} x_3}, \quad (5.7)$$

where $\vec{p}^2 = \sum_{i=1,2,3} p_i^2$ and M_S is the energy gap of the lowest spin excitations. Below we fit the measured correlation function on the lattice by using this form to calculate M_S . Let us define

$$D_S(t) = \frac{1}{L^3} \sum_{x_3} \langle \tilde{\vec{S}}(x_3 + t; p_1, p_2) \cdot \tilde{\vec{S}}(x_3; -p_1, -p_2) \rangle.$$
(5.8)

The PBC restricts the momentum as $p_i = 2\pi n_i/L$, $n_i = 0, 1, 2, \dots, L-1$. In the simulation we choose nonvanishing smallest values, $p_1 = p_2 = 2\pi/L$ in order to fit the result in an exponentially-decaying form even for $M_S = 0$. We note that, from the above definition of M_S , it is possible that M_S^2 takes a negative value as long as the exponent $p_1^2 + p_2^2 + M_S^2 < 2(2\pi/L)^2$. We shall comment on this point later on.

In Fig.11, we plot M_S for $N=20^3$. For a fixed c_2 , M_S is a smooth function of c_1 and vanishes in the spin ordered phase $c_1 > c_{1c}$ as predicted by the Nambu-Goldstone theorem. We checked the result of Fig.11 by repeating calculation with the choice $(p_1, p_2) = (2\pi/L, 0)$. We shall use the same techniques for calculating the gauge-boson mass in the following section.

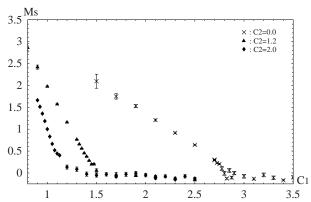


FIG. 11. Energy gap M_S of O(3) spin excitations for $c_2 = 0.0, 1.2$ and 2.0. The errors become larger for smaller c_1 because of more rapid fall off of $D_S(t)$.

VI. INSTANTONS

A. Definition of instanton density

In this section, we calculate the instanton density Q_x at x in various set of (c_2, c_1) . Measurement of Q_x provides us with important information about fluctuations of the gauge field, though it is rather difficult to determine a location of phase transition by itself.

We follow the definition of integer instanton charge by DeGrand and Toussaint¹⁶. First, let us consider the magnetic flux $\Theta_{x,\mu\nu}$ penetrating plaquette $(x, x + \mu, x + \mu + \nu, x + \nu)$,

$$\Theta_{x,\mu\nu} \equiv \theta_{x\mu} + \theta_{x+\mu,\nu} - \theta_{x+\nu,\mu} - \theta_{x\nu},$$

$$(-4\pi < \Theta_{x,\mu\nu} < 4\pi). \tag{6.1}$$

We decompose $\Theta_{x,\mu\nu}$ into its integer part $2\pi n_{x,\mu\nu}$ $(n_{x,\mu\nu}$ is an integer) and the remaining part $\tilde{\Theta}_{x,\mu\nu} \equiv \Theta_{x,\mu\nu} \pmod{2\pi}$ uniquely,

$$\Theta_{x,\mu\nu} = 2\pi n_{x,\mu\nu} + \tilde{\Theta}_{x,\mu\nu}, \quad (-\pi < \tilde{\Theta}_{x,\mu\nu} < \pi). \quad (6.2)$$

Physically, $n_{x,\mu\nu}$ describes the Dirac string whereas $\tilde{\Theta}_{x,\mu\nu}$ describes the fluctuations around it. The quantized instanton charge Q_x at the cube around the site $\tilde{x}=x+\frac{\hat{1}}{2}+\frac{\hat{2}}{2}+\frac{\hat{3}}{2}$ of the dual lattice is defined as

$$Q_{x} = -\frac{1}{2} \sum_{\mu,\nu,\rho} \epsilon_{\mu\nu\rho} (n_{x+\mu,\nu\rho} - n_{x,\nu\rho})$$

$$= \frac{1}{4\pi} \sum_{\mu,\nu,\rho} \epsilon_{\mu\nu\rho} (\tilde{\Theta}_{x+\mu,\nu\rho} - \tilde{\Theta}_{x,\nu\rho}), \tag{6.3}$$

where $\epsilon_{\mu\nu\rho}$ is the complete antisymmetric tensor. Q_x measures the total flux emanating from the monopole(instanton) sitting at \tilde{x} . Roughly speaking, Q_x measures the strength of nonperturbative gauge configurations. Polyakov showed that a condensation of these instantons drives the system at $c_1=0$ into a confinement phase, which is characterized by strong and large fluctuations of gauge field $\theta_{x\mu}$ at long distances.

B. Results

In this subsection, we shall show "snapshots" of Q_x , typical configurations of Q_x taken in the process of MC updates after sufficient thermalization. In Fig.12, we first show the locations of pairs of (c_2, c_1) in the phase diagram at which snapshots are taken. In Fig.13, we present the snapshots at these locations for the lattice $N=16^3$. In Fig.14, we show Q(n), the density of instantons with the charge $n(\geq 0)$, $Q(n) = \sum_x \delta_{n,|Q_x|}/N$. The length of each hexahedron shows the magnitude of instanton charges there.

Let us first see the behavior of instantons in the pure 3D U(1) gauge system with $c_1 = 0$ [(a),(b),(c) and (d) in Fig.12]. The result indicates that the instanton density decreases very rapidly from $c_2 \sim 1.5$ as c_2 increases. Therefore, we can identify the crossover found by the specific heat C in Sec.4 as a crossover from the region of dense instantons to that of dilute instantons. In fact this was first observed in Ref.¹⁷.

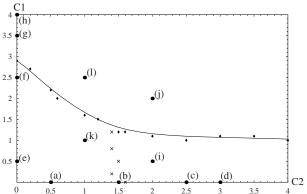
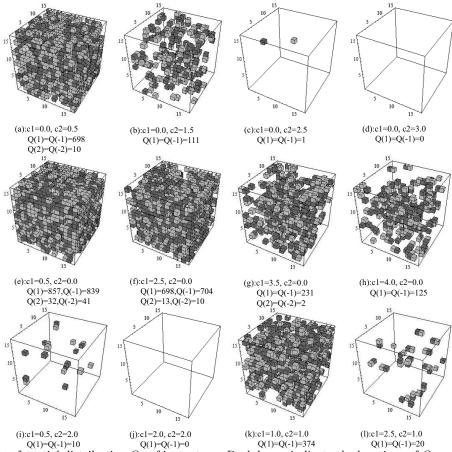


FIG. 12. Instanton distribution is measured at various places (a) \sim (l) in the phase diagram in the c_2-c_1 plane.



(i):c1=0.5, c2=2.0 (j):c1=2.0, c2=2.0 (k):c1=1.0, c2=1.0 (l):c1=2.5, c2=1.0 Q(1)=Q(-1)=10 Q(1)=Q(-1)=374 Q(1)=Q(-1)=20 FIG. 13. Snapshots of spatial distribution Q_x of instantons. Dark boxes indicate the locations of $Q_x>0$ whereas light boxes indicate $Q_x<0$. $Q(n)=\sum_x \delta_{n,|Q_x|}$ is the density of instantons with the charge n.

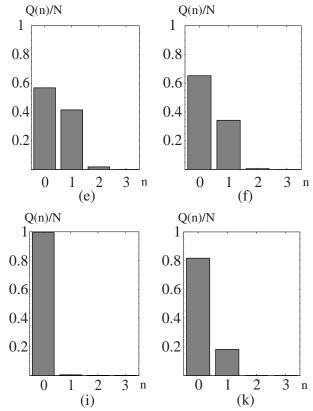


FIG. 14. Distribution of the instanton charge density Q(n) at the locations (e) - (k) in the phase diagram. $Q(n \ge 3) = 0$.

More systematically, we calculate the average density, $\rho \equiv \langle \sum_x |Q_x| \rangle / N$ for $c_1 = 0$ as a function c_2 . See Fig.15. We fit the result with $\exp(-\ell c_2)$ as expected by the dilute-gas approximation¹⁰, where ℓ ($\simeq 4.35$), whereas its theoretical value is calculated as 5.06^{10} . The fitting is quite satisfactory for $c_2 > 1.5$ as expected.

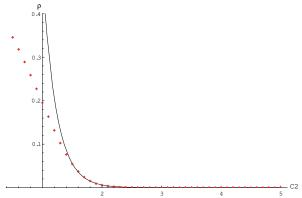


FIG. 15. Average of instanton density $\rho = \langle \sum_x |Q_x| \rangle / N$ for $c_1 = 0$ as a function of c_2 . The solid curve is a fit in the form of dilute-gas approximation $\propto \exp(-\ell c_2)$ with $\ell \simeq 4.35$.

Let us turn to the pure CP^1 model at $c_2 = 0$. In Fig.13, the snapshots ((e) \sim (h)) represent this case. The c_1 -term

of the action shows that a spin order, i.e., a condensation of z_x , suppresses the fluctuations of $U_{x\mu}$. Due to this correlation $\bar{z}_{x+\mu}z_x\leftrightarrow U_{x\mu}$, instanton configurations in (2+1)-dimensions correspond to creations and/or destructions of so-called skyrmions configurations of O(3) spins in the 2D plane. Therefore instantons are suppressed in the spin-ordered state. The results in Fig.13 are consistent with the above observation as the instanton density decreases as c_1 increases. However, we note that even in the spin-ordered phase at $c_1=3.5$ there are a number of surviving instantons, most of which make instanton-anti-instanton dipoles in the nearest-neighbor pairs.

Finally, let us take a look at the snapshots obtained in the region close to the critical line; the snapshots at (i) \sim (l) in Fig.13. We see that the instanton density increases as c_1 and/or c_2 decrease. Even in the spin-ordered phase, the instanton density is finite for small c_2 . We do not think that this result contradicts a natural belief that the Higgs phase is realized in the spin-ordered phase. For the confinement phase to appear, finite instanton-density is not sufficient, but dissociations of instanton-anti-instanton dipoles are necessary.

The observation of instantons in the present section is quite helpful for understanding the behavior of gaugeboson mass, which is calculated in the following section.

VII. MASS OF GAUGE BOSONS

In this section we study the gauge-invariant mass M_G of gauge bosons. We explain the definition of M_G in Sec.7.1, and show the numerical result of M_G in Sec.7.2. In Sec.7.3 we address the problem of whether the system is in the confinement phase or in Coulomb phase just on the critical points c_{1c} . In Sec.7.4, we study the case of noncompact gauge field to support our argument for the problem in Sec.7.3.

A. Definition of gauge-boson mass M_G

In this section, we study the gauge-invariant mass of gauge bosons, M_G , by using the same techniques that we used to measure the spin gap M_S in the previous section. To define M_G we first introduce a gauge-invariant operator O(x),

$$O(x) = \sum_{\mu,\nu=1,2} \epsilon_{\mu\nu} \text{Im} \bar{U}_{x\nu} \bar{U}_{x+\nu,\mu} U_{x+\mu,\nu} U_{x\mu}$$
$$= \sum_{\mu,\nu} \epsilon_{\mu\nu} \sin(-\theta_{x\nu} - \theta_{x+\nu,\mu} + \theta_{x+\mu,\nu} + \theta_{x\mu}). \quad (7.1)$$

Then we intorduce a Fourier transform as before,

$$\tilde{O}(x_3) = \sum_{x_1, x_2} O(x) e^{ip_1 x_1 + ip_2 x_2}.$$
 (7.2)

to define the gauge correlation function as

$$D_G(t) = \frac{1}{L^3} \sum_{x_3} \left\langle \tilde{O}(x_3) \bar{\tilde{O}}(x_3 + t) \right\rangle. \tag{7.3}$$

In the continuum, $D_G(t)$ is expected to behave as

$$D_G(t) = \int dp_3 \frac{e^{ip_3 t}}{\vec{p}^2 + M_G^2}$$

$$\propto e^{-\sqrt{p_1^2 + p_2^2 + M_G^2}t}.$$
(7.4)

We determine M_G by fitting the data in this exponential form (7.4). For practical calculations, we set $p_1 = p_2 = 2\pi/L$ as before. Here we note that we are assuming the ordinary form of the gauge-boson propagator for a gauge system coupled with massive matter fields. On the critical line, the gauge-boson propagator may be modified due to the appearance of massless field z_{xa} . See later discussion on this point.

In order to verify that the above methods give correct results, we first apply them to the 3D U(1) lattice gauge-Higgs models for which the gauge-boson mass has been already calculated by using other methods. In Ref. 18 the action S of the model is parameterized as follows;

$$S_{Ch} = -\frac{\beta}{2} \sum_{P} \prod U - \frac{K}{2} \sum_{x,\mu} (\bar{\Phi}_{x+\mu} U_{x\mu} \Phi_x + \text{H.c.}) + \sum_{x} [|\Phi_x|^2 + \lambda(|\Phi_x|^2 - 1)^2], \qquad (7.5)$$

where Φ_x is the complex Higgs field. By changing the value of K, the system undergoes a Higgs-confinement phase transition. A gauge-boson mass was calculated by studying the *genuine gauge-boson propagator* with a specific gauge-fixing condition. We calculated the gauge boson mass for the same parameter region as in Ref. 18 but by using $D_G(t)$ of Eq. (7.3). In this region, the gauge coupling constant has a moderate value $\beta = 2$ and $\lambda =$ 0.020. In Fig.16 we show our results of the gauge-boson mass, which are in good agreement with those of Ref. ¹⁸. We should notice that the gauge boson mass is always nonvanishing even at the critical point, though one might expect the behavior $M_G^2 \sim |K - K_c|$ where K_c is the value at the critical point. We shall comment on this point after showing the results of the present $CP^1+U(1)$ model.

On the other hand, in Ref.¹⁹, it was reported that the gauge-boson mass vanishes in a certain parameter region. In Ref.¹⁹, the Higgs part of the action is parameterized in a complicated way as

$$S_{Ka} = -\frac{\beta}{2} \sum_{P} \prod U - \frac{K}{2} \sum_{x,\mu} \left(\bar{\Phi}_{x+\mu} U_{x\mu} \Phi_x + \text{H.c.} \right)$$
$$+ \frac{K}{2} \sum_{x} |\Phi_x|^2 \left[6 + \frac{y}{K^2} - \frac{3.17(1+2x)}{2\pi K} - \frac{(-4+8x-8x^2)(\log 6\beta + 0.09) + 25.5 + 4.6x}{16\pi^2 \beta^2} \right]$$

$$+\frac{xK^2}{4\beta}\sum_{x}|\Phi_x|^4. (7.6)$$

We also calculated the gauge-boson mass of Eq.(7.6). In Fig.17 we present our result of M_G for $x=2,\beta=4$ and K=5, the same parameters used in Ref.¹⁹. The result agrees with that of Ref.¹⁹. For positive y,M_G reduces to around zero. This phenomenon may be understood naturally as follows; For large y the mass term of Φ_x becomes large and Φ_x fluctuates weakly around zero. Then one can treat the hopping K term as a small perturbation. The main term is the first β -term whose coefficient is large. Thus the fluctuations of gauge bosons are strongly suppressed, so one can expand as $U_{x\mu} \simeq 1 + iA_{x\mu}$. The resulting action $\propto \Theta_{x,\mu\nu}^2$ describes just free massless gauge bosons. See also the discussion in the following subsection

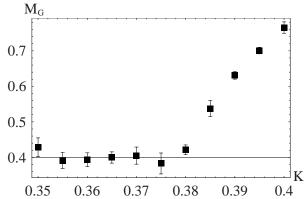


FIG. 16. Gauge-boson mass of Eq.(7.5) for $\beta=2$ and $\lambda=0.020$, the same parameters as in Ref.¹⁸.

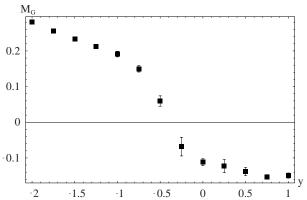


FIG. 17. Gauge-boson mass of Eq.(7.6) for $x=2,\beta=4$ and K=5, the same parameters as in Ref.¹⁹. Here and in the forthcoming figures of M_G , M_G denotes the product $\mathrm{sgn}(M_G^2)\cdot\sqrt{|M_G^2|}$ with M_G^2 defined by Eq.(7.4) in order to distinguish the case of negative M_G^2 clearly.

B. The case of compact U(1) gauge field

We measured the gauge-boson mass for the 16^3 lattice. So the distance t in $D_G(t)$ of (7.4) takes $t=1,\dots,8$ due to the PBC. The value of M_G for each point of the c_2-c_1 plane is calculated as the average of 10 samples, each sample of which is obtained after $2\times 10^5\sim 4\times 10^5$ sweeps. The error of M_G is evaluated by the standard deviation of these 10 samples.

There are two mechanisms to generate nonvanishing M_G : (i) Condensation of instantons and (ii) Anderson-Higgs mechanism. We shall see them first by studying $M_G(c_2)$ as a function of c_2 for a fixed c_1 , and then by studying $M_G(c_1)$ for a fixed c_2 .

In Fig.18 we present $M_G(c_2)$ for $c_1 = 0, 0.8$ and 1.5. Let us first see the pure gauge case $c_1 = 0$ in some detail. As c_2 increases from zero, M_G decreases and becomes almost zero at $c_2 \simeq 2.5$, the value at which the instanton density almost vanishes. Thus we find a positive correlation between the gauge-boson mass and the instanton density. Actually, in the dilute-gas approximation, M_G is estimated as $M_G \propto \rho \propto \exp(-\ell c_2)^{10}$. In fact, for $\rho \simeq 0$, one may forget the nonperturbative (instanton) effect and expands as $U_{x\mu} \simeq 1 + i\theta_{x\mu}$ in the action. The action of small fluctuations $\theta_{x\mu}$ becomes $S \simeq \sum_{x\mu\nu} \Theta_{x\mu\nu}^2$, which describe a free massless gauge boson as explained before in the case of Higgs model¹⁹. On the other hand, for the system of dense instantons, the gauge field $\theta_{x\mu}$ has short-range, i.e., massive correlations because of their wild fluctuations. In short, as the c_2 term controls the density of instantons, i.e., wild fluctuations of $\theta_{x\mu}$, $M_G(c_2)$ decreases as c_2 increases. Fig.18 shows that this tendency survives for $c_1 = 0.8$ and 1.5. This is expected from Fig.13 of instanton density. We remark here that the vanishing gauge-boson mass in the numerical calculations does not guarantee that the system is in the deconfinement phase. The measurement of the specific heat indicates that the system is in the confinement phase even for large c_2 if c_1 is below $c_{1c}(c_2)$.

Let us take a look at Fig.18 in more detail. One sees that $M_G^2 = -(0.1)^2 \sim -(0.15)^2$ for $c_2 > 2.5$ with $c_1 = 0$ and $c_1 = 0.8$. As mentioned below Eq.(5.8), these negative values of M_G^2 are possible in the present definition of M_G^2 . We think that this unphysical result stems from the finite size of the system. Similar results are reported in Ref.²⁰ for the D=4 compact scalar QED. In order to see the finite-size effect on the gauge boson mass, we plot data of $D_G(t)$ in $t - \ln D_G(t)$ plane in Fig.19. From this plot, it is obvious that the PBC affects the behavior of $D_G(t)$ for $t \sim L/2$ where L is the system size. Then one may discard the data of $t \sim L/2$ and re-estimate the gauge-boson mass to obtain $M_G^2 = -(0.08)^2$. To get a definite conclusion for the negative gauge boson mass, calculation in larger systems is required. In this direction, we calculated M_G in a larger system 24^3 and obtained a reduced value $M_G^2 \sim -(0.03)^2$.

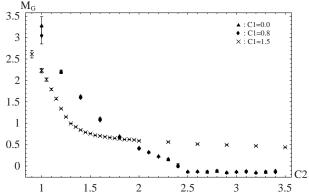
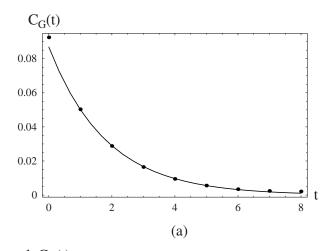


FIG. 18. Gauge-boson mass M_G as a function of c_2 for $c_1 = 0.0, 0.8, 1.5$. The data of $c_1 = 0.0$ and 0.8 almost overlap.



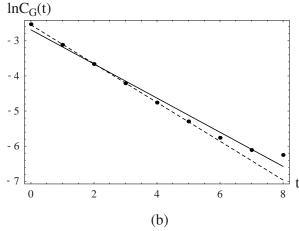


FIG. 19. Correlation function $D_G(t)$ of gauge boson vs t at $(c_1 = 0.0, c_2 = 3.0)$ for L = 16. (a) the exponential curve fitting the data with t = 0 dropped. (b) Log plot $\ln D_G(t)$. The solid straight line fits all the data, while the dashed straight line fits the data with t = 6, 7, 8 dropped.

On the other hand, the data for $c_1 = 1.5$ is interesting because the horizontal line with $c_1 = 1.5$ in the $c_2 - c_1$ plane intersects the critical line as c_2 is increased. The intersection point is estimated as $(c_1 = 1.5, c_2 = 1.2)$ from

the phase diagram Fig.7. As seen in Fig.18, the gauge boson mass decreases very rapidly until $c_2 \sim 1.3$ and becomes almost constant for $c_2 > 1.4$. This rapid decrease of M_G in the spin-disordered phase comes from the decrease of the instanton density as we measured in the previous section. The finite gauge-boson mass in the spin-ordered phase can be interpreted as due to the Anderson-Higgs mechanism because M_G stays almost constant for varying c_2 . We shall explain this mechanism in more detail for $M_G(c_1)$ below.

Next, let us study $M_G(c_1)$ for a fixed c_2 . In Figs.20-24, we present $M_G(c_1)$. For all values of c_2 , as c_1 increases from zero, $M_G(c_1)$ first decreases in the spin-disordered (confinement) phase, $0 < c_1 < c_{1c}(c_2)$, to reach the minimum at the critical point $c_1 = c_{1c}(c_2)$. Then it increases in the spin-ordered (Higgs) phase $c_{1c}(c_2) < c_1$. The first decrease is due to the suppression of instantons at larger c_1 as we observed in the previous section. The situation parallels the pure gauge system $c_1 = 0$ if the axes c_1 and c_2 are interchanged.

The successive increase in the ordered phase is due to the Anderson-Higgs mechanism. In the ordered phase, $\langle z_x \rangle$ starts to develop at $c_1 = c_{1c}$ as Fig.9 shows. Then the c_1 term of the action supplies the following mass term;

$$S_M = \frac{1}{2} M_G^2 \sum_{x\mu} \theta_{x\mu}^2, \quad M_G^2 = c_1 \langle z_x \rangle^2,$$
 (7.7)

where we expanded $U_{x\mu} \simeq 1 + i\theta_{x\mu}$ by assuming small gauge-field fluctuations $\theta_{x\mu}$. This expression M_G at a fixed c_2 certainly increases as c_1 (> c_{1c}) increases.

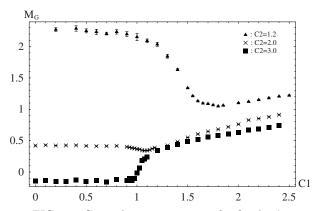


FIG. 20. Gauge boson mass vs c_1 for fixed c_2 's.

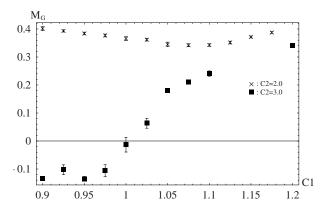


FIG. 21. Magnified figure of Fig.20 near the critical line.

An important point is that the gauge boson mass is nonvanishing on the critical line except for relatively large values of c_2 . To confirm this point we present the size-dependence of M_G in Figs.22-24. They show that M_G slightly increases for a larger lattice, which denies the possibility that $Min[M_G(c_1)] \to 0$ as $L \to \infty$. This point is in contradiction to the expression (7.7), where $\langle z_x \rangle^2 = 0$ at $c_1 = c_{1c}$ implies $M_G(c_{1c}) = 0$. The nonperturbative effects of $U_{x\mu}$ are crucial to explain $M_G \neq 0$. In fact, we observe M_G at the criticality increases as c_2 decreases. This behavior is consistent with the result of the instanton density at $c_1 = c_{1c}$, which is nonvanishing and increases as c_2 decreases. This suggests that on the critical line, the *confinement phase* in which instantons survive, rather than the Higgs or Coulomb phases, is realized. In later subsection, we shall confirm this point by studying the noncompact version of the present model. Here we note that the fact $M_G(c_{1c}) \neq 0$ does not contradict the general property of a second-order transition that the correlation length diverges at a critical point. In fact, we have observed in Fig.11 that the spin gap M_S vanishes at $c = c_{1c}$. Thus the spin correlation length diverges on the critical line, which is sufficient to generate singularities in thermodynamic quantities, although the gauge correlation length is finite there.

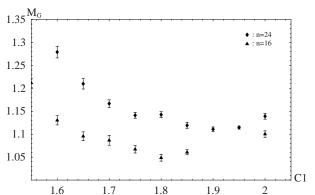


FIG. 22. Size dependence of the gauge-boson mass with $c_2 = 1.2$.

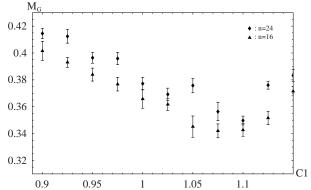


FIG. 23. Size dependence of the gauge-boson mass with $c_2 = 2.0$.

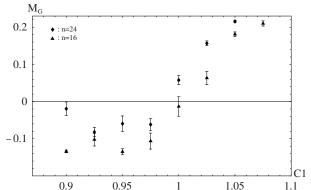


FIG. 24. Size dependence of the gauge-boson mass with $c_2 = 3.0$.

C. Confinement phase vs Coulomb phase on the critical line

Physical properties of a quantum system just on its critical point are interesting. For example in the previous paper 11 , by a gauge-theoretical study of a quantum spin system having a Nèel-dimer (Higgs-confinement) transition, we argued that the Coulomb-like phase is realized on the critical point. This is because there appears massless relativistic spinon z_{xa} on the critical point and it generates nonlocal correlations for the gauge field. Typical form of the effective gauge model is given as

$$S_{\text{eff}} = g_e \sum_{\mathcal{C}} \gamma^{|\mathcal{C}|} \prod_{\mathcal{C}} U, \tag{7.8}$$

where C denotes an arbitrary closed loop on the lattice and |C| is its length. g_e is the effective gauge coupling constant and γ is a parameter of the hopping expansion. At the critical value $\gamma = \gamma_c$, which corresponds to relativistic massless matter fields, S_{eff} diverges for the uniform configuration $U_{x,\mu} = 1$. Recently we studied models closely related to Eq.(7.8) and showed that there exists a deconfinement phase transition at $\gamma = \gamma_c$ and sufficiently large g_e^{21} . In the deconfinement phase, the renormalized gauge boson propagator behaves at long distance $p \sim 0$ as follows;

$$\langle A_{\mu}(-p)A_{\nu}(p)\rangle \sim \frac{1}{\sqrt{p^2}} \,\delta_{\mu\nu},$$
 (7.9)

which gives potential energy between charges at distance r as 1/r. Then we should evaluate the following Fourier integral instead of Eq.(7.4),

$$F(p_1^2 + p_2^2; t) = \int dp_3 \frac{e^{ip_3 t}}{\sqrt{\bar{p}^2 + M^2}}.$$
 (7.10)

We numerical evaluated the above integral (7.10) and found

$$F(\ell;t) \sim e^{-\alpha_0 \sqrt{\ell + M^2}t}, \quad \alpha_0 \sim 1.287...$$
 (7.11)

One may expect that the above change of the fitting function $F(\ell;t)$ may explain the finiteness of the gauge-boson mass at the criticality. However this is not the case. Let us assume $M_G=0$ on the critical line in the present model. Then the correlation function of $\tilde{O}(x_3)$ obtained by the propagator (7.9), $D'_G(t)$, behaves as

$$D'_G(t)|_{M_G=0} \sim e^{-\alpha_0 \sqrt{p_1^2 + p_2^2} t}.$$
 (7.12)

From Eq.(7.12) it is obvious that the function $D'_G(t)|_{M_G=0}$ is invariant under a scale transformation; $(t,\vec{p}) \to (\xi t,\vec{p}/\xi)$ where ξ is a patameter of the scale transformation. This means that, if $M_G=0$ and the "Coulomb phase" is realized at the critical line, the damping factor of $D_G(t)$ stays constant along the critical line. However in Fig.20, the value of M_G at minimum (which gives the damping factor) clearly increases as c_2 decreases. This implies that there exists a physical scale of the mass dimension (i.e. the gauge-boson mass M_G) in the gauge-boson sector at the criticlity, which supports the conclusion in the previous section that $M_G \neq 0$ on the critical line.

In Fig.25 we present the suggested flow diagram of the renormalization group (RG) in the present model. The RG flow on the critical line moves toward the unstable fixed point A in the phase diagram. The two flow diagrams Fig.25 and Fig.2 are quite similar; The unstable fixed point ($s=s_c, f=0$) in Fig.2 corresponds to the point A in Fig.25, and similarly the Néel point to the point ($c_2=0, c_1=\infty$), the VBS to the point $B(c_2=c_1=0)$, and the U(1) spin liquid to the point ($c_2=\infty, c_1=0$). More comments on this point will be given in Sec.8.

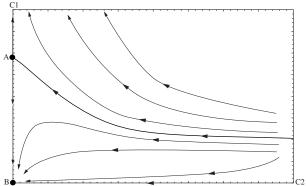


FIG. 25. Renormalization-group flow in the phase diagram. The thick line is the critical line. A is an unstable fixed point, and B is a stable fixed point where density of instantons diverges.

D. The case of noncompact U(1) gauge field

For the U(1) gauge-Higgs model on a 3D lattice, exactly the same behavior of the gauge-boson mass as ours was observed in the parameter region near the continuous phase transition^{18,22}. In Ref.²², by using the gauge fixing condition, the gauge field propagator is investigated. There the gauge field was splitted into a singular (instanton) part and the remaining regular part. On the critical line and also in the confinement phase it was shown that propagator of the regular part has a vanishing mass, whereas the full propagator has a finite mass. From this observation, it is obvious that the finite mass at the criticality stems from the instanton gas.

In order to check whether the above observation^{18,22} on the generation of gauge-boson mass on the critical line can be applicable also to the present model, one needs to separate the effect of nonperturbative instanton effects. In Ref.²⁴ the related work was reported for the O(3) sigma model, in which the effect of nonperturbative spin configuration was studied by suppressing the hedgehog configurations. Below we study this problem by considering the *noncompact* U(1) gauge theory of the CP¹ Schwinger bosons directly and compare the results with those of the compact U(1) system. The action of the noncompact model is given by

$$S = -\frac{c_1}{2} \sum_{x,\mu,a} \left(\bar{z}_{x+\mu}^a U_{x,\mu} z_x^a + \text{H.c.} \right) + \frac{e_2}{2} \sum_{x} \sum_{\mu < \nu} (\Theta_{x,\mu\nu})^2$$
 (7.13)

where $\Theta_{x,\mu\nu}$ is defined by Eq.(6.1) and the constant e_2 controls fluctuations of the noncompact gauge field. For small fluctuations of gauge field, $|\Theta_{x,\mu\nu}| \ll 1$, hence the two models are almost equivalent under the relation $e_2 \sim c_2$.

In Fig.26 we present the phase diagram of the model (7.13) obtained by calculating the specific heat. The

crossover line in the compact case disappears as we expect from the discussion on the instanton. The region of the ordered-Higgs phase is enlarged by the suppression of fluctuations of $\theta_{x\mu}$.

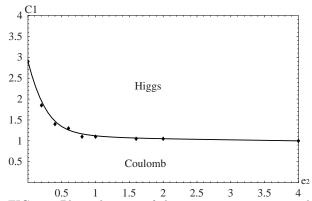


FIG. 26. Phase diagram of the noncompact gauge model. In the noncompact case, the region of the ordered-Higgs phase is enlarged by the suppression of gauge-field fluctuations. The crossover line from the dense to dilute instanton regions disappears.

In Fig.27 we present the gauge-boson mass M_G' calculated as in the compact case. It is obvious that $M_G' \sim 0$ in the disordered phase, and it starts to increase at the critical point as expected. Its behavior in the ordered-Higgs phase is more or less similar to that of the compact gauge model.

Then we are interested in the instanton density in the noncompact model. From the definition of the instanton density (6.3), it is obvious that instantons can be generated even in the noncompact model. In Fig.29 we compare the instanton density in the two models, $\rho(c_2)$ in the compact model and $\rho'(e_2)$ in the noncompact model.

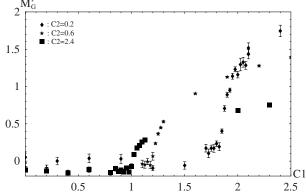


FIG. 27. Gauge-boson mass in the noncompact gauge model as a function of c_1 .

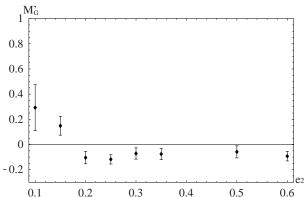


FIG. 28. Gauge-boson mass in the noncompact gauge model as a function of c_2 with $c_1 = 0$.

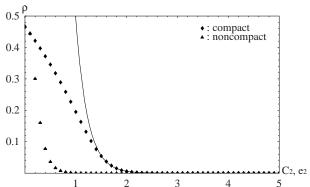


FIG. 29. Instanton density in compact and noncompact U(1) gauge theories. The solid curve is a fit $\rho \propto \exp(-\ell c_2)$

From the results, it is easily seen that $\rho'(e_2)$ in the noncompact gauge model is smaller than $\rho(c_2)$ in the compact model as expected. However there exists a number of instantons for small e_2 (i.e., large gauge coupling) and one may wonder whether a confinement phase exists for sufficiently small e_2 . The observation of the specific heat and the gauge-boson mass of course denies this possibility.

From the studies on the noncomapct gauge theory in this subsection, it is obvious that the observed nonvanishing gauge-boson mass on the critical line of the comapct gauge theory stems from the existence of instantons and not the Anderson-Higgs mechanism.

VIII. DISCUSSION

In this paper, we have introduced 3D $CP^1+U(1)$ lattice gauge theory and studied its phase structure intensively. The specific heat exhibits a second-order phase transition at $c_1 = c_{1c}(c_2)$. The O(3) spin correlation functions show that this critical point separates the spin-ordered and disordered phases. The universality class changes from the O(3) spin model at $c_2 = 0$ to the O(4) spin

model $c_2 = \infty$ smoothly. The MFT interprets the spin ordered phase as the Higgs phase and the spin-disordered phase as the confinement phase. The distributions of instantons are studied, which provides us with a rough image of gauge-field configurations in various points in the $c_2 - c_1$ plane. The gauge-invariant mass M_G of gauge boson has two origins; (i) condensation of instantons in the confinement phase and (ii) Anderson-Higgs mechanism (condensation of the CP¹ field) in the Higgs phase. As explained above, the conventional MFT plus one-loop correction like Eq.(7.7) predicts that $M_G = 0$ on the critical points. However, we observed $M_G \neq 0$ at $c_1 = c_{1c}$ due to the remaining instantons. This suggests that the system is in the confinement phase just on $c_1 = c_{1c}(c_2)$. $M_G(c_{1c}) \neq 0$ is compatible with the second-order phase transition because the spin gap $M_S(c_{1c}) = 0$.

In our recent paper²¹, we introduced a 3D nonlocal U(1) lattice gauge theory, which is obtained by mimicking the effect of massless (gapless) matter fields in a form similar to the gauge model Eq.(7.8). This model contains an inverse gauge coupling g_e , which is proportional to the number of massless matter fields. By studying it numerically, we found that there exists a deconfinement phase transition at a critical gauge coupling $g_e = g_{ec}$. This result suggests that a similar deconfinement phase may appear on the critical points in the present model if the number of matter fields increases as $\mathrm{CP}^1 \to \mathrm{CP}^N$ (N=large). This possibility is also consistent with the recent analytical studies on the massless QED₃ which suggest that a deconfinement phase is realized for a sufficiently large number of massless fermions²³.

From these motivations, we numerically studied the $CP^N + U(1)$ gauge theory with N = 2, 3 and 4, in particular its gauge-boson mass. This model has a qualitatively same phase structure as the $CP^1 + U(1)$ model but the critical line $c_1 = c_{1c}(c_2)$ shifts upward in the phase diagram (shrinkage of the Higgs phase).

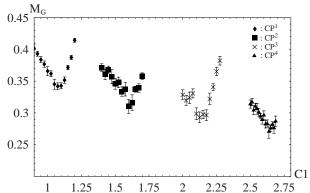


FIG. 30. Gauge-boson mass near the critical points in ${\rm CP}^N$ ($N=1\sim 4$) models.

In Fig.30, we compare the gauge-boson mass for N = 1, 2, 3 and 4. M_G decreases slightly as N increases but is still nonvanishing. We hope to report on more systematic

study of the $\mathbb{CP}^N + \mathbb{U}(1)$ model in a future publication.

The present study should certainly shed some light on rich properties of wide range of quantum spin systems as a good Ginzburg-Landau-type phenomenological model. For example, the observed phase diagram and the study of the instanton in the present CP¹+U(1) model are quite useful to understand the phase structure of the continuum GLT of Eq.(2.15). As pointed out in Sec.7C, the RG flows in Fig.2 and Fig.25 are very similar. Furthermore, we note that the instanton distributions in Fig.14 show that the most instantons have topological charges $|Q_x|$ less than 3. For the AF Heisenberg model with ring exchange, it was argued¹⁴ that instantons with $|Q_x| = 1,2$ and 3 do not contribute to disordering the gauge dynamics because of a cancellation mechanism due to the Berry phase. Therefore, if there exist the Berry phase term in the action of the present model (2.4), the Coulomb phase is realized on the critical line instead of the confinement phase and the GLT of Eq.(2.15) describes this phase transition.

Acknowlegement

We would like to thank Mr.T.Hiramatsu for discussion.

- ¹ J.K.Jain, Phys.Rev.Lett.63,199(1989).
- 2 I.Ichinose and T.Matsui, Phys.Rev.B68,085322(2003). See also the references cited therein.
- ³ P.W.Anderson, Phys. Rev. Lett. 64, 1839 (1990).
- ⁴ I.Ichinose and T.Matsui, Nucl.Phys.B394,281(1993); Phys.Rev. B51,11860(1995).
- ⁵ I.Ichinose and T.Matsui, and M.Onoda, Phys.Rev.B64, 104516(2001). See also the references cited therein.
- ⁶ See for example, S.Sachdev, "Quantum Phase Transitions", (Cambridge University Press, Cambridge, England, 1999).
- ⁷ T.Senthil, V.Vishwanath, L.Balents, S.Sachdev, and M.P.A.Fisher, Science 303, 1490(2004); T.Senthil, L.Balents, S.Sachdev, V.Vishwanath, and M.P.A.Fisher, Phys.Rev.B70, 14407(2004).
- ⁸ T.Senthil, S.Sachdev, and M.Vojta, comd-mat/0409033.
- I.Ichinose and T.Matsui, Phys.Rev.B45, 9976(1992);
 H.Yamamoto, G.Tatara, I.Ichinose and T.Matsui,
 Phys.Rev.B44, 7654(1991).
- ¹⁰ A.M.Polyakov, Nucl.Phys.B120, 429(1977).
- ¹¹ D.Yoshioka, G.Arakawa, I.Ichinose, and T.Matsui, Phys.Rev.B77, 174407(2004).
- ¹² D.P.Arovas and A.Auerbach, Phys.Rev.B38, 316(1988).
- ¹³ P.Tomczak and J.Richter, J.Phys.A34, L461 (2001), and references cited therein.
- ¹⁴ N.Read and S.Sachdev, Phys.Rev.Lett.62, 1694(1989);

- F.D.M.Haldane, Phys.Rev.Lett.61, 1029(1988).
- ¹⁵ R.P.Feynman, "Statistical Mechanics, A set of Lectures", Chap.8, (W.A.Benjamin,1972).
- ¹⁶ T.A.DeGrand and D.Toussaint, Phys.Rev.D22, 2478 (1980).
- ¹⁷ R.J. Wensley and J.D. Stack, Phys. Rev. Lett. 63, 1764 (1989).
- ¹⁸ M.N.Chernodub, R.Feldmann, E.M.Ilgenfritz, and A.Schiller, Phys.Rev.D70, 074501(2004).
- ¹⁹ K.Kajantie, M.Karjalainen, M.Laine, and J.Peisa, Phys.Rev.B57, 3011(1998).
- ²⁰ H.G.Evertz, K.Jansen, J.Jerák, C.B.Lang, and T.Neuhaus, Nucl.Phys.B285, 590(1987).
- ²¹ G.Arakawa, I.Ichinose, T.Matsui, K.Sakakibara, hep-th/0502013.
- ²² M.N.Chernodub, E.-M.Ilgenfritz and A.Schiller, Phys.Lett.B 555, 206 (2003).
- ²³ H.Kleinert, F.S.Nogueira, and A.Sudbø, Phys.Rev.Lett.88, 232001(2002); Nucl.Phys.B666, 361(2003); F.S.Nogueira and H.Kleinert, cond-mat/0501022; Ki-Seok Kim, cond-mat/0503458.
- ²⁴ O.I.Motrunich and A.Vishwanath, cond-mat/0311222.