Coulomb blockade peak height statistics in the presence of exchange

Gonzalo Usaj and Harold U. Baranger

Department of Physics, Duke University, P.O.Box 90305, Durham North Carolina 27708-0305

(Dated: May 21, 2019)

We study the effect of the exchange interaction on the Coulomb blockade peak height statistics in chaotic quantum dots. Because exchange reduces the level repulsion in the many body spectrum, it strongly affects the fluctuations of the peak conductance at finite temperature. We find that including exchange substantially improves the description of the experimental data. Moreover, it provides further evidence of the presence of high spin states ($S \ge 1$) in such systems.

PACS numbers: 73.23.Hk, 73.40.Gk, 73.63.Kv

Transport properties of quantum dots (QDs) are strongly affected by interactions. A paradigmatic example is the Coulomb blockade (CB) of electron tunneling.^{1,2,3,4,5,6} It occurs at low temperature when the thermal energy is smaller than the charging energy (E_C) required to add an electron to the QD. The conductance is then blockaded being restored only at specific values of the gate voltage V_g of a nearby gate capacitively coupled to the QD. This leads to a series of sharp CB conductance peaks. The statistical properties of these peaks reflect the mesoscopic fluctuations of the (manybody) spectrum and wave-functions of the QD. In particular, they encode information about the non-trivial spin statistics that arises from the presence of exchange, the most important part of the residual interaction.

Both the peak height distribution (PHD) and the peak spacing distribution have been studied in detail (see Ref. 5 for a review), though the latter has received most of the attention. This is mainly due to the fact that early measurements^{7,8} of the PHD were found to be in good agreement with the constant interaction (CI) model, contrary to the case of the peak spacing. In this simple model of CB, the *e-e* interaction is assumed constant (given by E_C) and the fluctuations of the single particle properties described by random matrix theory—appropriate for chaotic (or diffusive) QDs.

A later experiment⁹ showed, however, significant deviations from the CI model. Namely, the peak height fluctuations were found to be smaller than expected in the entire experimental temperature range ($k_{\rm B}T = 0.1 - 2\Delta$, with Δ the single particle mean level spacing). While the origin of this discrepancy at the low T was unclear, the authors attributed the high T behavior to the presence of dephasing. Nevertheless, a recent calculation¹⁰ showed that dephasing by itself cannot account for the observed behavior. It was then proposed¹¹ that the observed reduction of the fluctuations at low T is related to the presence of spin-orbit coupling. Though the result is in good agreement with the low T data (at high T dephasing is expected to account for the difference), the assumed strength of the spin-orbit interaction requires some test-for instance, experimental data in Ref. 12 suggest that in small QDs (as used in Ref. 9) the effect of spin-orbit is rather weak.

So far, however, exchange—the main interaction effect has not been considered¹³ —within the CI model the peak height statistics is related only to the single particle properties of the QD. This contrasts with the case of the peak spacing distribution were residual e-e interactions (ie. those beyond $E_C)$ were shown to be crucial. In particular, the average exchange interaction must be included. 14,15,16,17 This leads to the appearance of non-trivial spin states in the QD $(S \ge 1)$ and enhances the effect of finite temperature. 18,19

In this work we show that exchange also strongly affects the PHD. Furthermore, it accounts for most of the disagreement with the low T data of Ref. 9, *without* including dephasing or spin-orbit coupling. Such agreement is yet another indication of the presence of high spin states in QDs.

A chaotic QD containing a large number of electrons can be described by the following Hamiltonian^{6,16,20}

$$\hat{H} = \sum_{\alpha,\sigma} \varepsilon_{\alpha} \, \hat{n}_{\alpha,\sigma} + E_C \, (\hat{n} - \mathcal{N})^2 - J_S \, \vec{S}^2 \tag{1}$$

where $\{\varepsilon_{\alpha}\}$, the single particle energies, are described by random matrix theory, $\mathcal{N} = C_g V_g / e$ describes the capacitive coupling to the control gate, C_g is the dot-gate capacitance, \vec{S} is the total spin operator, and J_S is the exchange constant. The second and third terms in Eq. (1) describe the QD charging energy and the exchange interaction respectively. We assume elastic transport and broken time-reversal symmetry therefore we use the Gaussian Unitary Ensemble (GUE) unless otherwise stated.

In the regime $\Gamma \ll k_{\rm B}T, \Delta \ll E_C$, where Γ is the total width of a level in the QD, the conductance near the CB peak corresponding to the $N-1 \rightarrow N$ transition is given by^{19,21,22}

$$G(x) = \frac{e^2}{\hbar k_{\rm B}T} \sum_{i,j,\alpha,\sigma} \frac{\Gamma^L_{\alpha} \Gamma^R_{\alpha}}{\Gamma^L_{\alpha} + \Gamma^R_{\alpha}} \left| \langle \Psi^N_j | c^{\dagger}_{\alpha,\sigma} | \Psi^{N-1}_i \rangle \right|^2 \\ \times \frac{F_{\rm eq}(j) F_{\rm eq}(i)}{\left[\sqrt{F_{\rm eq}(j)} + \sqrt{F_{\rm eq}(i)} \right]^2} g_{ji}(x - x^*_{ji})$$
(2)

where $x = 2E_C[\mathcal{N} - (N - \frac{1}{2})]$ and x_{ji}^* is defined below. Here, (i) $\Gamma_{\alpha}^{L(R)}$ is the partial width of the single-particle level α due to tunneling to the left (right) lead, (ii) $\{|\Psi_j^N\rangle\}$ are the eigenstates of the QD with N electrons, (iii) $F_{eq}(j)$ is the canonical probability that the eigenstate j is occupied, and (iv)

$$g_{ji}(x) = \frac{f(y_{ji} - x)f(y_{ji} + x)}{f(y_{ji})^2}$$
(3)

with $f(x) = (1 + \exp[x/k_{\rm B}T])^{-1}$ and $y_{ji} = k_{\rm B}T \ln[F_{\rm eq}(j)/F_{\rm eq}(i)]$. Notice that $g_{ji}(x)$ reaches its

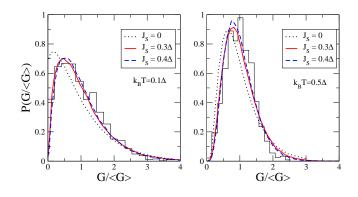


FIG. 1: Coulomb blockade peak height distribution at finite temperature. The theoretical distributions (lines) were obtained by numerically solving Eq. (2) for different values of the exchange constant (J_S) . The histograms correspond to the experimental data in Ref. 9. Notice that a good agreement is only obtained after the addition of exchange.

maximum value at x = 0. Let us denote by $\{E_j\}$ the eigenvalues of \hat{H} without the charging energy term. Then, the contribution of the transition $i \rightarrow j$ to the conductance reaches its maximum when $x = x_{ji}^* \equiv E_j^N - E_i^{N-1} + y_{ji}/2 - E_F$ (note the shift in the peak position due to finite temperature^{18,19}). Since both $F_{\rm eq}$ and the overlap $\left|\langle \Psi_j^N | c_{\alpha,\sigma}^{\dagger} | \Psi_i^{N-1} \rangle\right|^2$ depend on the spin of the two states involved in the transition, it is clear that this maximum is spin-dependent.^{21,23,24}

The eigenstates of the Hamiltonian (1) can be written as $|\Psi_j^N\rangle = |\{n'_{\alpha}\}, S', S'_z, k'\rangle$, with $n'_{\alpha} = n'_{\alpha,\uparrow} + n'_{\alpha,\downarrow}$ the occupation of the α -th single particle state.³⁶ It is easy to show then that²⁵

$$\sum_{\substack{S'_{z},k'\\S_{z},k,\sigma}} \left| \langle \Psi^{N}_{S'_{z},k'} | c^{\dagger}_{\alpha,\sigma} | \Psi^{N-1}_{S_{z},k} \rangle \right|^{2} = \begin{cases} (2S'+1)N_{k} & \text{if } n_{\alpha} = 0\\ (2S+1)N_{k'} & \text{if } n_{\alpha} = 1 \end{cases}$$

$$\tag{4}$$

where n_{α} refers to the state with N-1 particles and $N_k (N_{k'})$ is the degeneracy associated with k (k').³⁷ At very low T, when only the ground state is relevant, we have $F_{\rm eq}(j) \simeq 1/(2S'+1)$, $F_{\rm eq}(i) \simeq 1/(2S+1)$, and $N_{k'} = N_k = 1$, so that the peak conductance is given by

$$G_{\text{peak}} = \lambda_{S',S} \frac{2e^2}{\hbar k_{\text{B}}T} \frac{\Gamma^L_{\alpha} \Gamma^R_{\alpha}}{\Gamma^L_{\alpha} + \Gamma^R_{\alpha}}$$
(5)

with

$$\lambda_{S',S} = \frac{2(S'+S)+3}{4\left(\sqrt{2S'+1}+\sqrt{2S+1}\right)^2}.$$
(6)

Because the probability for the $S \rightarrow S'$ transition to occur depends on both the interaction strength (J_S) and the statistics of the single particle spectrum, it turns out that the PHD depends on the fluctuations of *both* the wave-functions (Γ 's) *and* the many-body spectrum. The exchange interaction here is crucial since in its absence the total spin of the QD takes only

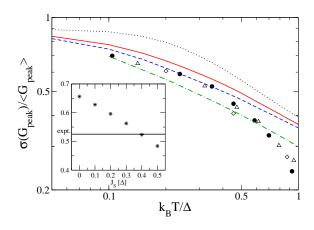


FIG. 2: Ratio of the root mean square to the mean of the conductance peak as a function of temperature. Different curves correspond to different values of exchange $J_S = 0$, 0.3Δ and 0.4Δ (dotted, solid and dashed lines, respectively). Symbols correspond to the data in Ref. 9. Notice the strong reduction of the fluctuation introduced by the exchange interaction at low temperature. The inset shows the decay of $\sigma(G_{\text{peak}})/\langle G_{\text{peak}} \rangle$ as a function of J_S at $k_{\text{B}}T = 0.35\Delta$. At high T the experimental data show a stronger suppression of the fluctuations than predicted in the strong inelastic regime for $J_S =$ 0.4Δ (dot-dashed line).

two values, 0 or $\frac{1}{2}$. In that case $\lambda_{\frac{1}{2},0} = (3-2\sqrt{2})$ is simply a constant which does not affect the peak height statistics.

At finite temperature many transitions contribute to the conductance. We calculate the PHD by finding the maximum of Eq. (2) numerically. According to random matrix theory, we describe the fluctuation of the widths Γ_{α}^{q} with q = L, R by the Porter-Thomas distribution $P(\Gamma_{\alpha}^{q}) = \overline{\Gamma}^{-1} \exp(-\Gamma_{\alpha}^{q}/\overline{\Gamma})$, appropriate for the GUE. We keep states within an energy window of $\max(2\Delta, 6k_{\rm B}T)$ around the ground state.

Figure 1 shows the PHD for $k_{\rm B}T = 0.1\Delta$, 0.5Δ and $J_S = 0$, 0.3Δ , 0.4Δ . The histograms correspond to the experimental data in Ref. 9. At low temperature the agreement is very good for the non-zero values of the exchange constant but clearly not for $J_S = 0$ (CI model). This is indirect evidence for the presence of high spin states in QDs—we should point out though that spin-orbit leads to a similar effect if it is strong enough.¹¹ At higher temperature the presence of exchange improves the fit but not enough to fully account for the observed distribution. Nevertheless, it is clear that exchange substantially modifies the PHD and thus cannot be ignored.

Since an accurate measurement of the full PHD is quite demanding, a detailed comparison with theory is difficult. Instead, it is usually more convenient to look at the first few moments. In Ref. 9, the ratio of the root mean square and the mean value of the conductance peak height, $\sigma(G_{\text{peak}})/\langle G_{\text{peak}} \rangle$, was measured as a function of temperature. It was found to be smaller than the value predicted by the CI model. Figure 2 compares the experimental data with our results for different values of J_S . The inset shows the J_S -dependence at a fixed temperature ($k_{\rm B}T = 0.35\Delta$).

The improvement introduced by the exchange interaction at low temperature is evident. This can be easily understood as

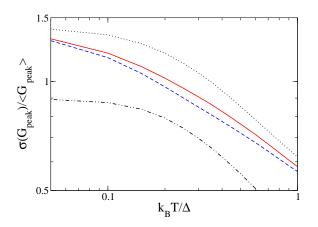


FIG. 3: Same as Figure 2 but for zero magnetic field (GOE). The GUE results for $J_S = 0$ is included for comparison (dot-dot-dash line).

follows: because exchange reduces the level repulsion in the many body spectrum, the number of levels that contribute to the conductance at a given temperature increases and therefore the fluctuations are reduced. This is a very similar mechanism to the one discussed in Ref. 11 where the presence of spin-orbit coupling reduces the level repulsion in the *single particle* spectrum. It is worth mentioning that at very low temperature, Eq. (5) predicts an enhancement of the fluctuations compared to the CI model result, $\sigma(G_{\text{peak}})/\langle G_{\text{peak}} \rangle = \sqrt{\langle \lambda_{S',S}^2 \rangle / \langle \lambda_{S',S} \rangle^2 \times 9/5 - 1} \geq 2/\sqrt{5}$. However, this enhancement is negligible since $\langle \lambda_{S',S}^2 \rangle / \langle \lambda_{S',S} \rangle^2 \simeq 1$ for typical values of the interaction.

Our model shows a significant deviation from the experimental data for $k_{\rm B}T \ge 0.5\Delta$. It is tempting to attribute this to the presence of inelastic processes, which we have not taken into account so far. Notice that after exchange is included, dephasing only needs to account for a (small) fraction of the reduction of the fluctuations. Accounting for an arbitrary inelastic rate requires solving a master equation for the transition probabilities, which is not a simple task.^{21,26} Instead, we calculate the peak conductance in the strong inelastic regime,²⁷ where electrons inside the QD are assumed to be in thermal equilibrium. In practice, this means that instead of calculating the thermal average of $\Gamma^L_{\alpha}\Gamma^R_{\alpha}/(\Gamma^L_{\alpha}+\Gamma^R_{\alpha})$ —see Eq. (2)—, one first calculates the thermal average of the couplings Γ^q and then the ratio, $\langle \Gamma^L \rangle \langle \Gamma^R \rangle / \langle \Gamma^L + \Gamma^R \rangle$. This is expected to be a lower bound for the experimental data. Figure 2 shows that this is not the case. The reason for this is unclear and remains to be understood.

A direct comparison between our results and the experimental data seems to suggest that $J_S \simeq 0.4\Delta$ (see inset in Figure 2). This value of the interaction is bigger than what one would estimate from an RPA calculation of the screened potential for the experimental density ($J_S \simeq 0.3\Delta$).^{6,19} At present it is not clear to us whether corrections beyond RPA are required,^{28,29} or if other effects such as spin-orbit¹¹ need to be included.

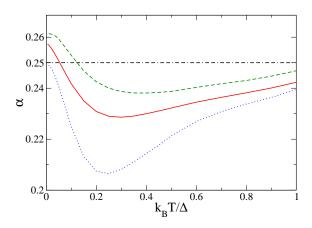


FIG. 4: Relative change in the mean conductance upon breaking time-reversal symmetry (α , see Eq. (4)) as a function of temperature. Different curves correspond to different values of the exchange constant: 0 (dotted), 0.3Δ (solid) and 0.4Δ (dashed). Notice that α is increased by exchange and, in particular, that it is bigger than 0.25 for $T \rightarrow 0$ when $J_S > 0$.

It is interesting, then, to consider a possible way to distinguish between the exchange and spin-orbit coupling scenarios. In the latter case, it was predicted¹¹ that an in-plane magnetic field will restore the level repulsion and increase the fluctuations. The behavior is the opposite in the absence of a perpendicular magnetic field, where the system will evolve (as the in-plane field is increased) from the orthogonal to the unitary ensemble (see Figure 3).¹¹ The same general trend is also valid in the exchange-dominated scenario because a large enough parallel field will always drive the system towards the strong spin orbit regime.³⁰ Therefore, the only difference *a priori* between the two scenarios would be the specific dependence of $\sigma(G_{\text{peak}})/\langle G_{\text{peak}} \rangle$ on the magnitude of the parallel field.

A better way to distinguish between them would be to change the electron density in the QD. On the one hand, an increase of the electron density n_e will slightly decrease J_S and therefore enhances the fluctuations (see Figures 2 and 3). On the other hand, it has been recently shown^{12,31} that increasing the electron density increases the magnitude of the spin orbit coupling and so decreases the conductance fluctuations—according to Ref. 12, we assume that the initial value of the spin-orbit coupling is smaller than the one required to complete the crossover described in Ref. 11. Therefore, the sign of $\partial(\sigma(G_{\text{peak}})/\langle G_{\text{peak}}\rangle)/\partial n_e$ at low T is different for each case, which is a well-defined observable feature.

It is worth pointing out that an independent measurement of J_S —obtained, for instance, by measuring the spin distribution—would be a direct way to rule out or quantify the effect of spin-orbit coupling.

Finally, we study the effect of exchange on the relative change of the mean value of the conductance upon breaking time-reversal symmetry,

$$\alpha = 1 - \frac{\langle G_{\text{peak}} \rangle_{\text{GOE}}}{\langle G_{\text{peak}} \rangle_{\text{GUE}}}.$$
(7)

Very recently, the temperature dependence of this quantity was measured by Folk et al.,³² who used it to estimate the dephasing time (τ_{ϕ}) in weakly coupled QDs.³³ This estimate is based on the deviation of the experimental value of α from the one expected within the CI model in the elastic regime, namely, $\alpha \simeq 0.25$ for both $k_{\rm B}T \ll \Delta$ and $k_{\rm B}T \gg \Delta$.³⁴ For intermediate temperatures α is slightly smaller than 0.25 because of the difference in the spectral fluctuations of the two ensembles.³⁵

Figure 4 illustrates the temperature dependence of α for three different values of J_S . Notice that α increases monotonically with J_S in the full temperature range. That is, exchange enhances α . In particular, the bound $\alpha \leq 0.25$ is not longer valid at low temperature. This can be easily verify using Eq. (5),

$$\alpha \simeq 1 - \frac{3}{4} \frac{\langle \lambda_{S',S} \rangle_{\text{GOE}}}{\langle \lambda_{S',S} \rangle_{\text{GUE}}} > 0.25 \,. \tag{8}$$

This enhancement originates in the difference between the spin distributions in the two ensembles-high spin states are more likely to occur in the GOE. Also note that the effect of

- ¹ H. Grabert and M. Devoret, eds., Single Charge Tunneling: Coulomb Blockade Phenomena in Nanostructures (Plenum, New York, 1992).
- M. A. Kastner, Rev. Mod. Phys. 64, 849 (1992).
- L. L. Sohn, L. P. Kouwenhoven, and G. Schön, eds., Mesoscopic Electron Transport (Kluwer, New York, 1997).
- L. P. Kouwenhoven, C. M. Marcus, P. L. McEuen, S. Tarucha, R. M. Westervelt, and N. S. Wingreen, in Mesoscopic Electron Transport, edited by L. L. Sohn, L. P. Kouwenhoven, and G. Schön (Kluwer, New York, 1997), pp. 105-214.
- Y. Alhassid, Rev. Mod. Phys. 72, 895 (2000).
- 6 I. L. Aleiner, P. W. Brouwer, and L. I. Glazman, Phys. Rep. 358, 309 (2002).
- A. M. Chang, H. U. Baranger, L. N. Pfeiffer, K. W. West, and T. Y. Chang, Phys. Rev. Lett. 76, 1695 (1996).
- J. A. Folk, S. R. Patel, S. F. Godijn, A. G. Huibers, S. M. Cronenwett, and C. M. Marcus, Phys. Rev. Lett. 76, 1699 (1996).
- 9 S. R. Patel, D. R. Stewart, C. M. Marcus, M. Gökçedağ, Y. Alhassid, A. D. Stone, C. I. Duruöz, and J. S. Harris, Phys. Rev. Lett. 81, 5900 (1998).
- ¹⁰ T. Rupp, Y. Alhassid, and S. Malhotra, Phys. Rev. B 65, 193304 (2002).
- ¹¹ K. Held, E. Eisenberg, and B. L. Altshuler (2002), condmat/0208177.
- ¹² D. M. Zumbuhl, J. B. Miller, C. M. Marcus, K. Campman, and A. C. Gossard (2002), cond-mat/0208436.
- ¹³ Y. Alhassid and A. Wobst, Phys. Rev. B 65, 041304 (2002), considered the effects of interaction within a random interaction matrix model, but neither the effect of exchange nor finite temperature were discussed.
- ¹⁴ P. W. Brouwer, Y. Oreg, and B. I. Halperin, Phys. Rev. B 60, R13977 (1999).
- ¹⁵ H. U. Baranger, D. Ullmo, and L. I. Glazman, Phys. Rev. B 61, R2425 (2000).
- 16 I. L. Kurland, I. L. Aleiner, and B. L. Altshuler, Phys. Rev. B 62, 14886 (2000).

the spectral fluctuations³⁵ is substantially reduced. As a result, α remains closer to 0.25 than in the CI model. Unfortunately, because of large statistical errors in the experimental data,³² this difference could not be discerned.

Since inelastic processes reduce α ,^{26,27} the bigger the difference between the elastic result and the measured value of α the shorter τ_{ϕ} . Then, it is clear that neglecting exchange overestimates τ_{ϕ} . Though we do not expect the difference to be large, it could be relevant when deciding whether or not there is a saturation of τ_{ϕ} . Therefore, future experiments aimed to measure such a time should take exchange into account.

In summary, we have studied the effect of the exchange interaction on the peak height distribution. We found that it strongly affects the distribution at finite temperature. Our results indicate that the experimental data present signatures of high spin states and suggest that $J_S \gtrsim 0.3\Delta$ for the dots of Ref. 9.

We appreciate helpful discussions with K. Held, E. Eisenberg, P. Brouwer and B. L. Altshuler. GU acknowledges partial support from CONICET (Argentina). This work was supported in part by the NSF (DMR-0103003).

- ¹⁷ D. Ullmo and H. U. Baranger, Phys. Rev. B **64**, 245324 (2001).
- G. Usaj and H. U. Baranger, Phys. Rev. B 64, 201319(R) (2001). 19
- G. Usaj and H. U. Baranger, Phys. Rev. B 66, 155333 (2002).
- ²⁰ I. L. Aleiner and L. I. Glazman, Phys. Rev. B 57, 9608 (1998).
- ²¹ C. W. J. Beenakker, Phys. Rev. B 44, 1646 (1991).
- 22 Y. Meir and N. S. Wingreen, Phys. Rev. Lett. 68, 2512 (1992).
- 23 L. I. Glazman and K. A. Matveev, Pis'ma Zh. Éksp. Teor. Fiz. 48, 403 (1988), [JETP Lett. 48, 445 (1988)].
- 24 H. Akera, Phys. Rev. B 59, 9802 (1999).
- 25 R. Pauncz, Spin Eigenfunctions: Construction and Use (Plenum Press, New York, 1979).
- 26 E. Eisenberg, K. Held, and B. L. Altshuler, Phys. Rev. Lett. 88, 136801 (2002).
- 27 C. W. J. Beenakker, H. Schomerus, and P. G. Silvestrov, Phys. Rev. B 64, 033307 (2001).
- 28 H. Jiang, H. U. Baranger, and W. Yang (2002), condmat/0208146.
- 29 Y. Oreg, P. W. Brower, X. Waintal, and B. I. Halperin (2001), and references therein, cond-mat/0109541.
- J. A. Folk, S. R. Patel, K. M. Birnbaum, C. M. Marcus, C. I. Duruöz, and J. S. Harris, Phys. Rev. Lett. 86, 2102 (2001).
- ³¹ J. B. Miller, D. M. Zumbuhl, C. M. Marcus, Y. B. Lyanda-Gellera, D. Goldhaber-Gordon, K. Campman, and A. C. Gossard (2002), cond-mat/0206375.
- ³² J. A. Folk, C. M. Marcus, and J. S. Harris, Phys. Rev. Lett. 87, 206802 (2001).
- ³³ B. L. Altshuler, Y. Gefen, A. Kamenev, and L. S. Levitov, Phys. Rev. Lett. 78, 2803 (1997).
- ³⁴ Y. Alhassid, Phys. Rev. B **58**, 13383 (1998).
- ³⁵ K. Held, E. Eisenberg, and B. L. Altshuler, Phys. Rev. B 66, 033308 (2002).
- ³⁶ An extra quantum number k' is required when the number of singly occupied levels is bigger than 2 (see Ref. 25).
- ³⁷ If N_s is the number of singly occupied levels, then $N_k =$ $\binom{N_S}{\frac{1}{2}N_S - S} - \binom{N_S}{\frac{1}{2}N_S - S - 1}.$