G row th A logrithm s for Lattice H eteropolym ers at Low Tem peratures

H siao-P ing H su, V ishal M ehra, W alter N adler, and P eter G rassberger

John-von-Neum ann Institute for Computing, Forschungszentrum Julich, D-52425 Julich, Germany

(D ated: 0 ctober 16, 2019)

Two improved versions of the pruned-enriched-R osenbluth method (PERM) are proposed and tested on simple models of lattice heteropolymers. Both are found to outperform not only the previous version of PERM, but also all other stochastic algorithms which have been employed on this problem, except for the core directed chain growth method (CG) of Beutler & D ill. In nearly all test cases they are faster in nding low-energy states, and in many cases they found new lowest energy states missed in previous papers. The CG method is superior to our method in some cases, but less e cient in others. On the other hand, the CG method uses heavily heuristics based on presumptions about the hydrophobic core and does not give therm odynamic properties, while the present method is a fully blind general purpose algorithm giving correct Boltzm ann-G ibbs weights, and can be applied in principle to any stochastic sampling problem.

I. IN TRODUCTION

Lattice polymers have been studied intensively to understand phenomena like the globule-coil transition of polymers, protein folding, etc. Protein folding (or, more precisely, protein fold prediction), one of the central problems of computational biology, refers to the determ ination of the ground state of protein molecules { which grosso modo is also its native state { from their am ino acid sequence. Due to rapid advances in DNA analysis the number of known sequences has increased enorm ously, but progress in understanding their 3-dimensional structure and their functions has lagged behind owing to the di culty of solving the folding problem.

Sim plifying the description of a protein by replacing each am ino acid by a sim ple point particle on a site of a regular lattice im plies of course a great reduction of com – plexity, and one might wonder how m uch one can learn by this for real proteins. But even if this sim pli cation is too strong, searching for lowest energy states of such m odels represents a paradigm atic exam ple of com binatorial optim ization. This will indeed be our m ain m otivation: Finding algorithm sthat explore e ciently the low-energy states of a com plicated energy landscape with m any local m inim a. In addition to nding the ground state we want these algorithms also to sam ple excited states correctly, so that they provide a com plete therm odynam ic description { though we shall restrict ourselves in this paper to presenting results on ground states only.

A popular model used in these studies is the so-called HP model [1, 2] where only two types of monomers, H (hydrophobic) and P (polar) ones, are considered. Hydrophobic monomers tend to avoid water which they can only by mutually attracting them selves. The polymer is modeled as a self-avoiding chain on a regular (square or simple cubic) lattice with repulsive or attractive interactions between neighboring non-bonded monomers. A lineagh also other interaction parameters have been used in the literature, almost all examples treated in this paper use energies $_{\rm HH} = 1$; $_{\rm HP} = _{\rm PP} = 0$. The only other model studied here has also two types of m onom ers, for simplicity also called H and P (although they have identical hydrophobicities), but with $_{\rm H\,H}$ = $_{\rm P\,P}$ = 1; $_{\rm H\,P}$ = 0 [3]. Chain lengths considered in the literature typically are between N = 30 and N = 100. Shorter chains do not present any problem, longer ones are too di cult.

A wide variety of computational strategies have been employed to simulate and analyze these models, including conventional (M etropolis) M onte C arlo schemes with various types of moves [4, 5, 6], chain grow thalgorithms without [3] and with re-sampling [7, 8] (see also [9]), genetic algorithms [11, 12], parallel tempering [13], and generalizations thereof [14, 15], an evolutionary M onte C arlo' algorithm [10], and others [16]. In addition, Yue and D ill [17, 18] also devised an exact branch-and-bound algorithm speci c for HP sequences on cubic lattices which gives all low energy states by exact enumeration, and typically works for N \leq 70 80. If the chain is too long, it does not give wrong output but no output at all.

It is the purpose of the present letter to present two new variants of the Pruned-Enriched Rosenbluth M ethod (PERM) [19] and to apply them to lattice proteins. PERM is a biased chain grow th algorithm with re-sampling (\population control") with depth- rst im plem entation. It has a certain resemblance to genetic algorithm s, except that the latter are usually im plem ented breadth- rst and do not allow to obtain correct G ibbs-Boltzm ann statistics.

The original version of PERM was used for lattice protein folding in [7, 8] and did extrem ely well. W ith one exception, it could nd all known lowest energy con gurations for all sequences tested in [7, 8], and found a number of new lowest energy states. The one case where it could not nd the ground state in an unbiased and blind search was a 64-m er designed in [11] (see Fig. 1), but this is not surprising: Any chain grow th algorithm should have problem s in nding this con guration, since it has to grow a long arc which at rst seem s very unnatural and which is stabilized only m uch later. Indeed, at that tim e no other M onte C arlo m ethod had been able to

nd this state either. But a very e cient algorithm, the C ore-directed G rowth m ethod (CG) [9] was overlooked in

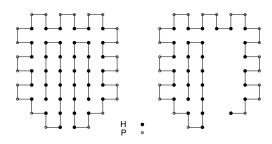


FIG.1: Left side: ground state con guration of a N = 64 chain in 2D from [11]. Other states with the same energy di er in the detailed folding of the tails in the interior, but have identical outer shapes. Right side: when about 3/4 of the chain is grown, one has to pass through a very unstable con guration which is stabilized only later, when the core is nished.

[7, 8]. Thus PERM was not tested on the most di cult example known at that time, a 88-mer forming a = barrelwhose ground state energy was known exactly. In the meantime, also two other improved M onte C arb algorithm swere published [13, 14]. All this motivated us to take up the problem again.

II. THE ALGORITHM

PERM is built on the old idea of Rosenbluth and Rosenbluth (RR) [23] to use a biased growth algorithm for polymers, where the bias is corrected by means of giving a weight to each sample con guration. W hile the chain growsby adding monomers, this weight (which also includes the Boltzm ann weight if the system is therm al) will uctuate. PERM suppresses these uctuations by pruning con gurations with too low weight, and by \enriching" the sample with copies of high-weight con gurations [19]. These copies are made while the chain is growing, and continue to grow independently of each other. PERM has been applied successfully to a wide class of problem s, including e.g. the transition in hom opolym ers [19], trapping of random walkers on absorbing lattices [24], and stretching collapsed polymers in a poor solvent [25]. It can be viewed as a special realization of a \go with the winners" strategy [20] which indeed dates back to the beginning of the M onte Carlo simulation era, when it was called \Russian roulette and splitting" [21]. Am ong statisticians, this approach is also known as sequential in portance sam pling (SIS) with resam pling [22].

Pruning and enrichment were done in [7, 8, 19] by choosing thresholds $W_n^{<}$ and $W_n^{>}$ depending on the estimate of the partition sum s of n-m onom er chains. These

thresholds are continuously updated as the simulation progresses. If the current weight W_n of an n-m onom er chain is less than W_n[<], a random num ber r is chosen uniform ly in [0;1]. If r < 1=2, the chain is discarded, otherwise it is kept and its weight is doubled. Thus low weight chains are pruned with probability 1/2. M any alternatives to this simple choice are discussed in [22], but we found that m ore sophisticated strategies had little in unence on the e ciency, and thus we kept the above in the present work. The determ ination of W_n[<] and W_n[>] will be discussed later. In principle we could use the same as in [7, 8], but we simplify edit is since the new variants are more robust, and some of the tricks employed in [7, 8] are not needed.

On the contrary, we found that di erent strategies in biasing and, most of all, in enrichment had a big e ect, and it is here the present variants di er from those in [7, 8]. There, high-weight con gurations were simply cloned (with the number of clones determined from the ratio of the actual weight to $W_n^{>}$), and the weight was uniform ly shared between the clones. For relatively high tem peratures this is very e cient [19], since each clone has som any possibilities to continue that di erent clones very quickly become independent from each other. This is no longer the case for very low tem peratures. There we found that clones often evolved in the same direction, since one continuation has a much higher Boltzm ann weight than all others. Thus, cloning is no longer e cient in creating con gurational diversity, which was the main reason why it was introduced.

The main modi cation made in the present paper is thus that we no longer make identical clones. Rather, when we have a con guration with n 1 m onom ers, we

rst estim ate a predicted weight W_n^{pred} for the next step, and we count the num ber k_{free} of free sites where the nth monom er can be placed. If $W_n^{pred} > W_n^{>}$ and $k_{free} >$ 1, we choose 2 k k_{free} di erent sites among the free ones and continue with k con gurations which are forced to be di erent. Thus we avoid the loss of diversity which limited the success of old PERM .We tried several strategies for selecting k which all gave similar results. Typically, we used $k = m \inf k_{free}; dW_n^{pred} = W_n^{>} eg.$

W hen selecting a k-tuple $A = f_1; \ldots kg$ of mutually di erent continuations j with probability p_A , the corresponding weights $W_{n; 1} \ldots; W_{n; k}$ are (see Appendix)

$$W_{n;j} = \frac{W_{n-1}q_{j}k_{\text{free}}}{k_{k}^{k_{\text{free}}}p_{A}} : \qquad (1)$$

Here, the importance

$$q_{i} = \exp\left(E_{n;i}\right) \tag{2}$$

of choice j is the Boltzm ann-G ibbs factor associated with the energy E_n ; j of the new ly placed monom er in the potential created by all previous monom ers, and the term s in the denom inator of Eq. (1) arise from correcting bias and norm alization.

For the choice of continuations among the $k_{\rm free}$ candidates, we used two di erent strategies:

(1) In the rst, called nPERM ss for \new PERM with simple sampling", we chose them random ly and uniform ly, with the only restriction that they are mutually di erent. A coordingly, $W_n^{pred} = W_{n-1} k_{free}$ [26], and

$$W_{n}$$
; = $W_{n-1}q_{k_{\text{free}}} = k$: (3)

This has the advantage of sim plicity, but it m ight at st appear to be ine cient. A priori, we would expect that some bias in favour of continuations with high Boltzm ann weights or against continuations which run into dead ends m ight be necessary for e ciency.

(2) In the second, called nPERM is for \new PERM with importance sampling", we did just that. For each possible placement 2 [l;k free] of the n-th monomerwe calculated its energy E_n ; and its number $k_{\rm free}^{()}$ of free neighbours, and used modil ed importances de ned by

$$q = (k_{\text{free}}^{()} + 1 = 2) \exp(E_n;)$$
 (4)

to choose among them. The predicted weight is now $W_n^{pred} = W_{n-1}$ q. The replacement of q by q is made since we anticipate that continuations with less free neighbours will contribute less on the long run than continuations with m ore free neighbours. This is similar to \M arkovian anticipation" [27] within the fram ework of old PERM, where a bias di erent from the short-sighted optim alim portance sam pling was found to be preferable.

The actual choice was made such that, for a given k (remember that k was already xed by the ratio $W_n^{pred}=W_n^{>}$), the variance of the weights W_n is minimal. For $k_p = 1$ this is standard importance sampling, $p = q = _0 q_0$, and the variance of W_n for xed W_{n-1} would be zero if we had not replaced q by q: $W_{n;} = W_{n-1}q = p = W_{n-1}q = q_0 \circ q_0$. For k > 1, the probability to select a tuple $A = f_{-1}$;::: kg is found to be

$$p_{A} = \frac{p - p^{2A} \tilde{q}}{p_{A^{0}} p_{2A^{0}} \tilde{q}^{0}} :$$
 (5)

The corresponding weights are determ ined according to Eq.(1). The variance of the weight increase W_{n} ; = W_{n-1} , sum m ed over all k continuations within the tuple, would again be zero if q were not replaced by q.

nPERM is is more time consuming than nPERM ss, but it should also be more cient. While Eq. (5) with q replaced by q would be optimal if the chain growth were a Markov process, it is not guaranteed to be so in the actual (non-Markovian) situation. We tried some alternatives for p_A , but none gave a clear in provement.

A noteworthy feature of both nPERM ss and nPERM is is that they cross over to complete enumeration when W $_n^{<}$ and W $_n^{>}$ tend to zero. In this lim it, all possible branches are followed and none is pruned as long as its weight is not strictly zero. In contrast to this, old PERM would have made exponentially many copies of the same con-

guration. This suggests already that we can be more lenient in choosing W $_n^<$ and W $_n^>$. For the $\;$ rst con guration hitting length n we used W $_n^<$ = 0 and W $_n^>$ = 1,

ie. we neither pruned nor branched. For the following con gurations we used $W_n^> = C Z_n = Z_0 (c_n = c_0)^2$ and $W_n^{<} = 0.2 W_n^{>}$. Here, c_n is the total num ber of con gurations of length n already created during the run, Z_n is the partition sum estim ated from these con gurations, and C is some positive number 1. The following results were all obtained with C = 1, though substantial speed-ups (up to a factor 2) could be obtained by choosing C much sm aller, typically as sm allas 10 15 to 10 24 . The latter is easily understandable: with such sm all C , the algorithm perform sessentially exact enum eration for short chains, giving thus maxim aldiversity, and becomes stochastic only later when following all possible con gurations would become unfeasible. We do not quote the optim al results since they are obtained only for narrow ranges of C which depend on the speci c am ino acid sequence, and nding them in each case would require an extensive search.

Since both nPERM ss and nPERM is turned out to be much more e cient and robust than old PERM, we did not use special tricks employed in [7] like growing chains from the middle rather than one of the ends, or forbidding contacts between polar monom ers.

In the following, when we quote numbers of ground state hits or CPU times between such hits, these are always independent hits. In PERM we work at a xed tem - perature (no annealing), and successive \tours" [19] are independent except for the thresholds $W_n^{<,>}$ which use partially the same partition sum estimates. The actual numbers of (dependent) hits are much larger.

For both versions, results are less sensitive to the precise choice of tem perature than they were for old PERM . As a rule, optim al results were obtained at som ewhat lower tem peratures, but in general all tem peratures in the range 0.25 < T < 0.35 gave good results for ground state search.

III. RESULTS

(a) We not tested the ten 48-m ends from [4]. As with old PERM, we could reach lowest energy states for all of them, but within much shorter CPU times. As seen from Table I, nPERM is did slightly better than nPERM ss, and both were about one order of magnitude faster than old PERM. For all 10 chains we used the same tem – perature, $\exp(1=T) = 18$, although we could have optimized CPU times by using di erent tem peratures for each chain. In the following we quote in general only results for nPERM is, but results for nPERM ss were nearly as good.

The CPU times for nPERM is in Table I are typically one order of magnitude smaller than those in [9], except for sequence # 9 whose lowest energy was not hit in [9]. Since in [9] a SPARC 1 machine was used which is slower by a factor 10 than the 167 MHz Sun ULTRA I used here, this means that our algorithms have comparable speeds.

TABLE I: Perform ances for the 3-d binary (HP-) sequences from [4].

sequence	Emin ^a	PERM ^b	nPERM ss ^c	nPERM is ^d
nr.				
1	32	6.9	0.66	0.63
2	34	40.5	4.79	3.89
3	34	100.2	3.94	1.99
4	33	284.0	19.51	13.45
5	32	74.7	6.88	5.08
6	32	59.2	9.48	6.60
7	32	144.7	7.65	5.37
8	31	26.6	2.92	2.17
9	34	1420.0	378.64	41.41
10	33	18.3	0.89	0.47

^aG round state energies [4].

^bCPU times (m inutes) per independent ground state hit, on 167 MHz Sun ULTRA Iwork station; from Ref. [8]

^cCPU times, same machine

^dCPU times, same machine

(b) Next we studied the two 2-d HP-sequences of length N = 100 of R ef. [5]. They were originally thought to have ground states thing into a 10 10 square with energies -44 and -46 [5], but in [8] con gurations thing into this square were found with low erenergies, and m oreover it was found that the con gurations with low est energies (E = 47 resp. E = 49) did not t into this square. In the present work we studied only con gurations of the latter type.

For the second of these sequences, new lowest energy con gurations with E = 50 were found later in [14], within 50 h CPU time on a 500 M Hz DEC 21164A.We now hit this energy 7 times, with an average CPU time of 5.8 h on a 667 M Hz DEC 21264 between any two hits.

For the rst sequence of Ref. [5] we now hit several hundred times states with E = 48, with ca. 2.6 m in CPU time between successive hits. One of these con gurations is shown in Fig. 2.

(c) Several 2-d HP-sequences were introduced in [11], where the authors tried to fold them using a genetic algorithm. Except for the shortest chains they were not successful, but putative ground states for all of them were found in [8, 13, 14]. But for the longest of these chains (with N = 64, see Fig. 1), the ground state energy $E_{m in} = 42$ was found in [8] only by m eans of special tricks which am ount to non-blind search. W ith blind search, the lowest energy reached by PERM was -39. We should stress that PERM as used in [8] was blind for all cases except this 64-m er, in contrast to wrong statem ents m ade in [10].

W e now found putative ground states for all chains of [11] with blind search. For the 64-m er the average CPU tim e per hit was ca. 30h on the DEC 21264, which seem s to be roughly comparable to the CPU times needed in [13, 14], but considerably slower than [9]. A swe already

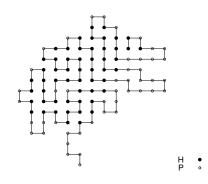


FIG.2: Typical con guration with E = 48 of the rst sequence of Ref. [5].

said in the introduction, this sequence is particularly difcult for any grow th algorithm , and the fact that we now

found it easily is particularly noteworthy.

On the other hand, nPERM is was much faster than [9] for the sequence with N = 60 of [11]. It needed 10 seconds on the DEC 21264 to hit $E_{min} = 36$, and 0:1 second to hit E = 35. In contrast, E = 36 was never hit in [9], while it took 97 m inutes to hit E = 35.

(d) A 85-m er 2-d HP sequence was given in [28], where it was claim ed to have $E_{m in} = 52$. U sing a genetic algorithm, the authors could nd only conform ations with E = 47. In R ef. [10], using a new ly developed evolutionary M onte C arb (EM C) m ethod, the authors found the putative ground state when assuming large parts of its known structure as constraints. This amounts of course to non-blind search. W ithout these constraints, the putative ground state was not hit in [10] either, although the authors claim ed their algorithm to be more e cient than all previous ones.

Both with nPERM ss and with nPERM is we easily found states with E = 52, but we also found m any conform ations with E = 53. For nPERM is at exp (1=T) = 90 it took ca. 10 m in CPU time between successive hits on the Sun ULTRA 1. One of those conform ations is shown in Fig. 3.

(e) As two easy cases we studied the two longest sequences from [12], since we can compare there with CPU tim es given in [12] for three versions of a supposedly very e cient genetic algorithm. These 2-d HP sequences with lengths N = 33 and 48 have ground state energies -14 and -23, respectively. In [12], the most e cient version 45m in CPU (on an unspecied maneeded on average chine) to reach a ground state of the 33-m er. For the 48-m er only energy -22 could be reached, within 2:5h per hit. Using exp (1=T) = 40, it took the Sun ULTRA 1 just 0.4 sec to hit one ground state of the 33-m er, 7 sec to hit E = 22 for the 48-m er, and 16 m in to hit a ground state of the 48-m er. Thus the present algorithm is roughly 1000 times faster than that of [12].

(f) Four 3D HP sequences with N = 58, 103, 124, and

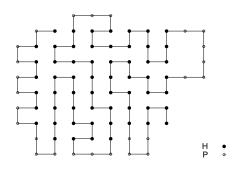


FIG.3: New putative ground state con guration with E = 53 of the 2-d N = 85 chain taken from [10, 28].

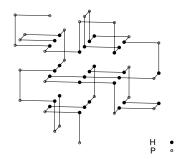


FIG. 4: Con guration with E = 44 of the N = 58 HP sequence modeling protein BPTI from Ref. [16, 29].

136 were proposed in [29, 30] as models for actual proteins or protein fragments. Low energy states for these sequences were searched in [16] using a new ly developed and supposedly very e cient algorithm. The energies reached in [16] were E = 42, 49, 58 and 65, respectively. W ith nPERM is, we now found low erenergy states after only few m inutes CPU time, for all four chains. For the longer ones, the true ground state energies are indeed much low er than those found in [16], see Table II. E xam ples of the putative ground state con gurations are shown in Figs. 4 to Fig. 7.

N ote the very low temperatures needed to fold the very longest chains in an optimal time. If we would be interested in excited states, higher temperatures would be better. For instance, to nd E = 66 for the 136-mer (which is one unit below the lowest energy reached in [16]), it took just 2.7 seconds/hit on the DEC 21264 when using exp(1=T) = 40.

(g) Several 3-d HP sequences were studied in [18], where also their exact ground state energies were calculated using the constrained hydrophobic core construction' (CHCC) which is essentially an exact enum eration

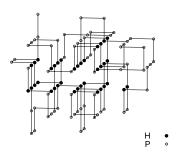


FIG.5: Con guration with E = 54 of the N = 103 HP sequence modeling cytochrom e c from Ref. [16, 30].

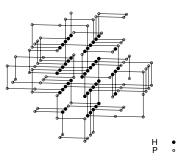


FIG. 6: Con guration with E = 71 of the N = 124 HP sequence modeling ribonuclease A from Ref. [16, 30].

m ethod tailored speci cally to HP sequences on the cubic lattice. A coording to [18], CHCC can be used to nd all exact ground state con gurations for chains of length N 70 to 88, depending on their degeneracies.

The longest chains given explicitly in [18] together with their native con gurations are a four helix bundle with N = 64 and $E_{m in} = 56$, and a chain with N = 67 folding into a con guration resembling an = barrel with $E_{m in} = 56$, too. B oth have low degeneracy.

TABLE II: Perform ance for the 3-d HP sequences from [30]

N	E _{m in} a	E _{m in} b	exp (1=T)	CPU time ^c
58	-42	-44	30	0.19
103	-49	-54	60	3.12
124	-58	-71	90	12.3
136	-65	-80	120	110.

^aLowest energies found in Ref. [16]

^bP resent work, using nPERM is

 $^{\rm C}{\rm CPU}$ tim es (hours) per independent low est state hit, on 667 M H z DEC ALPHA 21264

TABLE III: New ly found lowest energy states for binary sequences with interactions ~= $(H_{H}; H_{P}; P_{P})$.

N	d	~	Sequence	new E _{min}	R ef.
100	2	-(1,0,0)	Р ₆ НРН ₂ Р ₅ Н ₃ РН ₅ РН ₂ Р ₂ (Р ₂ Н ₂) ₂ РН ₅ РН ₁₀ РН ₂ РН ₇ Р ₁₁ Н ₇ Р ₂ НРН ₃ Р ₆ НРН ₂	-47	[7]
				-48	
85	2	-(1,0,0)	$\mathrm{H}_{4}\mathrm{P}_{4}\mathrm{H}_{12}\mathrm{P}_{6}\mathrm{H}_{12}\mathrm{P}_{3}\mathrm{H}_{12}\mathrm{P}_{3}\mathrm{H}_{12}\mathrm{P}_{3}\mathrm{H}_{2}\mathrm{P}_{2}\mathrm{H}_{2}\mathrm{P}_{2}\mathrm{H}_{2}\mathrm{P}_{2}\mathrm{H}_{2}\mathrm{P}_{2}\mathrm{H}_{1}\mathrm{P}_{1}\mathrm{H}$	-52	[10]
				-53	
58	3	-(1,0,0)	РНРН ₃ РН ₃ Р ₂ Н ₂ РНРН ₂ РН ₃ РНРНРН ₂ Р ₂ Н ₃ Р ₂ НРНР ₄ НР ₂ НР ₂ Н ₂ Р ₂ НР ₂ НР ₂ Н	-42	[16]
				-44	
103	3	-(1,0,0)	P ₂ H ₂ P ₅ H ₂ P ₂ H ₂ PH P ₂ H P ₇ H P ₃ H ₂ PH P ₂ P ₆ H P ₂ H PH P ₂ H P ₅ H ₃ P ₄ H ₂ PH P ₅ H ₂ P ₅ H ₂ P ₄	-49	[16]
			H ₄ PHP ₈ H ₅ P ₂ HP ₂	-54	
124	3	-(1,0,0)	P ₃ H ₃ PH P ₄ H P ₅ H ₂ P ₄ H ₂ P ₂ H ₂ P ₄ H P ₄ H P ₂ H P ₂ H ₂ P ₃ H ₂ PH PH ₃ P ₄ H ₃ P ₆ H ₂ P ₂ H P ₂	-58	[16]
			H P H P ₂ H P ₇ H P ₂ H ₃ P ₄ H P ₃ H ₅ P ₄ H ₂ P H P H P H P H	-71	
136	3	-(1,0,0)	H P ₅ H P ₄ H P H ₂ P H ₂ P H P H ₃ P ₄ H P H P H P H ₄ P ₁₁ H P ₂ H P ₃ H P H ₂ P ₃ H ₂ P ₂ H P ₂ H P H P H P H P ₈ H	-65	[16]
			$P_{3}H_{6}P_{3}H_{2}P_{2}H_{3}P_{3}H_{2}PH_{5}P_{9}HP_{4}HPHP_{4}$	-80	

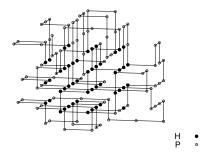


FIG. 7: C on guration with E = 80 of the N = 136 HP sequence modeling a staphylococcal nuclease fragment, from Ref. [16, 30].

Finding ground states for the 64-m er was no problem for nPERM is. For exp(1=T) = 50, the DEC ALPHA 21264 machine needed on average 26.8 m in CPU time to hit one of them. Things are a bit more interesting for the 67-m er. One of its ground states is shown in Fig. 8. A ssume we want to let this grow, starting from the sheet end (monom er # 67). Then we see that we always can form in mediately stabilizing H-H bonds, and that we would be never seriously misled if we would place monom ers greedily, at positions where they have low energies. Indeed, starting from this end we had no problem s with nPERM is: It took on average 67 m in to hit a native state on the DEC ALPHA 21264.

On the other hand, when starting with monomer # 1, we were unsuccessful and the lowest energy reached was E = 53, even after much longer CPU times. This is easily understood from Fig.8: starting from this end we have to go repeatedly into directions which seem very unnatural at rst sight, and which get stabilized much

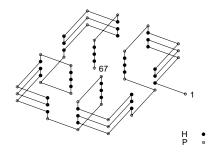


FIG.8: G round state con guration (E = 56) of the N = 67HP sequence given in [18]. It forms a structure resembling an = barrel. W hen starting at monom er # 67 (sheet end), nPERM is could nd it easily, but not when starting from monom er # 1.

later.

Notice that the di erence between the two growth directions is not that there is a folding nucleus when starting from # 67, and no folding nucleus when starting from # 1. A fler the rst quarter is built up, both give the sam e = pair. Building this rst quarter is no problem even when starting from # 1, at least when we use C 1 (in which case it is built essentially by complete enum eration). Thus the existence of a nucleus in the traditional sense is not su cient. Instead it is crucial that further growth from this nucleus does not lead into false m inim a of the energy landscape.

(h) Next we studied the two-species $80\text{-m} \text{ er w ith in-teractions (-1,0,-1) that was introduced in [3]. It was constructed in [3] such as to fold into a four helix bundle with E = 95, but two con gurations with E = 98 were found in [7] which essentially are sheet dom inated.$

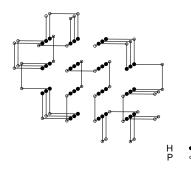


FIG.9: G round state con guration (E = 72) of the N = 88 HP sequence given in [9]. It also form s a structure resembling an = barrel, with the core (the 4 strings) built from the central part of the chain. W ithout this core being already present, folding from neither end is easy.

These con gurations were hit on average once every 80 hours on a 167 M H z Sun ULTRA 1. Later they were also found in [15], with similar CPU time as far as we can tell. With nPERM is we needed only 5.3 hours / hit, on the same Sun ULTRA 1 (and for $8 \exp(1=T)$ 12).

(i) Finally we also studied the 3-d HP sequence of length 88 given in [9]. As shown there, it folds into an irregular = -barrel with E $_{m in}$ = 72. This is the only chain whose ground state we could not nd by our method, instead we only reached E =69. This is in contrast to the CG method which could nd the lowest energy easily [9]. The di culties of PERM with this sequence are easily understood by looking at one of the ground states, see Fig. 9. The nucleus of the hydrophobic core is formed by amino acids # 36-53. Before its form ation, a grow th algorithm starting at either end has to form very unstable and seem ingly unnatural structures which are stabilized only by this nucleus, a situation similar to that in Fig. 1. In order to fold also this chain, we would have either to start from the middle of the chain (as done in [8] for som e sequences) or use som e other heuristics which help form ation of the hydrophobic core. Since we wanted our algorithm to be as general and \blind" as possible, we did not incorporate such tricks. The CG method, in contrast, is based on constructing an estim ate of the hydrophobic core and the hydrophilic shell, and letting the chain grow to llboth in an optim al way, using a heuristic cost function.

Before leaving this section we should say that for all chains studied in this paper we found also states with $E = E_{m in} + 1; E_{m in} + 2; \ldots$ Thus none of the sequences showed an energy gap above the (putative or exact) ground state. If such a gap is indeed typical for good folders, then none of the above sequences should be considered as good folders.

A list containing all sequences for which we found new

low est energy con gurations is given in Table III.

IV. D ISCUSSION

In the present paper we presented two new versions of PERM which is a depth- rst in plem entation of the go-with-the-winners' strategy (or sequential in portance sam pling with re-sam pling). The main in provement is that we now do not make identical clones of high weight (partial) con gurations, but we branch such that each continuation is forced to be di erent. We do not expect this to have much in uence for systems at high tem peratures, but as we showed, it leads to substantial in provement at very low tem peratures. The two versions di er in using sim ple sam pling (nPERM ss) resp. im portance sam pling (nPERM is) when choosing am ong possible branches.

A lthough the m ethod could be used for a m uch w ider range of applications (see [31] for applications of PERM), we applied it here only to lattice heteropolym ersw ith two types of m onom ers. These represent toy m odels of proteins, and we hope that our results will also foster applications to m ore realistic protein m odels. We showed only results for low est energy con gurations, but we should stress that PERM and its new variants are not only optim ization algorithms. They also give information on the full therm odynam ic behaviour. We skipped this here since nding ground states is the m ost di cult problem in general, and sam pling excited states is easy com pared to it.

C om paring our results to previous work, we see that we found the known lowest energy states in all cases but one. M oreover, whenever we could com pare with previous CPU times, the comparison was favourable for our new algorithms, except for the CG method of Beutler and D ill [9]. But we should stress that the latter is very speci c to HP chains, uses strong heuristics regarding the form ation of a hydrophobic core, and does not give correct Boltzm ann weights for excited states. All that is not true for ourm ethod. In generalnPERM is did slightly better than nPERM ss, although the di erence was much less than a priori expected.

In principle, essentially the same algorithms can also be used for o -lattice systems. This was already true for the original version of PERM which performed well for Lennard-Jones polymers at tem peratures around the transition [32], but rather badly for collapsed heteropolymers at tem peratures much below the tem perature [33]. Work is presently in progress to see whether the new versions of PERM perform better, and whether they can be used e ciently to study protein folding with realistic interactions.

W e are indebted to R alph Andrzejak for useful discussions and for critically reading the manuscript.

Appendix

In this appendix we shall collect som e basic facts about random sam pling, when tuples of instances are selected instead of individual instances. The discussion will be very general. On the other hand, we will not deal with problem s speci c to sequential sam pling, i.e. we will assum e that we sam ple only for the choice of a single item (e.g. for the placem ent of a single m onom er).

Our central aim is thus to estimate a partition sum

$$Z = \sum_{i=1}^{X^{N}} q_{i} \qquad (6)$$

where the importances q_i m ight e.g. be Boltzm ann-G ibbs factors, and where N is assumed to be nite (the generalization to in nite N and to integrals instead of sum s is straightforward). A conventional M onte C arb (M C) procedure consists in choosing `instances' i(); = 1;2;::: with probabilities $p_{i()}$ such that each instance gives an unbiased estimate \hat{Z}_1 () (the index \1" will be explained in a m inute). Thus, given M such instances and letting M tend to in nity, we have

$$Z = \lim_{M ! 1} \frac{1}{M} \sum_{i=1}^{M'} \hat{Z}_{1}(i):$$
(7)

0 ne easily sees that

$$\hat{Z}_{1}() = \frac{q_{i}()}{p_{i}()}$$
 (8)

does the job. Indeed,

$$\lim_{M \downarrow 1} \frac{1}{M} \frac{X^{M}}{p_{i}()} = \frac{q_{i}()}{p_{i}()} = \sum_{i=1}^{X^{M}} p_{i} \frac{q_{i}}{p_{i}} = Z:$$
(9)

At the same time we can also estimate the variance of $\hat{Z_1}$. We have

$$\operatorname{Var} \hat{\Sigma}_{1} = h \hat{\Sigma}_{1}^{2} i \quad h \hat{\Sigma}_{1} i^{2}$$
$$= \frac{X^{N}}{p_{i}} p_{i} \quad \frac{q_{i}}{p_{i}} ^{2} \qquad Z^{2}$$
$$= \frac{X^{N}}{p_{i}} \frac{q_{i}^{2}}{p_{i}} \qquad Z^{2}:$$

Up to now everything is correct for any choice of the probabilities p_i . They get xed e.g. by p = 1=N (uniform sampling) or bypdem anding $VarZ_1$ to be minimal, under the constraint $_i p_i = 1$. This simple variational problem gives p_i^{opt} / q_i which is known as importance sampling. For perfect importance sampling one nds furtherm ore that $VarZ_1 = 0$.

Let us now assume that we select each time not one instance but K instances, all of which are dierent. This requires of course K N. Moreover we will assume $K \ < \ N$, since otherwise this would am ount to an exact sum mation of Z. An advantage of such a strategy should be that we obtain a more widely and uniform ly spread sample. When $N \ K$, this should not have a big e ect, but in our applications both $N \$ and $K \$ are sm all and the e ect is substantial.

Thus each event consists in choosing a K-tuple fi₁; i₂;:::; i_K g, with the i_j mutually di erent, from some probability distribution $p_{i_1,i_2,...,i_K}$. We consider tuples related by permutations as identical, i.e. without loss of generality we can assume that $i_1 < i_2 < :::< i_K$. Each choice of a tuple fi₁(); i₂(); :::; i_K() g will lead to an estim ate \hat{Z}_K (). Instead of Eq.(8) we have now

$$\hat{Z}_{K}() = \frac{N \sum_{k=1}^{P} q_{i_{k}}()}{K \sum_{K}^{N} p_{i_{1}}() \dots i_{K}};$$
(10)

since one veri es easily that $\mathbf{E}_{K}^{^{\prime}}$ ()i = Z .

The variance of $\hat{Z_{\rm K}}$ () is calculated just like that of $\hat{Z_{\rm 1}}$ (),

$$\operatorname{Var}\hat{Z}_{K} = \begin{array}{c} N & 1 & {}^{2} & X \\ K & 1 & \\ & & i_{1} < \dots < i_{K} \end{array} \qquad \frac{\left(\begin{array}{c} P & K \\ k = 1 & q_{i_{k}} \end{array} \right)^{2}}{p_{i_{1}} \dots i_{K}} \qquad Z^{2} : (11)$$

In portance sampling is again obtained by m in in izing it with respect to $p_{i_1 \dots i_K}$, giving the result

$$p_{i_{1}:::i_{K}}^{\text{opt}} = \frac{N}{K} \frac{1}{2} \frac{P_{K}}{\frac{k=1}{2} q_{i_{k}}}{\frac{p_{K}}{j=1} q_{j}} :$$
(12)

The variance of \hat{Z}_{K} vanishes again for this choice.

On the other hand, for uniform (or \sim ple") sam pling, with

$$p_{i_1 \dots i_K}^{ss} = \frac{N}{K}^{-1};$$
 (13)

we obtain

$$\operatorname{Var}\hat{Z}_{K} = \frac{(\mathbb{N} \times \mathbb{N}^{2})^{2}}{(\mathbb{K} \times \mathbb{N}^{2})^{2}} \operatorname{Varq} : \quad (simple sampling)$$
(14)

For K = 1 this is the obvious result $Var\hat{Z}_1 = N^2 Varq$, while for K = N it gives $Var\hat{Z}_N = 0$ as it should. For general 1 < K < N the factor 1=K is trivial and results from the fact that each event corresponds to K instances, while the factor (N K)=(N 1) gives the non-trivial im provem ent due to the fact that only di erent instances are chosen in each event.

Finally, when using Eq.(10) for sequential sampling, one has to attribute weights to each individual instance, instead of giving a weight only to the entire tuple. The obvious solution is

$$W_{i_{k}(.)} = \frac{q_{i_{k}(.)}N}{K_{K}^{N}P_{i_{1}(.):::i_{K}(.)}} :$$
(15)

- [1] K.A.D ill, Biochem istry 24, 1501 (1985).
- [2] K. F. Lau and K. A. D ill, M acrom olecules 22, 3986 (1989); J. Chem. Phys. 95, 3775 (1991); D. Shortle, H. S. Chan, and K. A. D ill, Protein Sci. 1, 201 (1992).
- [3] E.M. O 'Toole and A.Z. Panagiotopoulos, J.Chem. Phys 97, 8644 (1992).
- [4] K.Yueetal, Proc.Natl.Acad.Sci.USA 92, 325 (1995).
- [5] R.Ramakrishnan, B.Ramachandran, and J.F.Pekny, J.Chem. Phys. 106, 2418 (1997).
- [6] JM .Deutsch, J.Chem .Phys. 106, 8849 (1997).
- [7] H.Frauenkron, U.Bastolla, E.Gerstner, P.Grassberger, and W.Nadler, Phys. Rev. Lett. 80, 3149 (1998).
- [8] U.Bastolla, H.Frauenkron, E.Gerstner, P.Grassberger, and W.Nadler, Proteins 32, 52 (1998).
- [9] T.C. Beutler and K.A. Dill, Protein Sci. 5, 2037 (1996).
- [10] F. Liang and W. H. Wong, J. Chem Phys. 115, 3374 (2001).
- [11] R. Unger and J. Moult, J. Mol. Biol. 231, 75 (1993).
- [12] R.Konig and T.Dandekar, Protein Eng. 14, 329 (2001).
- [13] A. Irback, "D ynam ical-param eter algorithm s for protein folding", in M onte C arb Approach to B iopolym ers and P rotein Folding, eds. P. G rassberger et al., pp. 98-109 (W orld Scienti c, Singapore, 1998)
- [14] G. Chikenji, M. Kikuchi, and Y. Iba, Phys. Rev. Lett. 83, 1886 (1999).
- [15] G. Chiken ji and M. Kikuchi, Proc. Natl. A cad. Sci. U SA 97, 14273 (2000).
- [16] L. Tom a and Tom a, Protein Sci. 5, 147 (1996).
- [17] K.Yue and K.A.Dill, Phys.Rev.E 48, 2267 (1993).
- [18] K.Yue and KA.Dill, Proc. Natl. Acad. Sci. USA 92, 146 (1995).
- [19] P.G rassberger, Phys.Rev.E 56, 3682 (1997);

- [20] D. A klous and U. Vazirani, "Go with the winners" algorithm s; in Proc. 35th IEEE Sympos. on Foundations of Computer Science (1994)
- [21] H.Kahn, Use of Dierent Monte Carlo Sampling Techniques', in ed. HA. Meyer, Symposion on the Monte Carlo Method (Wiley, New York 1956)
- [22] J.S.Liu, M onte Carlo Strategies in Scienti c Computing, Springer Series in Statistics (Springer, New York 2001)
- [23] M. N. Rosenbluth and A. W. Rosenbluth, J. Chem. Phys. 23, 356 (1955).
- [24] V.Mehra and P.Grassberger, Physica D (2002).
- [25] P.G rassberger and H.-P.Hsu, Phys. Rev. E 65, 031807 (2002).
- [26] This prediction is biased (it is a lower bound to the true weight W $_n$, since it would be the weight if all Boltzm ann factors were equal to 1). But this is not in portant for the following. In contrast, for nPERM is (see below), we will used an unbiased prediction, except for the replacement q ! q.
- [27] H. Frauenkron, M S. Causo, and P. Grassberger, Phys. Rev. E 59, R16 (1999).
- [28] R.Konig and T.Dandekar, BioSystem s 50, 17 (1999).
- [29] K A.D ill, K. Fiebig, and H S. Chan, Proc. Natl. A cad. Sci. USA 90, 1942 (1993).
- [30] E E. Lattm an, K M. Fiebig, and K A. D ill, B iochenistry 33, 6158 (1994).
- [31] P.G rassberger, cond-m at/0010265 (2000).
- [32] P.G rassberger and R.Hegger, Condens.M atter (J.Phys. C) 7, 3089 (1995).
- [33] H. Frauenkron and P. Grassberger, unpublished.