## 1/f Noise in a Coulomb Glass

Kirill Shtengel\* and Clare C. Yu

Department of Physics and Astronomy, University of California Irvine, Irvine, CA 92697-4575

(Dated: December 2, 2024)

We show that 1/f noise is produced in a 3D Coulomb glass by charge fluctuations due to electrons hopping between isolated sites and a percolating network at low temperatures. Coulomb interactions are included through the Coulomb gap in the density of states. The low frequency noise spectrum goes as  $\omega^{-\alpha}$  with  $\alpha$  slightly larger than 1. This result together with the temperature dependence of  $\alpha$  and the noise amplitude are in good agreement with the recent experiments.

PACS numbers: 72.70.+m,72.20.Ee,72.80.Ng,72.80.Sk,71.23.Cq

Low frequency 1/f noise [1, 2, 3] is found in a wide variety of conducting systems such as metals, semiconductors, tunnel junctions [4], and even superconducting SQUIDs [5]. Yet the microscopic mechanisms are still not well understood. One example is a Coulomb glass which is an insulator where electrons, localized by a strong random potential, interact with one another via a long range Coulomb potential. Doped semiconductors and strongly disordered metals provide examples of such systems. Experimental studies on doped silicon inversion layers have shown that low frequency 1/f noise is produced by hopping conduction [6]. Because the systems are glassy, electron hopping can occur on very long time scales which can produce low frequency noise. In this paper we show that the resulting noise spectrum goes as  $f^{-\alpha}$  where f is frequency and the temperature dependent exponent  $\alpha \gtrsim 1$ .

Shklovskii has suggested that 1/f noise is caused by fluctuations in the number of electrons in an infinite percolating cluster [7]. These fluctuations are caused by the slow exchange of electrons between the infinite conducting cluster and small isolated donor clusters. Subsequently Kogan and Shklovskii combined a more rigorous calculation with numerical simulations and found a noise spectrum where  $\alpha$  was considerably lower than 1 [8]. Furthermore, below a minimum frequency of order 1–100 Hz, the noise spectral density saturated and became a constant independent of frequency. Their calculations were valid only in the high temperature regime where the impurity band was assumed to be occupied uniformly and long-range Coulomb correlations were essentially neglected. Since then there have been attempts to include the effects of correlations.

In particular, Kozub suggested a model [9] in which electron hops within isolated pairs of impurities produce fluctuations in the potential seen by other hopping electrons that contribute to the current. While leading to 1/f—type noise within some frequency range, this model also shows low frequency noise saturation due to the exponentially small probability of finding an *isolated* pair of sites with a long tunneling time. Moreover, the noise magnitude is predicted to increase as the temperature  $T \to 0$  in contradiction with the recent experimental findings of Massey and Lee [10]. This, in part, led Massey and Lee to the conclusion that the single particle picture is inconsistent with the observed noise behavior. A different approach was proposed by Kogan [11] who considered

intervalley transitions as the source of the hopping conduction noise. Unfortunately this approach does not seem to be analytically tractable and is not easily generalizable.

In this paper we extend Kogan and Shklovskii's approach [8] by including the energy dependence of the hopping as well as the effects of electron–electron interactions on the single particle density of states  $g(\epsilon)$ . This is essentially a mean field approximation: we assume that charge is carried by electron-like quasiparticles whose interaction with the other charges is taken into account via the single particle density of states. Later we will present some justification for why this approach may work for low frequency noise.

We start with a model of the Coulomb glass in which electrons occupy half of the impurity sites. Each site can have at most 1 electron due to a large onsite repulsion. The sites are randomly placed according to a uniform spatial distribution, and each has a random onsite energy  $\phi_i$  chosen from a uniform distribution extending from -W/2 to W/2. Thus,  $g_o$ , the density of states without interactions, is flat. At T=0 such a system is a perfect insulator while at low but finite temperatures it will be able to conduct via variable range hopping [12, 13, 14]. In this picture the DC conductivity is dominated by particles hopping along the percolating network, which is constructed as follows. The resistance  $R_{ij}$  associated with a transition between sites i and j grows exponentially with both their separation  $r_{ij}$  and energy difference  $\varepsilon_{ij}$ :

$$R_{ij} = R_{ij}^{o} \exp(x_{ij}) \tag{1}$$

where the prefactor  $R_{ij}^{o} = kT/(e^2\gamma_{ij}^{o})$  with  $\gamma_{ij}^{o}$  being given by [12]

$$\gamma_{ij}^{o} = \frac{D^2 |\Delta_i^j|}{\pi \rho s^5 \hbar^4} \left[ \frac{2e^2}{3\kappa \xi} \right]^2 \frac{r_{ij}^2}{\xi^2} \left[ 1 + \left( \frac{\Delta_i^j \xi}{2\hbar s} \right)^2 \right]^{-4} \tag{2}$$

where D is the deformation potential, s is the speed of sound,  $\rho$  is the mass density,  $\xi$  is the localization length and  $\kappa$  is the dielectric constant.  $\Delta_i^j = \varepsilon_j - \varepsilon_i - e^2/\kappa r_{ij}$  is the change in energy that results from hopping from i to j with  $\varepsilon_i = \phi_i + \sum_j \frac{e^2}{\kappa r_{ij}} n_j$  being a single site energy. In Eq. (1), the exponent is given by

$$x_{ij} = \frac{2r_{ij}}{\xi} + \frac{\varepsilon_{ij}}{kT} \tag{3}$$

The exponent reflects the thermally activated hopping rate between i and j as well as the wavefunction overlap between the sites.

$$\varepsilon_{ij} = \begin{cases} |\varepsilon_j - \varepsilon_i| - \frac{e^2}{\kappa r_{ij}}, & (\varepsilon_i - \mu)(\varepsilon_j - \mu) < 0 \\ \max[|\varepsilon_i - \mu|, |\varepsilon_j - \mu|], & (\varepsilon_i - \mu)(\varepsilon_j - \mu) > 0 \end{cases}$$
(4)

(In what follows we choose the Fermi level  $\mu = 0$ .)

A noninteracting picture of DC conduction is described in terms of electron hopping between sites in a cluster that spans the entire sample. In order to determine which sites are in a cluster, we introduce the "acceptance" parameter x such that any two sites i and j are considered "connected" if  $x_{ij} < x$ and disconnected otherwise. For small values of x only rare pairs of sites are connected. As we increase x, more such pairs appear and small clusters start coalescing into bigger ones until an infinite cluster – the critical percolating network – is formed at some  $x_c$ . At this point we can neglect the contribution of the remaining impurity sites to the DC conductivity since it is exponentially small compared to that of the sites already in the percolating network (although the former sites are important for understanding both AC conductivity and noise). In the same spirit, the resistance of the critical percolating network is dominated by a few pairs with  $x_{ij} = x_c$ - these are the pairs that bridge the gaps between large finite clusters enabling the formation of the infinite cluster. Hence, the resistance of the entire sample is well approximated by  $R_{\rm tot} \approx \overline{R^{\rm o}} \exp(x_{\rm c})$  where  $\overline{R^{\rm o}} \equiv kT/(e^2\overline{\gamma^{\rm o}})$  with  $\overline{\gamma^{\rm o}}$  being the average value of  $\gamma_{ij}^{o}$  given by Eq. (2).

In the presence of Coulomb interactions, there is no exact mapping of transport onto a percolation picture. We nevertheless assume that upon diagonalizing the interacting Hamiltonian one finds that charge carrying excitations are of a local nature, and so they can be treated within the percolation picture as noninteracting quasiparticles. The Coulomb interactions renormalize the single-particle density of states which acquires a soft gap (to be discussed later). This approach appears to work well for DC conduction and leads to a temperature dependence of the conductivity [12, 15, 16] which is distinctly different from the noninteracting case and which agrees with experiment (see e.g. [17]). However, the question about the validity of this approach is still far from being settled – see [18] for a different point of view.

In our treatment we will focus on the noise caused by quasiparticle hopping between isolated clusters and the percolating network, producing fluctuations of charge in the latter [7, 8]. Let  $N_{\mathcal{P}}$  be the average number of such particles in the critical percolating network and  $\delta N_{\mathcal{P}}(t)$  be its time-dependent fluctuation. Assuming that only stationary processes are involved (i.e.  $\langle \delta N_{\mathcal{P}}(t_2) \delta N_{\mathcal{P}}(t_1) \rangle = f(t_2 - t_1)$ ), we can use the Wiener– Khintchine theorem [3] to relate the noise spectral density  $S_I(\omega)$  of current fluctuations to the Fourier transform of the autocorrelation function:

$$\frac{S_I(\omega)}{I^2} = \frac{2\langle \delta N_{\mathcal{P}}(t_2) \delta N_{\mathcal{P}}(t_1) \rangle_{\omega}}{N_{\mathcal{P}}^2}.$$
 (5)

where I is the average current. The charge fluctuation autocorrelation function can be expressed as a superposition of modes  $\alpha$ , each of which relax exponentially with a characteristic time  $\tau_{\alpha}$ . Thus the Fourier transform  $\langle \dots \rangle_{\omega}$  of the autocorrelation function is a weighted sum over Lorentzians [8].

$$\langle \delta N_{\mathcal{P}}(t_2) \delta N_{\mathcal{P}}(t_1) \rangle_{\omega} = \frac{2kT}{e^2} \sum_{\alpha \neq 0} \frac{\tau_{\alpha}}{1 + \omega^2 \tau_{\alpha}^2} \left| \sum_{i \in \mathcal{P}} C_i \psi_{\alpha}(i) \right|^2$$
 (6)

Here  $C_i \equiv (e^2/kT) \ f_i(1-f_i)$  is the "capacitance" of site i (with  $f_i = [\exp(\varepsilon_i/kT) + 1]^{-1}$  being its equilibrium occupancy) while  $\tau_{\alpha}^{-1}$  and  $\psi_{\alpha}(i)$  are the  $\alpha$ -th eigenvalue and eigenvector of the following system of linear equations:

$$\sum_{i} R_{ij}^{-1} \left[ \psi_{\alpha}(i) - \psi_{\alpha}(j) \right] = \tau_{\alpha}^{-1} C_{i} \psi_{\alpha}(j) \tag{7}$$

with  $R_{ij}$  being the inter-site resistances given by Eq. (1). Since  $R_{ij}^{-1}$  is proportional to the hopping rate  $\tau_{ij}^{-1} = \gamma_{ij}^{\rm o} \exp\left(-x_{ij}\right)$ from site i to site j, eq. (7) relates  $\tau_{ij}^{-1}$  to the relaxation rates  $\tau_{\alpha}^{-1}$  of the entire percolating network. The sum over sites i in Eq. (6) runs only over those sites that belong to the critical percolating network (CN) since only their occupancies affect the current through the sample. The physical meaning of the quantity  $C_i \psi_{\alpha}(i)$  is that it is proportional to the fluctuation  $\delta f_i$ of the occupation of site i and decays exponentially with the associated time constant  $\tau_{\alpha}$ . The eigenvectors are orthonormal so that  $\sum_{i} C_{i} \psi_{\alpha}(i) \psi_{\beta}^{*}(i) = \delta_{\alpha\beta}$ ,  $\sum_{\alpha} C_{i} \psi_{\alpha}(i) \psi_{\alpha}^{*}(j) = \delta_{ij}$ . In addition,  $\sum_{i} C_{i} \psi_{\alpha}(i) = 0$  for all  $\alpha \neq 0$  which is just the statement of overall charge conservation. We remark here that Eqs. (7) are linear only within the made earlier assumption of noninteracting quasiparticles. Otherwise  $R_{ij}$  are not constant coefficients; they depend on the onsite energies, which in turn depend on the occupancies of other sites.

In evaluating Eq. (6), we make the following approximation for  $\tau_{\alpha}$ . Since we are interested in the modes  $\alpha$  that affect the charge of the percolating network, we only consider particle exchange between the isolated clusters and the infinite cluster. This involves hopping times that are longer than those within the percolating network itself by definition. Due to the exponentially wide distribution of hopping times  $\tau_{ij}$  such exchange is likely to be dominated by the single closest pair of sites of which one belongs to the finite, and the other to the infinite cluster. The relaxation times within each cluster are much faster, and therefore the above mentioned pair serves as a "bottleneck" for intercluster relaxation. A simple diagonalization of the system of equations (7) for two clusters  $\mathcal{A}_1$  and  $\mathcal{A}_2$ , with the "bottleneck" hopping resistance  $R = \min(R_{ij}; i \in \mathcal{A}_1, j \in \mathcal{A}_2)$  between them (and with the assumption that all other intercluster resistances are much higher and all intracluster resistances are much lower than R) leads to the following expression for the intercluster relaxation time:

$$\tau = R \left( \left[ \sum_{i \in \mathcal{A}_1} C_i \right]^{-1} + \left[ \sum_{j \in \mathcal{A}_2} C_j \right]^{-1} \right)^{-1}. \tag{8}$$

Since we are interested only in the situation when one of the clusters is infinite, this simplifies Eq. (8):  $\tau = R \sum_{i \in \mathcal{A}} C_i$ , where  $\mathcal{A}$  is the finite cluster.

We can substitute this value of  $\tau$  into Eq. (6) by replacing the sum over all modes  $\alpha$  by a sum over all finite clusters that coalesce with the infinite cluster as the acceptance parameter x is increased above  $x_c$ . Each such finite cluster contributes one new term to the sum over  $\alpha$  in Eq. (6) with the corresponding  $\tau_{\alpha} = R(x) \sum_{i \in \mathcal{A}} C_i$  where  $R(x) = \overline{R^o} e^x$ . Let  $P_{\infty}(x)$  be the probability that given x, a site belongs to the infinite cluster. Let N be the total number of sites. Then we can write the spectral density of the noise as follows:

$$\frac{S_{I}(\omega)}{I^{2}} = \frac{16kT}{e^{2}N^{2}} \int_{\lambda x_{c}}^{\infty} dx \sum_{\mathcal{A}}' \frac{P_{\infty}^{-2}(x)R(x) \left(\sum_{i \in \mathcal{A}} C_{i}\right)^{2}}{1 + \omega^{2}R^{2}(x) \left(\sum_{i \in \mathcal{A}} C_{i}\right)^{2}}$$
(9)

where  $\Sigma'_{\mathcal{A}}$  stands for the sum over all finite clusters that coalesce with the infinite cluster as x increases by dx.

This equation is difficult to evaluate mathematically. Fortunately, however, we can extract the low frequency asymptotic behavior of Eq. (9) where the above approximations are well justified. The lowest frequency contributions come from large values of *x* where the infinite cluster has already absorbed almost all sites. What is left are the small clusters, which are mostly isolated sites in the increasingly rare voids of the infinite cluster. The probability of having two such sites in the same void is negligibly small. Since low frequency noise will be dominated by the hops between such isolated sites and the infinite cluster, we only consider such hops in obtaining the spectral density of current fluctuations:

$$\frac{S_I(\omega)}{I^2} = \frac{16kTV}{e^2N^2} \int_{\lambda x_c}^{\infty} dx \int_{-W/2}^{W/2} d\epsilon \, g(\epsilon, T) \left( -\frac{\partial P_1(x, \epsilon)}{\partial x} \right) \times \frac{R(x) C^2(\epsilon)}{1 + \omega^2 R^2(x) C^2(\epsilon)} \tag{10}$$

where W is the bandwidth,  $f(\varepsilon)$  is the Fermi occupation number, and  $P_1(x,\varepsilon)$  is the probability that a given site with the onsite energy  $\varepsilon$  has no neighbors nearer than x. It is given by

$$P_{1}(x,\varepsilon) = \exp\left\{-\int d^{d}r \int_{-W/2}^{W/2} d\varepsilon' g(\varepsilon',T) \times \theta\left(x - \frac{2r}{\xi} + \frac{|\varepsilon| + |\varepsilon'| + |\varepsilon - \varepsilon'|}{2kT}\right)\right\}. (11)$$

Notice the absence of Coulomb energy in the argument of the  $\theta$ -function in Eq. (11), in accordance with our quasiparticle picture. We argue that it is likely to work best for hops between isolated sites and the infinite cluster. Although one such hop may result in a sequence of other hops, they will mostly happen within the infinite cluster on a much shorter timescale, effectively renormalizing the properties of the "slow" particle. As was mentioned earlier, these renormalizations are included in the single particle density of states  $g(\varepsilon,T)$  which we will now discuss.

At zero temperature long-range interactions produce a Coulomb gap centered at the Fermi energy in  $g(\varepsilon, T)$  [12, 15,

19, 20]. This gap arises because the stability of the ground state with respect to single electron hopping from an occupied site i to an unoccupied site j requires that the energy difference  $\Delta_i^j > 0$ . At finite temperatures the Coulomb gap is partially filled and the density of states no longer vanishes at the Fermi energy [21, 22]. The exact form of  $g(\varepsilon, T)$  is not known, but it is believed [22] that its low temperature asymptotic behavior is described by  $g(\varepsilon=0,T) \sim T^{d-1}$ . Based on this observation combined with our numerics, we model the finite temperature density of states by

$$g(\varepsilon,T) = g_0 \frac{\varepsilon^2 + (kT)^2}{E_\sigma^2 + \varepsilon^2 + (kT)^2}.$$
 (12)

where  $g_0$  is the non-interacting density of states and  $E_g \approx e^3 \sqrt{\pi g_0/3\kappa}$  is the characteristic width of the Coulomb gap.

Evaluating Eq. (10) using Mathematica, we find that for a wide range of parameters the noise spectral density is given by  $S(\omega) \sim \omega^{-\alpha}$  with the spectral exponent  $\alpha$  between 1.05 and 1.18 (see Figs. 1, 2) which is "1/f" noise. Moreover, Fig. 2

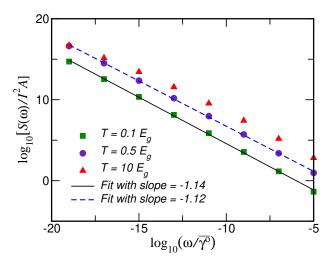


FIG. 1: The noise power spectrum as a function of frequency. The frequency is measured in the units of  $\overline{\gamma^o}$  which is estimated to be of the order  $10^{13}$ Hz for values appropriate for insulating Si:B. All curves in this and the following figures were obtained for the case of  $\pi E_g \xi^3 g_o \sim 3[E_g/(e^2/\kappa\xi)]^3 = 1.2 \times 10^{-6}$ , which in our estimates corresponds to the experimental dopant concentration of roughly  $n=0.8n_c$  for Si:B [10, 17]. Note that we use the *transport* value of  $E_g \approx 0.4K$ , not the tunneling one  $\sim 8K$ ; the two were found to be different by an order of magnitude [16, 17]. We set  $W/E_g = \infty$  and  $\lambda x_c = 1$  (the precise value of  $\lambda$  has no effect on the low frequency noise which is governed by  $x \gg x_c$ ). The parameter  $A \equiv 16kTVE_g g_o/e^2N^2$ .

demonstrates that the power  $\alpha$  is a slightly decreasing function of temperature, while Fig. 3 shows that the noise amplitude  $\sqrt{S}$  grows with temperature and eventually saturates, both in good qualitative agreement with the experimental results of Massey and Lee [10].

Finally we remark on the saturation of the noise spectrum at low frequencies and high temperatures seen in Fig. 1. This saturation of the noise power occurs because the probability

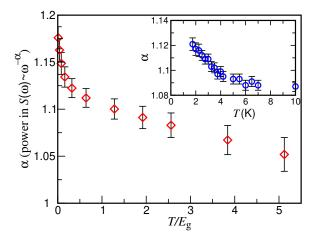


FIG. 2: The spectral exponent  $\alpha$  as a function of temperature. The inset shows the experimental data obtained for Si:B [10].

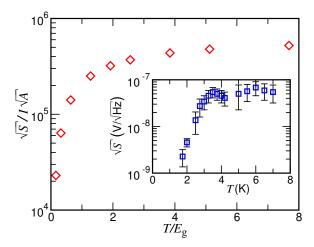


FIG. 3: Noise amplitude  $\sqrt{S}$  at  $\omega=10^{-13}\overline{\gamma^0}$  (or  $f\sim 1 {\rm Hz}$ ) as a function of temperature. The inset shows the experimental data for  $f=1 {\rm Hz}$  [10].

 $P_1(x,\varepsilon)$  of finding a site with no neighbors closer than x (see Eq. (11)) becomes exponentially small as x becomes large, and it is the large values of x that contribute to the low frequency noise. In the systems with higher impurity concentrations the average spacing between sites is smaller which makes the saturation occur for smaller x and thus, higher frequencies. Moreover, Coulomb interactions effectively reduce the "active" impurity concentration at low temperatures: the typical distances between hopping sites are much larger in the presence of a Coulomb gap. Therefore we strongly suspect that Kogan and Shklovskii [8] found a lower-than-one value of the exponent  $\alpha$  and low frequency noise saturation because they considered only the high-temperature limit and neglected Coulomb interactions. In addition, if we had used the larger

value of the Coulomb gap obtained from the tunneling experiments (as opposed to the transport ones)[17], we would have found that the noise power started saturating at much lower temperatures.

To summarize, recent experiments on 1/f noise [10] are consistent with a quasiparticle percolation picture of transport in a Coulomb glass, though this does not exclude multiparticle correlations.

We would like to thank M. Lee, M. Pollak and M. Weissman for useful and stimulating discussions. This work was supported in part by ONR grant N00014-00-1-0005 and by DOE grant DE-FG03-00ER45843 as well as by the University of California Campus-Laboratory Collaborations program.

- \* kirill@uci.edu
- [1] P. Dutta and P. M. Horn, Rev. Mod. Phys. 53, 497 (1981).
- [2] M. B. Weissman, Rev. Mod. Phys. 60, 537 (1988).
- [3] S. Kogan, *Electronic Noise and Fluctuations in Solids* (Cambridge University Press, Cambridge, 1996).
- [4] C. T. Rogers and R. A. Buhrman, Phys. Rev. Lett. 53, 1272 (1984).
- [5] R. H. Koch, in *Noise in Physical Systems and 1/f Noise*, edited by M. Savelli, G. Lecoy, and J.-P. Nougier (Elsevier Science Pub., Amsterdam, 1983), p. 377; D. Koelle et al., Rev. Mod. Phys. 71, 631 (1999).
- [6] R. F. Voss, J. Phys. C 11, L923 (1978).
- [7] B. Shklovskii, Sol. St. Comm. 33, 273 (1980).
- [8] S. M. Kogan and B. I. Shklovksii, Sov. Phys. Semicond. **15**, 605 (1981)
- [9] V. I. Kozub, Sol. St. Comm. 97, 843 (1996).
- [10] J. G. Massey and M. Lee, Phys. Rev. Lett. 79, 3986 (1997).
- [11] S. Kogan, Phys. Rev. B 57, 9736 (1998).
- [12] B. I. Shklovskii and A. L. Efros, *Electronic Properties of Doped Semiconductors* (Spinger-Verlag, Berlin, 1984), and references therein.
- [13] N. F. Mott, J. Non-Cryst. Solids 1, 1 (1968).
- [14] V. Ambegaokar, B. I. Halperin, and J. S. Langer, Phys. Rev. B 4, 2612 (1971).
- [15] A. L. Efros and B. I. Shklovskii, J. Phys. C 8, L49 (1975).
- [16] Y. Meir, Phys. Rev. Lett. 77, 5265 (1996).
- [17] J. G. Massey and M. Lee, Phys. Rev. Lett. 75, 4266 (1995),
   *ibid* 76, 3399 (1996); Phys. Rev. B 62, R13 270 (2000); M. Lee
   and M. L. Stutzmann, Phys. Rev. Lett. 87, 056402 (2001); also
   M. Lee, private communication.
- [18] A. Perez-Garrido et al., Phys. Rev. B 55, R8630 (1997).
- [19] M. Pollak, Disc. Faraday Soc. **50**, 13 (1970).
- [20] A. L. Efros, J. Phys. C 9, 2021 (1976).
- [21] E. I. Levin et al., Sov. Phys. JETP 65, 842 (1987); E. R. Grannan and C. C. Yu, Phys. Rev. Lett. 71, 3335 (1993); Q. Li and P. Phillips, Phys. Rev. B 49, 10269 (1994).
- [22] A. A. Mogilyanskii and M. E. Raikh, Sov. Phys. JETP 68, 1081 (1989); T. Vojta, W. John, and M. Schreiber, J. Phys.: Condens. Matter 5, 4989 (1993); M. Sarvestani, M. Schreiber, and T. Vojta, Phys. Rev. B 52, R3820 (1995).