Doubly Enhanced Excitations in Bilayer Quantum Hall system at $\nu = 2$

K. Hasebe and Z.F. Ezawa

Department of Physics, Tohoku University, Sendai, 980-8578 Japan

At the filling factor $\nu = 2$ the bilayer quantum Hall system has three phases, the ferromagnetic phase (spin sector), the spin singlet phase (ppin sector) and the canted antiferromagnetic phase (canted sector). Constructing an effective theory we analyze soft waves and topological excitations in the spin sector and the ppin (pseudospin) sector. It is intriguing that two electrons are attached to one magnetic flux and combined to form a boson. It becomes a system of Schwinger bosons at the boson filling factor $\nu_B = 1$. The effective Hamiltonian is given by O(3) nonlinear sigma models, where the sigma field is the spin (ppin)-1 field. It describes spin (ppin) biwaves as perturbative excitations, which are comprised of two soft waves excited in the two layers (two spin states). They also allows spin (ppin) biskyrmions as topological solitons, which are comprised of two skyrmions in the two layers (two spin states). We also show that the ppin biwave leads to the Josephson-like tunneling current of charge 2e in the ppin sector of the $\nu = 2$ BLQH system.

I. INTRODUCTION

Quantum Hall (QH) effects have attracted renewed attention[1, 2] owing to its peculiar features associated with quantum coherence. Skyrmions[3] are charged excitations reversing several electron spins coherently, whose existence has been established firmly in monolayer QH systems[4, 5, 6]. Bilayer quantum Hall (BLQH) systems are much more interesting because they exhibit unique QH effects originating in the interlayer interaction. For instance, we may have not only skyrmions in the spin space but also skyrmions in the layer (pseudospin) space [7, 8]. Furthermore, an anomalous tunneling current has been observed [9] between the two layers at the zero bias voltage. It may well be a manifestation of the Josephson-like phenomena predicted a decade ago[10]. They occur due to quantum coherence developed spontaneously across the layers [7, 11].

Electrons make cyclotron motions and their energies are quantized into Landau levels under perpendicular magnetic field B_{\perp} . The number density of magnetic flux quanta is $\rho_{\Phi} \equiv B_{\perp}/\Phi_{\rm D}$, where $\Phi_{\rm D} = 2\pi\hbar/e$ is the flux unit. The filling factor is $\nu = \rho_0/\rho_{\Phi}$ with ρ_0 the electron number density. In the BLQH system one Landau site may accommodate four isospin states $|f\uparrow\rangle$, $|f\downarrow\rangle$, $|b\uparrow\rangle$, $|b\downarrow\rangle$ in the lowest Landau level (LLL), where $|f\uparrow\rangle$ implies that the electron is in the front layer and its spin is up and so on. The SU(4) symmetry underlies the BLQH system.

The driving force of quantum coherence is the Coulomb exchange interaction. It is described by an anisotropic SU(4) nonlinear sigma model in BLQH systems, as is most easily demonstrated in the von-Neumann-lattice formulation[12]. The BLQH system at $\nu = 1$ has been extensively analyzed[12, 13] based on this SU(4) scheme. It has been shown that there are three independent soft waves and skyrmion excitations at $\nu = 1$.

In this paper we analyze the BLQH system at $\nu = 2$ based on the SU(4) scheme. At $\nu = 2$ there exist two electrons per unit magnetic flux. The Hilbert space in the lowest Landau level is spanned by the six states occupy-

ing two of the four isospin states. Two electrons in one Landau site are attached to one magnetic flux and combined to form a boson to be identified with a Schwinger boson[14]. In this boson picture the BLQH system of electrons at $\nu = 2$ is the QH system of Schwinger bosons at the boson filling factor $\nu_B = 1$. The Hilbert space is decomposed into two sectors with respect to the direct interaction terms of the Hamiltonian. One sector is a fully spin polarized ferromagnetic phase, where excitations are fluctuations of spins. We call it the spin sector because the spin degree of freedom is active. The other sector is a spin singlet phase, where excitations are fluctuations of pseudospins. We call it the ppin sector because the pseudospin (abridged as ppin) degree of freedom is active. Experimentally two distinguishable phases have been clearly observed [15, 16, 17].

It has been argued at $\nu = 2$ that there arises a new phase, called canted antiferromagnetic phase[18, 19, 20], realized by the SU(4)-noninvariant part of the Coulomb exchange interaction. In the regime where the two layers are close enough, the SU(4)-noninvariant effect is weak. We construct an effective Hamiltonian and investigate excitations in the spin and ppin sectors. We wish to pursue the analysis of the canted phase in a forthcoming paper.

The effective Hamiltonian is derived from the anisotropic SU(4) nonlinear sigma model, which is the O(3) nonlinear sigma model in the spin sector,

$$H_X^{\text{eff}} = J \int d^2 x \, \partial_k \widehat{\boldsymbol{S}}(\boldsymbol{x}) \cdot \partial_k \widehat{\boldsymbol{S}}(\boldsymbol{x}), \qquad (1.1)$$

where \hat{S} is the spin-1 operator; J is the intralayer spin stiffness. This Hamiltonian describes spin biwaves and spin biskyrmions, which are comprised of two spin soft waves and two skyrmions excited in the front and back layers. Though a biskyrmion carries charge 2e, its excitation is energetically favored rather than that of a skyrmion carrying charge e. In the ppin sector the effective Hamiltonian is the anisotropic O(3) nonlinear sigma model,

$$H_X^{\text{eff}} = J^d \int d^2 x \left\{ \partial_k \widehat{\boldsymbol{P}}(\boldsymbol{x}) \cdot \partial_k \widehat{\boldsymbol{P}}(\boldsymbol{x}) \right\}_{xy} + J \int d^2 x \; \partial_k \widehat{P}_z(\boldsymbol{x}) \cdot \partial_k \widehat{P}_z(\boldsymbol{x}), \qquad (1.2)$$

where \hat{P} is the ppin-1 operator; J^d is the interlayer ppin stiffness. This Hamiltonian describes ppin biwaves and ppin biskyrmions, which are comprised of two ppin waves and two ppin skyrmions in the up-spin and down-spin states.

This paper is composed as follows. In Section II we review the microscopic Landau-site Hamiltonian for the BLQH system, which is an anisotropic SU(4) nonlinear sigma model in the continuum limit. We present an improved expression for the Coulomb exchange interaction. In Section III we classify the $\nu = 2$ BLQH states according to the composition rule of the representation of the group SU(4) and its subgroup $SU(2)\otimes SU(2)$. In so doing we introduce the spin sector and the ppin sector. In Section IV, starting from the microscopic Landau-site Hamiltonian, we derive the effective Hamiltonians for the spin sector and the ppin sector. They are O(3) nonlinear sigma models in the continuum limit. In Section V we analyze the soft modes which are the pseudo-Goldstone modes made gapful by the Zeeman or tunneling gap. They are biwaves comprised of two soft waves excited in the front and back layers for the spin sector, or in the up-spin and down-spin states for the ppin sector. In Section VI we point out the existence of the Josephson-like coherent current tunneling between the two layers in the ppin sector. In Section VII we analyze topological solitons. They are biskyrmions comprised of two skyrmions excited in the front and back layers for the spin sector, or in the up-spin and down-spin states for the ppin sector. In Section VIII we make a further analysis of biwaves and biskyrmions in terms of the CP^3 field, where we derive the condition that they are confined within the lowest Landau level. In Section IX we study the criterion whether the system is to be regarded as a genuine BLQH system with biskyrmion excitations or as a set of two monolayer QH systems with skyrmion excitations. Section X is devoted to the summary and discussion.

II. LANDAU-SITE HAMILTONIAN

We analyze electrons in the lowest Landau level in BLQH systems. One Landau site contains four electron states distinguished by the SU(4) isospin index $\sigma = f\uparrow, f\downarrow, b\uparrow, b\downarrow$. The group SU(4) is generated by the Hermitian, traceless, 4×4 matrices. There are $(4^2 - 1)$ independent matrices. We take a standard basis[21], λ_a , $a = 1, 2, \dots, 15$, normalized as $\text{Tr}(\lambda_a \lambda_b) = 2\delta_{ab}$. They are the generalization of the Pauli matrices. The Coulomb interaction is given by

$$H_C = \sum_{\alpha,\beta=\mathrm{f,b}} \frac{1}{2} \int d^2 x d^2 y V_{\alpha\beta}(\boldsymbol{x} - \boldsymbol{y}) \rho_{\alpha}(\boldsymbol{x}) \rho_{\beta}(\boldsymbol{y}), \quad (2.1)$$

where $V_{\rm ff} = V_{\rm bb} = e^2/4\pi\varepsilon r$ is the intralayer Coulomb interaction, while $V_{\rm fb} = V_{\rm bf} = e^2/4\pi\varepsilon\sqrt{r^2+d^2}$ is the interlayer Coulomb interaction with d the interlayer separation. The Coulomb interaction is decomposed into two terms, $H_C = H_C^+ + H_C^-$, with

$$H_C^+ = \frac{1}{2} \int d^2 x d^2 y V_+(\boldsymbol{x} - \boldsymbol{y}) \rho(\boldsymbol{x}) \rho(\boldsymbol{y}), \qquad (2.2a)$$

$$H_C^- = \frac{1}{2} \int d^2x d^2y V_-(\boldsymbol{x} - \boldsymbol{y}) \Delta \rho(\boldsymbol{x}) \Delta \rho(\boldsymbol{y}), \qquad (2.2b)$$

where $V_{\pm} = \frac{1}{2}(V_{\rm ff} \pm V_{\rm fb})$; H_C^+ depends on the total density $\rho(\boldsymbol{x})$, while H_C^- on the density difference $\Delta \rho(\boldsymbol{x})$ between the front and back layers,

$$\Delta \rho(\boldsymbol{x}) = \rho^{\mathrm{f}\uparrow}(\boldsymbol{x}) + \rho^{\mathrm{f}\downarrow}(\boldsymbol{x}) - \rho^{\mathrm{b}\uparrow}(\boldsymbol{x}) - \rho^{\mathrm{b}\downarrow}(\boldsymbol{x}). \quad (2.3)$$

The Coulomb term H_C^+ , which is invariant under the SU(4) transformation, dominates the BLQH system provided the interlayer separation d is small enough.

The Coulomb exchange interaction is the key to quantum coherence. An easiest way for its derivation is to expand the electron field $\psi^{\sigma}(\boldsymbol{x})$ as

$$\psi^{\sigma}(\boldsymbol{x}) = \sum_{i=1}^{N_{\Phi}} c_{\sigma}(i)\varphi_i(\boldsymbol{x}), \qquad (2.4)$$

and substitute it to the Coulomb interaction terms, where $c_{\sigma}(i)$ is the annihilation operator of the electron with isospin σ at Landau site i,

$$\{c_{\sigma}(i), c_{\tau}^{\dagger}(j)\} = \delta_{ij}\delta_{\sigma\tau},$$

$$\{c_{\sigma}(i), c_{\tau}(j)\} = \{c_{\sigma}^{\dagger}(i), c_{\tau}^{\dagger}(j)\} = 0,$$
 (2.5)

and $\varphi_i(\boldsymbol{x})$ is the one body wave function localized around the Landau site *i*.

From the SU(4)-invariant Coulomb interaction (2.2a), we obtain a Landau-site Hamiltonian[12] representing the SU(4)-invariant exchange interaction,

$$H_X^+ = -4\sum_{\langle i,j\rangle} J_{ij}^+ \left(\boldsymbol{T}(i) \cdot \boldsymbol{T}(j) + \frac{1}{8}n(i)n(j) \right).$$
(2.6)

Here, $\boldsymbol{T} = (T_1, T_2, \dots, T_{15})$ is the SU(4) isospin,

$$T_{a} = (c_{\mathrm{f}\uparrow}^{\dagger}, c_{\mathrm{f}\downarrow}^{\dagger}, c_{\mathrm{b}\uparrow}^{\dagger}, c_{\mathrm{b}\downarrow}^{\dagger}) \frac{\lambda_{a}}{2} \begin{pmatrix} c_{\mathrm{f}\uparrow} \\ c_{\mathrm{f}\downarrow} \\ c_{\mathrm{b}\uparrow} \\ c_{\mathrm{b}\downarrow} \end{pmatrix}, \qquad (2.7)$$

while n is the electron number operator, $n \equiv \sum_{\sigma} c_{\sigma}^{\dagger} c_{\sigma}$, at each site i. The exchange integral J_{ij}^{\pm} is given by

$$J_{ij}^{\pm} = \frac{1}{2} \int d^2 x d^2 y \, \varphi_i^*(\boldsymbol{x}) \varphi_j^*(\boldsymbol{y}) V_{\pm}(\boldsymbol{x} - \boldsymbol{y}) \varphi_i(\boldsymbol{y}) \varphi_j(\boldsymbol{x}).$$
(2.8)

It is notable that the exchange term (2.6) is rewritten as a product of $SU_{spin}(2)$ and $SU_{ppin}(2)$ operators,

$$H_X^+ = -8 \sum_{\langle i,j \rangle} J_{ij}^+ \left(\boldsymbol{S}(i) \cdot \boldsymbol{S}(j) + \frac{1}{4} n(i) n(j) \right) \\ \times \left(\boldsymbol{P}(i) \cdot \boldsymbol{P}(j) + \frac{1}{4} n(i) n(j) \right), \qquad (2.9)$$

where $\boldsymbol{S} = \boldsymbol{S}^{f} + \boldsymbol{S}^{b}$ and $\boldsymbol{P} = \boldsymbol{P}^{\uparrow} + \boldsymbol{P}^{\downarrow}$. Various SU(2) operators are given by

$$S_{a}^{f} = (c_{f\uparrow}^{\dagger}, c_{f\downarrow}^{\dagger}) \frac{\tau_{a}}{2} \begin{pmatrix} c_{f\uparrow} \\ c_{f\downarrow} \end{pmatrix}, \qquad S_{a}^{b} = (c_{b\uparrow}^{\dagger}, c_{b\downarrow}^{\dagger}) \frac{\tau_{a}}{2} \begin{pmatrix} c_{b\uparrow} \\ c_{b\downarrow} \end{pmatrix},$$
$$P_{a}^{\uparrow} = (c_{f\uparrow}^{\dagger}, c_{b\uparrow}^{\dagger}) \frac{\tau_{a}}{2} \begin{pmatrix} c_{f\uparrow} \\ c_{b\uparrow} \end{pmatrix}, \qquad P_{a}^{\downarrow} = (c_{f\downarrow}^{\dagger}, c_{b\downarrow}^{\dagger}) \frac{\tau_{a}}{2} \begin{pmatrix} c_{f\downarrow} \\ c_{b\downarrow} \end{pmatrix}.$$
(2.10)

To see the equivalence between the Hamiltonians (2.6) and (2.9) we expand the latter as

$$H_X^+ = -2\sum_{\langle i,j\rangle} J_{ij}^+ \left(\boldsymbol{S}(i) \cdot \boldsymbol{S}(j) + \boldsymbol{P}(i) \cdot \boldsymbol{P}(j) + 4S_a P_b(i) \cdot S_a P_b(j) + \frac{1}{4}n(i)n(j) \right), \quad (2.11)$$

where

$$S_a P_b = (c_{\mathrm{f\uparrow}}^{\dagger}, c_{\mathrm{f\downarrow}}^{\dagger}, c_{\mathrm{b\uparrow}}^{\dagger}, c_{\mathrm{b\downarrow}}^{\dagger}) \frac{\tau_a}{2} \otimes \frac{\tau_b}{2} \begin{pmatrix} c_{\mathrm{f\uparrow}} \\ c_{\mathrm{f\downarrow}} \\ c_{\mathrm{b\uparrow}} \\ c_{\mathrm{b\downarrow}} \end{pmatrix}.$$
(2.12)

We may take S_a , P_a , $2S_aP_b$ instead of T_a as the fifteen generators of the group SU(4).

The exchange energy due to the SU(4)-noninvariant term (2.2b) is also evaluated. Combining them we obtain

$$H_X = -8 \sum_{\langle i,j \rangle} J_{ij} \left(\boldsymbol{S}(i) \cdot \boldsymbol{S}(j) + \frac{1}{4} n(i) n(j) \right) \\ \times \left(\sum_{a}^{x,y,z} \frac{J_{ij}^a}{J_{ij}} P_a(i) P_a(j) + \frac{1}{4} n(i) n(j) \right), \quad (2.13)$$

where $J_{ij}^x = J_{ij}^y = J_{ij}^d \equiv J_{ij}^+ - J_{ij}^-$ and $J_{ij}^z = J_{ij} \equiv J_{ij}^+ + J_{ij}^-$. The exchange term represents interactions between isospins in two sites. For instance, the term $S \cdot S$ contains

$$\left\{ \boldsymbol{S}(i) \cdot \boldsymbol{S}(j) \right\}_{xy} \equiv \frac{1}{2} \left(S_{+}(i) S_{-}(j) + S_{-}(i) S_{+}(j) \right), \quad (2.14)$$

where $S_{\pm} = S_x \pm iS_y$ are the ladder operators. The term (2.14) has a role to flip the up-spin in *j*-site and the down-spin in *i*-site simultaneously and vise versa. Thus, the exchange term makes an isospin modulation.

We next write down the direct interaction term. Because the QH system is robust against density fluctuations, the direct Coulomb term arising from the SU(4)invariant term (2.2a) is irrelevant as far as perturbative fluctuations are concerned. The direct interaction from the SU(4)-noninvariant term (2.2b) is

$$H_{\rm cap} = \varepsilon_{\rm cap} \sum_{i=1}^{N_{\Phi}} P_z(i) P_z(i), \qquad (2.15)$$

where $P_z = P_z^{\uparrow} + P_z^{\downarrow}$ at each site and

....

$$\varepsilon_{\rm cap} = \frac{e^2}{4\pi\varepsilon\ell_B} \sqrt{\frac{\pi}{2}} \left(1 - e^{d^2/2\ell_B^2} \left\{ 1 - \operatorname{erf}(d/\sqrt{2}\ell_B) \right\} \right)$$
(2.16)

with the error function $\operatorname{erf}(x)$. The term $\varepsilon_{\operatorname{cap}} P_z(i) P_z(i)$ represents the capacitance energy per one Landau site.

Including the Zeeman and tunneling terms, the direct interaction is summarized as

$$H_D = \sum_{i=1}^{N_{\Phi}} \left(-\Delta_Z S_z(i) + \varepsilon_{\text{cap}} P_z(i) P_z(i) - \Delta_{\text{SAS}} P_x(i) \right),$$
(2.17)

where $\Delta_{\rm Z}$ and $\Delta_{\rm SAS}$ are the Zeeman and tunneling gaps. The total Landau-site Hamiltonian is

$$H_{\text{total}} = H_X + H_D, \qquad (2.18)$$

which is the sum of the exchange term (2.13) and the direct term (2.17). This is the microscopic Hamiltonian for BLQH systems. We may use it to analyze various isospin states.

III. GROUND STATES

The SU(4)-invariant Coulomb interaction (2.2a) is the dominant term in the BLQH system. We classify isospin states at $\nu = 2$, where one Landau site contains two electrons. Each electron belongs to the 4-dimensional irreducible representation of SU(4). Two electrons are attached to one magnetic flux and combined to form a boson. It is identified with a Schwinger boson[14] classified according to the following mathematical composition rule,

$$\mathbf{4} \otimes \mathbf{4} = \mathbf{10} \oplus \mathbf{6}. \tag{3.1}$$

The **10**-dimensional irreducible representation is a symmetric state, while the **6**-dimensional irreducible representation is an antisymmetric state. Two electrons in one Landau site must form an antisymmetric state due to the Pauli exclusion principle. Hence, the representation of the Schwinger boson is the antisymmetric **6**-dimensional irreducible representation.

In the following we use the language of the subgroup $SU_{spin}(2) \otimes SU_{ppin}(2)$ rather than that of the group SU(4). The reduction of the **6**-dimensional irreducible representation of the group SU(4) to the representations of the subgroup $SU_{spin}(2) \otimes SU_{ppin}(2)$ is given by

$$\mathbf{6} = (\mathbf{3}, \mathbf{1}) + (\mathbf{1}, \mathbf{3}), \tag{3.2}$$

where **3** is the symmetric representation of SU(2), and **1** is the antisymmetric representation of SU(2). Consequently, the Schwinger boson takes six states at each Landau site, which are grouped into two sectors, i.e., the (**3**, **1**) sector and the (**1**, **3**) sector.

Spin Sector: The (3, 1) sector consists of spin-triplet pseudospin-singlet states,

$$|t_{\uparrow}\rangle = |\mathbf{f}^{\uparrow}, \mathbf{b}^{\uparrow}\rangle, \qquad |t_{0}\rangle = \frac{1}{\sqrt{2}} (|\mathbf{f}^{\uparrow}, \mathbf{b}^{\downarrow}\rangle + |\mathbf{f}^{\downarrow}, \mathbf{b}^{\uparrow}\rangle),$$

$$|t_{\downarrow}\rangle = |\mathbf{f}^{\downarrow}, \mathbf{b}^{\downarrow}\rangle, \qquad (3.3)$$

where $|\mathbf{f}^{\uparrow}, \mathbf{b}^{\uparrow}\rangle \equiv c_{\mathbf{f}\uparrow}^{\dagger}c_{\mathbf{b}\uparrow}^{\dagger}|0\rangle$, etc. This is the spin sector, within which the direct Hamiltonian reads

$$H_D = \sum_{i}^{N_{\Phi}} \begin{pmatrix} -\Delta_{\rm Z} & 0 & 0\\ 0 & 0 & 0\\ 0 & 0 & \Delta_{\rm Z} \end{pmatrix}_i, \qquad (3.4)$$

where the index *i* runs over all Landau sites. At each site the eigenstates are $|t_{\uparrow}\rangle$, $|t_{0}\rangle$ and $|t_{\downarrow}\rangle$ with the eigenenergies $-\Delta_{\rm Z}$, 0 and $\Delta_{\rm Z}$, respectively. The ground state of the spin sector is $\prod_{i=1}^{N_{\Phi}} |t_{+}\rangle_{i}$ with the ground-state energy $-\Delta_{\rm Z}N_{\Phi}$.

When we define

$$t_a^{\dagger}(i)|0\rangle = |t_a\rangle_i, \qquad (3.5)$$

 $t_a(i)$ satisfy hardcore bosonic commutation relations[14]. They are required to satisfy the constraint condition

$$t_{\uparrow}^{\dagger}t_{\uparrow} + t_{0}^{\dagger}t_{0} + t_{\downarrow}^{\dagger}t_{\downarrow} = 1, \qquad (3.6)$$

so that the spin sector is complete. We call them t-bosons.

 $\frac{\text{Ppin Sector:}}{\text{singlet pseudospin-triplet states,}}$

$$\begin{aligned} |\tau_{+}\rangle &= |\mathbf{f}^{\uparrow}, \mathbf{f}^{\downarrow}\rangle, \qquad |\tau_{0}\rangle &= \frac{1}{\sqrt{2}} \big(|\mathbf{f}^{\uparrow}, \mathbf{b}^{\downarrow}\rangle - |\mathbf{f}^{\downarrow}, \mathbf{b}^{\uparrow}\rangle \big), \\ |\tau_{-}\rangle &= |\mathbf{b}^{\uparrow}, \mathbf{b}^{\downarrow}\rangle, \end{aligned} \tag{3.7}$$

where $|f^{\uparrow}, f^{\downarrow}\rangle \equiv c^{\dagger}_{f\uparrow}c^{\dagger}_{f\downarrow}|0\rangle$, etc. This is the ppin sector, within which the direct interaction reads

$$H_D = \sum_{i}^{N_{\Phi}} \begin{pmatrix} \varepsilon_{\rm cap} & -\frac{1}{\sqrt{2}} \Delta_{\rm SAS} & 0\\ -\frac{1}{\sqrt{2}} \Delta_{\rm SAS} & 0 & -\frac{1}{\sqrt{2}} \Delta_{\rm SAS} \\ 0 & -\frac{1}{\sqrt{2}} \Delta_{\rm SAS} & \varepsilon_{\rm cap} \end{pmatrix}_{i}^{i}$$
(3.8)

At each site the eigenstates are given by

$$|v_{+}\rangle = \frac{\cos\theta - \sin\theta}{2} (|\tau_{+}\rangle + |\tau_{-}\rangle) + \frac{\cos\theta + \sin\theta}{\sqrt{2}} |\tau_{0}\rangle,$$

$$|v_{0}\rangle = \frac{1}{\sqrt{2}} (|\tau_{+}\rangle - |\tau_{-}\rangle),$$

$$|v_{-}\rangle = \frac{\cos\theta + \sin\theta}{2} (|\tau_{+}\rangle + |\tau_{-}\rangle) + \frac{\cos\theta - \sin\theta}{\sqrt{2}} |\tau_{0}\rangle,$$

(3.9)

where

$$\tan \theta = \frac{\varepsilon_{\rm cap}}{2\Delta_{\rm SAS} + \sqrt{4\Delta_{\rm SAS}^2 + \varepsilon_{\rm cap}^2}},\tag{3.10}$$

with the eigenenergies

$$E_{v_{+}} = \frac{1}{2} \left(\varepsilon_{\text{cap}} - \sqrt{4\Delta_{\text{SAS}}^{2} + \varepsilon_{\text{cap}}^{2}} \right), \quad E_{v_{0}} = \varepsilon_{\text{cap}},$$
$$E_{v_{-}} = \frac{1}{2} \left(\varepsilon_{\text{cap}} + \sqrt{4\Delta_{\text{SAS}}^{2} + \varepsilon_{\text{cap}}^{2}} \right), \quad (3.11)$$

respectively. The ground state of the ppin sector is $\prod_{i=1}^{N_{\Phi}} |v_{+}\rangle_{i}$ with the ground-state energy $E_{v_{+}}N_{\Phi}$.

When we define

$$\tau_a^{\dagger}(i)|0\rangle = |\tau_a\rangle_i \tag{3.12}$$

 $\tau_a(i)$ satisfy hardcore bosonic commutation relations[14]. They are required to satisfy the completeness condition

$$\tau_{+}^{\dagger}\tau_{+} + \tau_{0}^{\dagger}\tau_{0} + \tau_{-}^{\dagger}\tau_{-} = 1.$$
(3.13)

We call them τ -bosons.

The ground state in the spin sector is the condensed phase of t_{\uparrow} bosons and favored by the Zeeman energy, while the ground state in the ppin sector is the condensed phase of τ_{+} bosons and favored by the tunneling. They are QH states at the boson filling factor $\nu_{B} = 1$.

Because the spin and ppin sectors belong to different irreducible representations of $SU_{spin}(2) \otimes SU_{ppin}(2)$, we have $\langle t_a | \mathbf{S} | \tau_b \rangle = 0$ and so on. It follows that $\langle t_a | H_D | \tau_b \rangle =$ 0 for any *a* and *b*. Therefore, the spin and ppin sectors are decoupled completely as far as the direct interaction is concerned. These two sectors are mixed only by the SU(4)- noninvariant part of the Coulomb exchange interaction. In the SU(4)-invariant regime $(d \to 0)$ the mixing between the spin and ppin sectors can be neglected.

IV. EFFECTIVE HAMILTONIAN

From the microscopic Hamiltonian (2.18) we construct a Landau-site Hamiltonian at $\nu = 2$ in terms of Schwinger bosons. We then construct a field-theoretical Hamiltonian in the continuum limit. This can be done straightforwardly[12] when Landau sites are taken on lattice points of a von Neumann lattice[22, 23, 24].

Spin Sector: The spin sector is spanned by the spintriplet and ppin-singlet states. Namely, the spin operator \boldsymbol{S} and the ppin operator \boldsymbol{P} act only on the states $|t_{\uparrow}\rangle$, $|t_0\rangle$ and $|t_{\downarrow}\rangle$ at each site. Hence, within the sector they are expressed as

$$S_{a}(i) \stackrel{\circ}{=} \sum_{rs} {}_{i} \langle t_{r} | S_{a} | t_{s} \rangle_{i} t_{r}^{\dagger}(i) t_{s}(i),$$

$$P_{a}(i) \stackrel{\circ}{=} \sum_{rs} {}_{i} \langle t_{r} | P_{a} | t_{s} \rangle_{i} t_{r}^{\dagger}(i) t_{s}(i),$$

$$S_{a} P_{b}(i) \stackrel{\circ}{=} \sum_{rs} {}_{i} \langle t_{r} | S_{a} P_{b} | t_{s} \rangle_{i} t_{r}^{\dagger}(i) t_{s}(i).$$
(4.1)

With the definitions (2.10) it is calculated that

$$\langle t_r | S_a | t_s \rangle = (\hat{\tau}_a)_{rs}, \quad \langle t_r | P_a | t_s \rangle = 0, \quad \langle t_r | S_a P_b | t_s \rangle = 0,$$
(4.2)

where $\hat{\tau}_a$ are the SU(2) generators in the adjoint representation,

$$\widehat{\boldsymbol{\tau}} \equiv \left\{ \frac{1}{\sqrt{2}} \begin{pmatrix} 0 & 1 & 0 \\ 1 & 0 & 1 \\ 0 & 1 & 0 \end{pmatrix}, \frac{1}{\sqrt{2}} \begin{pmatrix} 0 & -i & 0 \\ i & 0 & -i \\ 0 & i & 0 \end{pmatrix}, \begin{pmatrix} 1 & 0 & 0 \\ 0 & 0 & 0 \\ 0 & 0 & -1 \end{pmatrix} \right\}.$$
(4.3)

It follows that

$$S_a \stackrel{\circ}{=} \widehat{S}_a \equiv t^{\dagger} \widehat{\tau}_a t, \quad P_a \stackrel{\circ}{=} 0, \quad S_a P_b \stackrel{\circ}{=} 0, \quad (4.4)$$

where $\mathbf{t}(i) = (t_{\uparrow}(i), t_0(i), t_{\downarrow}(i))$, and $\widehat{\mathbf{S}}$ is the spin-1 operator.

The Landau-site Hamiltonians (2.13) and (2.17) amount to

$$H \stackrel{\circ}{=} -2\sum_{\langle i,j\rangle} J_{ij}\widehat{\boldsymbol{S}}(i) \cdot \widehat{\boldsymbol{S}}(j) - \sum_{i=1}^{N_{\Phi}} \Delta_{\mathbf{Z}}\widehat{S}_{z}(i).$$
(4.5)

The continuum limit yields the Hamiltonian density

$$\mathcal{H}^{\text{eff}} = J \partial_k \widehat{\boldsymbol{S}}(\boldsymbol{x}) \cdot \partial_k \widehat{\boldsymbol{S}}(\boldsymbol{x}) - \frac{\Delta_Z}{2\pi \ell_B^2} \widehat{S}_z(\boldsymbol{x}), \qquad (4.6)$$

where J is the spin stiffness,

$$J = \frac{1}{16\sqrt{2\pi}} \frac{e^2}{4\pi\varepsilon\ell_B}.$$
(4.7)

The Hamiltonian describes essentially the "monolayer" QH ferromagnet at the boson filling factor $\nu_B = 1$.

Ppin Sector: The ppin sector is spanned by the spinsinglet and ppin-triplet states. Namely, the spin operator \boldsymbol{S} and the ppin operator \boldsymbol{P} act only on the states $|\tau_+\rangle$, $|\tau_0\rangle$ and $|\tau_-\rangle$ at each site. Hence, within the sector they are expressed as

$$S_{a}(i) \stackrel{\circ}{=} \sum_{rs} {}_{i} \langle \tau_{r} | S_{a} | \tau_{s} \rangle_{i} \tau_{r}^{\dagger}(i) \tau_{s}(i),$$

$$P_{a}(i) \stackrel{\circ}{=} \sum_{rs} {}_{i} \langle \tau_{r} | P_{a} | \tau_{s} \rangle_{i} \tau_{r}^{\dagger}(i) \tau_{s}(i),$$

$$S_{a} P_{b}(i) \stackrel{\circ}{=} \sum_{rs} {}_{i} \langle \tau_{r} | S_{a} P_{b} | \tau_{s} \rangle_{i} \tau_{r}^{\dagger}(i) \tau_{s}(i), \qquad (4.8)$$

with

$$\langle \tau_r | S_a | \tau_s \rangle = 0, \quad \langle \tau_r | P_a | \tau_s \rangle = (\hat{\tau}_a)_{rs}, \quad \langle \tau_r | S_a P_b | \tau_s \rangle = 0.$$
(4.9)

It follows that

$$S_a \stackrel{\circ}{=} 0, \quad P_a \stackrel{\circ}{=} \widehat{P}_a \equiv \boldsymbol{\tau}^{\dagger} \widehat{\tau}_a \boldsymbol{\tau}, \quad S_a P_b \stackrel{\circ}{=} 0, \qquad (4.10)$$

where $\boldsymbol{\tau}(i) = (\tau_+(i), \tau_0(i), \tau_-(i))$, and $\hat{\boldsymbol{P}}$ is the ppin-1 operator.

The Landau-site Hamiltonians (2.13) and (2.17) amount to

$$H \stackrel{\circ}{=} -2\sum_{\langle ij\rangle} J_{ij}^{d} \{ \widehat{\boldsymbol{P}}(i) \cdot \widehat{\boldsymbol{P}}(j) \}_{xy} - 2\sum_{\langle ij\rangle} J_{ij} \widehat{P}_{z}(i) \widehat{P}_{z}(j)$$
$$+ \sum_{i} \left(-\Delta_{\text{SAS}} \widehat{P}_{x}(i) + \varepsilon_{\text{cap}} \widehat{P}_{z}(i) \widehat{P}_{z}(i) \right).$$
(4.11)

The continuum limit yields

$$\mathcal{H}^{\text{eff}} = J^d \big\{ \partial_k \widehat{\boldsymbol{P}}(\boldsymbol{x}) \cdot \partial_k \widehat{\boldsymbol{P}}(\boldsymbol{x}) \big\}_{xy} + J \partial_k \widehat{P}_z(\boldsymbol{x}) \cdot \partial_k \widehat{P}_z(\boldsymbol{x}) + \frac{1}{2\pi \ell_B^2} \big(-\Delta_{\text{SAS}} \widehat{P}_x(\boldsymbol{x}) + \varepsilon_{\text{cap}} \widehat{P}_z^2(\boldsymbol{x}) \big), \qquad (4.12)$$

where J^d is the ppin stiffness,

$$J^{d} \equiv J \left(-\sqrt{\frac{2}{\pi}} \frac{d}{\ell_{B}} + \left(1 + \frac{d^{2}}{\ell_{B}^{2}}\right) e^{d^{2}/2\ell_{B}^{2}} \left\{ 1 - \operatorname{erf}(d/\sqrt{2\ell_{B}}) \right\} \right)$$
(4.13)

and $\varepsilon_{\rm cap}$ is the capacitance parameter (2.16).

V. SOFT MODES

We analyze soft waves based on the field-theoretical Hamiltonian derived in the previous section.

Spin Sector: The spin-1 field $\widehat{S}(x)$ is parametrized as

$$\widehat{\boldsymbol{S}}(\boldsymbol{x}) = (\sigma, \sqrt{1 - \sigma^2} \sin \vartheta, \sqrt{1 - \sigma^2} \cos \vartheta), \qquad (5.1)$$

where $\sigma = \sigma(\boldsymbol{x})$ and $\vartheta = \vartheta(\boldsymbol{x})$ are two real fields. The SU(2) algebra reads

$$\bar{\rho}_B[\widehat{S}_a(\boldsymbol{x}), \widehat{S}_b(\boldsymbol{y})] = i\varepsilon_{abc}\widehat{S}_c(\boldsymbol{x})\delta(\boldsymbol{x}-\boldsymbol{y}), \qquad (5.2)$$

where $\bar{\rho}_B = 1/2\pi \ell_B^2$ is the average density of Schwinger bosons. This is realized field theoretically when the fields $\sigma(\boldsymbol{x})$ and $\vartheta(\boldsymbol{x})$ satisfy the commutation relation

$$\bar{\rho}_B[\sigma(\boldsymbol{x}), \vartheta(\boldsymbol{y})] = i\delta(\boldsymbol{x} - \boldsymbol{y}).$$
(5.3)

The dynamical fields are $\sigma(\boldsymbol{x})$ and $\vartheta(\boldsymbol{x})$.

We consider a small fluctuation of the spin field $\hat{S}(x)$ around the classical ground state $\hat{S} = (0, 0, 1)$, by expanding (5.1) up to the second order as

$$\widehat{\boldsymbol{S}}_{wav}(\boldsymbol{x}) = \left(\sigma(\boldsymbol{x}), \vartheta(\boldsymbol{x}), 1 - \frac{1}{2}\sigma(\boldsymbol{x})^2 - \frac{1}{2}\vartheta(\boldsymbol{x})^2\right). \quad (5.4)$$

Substituting this into the Hamiltonian density (4.6), we find

$$\mathcal{H}^{\text{eff}} = J \left[(\partial_k \vartheta(\boldsymbol{x}))^2 + (\partial_k \sigma(\boldsymbol{x}))^2 \right] + \frac{\Delta_Z}{4\pi \ell_B^2} \left[\vartheta(\boldsymbol{x})^2 + \sigma(\boldsymbol{x})^2 \right]$$
(5.5)

It describes the spin wave of t-bosons. The coherence length is given by

$$\xi_{\rm spin} = \ell_B \sqrt{\frac{4\pi J}{\Delta_Z}},\tag{5.6}$$

which is made finite by the Zeeman effect.

We study the physical meaning of the spin wave of t-bosons by considering the following t-boson state[25],

$$|t\rangle = \prod_{\boldsymbol{x}} \left[\frac{1}{1+|\zeta|^2} \left(|t_+\rangle + \sqrt{2}\zeta|t_0\rangle + \zeta^2|t_-\rangle \right) \right]_{\boldsymbol{x}}, \quad (5.7)$$

where

$$\zeta(\boldsymbol{x}) = \frac{1}{2} \big(\sigma(\boldsymbol{x}) + i\vartheta(\boldsymbol{x}) \big).$$
 (5.8)

It gives $\langle t | \hat{\boldsymbol{S}} | t \rangle = \hat{\boldsymbol{S}}_{wav}(\boldsymbol{x})$, where $\hat{\boldsymbol{S}}$ is defined by (4.4) while $\hat{\boldsymbol{S}}_{wav}(\boldsymbol{x})$ is the spin field (5.4) for the soft wave.

Using the spin wave state (5.7), we calculate the expectation value of the spin operator (2.10) in the front layer and back layer separately,

$$\langle t | \boldsymbol{S}_{f} | t \rangle = \langle t | \boldsymbol{S}_{b} | t \rangle = \frac{1}{2} \widehat{\boldsymbol{S}}_{wav}(\boldsymbol{x}).$$
 (5.9)

It implies that the spin wave of t-bosons is comprised of two spin waves of electrons realized simultaneously in the two layers (Fig.1). We call it the spin biwave. See also Section VIII.

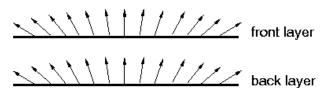


FIG. 1: A spin wave of *t*-bosons is comprised of two spin waves of electrons simultaneously realized in the two layers.

as $\frac{\text{Ppin Sector:}}{\text{as}}$ The ppin-1 field $\widehat{P}(x)$ is parametrized

$$\widehat{\boldsymbol{P}}(\boldsymbol{x}) = (\sqrt{1 - \sigma^2} \cos \vartheta, -\sqrt{1 - \sigma^2} \sin \vartheta, \sigma), \quad (5.10)$$

where σ represents the density difference between the two layers; ϑ represents the conjugate phase of the τ -boson field. They satisfy the commutation relation (5.3). We consider a small fluctuation of the ppin $\hat{\boldsymbol{P}}(\boldsymbol{x})$ around the classical ground state[26] $\hat{\boldsymbol{P}} = (1, 0, 0)$,

$$\widehat{\boldsymbol{P}}_{\text{wav}}(\boldsymbol{x}) = \left(1 - \frac{1}{2}\sigma(\boldsymbol{x})^2 - \frac{1}{2}\vartheta(\boldsymbol{x})^2, -\vartheta(\boldsymbol{x}), \sigma(\boldsymbol{x})\right).$$
(5.11)

Substituting this into the Hamiltonian (4.12), we find the Hamiltonian density

$$\mathcal{H}^{\text{eff}} = J^d (\partial_k \vartheta)^2 + J (\partial_k \sigma)^2 + \frac{\Delta_{\text{SAS}}}{4\pi \ell_B^2} \vartheta^2 + \frac{\Delta_{\text{SAS}} + 2\varepsilon_{\text{cap}}}{4\pi \ell_B^2} \sigma^2$$
(5.12)

The coherence lengths read

$$\xi_{\rm ppin}^{\vartheta} = \ell_B \sqrt{\frac{4\pi J^d}{\Delta_{\rm SAS}}}, \quad \xi_{\rm ppin}^{\sigma} = \ell_B \sqrt{\frac{4\pi J}{2\varepsilon_{\rm cap} + \Delta_{\rm SAS}}}.$$
(5.13)

They are quite similar to those in the $\nu = 1$ BLQH state[12]. The different coherence lengths for σ and ϑ reflect that the ground state of the ppin mode is a squeezed state also at $\nu = 2$.

We study the physical meaning of the ppin wave of τ -bosons by considering the following τ -boson state[25],

$$|\tau\rangle = \prod_{x} \left[\frac{1}{2(1+|\zeta|^2)} \left((1+\zeta)^2 |\tau_+\rangle + \sqrt{2}(1-\zeta^2) |\tau_0\rangle + (1-\zeta)^2 |\tau_-\rangle \right) \right]_{x}$$
(5.14)

with (5.8). Using this state we find $\langle \tau | \hat{\boldsymbol{P}} | \tau \rangle = \hat{\boldsymbol{P}}_{wav}(\boldsymbol{x})$, where $\hat{\boldsymbol{P}}$ is defined by (4.10) and $\hat{\boldsymbol{P}}_{wav}(\boldsymbol{x})$ is the ppin field (5.11). Using the τ -boson state (5.14), we calculate the expectation value of the ppin operator (2.10) in the frontlayer and backlayer, $\langle \boldsymbol{P}_{\uparrow} \rangle = \langle \boldsymbol{P}_{\downarrow} \rangle = \frac{1}{2} \hat{\boldsymbol{P}}_{wav}(\boldsymbol{x})$. It implies the the ppin wave of τ -bosons is comprised of two ppin waves of electrons realized simultaneously in the upspin and down-spin states. We call it the ppin biwave. See also Section VIII.

VI. TUNNELING CURRENT

The Josephson-like tunneling current is expected[10] in the BLQH state at $\nu = 1$. We examine whether such a coherent tunneling may occur also in the ppin sector of the BLQH state at $\nu = 2$. Coherent tunneling occurs via the ppin mode (σ, ϑ) according to the Heisenberg equations of motion,

$$i\hbar\partial_t\sigma = [\sigma, H^{\text{eff}}], \qquad i\hbar\partial_t\vartheta = [\vartheta, H^{\text{eff}}], \qquad (6.1)$$

with the commutation relation (5.3). When the QH current \mathcal{J}_{QH} is feeded to the back layer and extracted from the front layer, the equations of motion turn out to be

$$\hbar\partial_t \sigma = -4\pi \ell_B^2 J^d \nabla^2 \vartheta + \Delta_{\rm SAS} \sqrt{1 - \sigma^2} \sin \vartheta - \frac{4\pi \hbar \ell_B^2}{\nu e} \frac{\mathcal{J}_{\rm QH}}{L}$$
(6.2)

$$\hbar \partial_t \vartheta = 4\pi \ell_B^2 J \nabla^2 \sigma - \nu \varepsilon_{\rm cap} \sigma - \Delta_{\rm SAS} \frac{\sigma \cos \vartheta}{\sqrt{1 - \sigma^2}}, \qquad (6.3)$$

where $\nu = 2$: *L* is the length of the sample over which the QH current tunnels between the two layers [Fig.2]. Note that we have the same set of equations with $\nu = 1$ in the $\nu = 1$ BLQH system[27].

The physical meaning of these equations are as follows. The charges and the currents on the two layers are[2]

$$\mathcal{J}_0^{\mathrm{f}} = -e\bar{\rho}_B(1+\sigma), \qquad \mathcal{J}_0^{\mathrm{b}} = -e\bar{\rho}_B(1-\sigma), \qquad (6.4)$$

$$\mathcal{J}_{k}^{\mathrm{f}} = \frac{eJ^{a}}{\hbar} \partial_{k} \vartheta, \qquad \qquad \mathcal{J}_{k}^{\mathrm{b}} = -\frac{eJ^{a}}{\hbar} \partial_{k} \vartheta, \qquad (6.5)$$

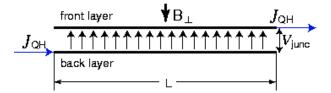


FIG. 2: Coherent tunneling of electrons occurs via the ppin mode (σ, ϑ) .

while the tunneling current is [2]

$$\mathcal{J}_z = \frac{\nu e d\Delta_{\text{SAS}}}{4\pi\hbar\ell_B^2} \sqrt{1-\sigma^2}\sin\vartheta.$$
(6.6)

From the current conservation

$$\partial_t \mathcal{J}_0^{\mathrm{f}} = \partial_k \mathcal{J}_k^{\mathrm{f}} - \partial_z \mathcal{J}_z, \quad \partial_t \mathcal{J}_0^{\mathrm{b}} = \partial_k \mathcal{J}_k^{\mathrm{b}} + \partial_z \mathcal{J}_z, \quad (6.7)$$

we find the relation

$$\mathcal{J}_{z} = \frac{\nu e d}{4\pi\hbar\ell_{B}^{2}} \left(\hbar\partial_{t}\sigma + 4\pi\ell_{B}^{2}J^{d}\boldsymbol{\nabla}^{2}\vartheta\right) + \frac{d}{L}\mathcal{J}_{\mathrm{QH}},\qquad(6.8)$$

where use was made of (6.2).

To investigate the physical meaning of (6.3) let us make a thought experiment[2] to move electrons from the back layer to the front layer at the position \boldsymbol{x} . The charge transfer $\delta \rho_e$ makes a work δE if the voltage difference V_{junc} is present in the junction, $\delta E = V_{\text{junc}} \delta \rho_e$. Here, $\delta \rho_e = -e\delta\sigma(\boldsymbol{x})\bar{\rho}_B$ and δE is the change of the energy. Consequently,

$$eV_{\text{junc}} = -\frac{1}{\bar{\rho}_B} \frac{\delta \int d^2 x \mathcal{H}^{\text{eff}}(\boldsymbol{x})}{\delta \sigma(\boldsymbol{x})} = \hbar \partial_t \vartheta(\boldsymbol{x}), \qquad (6.9)$$

which is nothing but (6.3).

The ground state is given by $\sigma = 0$ and $\vartheta = \vartheta_0$ with a fixed angle ϑ_0 . The tunneling current is derived from (6.8) and (6.2),

$$\mathcal{J}_z = \frac{\nu e d \Delta_{\text{SAS}}}{4\pi \hbar \ell_B^2} \sin \vartheta_0 = \frac{d}{L} \mathcal{J}_{\text{QH}}, \qquad (6.10)$$

where $\nu = 1$ in the $\nu = 1$ and $\nu = 2$ in the $\nu = 2$ system. Thus the angle ϑ_0 is determined by the QH current \mathcal{J}_{QH} . The tunneling current at $\nu = 2$ is twice as large as that at $\nu = 1$. The voltage between the two layers vanishes in the ground state,

$$eV_{\text{junc}} = \hbar\partial_t \vartheta_0 = 0. \tag{6.11}$$

Hence, electrons tunnel between the two layers coherently as a part of the QH current in the ground state. This is a supercurrent, reminiscent of the dc Josephson current in superconductor. In the $\nu = 1$ BLQH system electrons tunnel between the two layers coherently with charge e, while in the $\nu = 2$ BLQH system τ -bosons tunnel between the two layers coherently with charge 2e.

VII. TOPOLOGICAL EXCITATIONS

Charged excitations are spin skyrmions[3] in monolayer QH ferromagnets. They are topological solitons in the O(3) nonlinear sigma model. The existence of skyrmions is based on the topological reasoning. It is argued as follows. The dynamical field of the nonlinear sigma model is the O(3) spin field S(x). Since it takes value in the 2sphere S², the topological stability is guaranteed based on the theorem $\pi_2(S^2) = Z$, implying that the second homotopy class of S² is the set of integers $Z = \{0, \pm 1, \pm 2, \cdots\}$. In this section, using the semiclassical approximation we study topological excitations in the $\nu = 2$ BLQH system.

Spin Sector: The exchange Hamiltonian (4.6) is the O(3) nonlinear sigma model. It allows skyrmion excitations. The skyrmion configuration is required to approach the classical ground state $\hat{\mathbf{S}} = (0, 0, 1)$ as $r = \sqrt{x^2 + y^2} \rightarrow \infty$ to have a finite energy. A skyrmion is characterized by the topological charge Q_{sky} with

$$Q_{\rm sky} = \int d^2 x J_{\rm sky}^0(\boldsymbol{x}), \qquad (7.1)$$

where $J_{\rm sky}^0(\boldsymbol{x})$ is the topological charge density,

$$J_{\rm sky}^{0}(\boldsymbol{x}) \equiv -\frac{1}{8\pi} \epsilon_{ij} \widehat{\boldsymbol{S}}(\boldsymbol{x}) \cdot [\partial_{i} \widehat{\boldsymbol{S}}(\boldsymbol{x}) \times \partial_{j} \widehat{\boldsymbol{S}}(\boldsymbol{x})].$$
(7.2)

We now parametrize the spin-1 field as

$$\widehat{\boldsymbol{S}}(\boldsymbol{x}) = \left(\sqrt{1 - \sigma(\boldsymbol{x})^2} \cos \vartheta(\boldsymbol{x}), \sqrt{1 - \sigma(\boldsymbol{x})^2} \sin \vartheta(\boldsymbol{x}), \sigma(\boldsymbol{x})\right)$$
(7.3)

A skyrmion configuration with topological charge q is given by

$$\sigma(\boldsymbol{x}) = \frac{r^{2q} - \kappa^{2q}}{r^{2q} + \kappa^{2q}}, \qquad \vartheta(\boldsymbol{x}) = q\theta, \tag{7.4}$$

where $z \equiv x + iy = re^{-i\theta}$ and κ is a real parameter representing the skyrmion size. The topological charge reads $Q_{\text{sky}} = \int d^2x \ d\sigma(\mathbf{x}) \wedge d\vartheta(\mathbf{x}) = q$. The skyrmion configuration approaches the polarized ground state $\widehat{\mathbf{S}}(\mathbf{x}) = (0, 0, 1)$ as $r \to \infty$ or $\sigma \to 1$.

Due to the spin-charge entanglement in the lowest Landau level, the *t*-boson density $\rho_B(\mathbf{x}) \equiv t^{\dagger}(\mathbf{x})t(\mathbf{x})$ must satisfy the soliton equation[28],

$$\rho_B(\boldsymbol{x}) - \bar{\rho}_B - \frac{1}{4\pi} \boldsymbol{\nabla}^2 \ln \rho_B(\boldsymbol{x}) = -J_{\rm sky}^0(\boldsymbol{x}).$$
(7.5)

We give a discussion on the soliton equation (7.5) in Section VIII.

The physical meaning of the *t*-boson skyrmion reads as follows. The *t*-boson state which yields the skyrmion configuration (7.3) with topological charge q is given by [25]

$$|\Psi\rangle = \prod_{\boldsymbol{x}} \left[\frac{1}{|z|^{2q} + \kappa^{2q}} \left((z^{2q}|t_+) + \sqrt{2}z^q \kappa^q |t_0\rangle + \kappa^{2q}|t_-\rangle \right) \right]_{\boldsymbol{x}}$$
(7.6)

It is easy to find that $\langle \Psi | \hat{\boldsymbol{S}} | \Psi \rangle = \hat{\boldsymbol{S}}(\boldsymbol{x})$, where $\hat{\boldsymbol{S}}$ is defined by (4.4), and $\hat{\boldsymbol{S}}(\boldsymbol{x})$ is the skyrmion configuration (7.3). Using the *t*-boson skyrmion state (7.6), we take the expectation values of the electron spin operators \boldsymbol{S}_f , \boldsymbol{S}_b and the electron density operators ρ_f , ρ_b in each layers. They are related to the *t*-boson skyrmion configuration (7.3) by $\langle \Psi | \boldsymbol{S}_f | \Psi \rangle = \langle \Psi | \boldsymbol{S}_b | \Psi \rangle = \frac{1}{2} \hat{\boldsymbol{S}}(\boldsymbol{x})$, and $\langle \Psi | \rho_f | \Psi \rangle = \langle \Psi | \rho_b | \Psi \rangle = \rho_B(\boldsymbol{x})$.

Lowest energy skyrmions are t-boson skyrmions with unit topological charge, $Q_{sky} = 1$. They are most likely to be excited thermally. Because one t-boson is made of two electrons, $\rho(\mathbf{x}) = 2\rho_B(\mathbf{x})$, where $\rho(\mathbf{x})$ is the electron density, one t-boson skyrmion has electric charge 2e,

$$Q_e = -e \int d^2 x [\rho(\mathbf{x}) - \rho_0] = 2e \int d^2 x J_{\rm sky}^0(\mathbf{x}) = 2e,$$
(7.7)

according to the soliton equation (7.5). The *t*-boson skyrmion is comprised of two monolayer-skyrmions each of which has the electric charge e (Fig.3). Hence, we call it the spin biskyrmion. See also Section VIII.

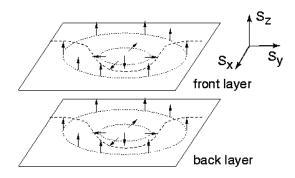


FIG. 3: A *t*-boson skyrmion is comprised of two spin skyrmion each of which has the electric charge e and is excited in the front or back layer.

Ppin Sector: The exchange Hamiltonian (4.12) is the anisotropic O(3) nonlinear sigma model. The τ -boson skyrmion configuration which has the topological charge q is given by

$$\widehat{\boldsymbol{P}}(\boldsymbol{x}) = (\sigma(\boldsymbol{x}), \sqrt{1 - \sigma(\boldsymbol{x})^2} \cos \vartheta(\boldsymbol{x}), \sqrt{1 - \sigma(\boldsymbol{x})^2} \sin \vartheta(\boldsymbol{x}))$$
(7.8)

with (7.4). The τ -boson skyrmion approaches the classical ground state $\widehat{\boldsymbol{P}} = (1,0,0)$ as $r \to \infty$ or $\sigma \to 1$. The τ -boson density $\rho_B(\boldsymbol{x}) \equiv \tau^{\dagger}(\boldsymbol{x})\tau(\boldsymbol{x})$ satisfies the same soliton equation (7.5) as in the spin case.

The physical meaning of the τ -boson skyrmion is understood precisely as in the spin sector. The τ -boson state which yields the τ -boson skyrmion structure (7.8) is given by [25]

$$\begin{split} |\Psi\rangle &= \prod_{x} \left[\frac{1}{2(|z|^{2q} + \kappa^{2q})} \left((z^{q} + \kappa^{q})^{2} |\tau_{+}\rangle \right. \\ &+ \sqrt{2} (z^{2q} - \kappa^{2q}) |\tau_{0}\rangle + (z^{q} - \kappa^{q})^{2} |\tau_{-}\rangle \right) \right]_{x} . \end{split}$$
(7.9)

This state satisfies the relation $\langle \Psi | \hat{P} | \Psi \rangle = \hat{P}(\boldsymbol{x})$. Using the τ -boson skyrmion state (7.9), we find $\langle \Psi | \boldsymbol{P}_{\uparrow} | \Psi \rangle =$ $\langle \Psi | \boldsymbol{P}_{\downarrow} | \Psi \rangle = \frac{1}{2} \hat{P}(\boldsymbol{x})$ and $\langle \Psi | \rho_{\uparrow} | \Psi \rangle = \langle \Psi | \rho_{\downarrow} | \Psi \rangle = \rho_B(\boldsymbol{x})$. The τ -boson skyrmion with unit topological charge has electric charge 2e. It is comprised of two ppin skyrmions in the up-spin and down-spin state (Fig.4), each of which has the electric charge e. Hence, we call it the ppin biskyrmion. See also Section VIII.

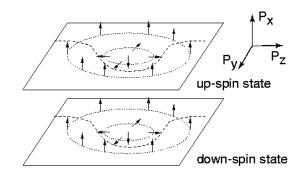


FIG. 4: A τ -boson biskyrmion is comprised of two ppin skyrmions each of which has the electric charge e and is excited in the up-spin or down-spin state.

VIII. CP³ FIELD

We employ the composite boson (CB) theory of quantum Hall ferromagnets [8, 28] by attaching flux quanta to electrons [29, 30, 31] in order to make a further study of the soft modes and topological excitations. The CB field $\phi^{\sigma}(\boldsymbol{x})$ is defined by making a singular phase transformation to the electron field $\psi^{\sigma}(\boldsymbol{x})$,

$$\phi^{\sigma}(\boldsymbol{x}) = e^{-ie\Theta(\boldsymbol{x})}\psi^{\sigma}(\boldsymbol{x}), \qquad (8.1)$$

where the phase field $\Theta(\mathbf{x})$ is subject to the relation $\varepsilon_{ij}\partial_i\partial_j\Theta(\mathbf{x}) = \Phi_{\rm D}\rho_B(\mathbf{x})$ at $\nu = 2$. We introduce the normalized CB field $n^{\sigma}(\mathbf{x})$ by

$$\phi^{\sigma}(\boldsymbol{x}) = \sqrt{\rho_B(\boldsymbol{x})} \ n^{\sigma}(\boldsymbol{x}). \tag{8.2}$$

Then, the field $n^{\sigma}(\boldsymbol{x})$ obeys the constraint

$$\boldsymbol{n}^{\dagger}(\boldsymbol{x})\boldsymbol{n}(\boldsymbol{x}) = \sum_{\sigma} n^{\sigma\dagger}(\boldsymbol{x})n^{\sigma}(\boldsymbol{x}) = 2. \quad (8.3)$$

Such a field is the CP^3 field[32] though the normalization is unconventional. We come back to this point in Section IX: See (9.4) and a comment below it. **Spin Sector**: The spin sector consists of three states created by operating the following three operators from the vacuum $|0\rangle$,

$$u_{\uparrow}(\boldsymbol{x}) = \mathcal{N}n^{f\uparrow}(\boldsymbol{x})n^{b\uparrow}(\boldsymbol{x}),$$

$$u_{0}(\boldsymbol{x}) = \frac{\mathcal{N}}{\sqrt{2}} \left(n^{f\uparrow}(\boldsymbol{x})n^{b\downarrow}(\boldsymbol{x}) + n^{f\downarrow}(\boldsymbol{x})n^{b\uparrow}(\boldsymbol{x})\right),$$

$$u_{\downarrow}(\boldsymbol{x}) = \mathcal{N}n^{f\downarrow}(\boldsymbol{x})n^{b\downarrow}(\boldsymbol{x}),$$
(8.4)

where \mathcal{N} is the normalization factor to ensure the normalization in accord with (3.6),

$$u_{\uparrow}^{\dagger}(\boldsymbol{x})u_{\uparrow}(\boldsymbol{x}) + u_{0}^{\dagger}(\boldsymbol{x})u_{0}(\boldsymbol{x}) + u_{\downarrow}^{\dagger}(\boldsymbol{x})u_{\downarrow}(\boldsymbol{x}) = 1.$$
(8.5)

It is easy to see that $\mathcal{N} = 1$ provided that

$$\sum_{\alpha=\uparrow\downarrow} n^{\mathrm{f}\alpha\dagger}(\boldsymbol{x}) n^{\mathrm{f}\alpha}(\boldsymbol{x}) = \sum_{\alpha=\uparrow\downarrow} n^{\mathrm{b}\alpha\dagger}(\boldsymbol{x}) n^{\mathrm{b}\alpha}(\boldsymbol{x}) = 1, \quad (8.6)$$

as in the case for soft waves and skyrmions we now study. The spin-1 field is given by

$$\widehat{S}_a(\boldsymbol{x}) = \boldsymbol{u}^{\dagger}(\boldsymbol{x})\widehat{\tau}_a\boldsymbol{u}(\boldsymbol{x}), \qquad (8.7)$$

where $\hat{\tau}_a$ are given by (4.3), and $\boldsymbol{u} = (u_{\uparrow}, u_0, u_{\downarrow})$.

The classical ground state is given by $\hat{S}_a = (0, 0, 1)$ in terms of the spin-1 field. This is reproduced by the choice of

$$(n^{f\uparrow}, n^{f\downarrow}, n^{b\uparrow}, n^{b\downarrow}) = (1, 0, 1, 0),$$
 (8.8)

or

$$(u_{\uparrow}, u_0, u_{\downarrow}) = (1, 0, 0) \tag{8.9}$$

via the relation (8.7).

The spin-1 field contains two dynamical fields $\sigma(\boldsymbol{x})$ and $\vartheta(\boldsymbol{x})$ as in (5.4) for the soft mode. It is easy to see that the spin-1 field configuration (5.4) is realized up to the second order via the relation (8.7) by choosing

$$(n^{\mathrm{f}\uparrow}, n^{\mathrm{f}\downarrow}, n^{\mathrm{b}\uparrow}, n^{\mathrm{b}\downarrow}) = \frac{1}{\sqrt{1+|\zeta|^2}} (1, \zeta, 1, \zeta), \qquad (8.10)$$

or

$$(u_{\uparrow}, u_0, u_{\downarrow}) = \frac{1}{1 + |\zeta|^2} (1, \sqrt{2}\zeta, \zeta^2).$$
 (8.11)

It is clear in (8.10) that the same spin waves are generated in both layers. The number density of spin-flipped electrons is $\bar{\rho}_B |\zeta(\boldsymbol{x})|^2$ in each layer. The field $\vartheta(\boldsymbol{x})$ is the conjugate phase variable.

Skyrmions are similarly constructed. Let us set

$$(n^{\mathrm{f}\uparrow}, n^{\mathrm{f}\downarrow}, n^{\mathrm{b}\uparrow}, n^{\mathrm{b}\downarrow}) = \frac{1}{\sqrt{|z|^{2q} + \kappa^{2q}}} (z^q, \kappa^q, z^q, \kappa^q),$$
(8.12)

or

$$(u_{\uparrow}, u_0, u_{\downarrow}) = \frac{1}{|z|^{2q} + \kappa^{2q}} (z^{2q}, \sqrt{2}z^q \kappa^q, \kappa^{2q}).$$
(8.13)

This yields the skyrmion configuration (7.3) with (7.4) via the relation (8.7). The bilayer skyrmion (8.12) is made of two monolayer skyrmions,

$$(n^{\dagger\uparrow}, n^{\dagger\downarrow}) = \frac{1}{\sqrt{|z|^{2q} + \kappa^{2q}}} (z^q, \kappa^q),$$

$$(n^{b\uparrow}, n^{b\downarrow}) = \frac{1}{\sqrt{|z|^{2q} + \kappa^{2q}}} (z^q, \kappa^q),$$
 (8.14)

which are excited in the front and back layers, respectively.

The soliton equation (7.5) is derived as in the $\nu = 1$ BLQH system[12]. Any excitation confined to the lowest Landau level is expressed as[8, 28]

$$\phi^{\sigma}(\boldsymbol{x}) = \sqrt{\rho_B(\boldsymbol{x})} n^{\sigma}(\boldsymbol{x}) = e^{\mathcal{A}(\boldsymbol{x})} \omega^{\sigma}(z)$$
(8.15)

in terms of the CB field (8.2), where $\omega^{\sigma}(z)$ is an arbitrary analytic function, and $\mathcal{A}(\boldsymbol{x})$ is an auxiliary field,

$$\boldsymbol{\nabla}^2 \mathcal{A}(\boldsymbol{x}) = 2\pi \big(\rho_B(\boldsymbol{x}) - \bar{\rho}_B \big). \tag{8.16}$$

The holomorphicity of $\omega^{\sigma}(z)$ is a consequence of the requirement that the excitation is confined within the lowest Landau level. It follows from (8.15) that

$$n^{\sigma}(\boldsymbol{x}) = \frac{\sqrt{2}}{\sqrt{\sum |\omega^{\sigma}(\boldsymbol{x})|^2}} \omega^{\sigma}(\boldsymbol{z}).$$
(8.17)

Substituting (8.17) into (8.15), and using (8.16) we find

$$\frac{1}{4\pi}\boldsymbol{\nabla}^2 \ln \rho_B(\boldsymbol{x}) - \rho_B(\boldsymbol{x}) + \bar{\rho}_B = J_{\text{sky}}^0(\boldsymbol{x}), \qquad (8.18)$$

with

$$J_{\rm sky}^0(\boldsymbol{x}) = \frac{1}{4\pi} \boldsymbol{\nabla}^2 \ln \sum_{\sigma} |\omega^{\sigma}(z)|^2.$$
 (8.19)

This is shown to agree with the topological charge (7.2). The condition (8.17) implies that the CP³ field $n^{\sigma}(\boldsymbol{x})$ is an analytic function except for the normalization factor so that the excitation is confined to the lowest Landau level. It plays an important role to decide what are allowed excitations in a genuine BLQH system, as we see in Section IX.

We have argued that one CP^3 skyrmion (8.12) consists of two CP^1 skyrmions (8.14) in the two layers. One CP^3 skyrmion has topological charge q, while each constituent CP^1 skyrmion has also topological charge q. This might sound odd. Let us explain why this is so. We are able to rewrite (8.19) as

$$J_{\rm sky}^0(\boldsymbol{x}) = \frac{1}{2\pi} \varepsilon^{ij} \partial_i K_j(\boldsymbol{x}), \qquad (8.20)$$

where $K_j(\boldsymbol{x}) = -i \sum_{\sigma} n^{\sigma^{\dagger}}(\boldsymbol{x}) \partial_j n^{\sigma}(\boldsymbol{x})$. The topological charge (7.1) is

$$Q_{\rm sky} = \frac{1}{2\pi} \oint dx_j K_j(\boldsymbol{x}). \tag{8.21}$$

It is given by the highest power of z in all components $\omega^{\sigma}(z)$, which is q in the CP³ skyrmion (8.12) and also q in each CP¹ skyrmion (8.14).

Ppin Sector: The ppin sector consists of three states as in (3.7). It is more convenient to use another set of states. The ppin sector is also spanned by

$$|v_{\rm S}\rangle \equiv |{\rm S}^{\uparrow}, {\rm S}^{\downarrow}\rangle, \qquad |v_{0}\rangle \equiv \frac{1}{\sqrt{2}} (|{\rm S}^{\uparrow}, {\rm A}^{\downarrow}\rangle + |{\rm A}^{\uparrow}, {\rm S}^{\downarrow}\rangle),$$
$$|v_{\rm A}\rangle \equiv |{\rm A}^{\uparrow}, {\rm A}^{\downarrow}\rangle, \qquad (8.22)$$

where $|S\rangle$ and $|A\rangle$ are the symmetric and antisymmetric states. They are created by operating the following three operators from the vacuum $|0\rangle$,

$$\begin{aligned} v_{\rm S}(\boldsymbol{x}) &= \mathcal{N} n^{\rm S\uparrow}(\boldsymbol{x}) n^{\rm S\downarrow}(\boldsymbol{x}), \\ v_{0}(\boldsymbol{x}) &= \frac{\mathcal{N}}{\sqrt{2}} \big(n^{\rm S\uparrow}(\boldsymbol{x}) n^{\rm A\downarrow}(\boldsymbol{x}) + n^{\rm A\uparrow}(\boldsymbol{x}) n^{\rm S\downarrow}(\boldsymbol{x}) \big), \\ v_{\rm A}(\boldsymbol{x}) &= \mathcal{N} n^{\rm A\uparrow}(\boldsymbol{x}) n^{\rm A\downarrow}(\boldsymbol{x}), \end{aligned}$$
(8.23)

with

$$n^{\mathbf{S}\alpha}(\boldsymbol{x}) = \frac{1}{\sqrt{2}} \left(n^{\mathbf{f}\alpha}(\boldsymbol{x}) + n^{\mathbf{b}\alpha}(\boldsymbol{x}) \right),$$
$$n^{\mathbf{A}\alpha}(\boldsymbol{x}) = \frac{1}{\sqrt{2}} \left(n^{\mathbf{f}\alpha}(\boldsymbol{x}) - n^{\mathbf{b}\alpha}(\boldsymbol{x}) \right), \qquad (8.24)$$

where $\alpha = \uparrow, \downarrow$. We have introduced the normalization factor \mathcal{N} to ensure the normalization in accord with the constraint

$$v_{\rm S}^{\dagger}(\boldsymbol{x})v_{\rm S}(\boldsymbol{x}) + v_{0}^{\dagger}(\boldsymbol{x})v_{0}(\boldsymbol{x}) + v_{\rm A}^{\dagger}(\boldsymbol{x})v_{\rm A}(\boldsymbol{x}) = 1, \quad (8.25)$$

which replaces (3.13).

The ppin-1 field is given by

$$\widehat{P}_{a}(\boldsymbol{x}) = \boldsymbol{\tau}^{\dagger}(\boldsymbol{x})\widehat{\tau}_{a}\boldsymbol{\tau}(\boldsymbol{x}) = \boldsymbol{v}^{\dagger}(\boldsymbol{x})U^{\dagger}\widehat{\tau}_{a}U\boldsymbol{v}(\boldsymbol{x}), \qquad (8.26)$$

where $\boldsymbol{v} = (v_{\rm S}, v_0, v_{\rm A})$, and

$$U = \frac{1}{2} \begin{pmatrix} 1 & \sqrt{2} & 1\\ \sqrt{2} & 0 & -\sqrt{2}\\ 1 & -\sqrt{2} & 1 \end{pmatrix}.$$
 (8.27)

The classical ground state is $\hat{P}_a = (1, 0, 0)$, or

$$(v_{\rm S}, v_0, v_{\rm A}) = (1, 0, 0),$$
 (8.28)

via the relation (8.26). This is reproduced by the choice of

$$(n^{S\uparrow}, n^{A\uparrow}, n^{S\downarrow}, n^{A\downarrow}) = (1, 0, 1, 0),$$
 (8.29)

via the relation (8.23).

A small excitation on the ground state (8.29) is described by setting

$$(n^{\mathrm{S}\uparrow}, n^{\mathrm{A}\uparrow}, n^{\mathrm{S}\downarrow}, n^{\mathrm{A}\downarrow}) = \frac{1}{\sqrt{1+|\zeta|^2}} (1, \zeta, 1, \zeta), \qquad (8.30)$$

or

$$(v_{\rm S}, v_0, v_{\rm A}) = \frac{1}{\sqrt{1+|\zeta|^2}} (1, \sqrt{2}\zeta, \zeta^2),$$
 (8.31)

which gives rise to (5.11) up to the second order. It is clear that the same ppin waves are generated in the upspin state and the down-spin state.

Skyrmions are similarly constructed. Let us set

$$(n^{\mathrm{S}\uparrow}, n^{\mathrm{A}\uparrow}, n^{\mathrm{S}\downarrow}, n^{\mathrm{A}\downarrow}) = \frac{1}{\sqrt{|z|^{2q} + \kappa^{2q}}} (z^q, \kappa^q, z^q, \kappa^q),$$
(8.32)

or

$$(v_{\rm S}, v_0, v_{\rm A}) = \frac{1}{|z|^{2q} + \kappa^{2q}} (z^{2q}, \sqrt{2}z^q \kappa^q, \kappa^{2q}).$$
(8.33)

This yields the skyrmion configuration (7.8) with (7.4) via the relation (8.26). It is clear in (8.32) that the same ppin skyrmions are generated in the up-spin and downspin states.

IX. TWO MONOLAYER SYSTEMS

It is intriguing that a charged excitation is a biskyrmion at $\nu = 2$. This is because the effective Hamiltonian is described in terms of the spin-1 field in the spin sector as in (4.6) or the ppin-1 field in the ppin sector as in (4.12), where the ground state is a condensed phase of Schwinger bosons. However, it is clear intuitively that a charged excitation is a simple skyrmion excited in one of the two layers even at $\nu = 2$ if the two layers are sufficiently separated. We study what is the criterion for it to be a genuine bilayer system or a set of two monolayer systems.

We first ask why a biskyrmion possessing charge 2e is energetically favored rather than a skyrmion possessing charge e in the $\nu = 2$ BLQH system. We consider topological solitons in the spin sector based on the normalized CB field $\boldsymbol{n}(\boldsymbol{x})$. A simplest biskyrmion is given by (8.12) with q = 1, or

$$(n^{\mathrm{f}\dagger}, n^{\mathrm{f}\downarrow}, n^{\mathrm{b}\dagger}, n^{\mathrm{b}\downarrow}) = \frac{1}{\sqrt{|z|^2 + \kappa^2}} (z, \kappa, z, \kappa).$$
(9.1)

As we have verified, this is the simplest topological soliton in the spin sector with the spin-1 Hamiltonian (4.6), where the spin-1 field \hat{S}_a is constructed with the use of the CP³ field as in (8.7). On the other hand, a skyrmion in the front layer is given by

$$(n^{f\uparrow}, n^{f\downarrow}, n^{b\uparrow}, n^{b\downarrow}) = \frac{1}{\sqrt{|z|^2 + \kappa^2}} (z, \kappa, 0, 0) + (0, 0, 1, 0).$$
(9.2)

However, because it violates the LLL condition (8.17), it does not belong to the lowest Landau level and thus requires a large amount of excitation energy. It is a topological soliton in the system given by the spin- $\frac{1}{2}$ Hamiltonian or the CP¹ theory.

Thus, the criterion is whether the system is described by a \mathbb{CP}^3 field or two \mathbb{CP}^1 fields for the front and back layers separately, though we have the 4-component normalized CB field $n^{\sigma}(\boldsymbol{x})$ for both cases. It is determined by the local gauge symmetry present in the Hamiltonian[12, 13]. Let us examine the direct interaction (2.17). Its symmetry is a direct product of two U(1) symmetries, U[↑](1) \otimes U[↓](1),

$$\begin{pmatrix} \psi^{\mathrm{f}\uparrow}(\boldsymbol{x})\\ \psi^{\mathrm{b}\uparrow}(\boldsymbol{x}) \end{pmatrix} \longrightarrow e^{i\alpha(\boldsymbol{x})} \begin{pmatrix} \psi^{\mathrm{f}\uparrow}(\boldsymbol{x})\\ \psi^{\mathrm{b}\uparrow}(\boldsymbol{x}) \end{pmatrix}, \\ \begin{pmatrix} \psi^{\mathrm{f}\downarrow}(\boldsymbol{x})\\ \psi^{\mathrm{b}\downarrow}(\boldsymbol{x}) \end{pmatrix} \longrightarrow e^{i\beta(\boldsymbol{x})} \begin{pmatrix} \psi^{\mathrm{f}\downarrow}(\boldsymbol{x})\\ \psi^{\mathrm{b}\downarrow}(\boldsymbol{x}) \end{pmatrix}.$$
(9.3)

The exchange interaction (2.13) breaks this into a single U(1) symmetry,

$$\psi^{\sigma}(\boldsymbol{x}) \longrightarrow e^{i\alpha(\boldsymbol{x})}\psi^{\sigma}(\boldsymbol{x}). \tag{9.4}$$

This is the exact local symmetry of the total Hamiltonian. In this case the normalized CB field $n^{\sigma}(\boldsymbol{x})$ is the CP³ field containing 3 independent complex fields[32], because one real field is eliminated by the constraint (8.3) and furthermore the U(1) phase field is not dynamical due to the gauge symmetry (9.4). Topological solitons are biskyrmions.

Now, let us consider a system where the two layers are separated sufficiently so that there are no interlayer exchange interaction $(J_{ij}^d = 0)$ nor the tunneling interaction $(\Delta_{\text{SAS}} = 0)$. Then, the total Hamiltonian is invariant under two local transformations, U^f(1) and U^b(1), which act on electrons on the two layers independently,

$$\begin{pmatrix} \psi^{\dagger\uparrow}(\boldsymbol{x}) \\ \psi^{\dagger\downarrow}(\boldsymbol{x}) \end{pmatrix} \longrightarrow e^{i\alpha(\boldsymbol{x})} \begin{pmatrix} \psi^{\dagger\uparrow}(\boldsymbol{x}) \\ \psi^{\dagger\downarrow}(\boldsymbol{x}) \end{pmatrix},$$

$$\begin{pmatrix} \psi^{b\uparrow}(\boldsymbol{x}) \\ \psi^{b\downarrow}(\boldsymbol{x}) \end{pmatrix} \longrightarrow e^{i\beta(\boldsymbol{x})} \begin{pmatrix} \psi^{b\uparrow}(\boldsymbol{x}) \\ \psi^{b\downarrow}(\boldsymbol{x}) \end{pmatrix}.$$
(9.5)

Because there exist two U(1) gauge symmetries, the field n(x) is no longer the CP³ field. We should introduce a set of two normalized CB fields with the normalization conditions

$$\sum_{\alpha=\uparrow\downarrow} n^{\mathrm{f}\alpha\dagger}(\boldsymbol{x}) n^{\mathrm{f}\alpha}(\boldsymbol{x}) = \sum_{\alpha=\uparrow\downarrow} n^{\mathrm{b}\alpha\dagger}(\boldsymbol{x}) n^{\mathrm{b}\alpha}(\boldsymbol{x}) = 1. \quad (9.6)$$

We have a set of two CP^1 fields rather than one CP^3 field. Topological solitons are skyrmions.

We may also consider a case without the interlayer exchange interaction $(J_{ij}^d \simeq 0)$ but with the tunneling interaction $(\Delta_{\text{SAS}} \neq 0)$. Then, the symmetry (9.5) is broken into the symmetry (9.4). In this case the basic field is the CP³ field. We expect that topological solitons are biskyrmions when the tunneling gap is large.

Topological solitons arise as charged excitations. Their excitation energy is observed as the activation energy,

and its analysis tells us how many spins are flipped by one topological soliton[6]. Kumada et al.[33] made a careful measurement of activation energy by using two bilayer samples with a large tunneling gap ($\Delta_{SAS} \simeq 11$ K) and a small tunneling gap ($\Delta_{\rm SAS} \simeq 1$ K). These two samples have precisely the same sample parameters except for the tunneling gap. They have also measured activation energy in the monolayer limit of the same samples. (The monolaver state is constructed by emptying the back layer by tuning the bias voltage in the bilayer sample. The total electron density in the bilayer system is controlled so that it is precisely twice of that in the monolayer system.) They have found 7 flipped spins in the 1K-sample while 14 flipped spins in the 11K-sample when the Zeeman effect is small (Fig.5). They have confirmed 7 flipped spins in the monolayer limit of both samples. These facts are consistent with our conclusion that biskyrmions are excited in a sample with a large tunneling gap.

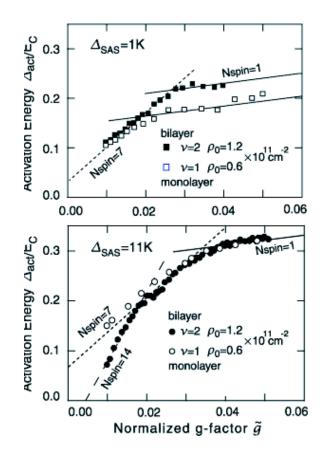


FIG. 5: The activation energy is given in the $\nu = 2$ BLQH state (solid marks) and the $\nu = 1$ monolayer QH state (open marks). The data are taken from Kumada et al.[33]. The vertical axis is the activation energy $\Delta_{\rm act}$ in units of $E_{\rm C}^0 \equiv e^2/4\pi\varepsilon\ell_B$. The horizontal axis is the normalized g-factor $\tilde{g} \equiv \Delta_{\rm Z}/E_{\rm C}^0$. The number of flipped spins is given by the slope of the data N_{spin} = $\partial \Delta_{\rm act}/\partial \tilde{g}$.

X. SUMMARY AND DISCUSSION

In this paper we have investigated soft waves and topological excitations in the spin and ppin sectors of the BLQH system at $\nu = 2$.

In the spin sector the effective Hamiltonian is the O(3) nonlinear sigma model, which is the same as that in the monolayer QH system at $\nu = 1$ with the replacement of the spin- $\frac{1}{2}$ field by the spin-1 field. The excitations are the spin biwave and the spin biskyrmion possessing the electric charge 2e. They are comprised of two corresponding excitations in the two layers. The existence of spin biskyrmions was first suggested in Ref.[2]. They are detectable by measuring the number of flipped spins. A recent experimental result[33] clealy shows that the number of flipped spins at $\nu = 2$ is twice as large as that at $\nu = 1$ in a sample with large Δ_{SAS} .

In the ppin sector the effective Hamiltonian is the

- S. Das Sarma and A. Pinczuk (eds), Perspectives in Quantum Hall Effects (Wiley, 1997).
- [2] Z.F. Ezawa, Quantum Hall Effects: Field Theoretical Approach and Related Topics (World Scientifics, 2000).
- [3] S.L. Sondhi, A. Karlhede, S.A. Kivelson and E.H. Rezayi, Phys. Rev. B 47 (1993) 16419.
- [4] S.E. Barrett, G. Dabbagh, L.N. Pfeiffer, K.W. West and R. Tycko, Phys. Rev. Lett. 74 (1995) 5112.
- [5] E.H. Aifer, B.B. Goldberg and D.A. Broido, Phys. Rev. Lett. **76** (1996) 680.
- [6] A. Schmeller, J.P. Eisenstein, L.N. Pfeiffer and K.W. West, Phys. Rev. Lett. 75 (1995) 4290.
- [7] Z.F. Ezawa, Phys. Rev. B 55 (1997) 7771.
- [8] Z.F. Ezawa, Phys. Rev. Lett. 82 (1999) 3512.
- [9] I.B. Spielman, J.P. Eisenstein, L.N. Pfeiffer and K.W. West, Phys. Rev. Lett. 84 (2000) 5808.
- [10] Z.F. Ezawa and A. Iwazaki, Int. J. Mod. Phys. B 6 (1992) 3205; Phys. Rev. B 47 (1993) 7295; 48 (1993) 15189.
- [11] K. Moon, H. Mori, K. Yang, S.M. Girvin, A.H. MacDonald, L. Zheng, D. Yoshioka and S-C. Zhang, Phys. Rev. B 51 (1995) 5138.
- [12] Z.F. Ezawa and K. Hasebe, cond-mat /0104448
- [13] S. Ghosh and R. Rajaraman, Phys. Rev. B 63 (2000) 035304
- [14] S. Sachdev and R.N. Bhatt, Phys. Rev. B 41 (1990) 9323
- [15] V. Pellegrini, A. Pinczuk, B.S. Dennis, A.S. Plaut, L.N. Pfeiffer and K.W. West, Phys. Rev. Lett 78 (1997) 310.
- [16] A. Sawada, Z.F. Ezawa, H. Ohno, Y. Horikoshi, Y. Ohno, S. Kishimoto, F. Matsukura, M. Yasumoto and A. Urayama, Phys. Rev. Lett 80 (1998) 4534.
- [17] A. Sawada, Z.F. Ezawa, H. Ohno, Y. Horikoshi, A. Urayama, Y. Ohno, S. Kishimoto, F. Matsukura and N. Kumada, Phys. Rev. B. 59 (1999) 14888.
- [18] E. Demler and S. Das Sarma, Phys. Rev. Lett. 82 (1999)

12

anisotropic O(3) nonlinear sigma model, which is the same as that in the BLQH at $\nu = 1$ without the spin degree of freedom, with the replacement of the ppin- $\frac{1}{2}$ field by the ppin-1 field. The excitations are the ppin biwave and the ppin biskyrmion possessing the electric charge 2e. They are comprised of two ppin waves and two ppin skyrmions in the up-spin and down-spin states. The existence of ppin biskyrmions was first pointed out in Ref.[2, 8], which explains the experimental data due to Sawada et al.[16]. We have shown the existence of the Josephson-like current of charge 2e between the two layers in the ppin sector at $\nu = 2$.

Acknowledgement

We would like to thank to Anju Sawada, Norio Kumada and Hiroshi Ishikawa for fruitful discussions.

3895.

- [19] L. Zheng, R.J. Radtke and S. Das Sarma, Phys. Rev. Lett. 78 (1997) 2453.
- [20] S. Das Sarma, S. Sachdev and L. Zheng, Phys. Rev. Lett.
 79 (1997) 917; Phys. Rev. B 58 (1998) 4672.
- [21] W. Greiner and B. Müller, Quantum Mechanics: Symmetries (Springer, 1994), pp. 367–369.
- [22] J. von Neumann, "Mathematical Foundatation of Quantum Mechanics (Princeton Univ. Press, NJ, 1955), pp. 405–407.
- [23] A.M. Perelomov, Teor. Mat. Fiz. 6 (1971) 213.
- [24] V. Bargmann, P. Butera, L. Girardello and J.R. Klauder, Rev. Math. Phys. 2 (1971) 221.
- [25] The wave function on the von Neumann lattice is given just by replacing the coordinate index x by the site index i.
- [26] The classical ground state of the Hamiltonian (4.12) is $\hat{P}_a = (1,0,0)$ with the classical energy $-\Delta_{\text{SAS}}N_{\Phi}$. It is necessary to take into account quantum corrections to recover the quantum-mechanical results in (3.9) and (3.11).
- [27] Z.F. Ezawa, Phys. Rev. B **51** (1995) 11152.
- [28] Z.F. Ezawa and K. Sasaki, J. Phys. Soc. Jap. 68 (1999) 576.
- [29] S.M. Girvin and A.H. MacDonald, Phys. Rev. Lett. 58 (1987) 1252.
- [30] S.C. Zhang, T.H. Hansson and S. Kivelson, Phys. Rev. Lett. 62 (1989) 82.
- [31] N. Read, Phys. Rev. Lett. **62** (1989) 86.
- [32] A. D'Adda, A. Luscher and P. DiVecchia, Nucl. Phys. B 146 (1978) 63.
- [33] N. Kumada, A. Sawada, Z.F. Ezawa, S. Nagahama, H. Azuhata, K. Muraki, T. Saku and Y. Hirayama, J. Phys. Soc. Jap. 69 (2000) 3178.