Effects of dipolar field in the spin dynamics of a Fermi liquid

P. L. Krotkov*

L. D. Landau Institute for Theoretical Physics, Russian Academy of Sciences, 2 Kosygina st., 117334 Moscow, Russia

V. P. Mineev[†]

Départament de Recherche Fondamentale sur la Matière Condensée, Commisariat à l'Énergie Atomique, 17 rue des Martyrs, 38054 Grenoble Cedex 9, France

G. A. Vermeulen[‡]

Centre des Recherches sur les Très Basses Températures, Centre National de la Recherche Scientifique, 25 rue des Martyrs, 38042 Grenoble Cedex 9, France (Dated: January, 20, 2001)

We study spin dynamics of a normal Fermi liquid taking into account the demagnetizing field produced by the spin system itself. Linear solutions of the spin dynamics equations in the form of standing spin waves in a finite volume of liquid are found. At almost all known experimental conditions the influence of demagnetizing field can be satisfactorily described by the first order of perturbation theory. We carried out perturbational calculations for two geometries of experimental cell — spherical and finite-cylindrical. We performed also exact numerical simulations of the spin wave spectra in a spherical cell at an arbitrary strength of the demagnetizing field.

The obtained results are applied to conditions of recent experiments. In the context of the problem of zero-temperature transverse relaxation we calculate the errors to measured transverse relaxation time introduced by the demagnetizing field.

PACS numbers: 67.57.Lm, 67.60.-g, 67.65.+z, 67.80.Jd, 75.30.Ds

I. INTRODUCTION

Spin dynamics of a strongly spin-polarized normal Fermi liquid still captures appreciable theoretical and experimental interest. The main question here is whether the transverse (i.e. in a direction perpendicular to the external field) magnetization excitations are damped at zero temperature.

Polarizing a Fermi liquid creates a gap $\sim \hbar \gamma M/\chi_n$ between the two Fermi energies for spins up and down. Here γ is the gyromagnetic ratio of ³He nuclei, χ_n is the susceptibility of the liquid. Meyerovich has pointed out [1] that the existence of the gap leads to a nonconventional temperature dependence of the transverse relaxation time, $\propto (T^2 + T_a^2)^{-1}$, where T_a is of the order of the gap, and therefore to a damping of the transverse excitations even at zero temperature. This idea has been pursued in several theoretical papers [2], [3], [4] and was contested recently by Fomin [5], who argued that the conclusion of existence of zero-temperature attenuation is drawn from the wrong premises about the ground state of a polarized Fermi-liquid, viz., from treating the quasiparticles between two Fermi levels as excitations. Whereas as long as frequencies ω and energies of inhomogeneity $kv_{\rm F}$ of spin waves are smaller than the gap, these particles should be considered inalienable part of

the ground state.

The results of measurements of spin diffusion coefficients by spin echo experiments in pure 3 He [6], [7] and in solutions of 3 He in 4 He [8], [9] with a spin polarization of a few percent revealed a finite value of $T_{\rm a}$ in a qualitative agreement with the zero-attenuation concept. But the observed $T_{\rm a}$ were several times greater than theoretical estimations in [2], [3], [4]. On the contrary, the recent measurements of linear spin wave damping in dilute 3 He at even higher polarizations [10] are in agreement with Fomin's theory ($T_{\rm a}=0$), although the upper limit for a finite $T_{\rm a}$ set by this experiment (due to the error bars) does not allow to rule out completely the existing theory of zero temperature spin wave damping.

A coherent theory of strongly polarized Fermi liquids based on a properly defined ground state is lacking. On the other hand a proper interpretation of the experimental data for a strongly polarized liquid is itself non-trivial.

The point is that conventionally magnetic field acting on the spins of a liquid is supposed to equal the external field \mathbf{H}^e . In reality the field inside a specimen is well-known to differ from \mathbf{H}^e due to the shape-dependent demagnetizing field proportional to magnetization. Oscillating magnetization thus acts back on itself via the demagnetizing (or dipolar) field. This phenomenon manifests itself as magnetostatic waves in ferrimagnets theoretically described by Kittel [11] and Walker [12]. Walker originally showed that if magnetization \mathbf{M} is supposed to obey the Larmor precession around the internal magnetic field \mathbf{H}^i

$$(\partial_t + \gamma \mathbf{H}^i \times) \mathbf{M} = 0, \tag{1}$$

then because \mathbf{M} and \mathbf{H}^i are related through Maxwell

^{*}Electronic address: krotkov@itp.ac.ru

 $^{^\}dagger Electronic \ address: \ mineev@drfmc.ceng.cea.fr$

[‡]Electronic address: gvermeul@labs.polycnrs-gre.fr; URL: http:

^{//}www-crtbt.polycnrs-gre.fr/he3pol

equations they can self-consistently oscillate only with certain frequencies localized in the range $\sim 2\pi\gamma M$ near the Larmor frequency.

In an interacting Fermi liquid (1) should be replaced with the Leggett system of equations. In the linear approximation, solutions of this system are standing spin wave modes with the widths proportional to the transverse relaxation time. So study of the behavior of the widths of the modes with temperature is one of the possible ways to detect the zero-temperature transverse attenuation.

For weakly-polarized liquids the effects of the demagnetizing field can be discarded. But it is preferable to have strong polarizations in order to increase the predicted temperatures of the attenuation onset. So the effect of polarization has to be taken into consideration for the proper interpretation of the spectra.

A somewhat resembling problem was studied in the 70s in ferrimagnets. deWames and Wolfram [13] considered not the Larmor-precession case (1), but the true Landau-Lifshitz equations of inhomogeneous magnetization dynamics that contain an additional exchange torque term depending on the Laplacian of the magnetization. This term is similar to that arising from the Leggett equations (see Eq. (33) below).

The situation in ferrimagnets and in polarized Fermiliquids belong however to different limiting cases. In ferrimagnets the dipolar field effects — magnetostatic waves — are pronounced and exchange is a perturbation. In a paramagnetic Fermi liquid under conventional experimental conditions, on the contrary, it is the dipolar field whose effect is smaller.

There is another obstacle of transplanting the approach of deWames and Wolfram to our needs. In order to accommodate all the inhomogeneities — both from the Landau-Lifshitz equations and from the Maxwell equations (10) — the resulting differential equation for magnetostatic potential is of the sixth order in spatial derivatives. Though it was manageable in a quasi-1D situation (ferrimagnetic substance yttrium iron garnet YIG is grown as thin films), it becomes virtually intractable in any, even the simplest, 3D geometry.

We have chosen an alternative way, writing out the dipolar part of the internal field \mathbf{H}^i explicitly as an integral of the magnetization, this integral being a general solution of Maxwell differential equations with Maxwell boundary conditions. Thus we work with a closed integro-differential equation directly on magnetization.

An analogous approach to include dipolar field into magnetization dynamics was used by Deville et al. [14] in application to solid bcc 3 He. In this material the dipolar field gives rise to multiple spin echos at times $n\tau$ following two isolated rf pulses at times 0 and τ . Ref. [14] explained this phenomenon quantitatively using a simplified local approximation for the dipolar field valid for a slab infinite in the directions perpendicular to the external field (although this restriction was not properly emphasized in the paper). Later Fomin and Vermeulen [15] utilized the form of the dipolar field term of Ref. [14] to study dipolar corrections to a two-domain coherently precessing structure.

As for linear spin waves, in this local approximation neither the relative positions of the modes nor their half-widths and heights change, and the spectrum only shifts as a whole. The demagnetizing field is by definition shape-dependent and it is erroneous to use the local approximation a priori. We thus start directly from the generalized Leggett equations and study the effects of the demagnetizing field coherently. We specialize to the case of linear spin waves, setting spin echo experiments aside.

A full-blown study including numerical calculations is done only for a spherical shape. For a finite cylinder as well as for a sphere we also made perturbation theory calculations of the changes to the spectra by the demagnetizing field.

We will see that the parameter determining the influence of the demagnetizing field on the spectra of spin waves in a finite cylinder in the first order of perturbation theory is

$$\frac{2\omega_M}{\pi\xi\nabla\omega_L}\frac{\xi}{R}\log\frac{\sqrt{RL}}{\xi},\tag{2}$$

where $\omega_M = 4\pi\gamma M$ characterizes the magnetization density, $\nabla \omega_L$ is the gradient of the Larmor frequency, R is the radius of the cylinder base, L its height and ξ is the wavelength of an Airy-type standing spin wave (see (58)). The quantity $\xi \nabla \omega_L$ gives the average distance between modes in the units of frequency.

For a sphere, an analogous parameter will be

$$\frac{\sqrt{\pi}\omega_M}{4\xi\nabla\omega_L}\sqrt[4]{\frac{\xi}{2R}}.$$
 (3)

The values of these parameters (along with the values of some others appearing below) for several recent spinwave experiments are arranged into Table I. For conditions when dipolar parameter (2) or (3) is smaller than unity one can use perturbation theory to get corrections to the modes frequencies. We see from the table, that only the conditions of Ref. [18] go beyond the domain of applicability of the first order of perturbation theory.

TABLE I: Comparison of the conditions of different spin-wave experiments [10], [16], [17], [18] in pure ³He and in solutions of ³He in ⁴He. From left to right. i) Concentration x of ³He atoms in mixtures (for pure ³He not given). ii) Static magnetization M in the units of the equilibrium magnetization M_0 (6) in the external field; different from 1 only in [10], [18]; for this table M/M_0 for simplicity were taken integer from 1 to the maximal reached value of 5. iii) Larmor frequency $\omega_L/2\pi$, where $\omega_L = \gamma H^e$. iv) The gradient $\nabla H^e = \nabla \omega_L/\gamma$ of external field; v) Mean distance between modes $\xi \nabla \omega_L$ in the units of frequency, ξ being the characteristic spatial distance (58) — the wavelength of Airy type spin wave. vi) $\omega_M = 4\pi\gamma M$ — a characteristic of static magnetization. vii) Radius R, for a box this is half-size, for factually used cylinders it is also roughly the half-height. viii) -x) The three parameters entering the Hamiltonian (125) used for simulations of the eigenvalue problem in a spherical cell, $(\xi/R)^3$ and $\omega_M/2R\nabla\omega_L$ give the relative importance correspondingly of the exchange molecular field and of the demagnetizing field to the gradient of the external field; in a box these parameters lack strict meaning and are presented here in parentheses only for an estimate; C is the regime parameter (7) at a temperature shown for each experiment in the left column. xi) The dipolar parameter (2) (cylinder and box) or (3) (sphere); if it is much smaller than unity it signifies that a perturbation theory can be applied at the conditions of the experiment. The input parameters for the calculations come from various sources [19].

	concen- tration	magneti- zation	Larmor frequency	field gradient	modes distance						dipolar parameter
parameters	x,	$\frac{M}{M_0}$	$\frac{\omega_L}{2\pi}$,	∇H^e ,	$\frac{\xi \nabla \omega_L}{2\pi},$	$\frac{\omega_M}{2\pi}$,	R,	$\frac{\xi}{R}$,	C	$\frac{\omega_M}{2R\nabla\omega_L},$	(2) or (3)
and units	10^{-3}		MHz	$\mathrm{G/sm}$	$_{ m Hz}$	$_{\mathrm{Hz}}$	$_{ m mm}$	$\times 10^{-3}$		$\times 10^{-3}$	$\times 10^{-3}$
pure ³ He in a		1	1	2	122	0.48		(189)	3.7	(0.37)	1.17
rectangular box,	-	1	2	2	97	0.97	1	(150)	7.3	(0.74)	2.5
[16], $T=1$ mK		1	4	2	77	1.93		(119)	14.6	(1.49)	5.5
³ He- ⁴ He in a sphere,	1.82	1	258	3.62	60	9.2	0.4	133	2.5	10.1	38
[17], $T=20~\mathrm{mK}$	0.63	1	258	2.01	30	3.9	0.6	77	3	4.95	28
$^3\mathrm{He}\text{-}^4\mathrm{He}$ in a		1			78.4	23.5		121	9.7	18.1	73
hemisphere, [18],		2			36.2	47.0		96	19	36.3	173
$T=20~\mathrm{mK}$	93	3	341	4	54.4	70.6	0.5	84	29	54.4	288
		4			49.4	94.1		76	39	72.5	413
pure ³ He in		1			21.9	241		6.6	2.3	36	252
a finite		2			17.4	482		5.2	4.5	73	532
cylinder, [18],	-	3	312	5.1	15.2	723	2.0	4.6	6.8	109	809
$T=20~\mathrm{mK}$		4			13.8	963		4.2	9.1	146	1099
		5			12.8	1204		3.9	11	182	1385
$^3\mathrm{He}$ - $^4\mathrm{He}$ in		1			150	23.5		22	9.6	1.7	9.6
a finite		2			119	47.0		17	19	3.4	20
cylinder, [10],	93	3	341	10.6	104	70.6	2.0	15	29	5.1	31
T = 20 mK		4			95	94.6		14	39	6.8	42

The magnitudes of (2) and (3) also give the upper limit of error due to the demagnetizing field to the values extracted from experimentally observed spectra. E.g., for Ref. [10] the error limit of the transverse relaxation time constitutes about 4.2%.

The paper is organized as follows. Sections II and III form the basis needed to comprehend the authors' point of view. In Sec. II the system of basic equations is in-

troduced and linearized for the case of linear spin waves, and also a general relation between spin wave spectra and equations of motion is established. In Sec. III as the simplest application of theory developed we find corrections to the spin wave spectra in a finite cylinder in the first order of perturbation theory using the Hamiltonian derived in Sec. II.

The next Section IV contains similar first order per-

turbational calculations of the dipolar-field corrections to the spin waves spectra in a spherical container.

The results for a sphere are compared to numerical simulations carried out in Section V, where we also calculate spin wave spectra in the regimes of intermediate and strong demagnetizing fields.

In the last Section VI we briefly discuss conclusions.

II. STATEMENT OF THE PROBLEM

A. Basic equations

Spin dynamics of a Fermi liquid is described by the Leggett coupled system of two partial differential equations on the local magnetization $\mathbf{M}(\mathbf{r},t)$ and its current $\mathbf{J}_i(\mathbf{r},t)$ [20]

$$(\partial_t + \gamma \mathbf{B} \times) \mathbf{M} + \partial_i \mathbf{J}_i = 0, \tag{4}$$

$$(\partial_t + \gamma \mathbf{B} \times) \quad \mathbf{J}_i \quad + \frac{w^2}{3} \partial_i (\mathbf{M} - \mathbf{M}_0)$$

$$+ \quad \kappa \frac{\gamma}{\chi_n} \mathbf{M} \times \mathbf{J}_i = -\frac{\mathbf{J}_i}{\tau_1}.$$
(5)

Here **B** is the flux density inside the sample [21], w^2 the renormalized Fermi velocity $w^2 = v_F^2(1 + F_0^a)(1 + F_1^a/3)$ and τ_1 the renormalized relaxation time $\tau_1 = \tau/(1 + F_1^a/3)$. F_0^a and F_1^a are the coefficients of expansion of the antisymmetric part of the Fermi-liquid interaction in the spherical harmonics. The equilibrium magnetization is

$$\mathbf{M}_0 = \chi_n \mathbf{H}^i, \tag{6}$$

where $\mathbf{H}^i = \mathbf{B} - 4\pi \mathbf{M}$ is the internal field.

Spin dynamics equations of a Fermi liquid reduce to the form (4), (5) in either of the regimes — collisionless $C \gg 1$ or hydrodynamic $C \ll 1$, where the regime parameter

$$C = \kappa(\gamma H^i)(M/M_0)\tau_1. \tag{7}$$

The factor M/M_0 takes for the possibility for the polarization M be higher than the equilibrium value M_0 — in experiments [10], [18] M/M_0 varied from 1 to 5.

The condition of applicability of the Leggett equations [20] is that the characteristic scale of spatial inhomogeneity ξ be greater than the quasiparticle mean free path $v_F \tau$ or the magnetic length $v_F \tau/C$ which one is the shorter,

$$\xi \gg \min\left\{v_F \tau, v_F \tau / C\right\}. \tag{8}$$

In the collisionless regime $(C \gg 1)$ the magnetic length $v_F \tau / C$ is the shorter and thus should be smaller than ξ . While in the hydrodynamic regime $(C \ll 1)$ the spatial scale ξ should exceed the mean free path $v_F \tau$.

Eq. (5) contains the torque due to the *local* molecular field $\kappa \mathbf{M}(\mathbf{r},t)/\chi_n$ acting on current $\mathbf{J}_i(\mathbf{r},t)$. The combination of the Fermi-liquid constants F_0^a and F_1^a

$$\kappa = \frac{\frac{1}{3}F_1^a - F_0^a}{1 + F_0^a} \tag{9}$$

measures the strength of the exchange interaction. It vanishes when turning the exchange off.

Leggett originally [20] considered the case of a weakly-polarized sample, wherein $\mathbf{B} = \mathbf{H}^e$ — the external magnetic field at infinity. Generally, the relation between \mathbf{B} and \mathbf{H}^e is to be determined from the conventional boundary value problem of solving the magnetostatic equations in a non-conducting medium

$$\partial \times \mathbf{H} = 0, \quad \partial \mathbf{B} = 0$$
 (10)

with Maxwell boundary conditions of the continuity of B_n and \mathbf{H}_t at the boundary of the sample and of $\mathbf{H} \to \mathbf{H}^e$ at infinity. In (10)

$$\mathbf{H} = \mathbf{B} - 4\pi \mathbf{M}.\tag{11}$$

A general formal solution of (10), (11) satisfying the appropriate boundary conditions is [22]

$$\mathbf{H} = \mathbf{H}^e + \mathbf{H}_{\mathrm{dip}},\tag{12}$$

where

$$\mathbf{H}_{\mathrm{dip}}(\mathbf{r}) = \partial \left(\partial \int \frac{\mathbf{M}(\mathbf{r}')}{|\mathbf{r} - \mathbf{r}'|} d^3 \mathbf{r}' \right)$$
(13)

is called the dipolar field. It is straightforward to verify that Eqs. (12) and (11) are indeed the solution in the whole space with the help of

$$\partial^{2}|\mathbf{r} - \mathbf{r}'|^{-1} = -4\pi\delta(\mathbf{r} - \mathbf{r}'). \tag{14}$$

M in its turn has to be found from the Leggett equations (4), (5). Therefore, the closed system of integrodifferential Eqs. (4), (5), (11)–(13) completely describe normal Fermi liquid electrodynamics with the effects of both inhomogeneity and the demagnetizing field taken into account.

Inside the sample the field \mathbf{H} from (12) is called \mathbf{H}^i — the internal magnetic field. The difference between external field at infinity \mathbf{H}^e and \mathbf{H}^i is usually denoted as

$$\mathbf{H}^{i} - \mathbf{H}^{e} = -4\pi \widehat{\underline{n}}[\mathbf{M}], \tag{15}$$

where the (tensor) operator $\underline{\hat{n}}$, acting by the rule

$$\widehat{\underline{n}}[\mathbf{M}] = -\frac{1}{4\pi} \partial \left(\partial \int_{V} \frac{\mathbf{M}(\mathbf{r}')}{|\mathbf{r} - \mathbf{r}'|} d^{3}\mathbf{r}' \right)$$
(16)

is called demagnetizing operator. Let us agree to denote an operator with a hat over a letter and a tensor with an underlined letter. The demagnetizing tensor operator $\widehat{\underline{n}}$ is specific to the shape of the sample, over volume of which the integration in (16) is taken, and generally is coordinate-dependent. It only reduces to the tensor of constant demagnetizing coefficients \underline{n} when acting on spatially homogeneous distributions in ellipsoidal samples (including limiting cases of a slab and an infinite cylinder).

B. Static magnetization distribution

In a linear spin wave magnetization oscillates with a small amplitude \mathbf{m} around its (large) stable value \mathbf{M} in a static external magnetic field $\mathbf{H}^e = H^e \hat{z}$.

Consider a general static ($\partial_t \mathbf{M} = 0$, $\mathbf{J}_i = 0$) case. In order for $\mathbf{J}_i = 0$ there should be

$$\partial_i(\mathbf{M} - \mathbf{M}_0) = 0 \tag{17}$$

and then for $\partial_t \mathbf{M} = 0$ magnetization should be locally directed along \mathbf{H}^i

$$\mathbf{M}(\mathbf{r}) = \chi_n A(\mathbf{r}) \mathbf{H}^i(\mathbf{r}). \tag{18}$$

The function $A(\mathbf{r})$ must be such that $\mathbf{M}(\mathbf{r})$ satisfies (17). This imposes restrictions on the spatial dependence of $A(\mathbf{r})$, but leaves A(0) arbitrary.

So there exists continuum of static non-equilibrium magnetization distributions numbered by $A \equiv A(0)$. It is this A which is represented as M/M_0 in Table I.

In equilibrium (6) $A(\mathbf{r}) \equiv 1$.

To find a form of a non-equilibrium static magnetization distribution, we shall use the smallness of χ_n . For pure ³He, the magnetic susceptibility is

$$\chi_n = \hbar^2 \gamma^2 N_0 / 2(1 + F_0^a) \sim 10^{-7}, \tag{19}$$

where $N_0 = m^* k_F / 2\pi^2 \hbar^2$ is the density of states on the Fermi surface. For ³He-⁴He mixtures χ_n is less, proportional to $k_F \propto \sqrt[3]{x}$, where x is the concentration of ³He atoms in the mixture.

Substituting (18) into (15) yields

$$\mathbf{H}^{i}(\mathbf{r}) = \mathbf{H}^{e}(\mathbf{r}) - 4\pi \chi_{n} \widehat{n} \left[A(\mathbf{r}) \mathbf{H}^{e}(\mathbf{r}) \right] + O(\chi_{n}^{2}). \tag{20}$$

For the reasons that will become clear below the external magnetic field is taken almost constant, with a small gradient along its direction

$$\mathbf{H}^{e}(\mathbf{r}) = \mathbf{H}^{e}(1 + z\nabla\omega_{L}/\omega_{L}). \tag{21}$$

>From (17) it then follows that $\nabla A = (1 - A)\nabla \omega_L/\omega_L$, i.e. the spatial inhomogeneity of $A(\mathbf{r}) = A + z\nabla A$ has the same smallness.

Leaving in (20) only the first order terms in either χ_n or $z\nabla\omega_L/\omega_L$, we have

$$\gamma \mathbf{H}^{i} = (\omega_{L} + z \nabla \omega_{L}) \hat{z} - \omega_{M} \widehat{\underline{n}}[\hat{z}]. \tag{22}$$

Here

$$\omega_L = \gamma H^e \tag{23}$$

is the Larmor frequency and

$$\omega_M = 4\pi\gamma M = 4\pi\chi_n A\omega_L \tag{24}$$

is the frequency corresponding to magnetization. $\underline{\hat{n}}[\hat{z}]$ is generally a coordinate dependent vector. For ellipsoidal samples it reduces to $\underline{n}\hat{z}$. If one of the principal

axes of the ellipsoid (which are also the principal axes of the demagnetizing coefficients tensor \underline{n}) coincides with \hat{z} , we have $\underline{n}\hat{z}=\hat{z}n^{(z)}$, where $n^{(z)}$ is the z-th demagnetizing coefficient. E.g., for a sphere $n^{(z)}=\frac{1}{3}$, for a plane-parallel slab with the edges perpendicular to \hat{z} the coefficient $n^{(z)}=1$, and for an infinite circular cylinder with the generatrix parallel to \hat{z} the coefficient $n^{(z)}=0$.

The small ratio $2R\nabla\omega_L/\omega_L$, where 2R is the sample size, together with $4\pi\chi_n A(0) \sim 10^{-6}$ are the two small parameters in the problem. Conventionally the dipolar field is not taken into account and the second parameter is considered negligibly small. This is no longer justified for recent experimental conditions as is seen from Table I, where the ratio of the second parameter to the first

$$\omega_M/2R\nabla\omega_L\tag{25}$$

is represented for various experimental conditions.

C. Linearized equations of motion

To obtain the linearized form of the equations of motion (4), (5) we expand all the macroscopic quantities near their stationary values:

$$\mathbf{H}^{e} = H^{e} \hat{z} + \mathbf{h}^{e}, \qquad \mathbf{H}^{i} = \mathbf{H}^{i} + \mathbf{h}^{i},$$

$$\mathbf{M} = \mathbf{M} + \mathbf{m}, \qquad \mathbf{J}_{i} = \mathbf{j}_{i}, \tag{26}$$

where the static value of \mathbf{H}^i is that from (22). The radio frequency field \mathbf{h}^e plays the role of a driving force for the spin system response \mathbf{m} . We denote $\mathbf{h}^i = \mathbf{h}^e - 4\pi \hat{n}[\mathbf{m}]$.

The static \mathbf{M} in (26) is the result of the substitution of (22) into (18)

$$\gamma \mathbf{M}/\chi_n = \omega_L (A + z \nabla \omega_L) \hat{z} - \omega_M A H^e \widehat{\underline{n}}[\hat{z}]. \tag{27}$$

However, we can leave only the greatest term in M

$$\mathbf{M} = \chi_n A \mathbf{H}^e \tag{28}$$

when linearizing Eqs. (4), (5). In (4) this is simply due to the fact that the terms of \mathbf{M} to be omitted are of the order $O(\chi_n z \nabla \omega_L/\omega_L)$ and $O(\chi_n^2)$. In (5) \mathbf{M} is divided by χ_n and the following lengthier justification is needed.

In practice one usually is interested in movements quasistationary in the Larmor frame. In the first approximation one supposes that $\mathbf{j}_i(\mathbf{r},t)$ is stationary, i.e. precesses with the frequency $\gamma \mathbf{B}$: $(\partial_t + \gamma \mathbf{B} \times) \mathbf{j}_i = 0$. Eq. (5) then becomes

$$\mathbf{j}_i + D_0 \partial_i \mathbf{m} + \kappa \tau_1 \gamma \mathbf{M} / \chi_n \times \mathbf{j}_i = 0, \tag{29}$$

where the diffusion coefficient $D_0 = \frac{1}{3}w^2\tau_1 = \frac{1}{3}v_F^2\tau(1 + F_0^a)$.

One then resolves this equation with respect to \mathbf{j}_i and plugs the divergence of the resulting expression into (4). The divergence of \mathbf{j}_i thus obtained has the order

$$\partial_i \mathbf{j}_i \sim D_0 \partial^2 \mathbf{m} \sim (D_0/\xi^2) \mathbf{m},$$
 (30)

where $\xi \sim \sqrt[3]{D_0/\nabla\omega_L}$ is the characteristic scale (58).

So $\partial_i \mathbf{j}_i \sim (\xi \nabla \omega_L) \mathbf{m}$ has already the smallness $z \nabla \omega_L / \omega_L$. It would go beyond our approximation if we would account for the higher order terms in \mathbf{M} than (28) when calculating the current \mathbf{j}_i .

Resolving Eq. (29) with M from (28) gives

$$\mathbf{j}_{i} = -\frac{D_{0}}{1 + C^{2}} \left[\partial_{i} \mathbf{m} - C \hat{z} \times \partial_{i} \mathbf{m} + C^{2} \hat{z} (\hat{z} \partial_{i} \mathbf{m}) \right], \quad (31)$$

where

$$C = \kappa \tau_1 \gamma M / \chi_n = \kappa \tau_1 A \omega_L \tag{32}$$

is another expression for the regime parameter (7).

In the linear approximation $\mathbf{m}(\mathbf{r})$ is in each point perpendicular to the static $\mathbf{M}(\mathbf{r})$. Exp. (27) shows that apart from the major \hat{x} and \hat{y} components \mathbf{m} also has a minor $m_z \sim \chi_n m_x$. This component also may be seen to give higher order terms and so is negligible.

We will thus consider $\mathbf{m} \perp \widehat{z}$. The last term on the right-hand side of (31) then vanishes, and substituting (31) into (4) one gets

$$\left(\partial_t - \frac{D}{C}\partial^2\right)\mathbf{m} + \hat{z} \times \left(\gamma H_z^i \mathbf{m} + D\partial^2 \mathbf{m} - \gamma M \mathbf{h}^i\right) = 0.$$
(33)

Here we left only the \hat{z} -component of \mathbf{H}^i because \mathbf{H}^i_{\perp} , which multiplies vectorially only by $m_z\hat{z}$, produces terms $O(\chi_p^2)$.

In (33) we introduced the effective spin diffusion coefficient

$$D = D_0 C / (1 + C^2). (34)$$

In the strong $(C \gg 1)$ collisionless regime $D \approx w^2/3\kappa\omega_L A$ is temperature independent.

Suppose \mathbf{m} , \mathbf{h} depend on time as monochromatic waves \mathbf{m} , $\mathbf{h} \propto e^{-i\omega t}$. Then written out in components the equation of motion for \mathbf{m} becomes

$$-i\widehat{\omega}\begin{pmatrix} m_x \\ m_y \end{pmatrix} + \widehat{\omega}_L \begin{pmatrix} -m_y \\ m_x \end{pmatrix} = \frac{\omega_M}{4\pi} \begin{pmatrix} -h_y^i \\ h_x^i \end{pmatrix}, \quad (35)$$

where we designated by $\widehat{\omega}_L$ and $\widehat{\omega}$ correspondingly the operators

$$\widehat{\omega}_L = \gamma H_z^i + D\partial^2, \quad \widehat{\omega} = \omega - i\frac{D}{C}\partial^2.$$
 (36)

Multiplying by

$$\left(\begin{array}{cc} 0 & 1 \\ -1 & 0 \end{array}\right)$$

results in the second order inhomogeneous partial differential equation $\hat{\chi}_{\omega}^{-1}\mathbf{m}=\mathbf{h}_{\perp}^{i},$ or

$$\widehat{\underline{\chi}}_{\omega}^{-1}\mathbf{m} + 4\pi \widehat{\underline{n}}[\mathbf{m}] = \mathbf{h}_{\perp}^{e}.$$
 (37)

Here $\widehat{\chi}_{\omega}^{-1}$ is the inverse susceptibility tensor

$$\widehat{\underline{\chi}}_{\omega}^{-1} = \frac{4\pi}{\omega_M} \begin{pmatrix} \widehat{\omega}_L & -i\widehat{\omega} \\ i\widehat{\omega} & \widehat{\omega}_L \end{pmatrix}.$$
(38)

To close the boundary value problem one must impose some appropriate boundary conditions on **m**. Supposed that the container is made from non-magnetic material, no magnetization flows through the walls, and we get boundary condition in the form

$$\widehat{n}_i \partial_i \mathbf{m}|_{\partial} = 0. \tag{39}$$

Here \widehat{n}_i is a unit normal to the wall.

In the normal variables $m_{\pm} = m_x \pm i m_y$ Eq. (37) has equivalent form

$$(\widehat{\omega}_L \mp \widehat{\omega}) m_{\pm} = \frac{\omega_M}{4\pi} \left(h_{\pm}^e + \partial_{\pm} \partial \int \frac{\mathbf{m}(\mathbf{r}')}{|\mathbf{r} - \mathbf{r}'|} d^3 \mathbf{r}' \right) (40)$$

whence we estimate

$$m_- \sim (\omega - \omega_L) m_+ / 2\omega_L \ll m_+$$

We see that in the vicinity of the Larmor frequency, when $\omega \simeq \omega_L$, the counter-rotating component m_- may be neglected with respect to the co-rotating m_+ . Then (37) simplifies to a single linear inhomogeneous integrodifferential equation

$$(\widehat{\mathcal{H}} - \omega)m_{+}(\mathbf{r}) = \frac{\omega_{M}}{4\pi}h_{+}^{e}(\mathbf{r})$$
(41)

with a generally non-Hermitian Hamiltonian operator

$$\widehat{\mathcal{H}}m_{+} = D\left(1 + \frac{i}{C}\right)\partial^{2}m_{+} + \gamma H_{z}^{i}(\mathbf{r})m_{+} - \frac{\omega_{M}}{8\pi}\partial_{+}\partial_{-}\int \frac{m_{+}(\mathbf{r}')}{|\mathbf{r} - \mathbf{r}'|}d^{3}\mathbf{r}'.$$
(42)

We may use the equivalence $\partial_{+}\partial_{-} = \partial^{2} - \partial_{z}^{2}$, (22) and the property (14) to rewrite the Hamiltonian as

$$\widehat{\mathcal{H}}m_{+} = D\left(1 + \frac{i}{C}\right)\partial^{2}m_{+} + \omega_{L}(\mathbf{r})m_{+} + \frac{\omega_{M}}{2}\left(\left(1 - 2\underline{\widehat{n}}_{zz}[1]\right)m_{+} - \underline{\widehat{n}}_{zz}[m_{+}]\right).$$
(43)

Here the integro-differential operator

$$\widehat{\underline{n}}_{zz}[f] = -\frac{1}{4\pi}\partial_z^2 \int_V \frac{f(\mathbf{r}')}{|\mathbf{r} - \mathbf{r}'|} d^3\mathbf{r}'$$

is the zz-component of the demagnetizing tensor (16). And $\widehat{n}_{zz}[1]$ is a scalar function on coordinates, which actually coincides with the z-th demagnetizing coefficient $n^{(z)}$ for ellipsoids with one of the principal axes parallel to \hat{z} . $\omega_L(\mathbf{r})$ denotes $\omega_L + z\nabla\omega_L$.

To end this section, we have derived equations of motion (37) or (41) for small deviations of magnetization from static values. Magnetization as a function of external rf field is a response of the system on a particular radio frequency ω . The full form of the equations of motion (37) is unnecessarily complicated because it contains superfluous information on the dynamics of the counterrotating component m^- of the magnetization. An example of solution of the full Eq. (37) for an infinite medium in a uniform magnetic field is analyzed in Appendix A.

The rest of the paper deals with (41).

D. Spin wave spectrum

A specimen placed into the field of an NMR coil changes its impedance in two ways. First, the inductance L alters because so does the average energy of the field [23]

$$\frac{LI^2}{2c^2} = \frac{1}{8\pi} \int \overline{\mathbf{H}(t, \mathbf{r})\mathbf{B}(t, \mathbf{r})} d^3 \mathbf{r}$$
 (44)

due to dispersion. I is the current through the coil. A line over an expression here designates time average over oscillation period.

Secondly, the resistance R appears owing to the dissipation of the energy of the field in the specimen

$$RI^{2} = \frac{1}{4\pi} \int \overline{\mathbf{H}(t, \mathbf{r})} \partial_{t} \mathbf{B}(t, \mathbf{r}) d^{3} \mathbf{r}.$$
 (45)

Making use of the general solution (11)–(13) and of the expansion (26) we write

$$\mathbf{H}(t) = H^e \hat{z} + \mathbf{h}^e(t) + \mathbf{H}_{\text{dip}}, \tag{46}$$

$$\mathbf{B}(t) = (H^e + 4\pi M)\hat{z} + \mathbf{h}^e(t) + 4\pi \mathbf{m}(t) + \mathbf{H}_{\text{dip}}(47)$$

In taking space integrals of mutual scalar products of different terms of $\mathbf{H}(t)$ and $\mathbf{B}(t)$ we note that those containing $\mathbf{H}_{\mathrm{dip}}$ transform into integrals over a remote surface. Since beyond the specimen magnetization is zero, such integrals vanish.

In bilinear expressions we should write monochromatic rf field $\mathbf{h}^e(t) = \mathbf{h}^e_{\mathrm{m}} \cos \omega t$ as $\mathbf{h}^e(t) = \frac{1}{2}(\mathbf{h}^e + \mathbf{h}^{e*})$, where $\mathbf{h}^e = \mathbf{h}^e_{\mathrm{m}} e^{-i\omega t}$. Similarly, the rotating part of magnetization should be written in the form $\mathbf{m}(t) = \frac{1}{2}(\mathbf{m} + \mathbf{m}^*)$, where $\mathbf{m} = m_{\mathrm{m}} e^{-i(\omega t + \varphi)}(1, i)$.

Then the impedance $Z=R-i\omega L/c^2$ of an NMR coil can be written in the form

$$Z = Z_0 + I^{-2} \int \overline{\mathbf{h}^e(t, \mathbf{r}) (\partial_t - i\omega) \mathbf{m}(t, \mathbf{r})} d^3 \mathbf{r}$$
$$= Z_0 - i\omega I^{-2} \int \mathbf{h}^{e*} \mathbf{m} d^3 \mathbf{r}, \tag{48}$$

where Z_0 is the impedance without sample. So the change in the impedance of the coil due to sample is proportional to

$$2\int \mathbf{h}^{e*}\mathbf{m}d^3\mathbf{r} \approx \langle h^{e+}|m^+\rangle. \tag{49}$$

The real part of this quantity gives dispersion spectrum, while imaginary — absorption.

Introducing Green operator $\widehat{\mathcal{G}}_{\omega}$

$$|m^{+}\rangle = (\omega_{M}/4\pi)\widehat{\mathcal{G}}_{\omega}|h^{e+}\rangle,$$
 (50)

and normalizing, we arrive at expression

$$\langle h^{e+}|\widehat{\mathcal{G}}_{\omega}|h^{e+}\rangle.$$
 (51)

It was denoted by $\overline{\chi}$ in Ref. [16], [17].

Green operator may be expanded into an infinite sum in the eigenfrequencies ω_{α} of the homogeneous equation corresponding to (41)

$$\widehat{\mathcal{H}}|\alpha\rangle = \omega|\alpha\rangle \tag{52}$$

with the boundary condition

$$\widehat{n}_i \partial_i |\alpha\rangle|_{\partial} = 0. \tag{53}$$

For a Hermitian Hamiltonian the eigenfrequencies ω_{α} are real, the expansion is

$$\widehat{\mathcal{G}}_{\omega} = \sum_{\alpha} \frac{|\alpha\rangle\langle\alpha|}{\omega_{\alpha} - \omega}.$$
 (54)

The absorption spectrum in the Hermitian case consists of a series of δ -peaks at $\omega = \omega_{\alpha}$. Indeed, writing real ω_{α} in (54) as $\omega_{\alpha} + i0$ we see that the imaginary (absorption) part of (51) is a weighted sum of δ -functions

$$-\pi \sum_{\alpha} \left| \langle \alpha | h^{e+} \rangle \right|^2 \delta(\omega - \omega_{\alpha}). \tag{55}$$

In the general case of a non-Hermitian Hamiltonian the expansion (54) should be revised. We postpone the appropriate discussion until Sec. V. Here it is enough to say that the numerators in the series (54) remain the same in the general case, but the eigenfrequencies ω_{α} become complex, meaning that in general spectrum consists of Lorentzians.

Important conclusion drawn on the basis of (54) also holds in the general case. In homogeneous ($\nabla \omega_L = 0$) external static fields H^e and for ellipsoidal samples the Hamiltonian (43) has uniform solutions, so-called Kittel modes [11] with the frequencies

$$\omega_0 = \omega_L + \frac{\omega_M}{2} \left(1 - 3\underline{n}_{zz} \right), \tag{56}$$

where \underline{n}_{zz} is the $\hat{z}\hat{z}$ -component of the demagnetizing coefficient tensor \underline{n} .

For customary sample sizes the rf field \mathbf{h}^e may be considered spatially uniform. Then from (55) it follows that it is impossible to excite a non-uniform mode by a homogeneous rf field \mathbf{h}^e , because then $\langle \alpha | h^{e+} \rangle \propto \langle \alpha | 0 \rangle$, where $|0\rangle$ is the Kittel mode, and different modes are mutually orthogonal $\langle \alpha | 0 \rangle = \delta_{\alpha 0}$.

We conclude that in order to couple to non-uniform eigenmodes the external static magnetic field should be *inhomogeneous* (see (21)) so that there would not exist a uniform eigenmode.

III. FINITE-CYLINDRICAL CELL

Study of the eigenstates of the Hamiltonian (43) in general is possible only numerically. This has already been done in Ref. [16], [17] neglecting the contribution

of the dipolar field. The former work dealt with (43) in rectangular boxes, while the latter — in spherical containers

In this paper we study the dipolar field effects due to the third term in (43) numerically in Section V. However, in the case of $\omega_M=0$ the problem allows explicit analytical solution for some typical experimental conditions. Such solutions are of undeniable interest — with them in hand we may use perturbation theory to calculate corrections to modes in the first order in ω_M . So the two following sections are dedicated to such solutions and to the calculations of perturbational corrections respectively in the geometries of a finite cylinder and a sphere.

We start the consideration of finite cylinders from idealized one-dimensional geometry of a plane-parallel slab. Next we calculate the first order perturbations to the modes frequencies due to the finiteness of the cylinder.

A. Slab

In the absence of dissipation, when $C^{-1} = 0$, the effective diffusion coefficient $D(1 + iC^{-1})$ is real and thus the Hamiltonian $\hat{\mathcal{H}}$ (43) is Hermitian.

In the slab geometry the solution should be sought in the form

$$m^+(\mathbf{r}) \propto e^{i\mathbf{k}_\perp \mathbf{r}_\perp} m_{\mathbf{k}}^+(z),$$

where \mathbf{r}_{\perp} is the coordinate vector in the plane perpendicular to \hat{z} . Nevertheless, as is clear from (51), only the solutions with $\mathbf{k}_{\perp} = 0$ contribute to the observation signal if the rf field \mathbf{h}^{e} is homogeneous.

The eigenfunctions $m_0^+(z) = \langle z | \alpha \rangle$ then are the combinations of the two Airy functions

$$\langle z | \alpha \rangle = A \operatorname{Ai} (\operatorname{arg}) + B \operatorname{Bi} (\operatorname{arg}),$$
 (57)

where arg = $(\omega_{\alpha} - \omega_L - z\nabla\omega_L)/\xi\nabla\omega_L$, and

$$\xi = \sqrt[3]{D/\nabla\omega_L} \tag{58}$$

is the characteristic wavelength. Its sign depends on the relative sign of D and $\nabla \omega_L$ and thus on the sign of κ . In ³He and in ³He-⁴He solutions with a concentration x > 3.5%, κ is positive. We consider $\xi > 0$ for definiteness.

The boundary conditions (53) on the two plane boundaries $\partial_z |\alpha\rangle|_{z=0,L} = 0$ determine the eigenfrequencies ω_α and the ratio of the coefficients B/A. The remaining coefficient A is determined from the normalization condition $\langle \alpha | \alpha \rangle = 1$.

When $L \gg \xi$ the influence of the lower wall of the container is negligible and modes are localized near the upper wall and decay exponentially into the bulk on distances $\sim \xi$. Then the eigenfunctions are just the Airy functions of the first kind — Ai and (57) becomes

$$\langle z | \alpha \rangle \equiv \langle z | n_z \rangle = A \mathrm{Ai} \left(\frac{L-z}{\xi} + \alpha'_{n_z} \right),$$

where $\alpha'_n < 0$ is the *n*-th zero of the derivative of the Airy function Ai': $\alpha'_1 \approx -1.02$, $\alpha'_2 \approx -3.25$, $\alpha'_3 \approx -4.82$, etc. The eigenfrequencies are

$$\omega_{\alpha} \equiv \omega_{n_z} = \omega_L + L \nabla \omega_L + \alpha'_{n_z} \xi \nabla \omega_L. \tag{59}$$

Inclusion of dissipation $C^{-1} \neq 0$ makes the diffusion coefficient complex. The Hamiltonian (43) then becomes non-Hermitian. The complete analysis of the spectra of a non-Hermitian Hamiltonian is possible only in the framework of the general formalism to be developed in Sec. V.

However for the moment it is sufficient to make the following statement. In the presence of dissipation $(C^{-1} \neq 0) \xi$ in (58) becomes complex

$$\xi \to \xi (1 + i/C)^{1/3}$$
 (60)

and so do arguments of the eigenfunctions (57). Eigenfrequencies (59) also acquire imaginary parts due to ξ entering the expression.

Thus the complex eigenfrequencies in the presence of dissipation can be easily obtained from the real ones in the absence by a substitution (60). This statement applies not only to (59) but to any spectrum of the Hamiltonian (43).

Let us now consider the effects of the dipolar field. We may utilize the results of Appendix A since a slab is infinite in the direction perpendicular to \hat{z} and modes depend on only z. In such conditions the demagnetizing field is local

$$\widehat{\underline{n}}_{zz} = n_{\text{slab}}^{(z)} = 1. \tag{61}$$

It is then obvious from (43) that the dipolar field produces no effect on the spin wave spectrum (59) apart from a uniform shift by

$$\frac{1}{2}\omega_M(1 - 3n_{\text{slab}}^{(z)}) = -\omega_M.$$
 (62)

Such a shift does not distort the spectrum — it does not change neither the mutual positions of the modes nor their widths, from which the characteristics of the liquid are deduced.

We rather aim at finding those distortions, so we proceed to a more relevant shape of a cylinder of a finite radius, which as well as all finite shapes as we will see does give such distortions.

B. Finite cylinder

Consider a finite cylinder with the base radius $R \gg \xi$ and height $L \gg \xi$ and a generatrix parallel to \hat{z} . We find the influence of the finiteness of a specimen on the magnitude of dipolar corrections to the spectrum in the first order of perturbation theory.

The first order perturbational corrections to the modes frequencies are the averages of the perturbation (dipolar) operator in the given eigenstate $\psi_{\alpha}(\mathbf{r})$

$$\delta_{\text{dip}}\omega_{\alpha} = \frac{\omega_{M}}{2} \left(1 - 2 \int |\psi_{\alpha}(\mathbf{r})|^{2} \, \underline{\widehat{n}}_{zz}[1] d^{3}\mathbf{r} - \int \psi_{\alpha}^{*}(\mathbf{r}) \underline{\widehat{n}}_{zz}[\psi_{\alpha}(\mathbf{r})] d^{3}\mathbf{r} \right). \quad (63)$$

In a finite cylinder the dipolar-free eigenfunction $|\alpha\rangle$ satisfying boundary conditions (53), written in cylindrical coordinates z, ρ, φ is

$$\psi_{n_z n_\rho m} = c_{n_z n_\rho m} \operatorname{Ai}(\frac{L-z}{\xi} + \alpha'_{n_z}) J_m(\frac{\zeta'_{n_\rho m}}{R} \rho) e^{im\varphi}, \quad (64)$$

where $n_z, n_\rho = 0, 1, 2, ..., \infty$ are correspondingly the longitudinal and radial quantum numbers and $m = -\infty, ..., +\infty$ is the azimuthal quantum number. $\zeta'_{n_\rho m}$ is the $(n_\rho + 1)$ -th zero of the derivative J'_m of the Bessel function J_m , $c_{n_z n_\rho m}$ are the normalization coefficients.

>From the general formula (51) it is not hard to see that only the modes with $n_{\rho}=m=0$ couple to the homogeneous rf field. Indeed, $|n_z00\rangle$ is uniform in the plane perpendicular to \hat{z} . Therefore, integrals like $\langle n_z n_{\rho} m | h^{+e} \rangle$ are proportional to $\langle n_{\rho} m | 00 \rangle = \delta_{n_{\rho}0} \delta_{m0}$.

The normalization coefficients of such transversely homogeneous modes are

$$c_{n_z}^{-2} = \pi R^2 \xi \int_0^{L/\xi \to \infty} \operatorname{Ai}^2(x + \alpha'_{n_z}) dx.$$
 (65)

The upper limit may be put equal to infinity and then the last dimensionless integral is a number depending only on n_z .

In calculating the integrals in (63) we use the expansion of the Green function in cylindrical coordinates [22, p. 140]

$$\frac{1}{|\mathbf{r} - \mathbf{r}'|} = \sum_{m = -\infty}^{+\infty} e^{im(\varphi - \varphi')} \int_0^{\infty} e^{-k|z - z'|} J_m(k\rho) J_m(k\rho') dk.$$
(66)

Integrals over φ and φ' give $(2\pi)^2 \delta_{m0}$. Then the integrals over ρ and ρ' with J_0 give $R^2 J_1^2(kR)/k^2$ so that

$$\int_{V} \Psi (z) \underline{\hat{n}}_{zz} [\Phi(z)] d^{3} \mathbf{r} =$$

$$- \pi R^{2} \int_{0}^{\infty} \frac{J_{1}^{2}(kR)}{k^{2}} \int_{0}^{L} \Psi(z) \int_{0}^{L} \Phi(z') \partial_{z}^{2} e^{-k|z-z'|} dz' dz dk.$$
(67)

In the first integral in (63) $\Psi(z)=\psi_{n_z}^2(z), \ \Phi(z)=1,$ while in the second — $\Psi(z)=\Phi(z)=\psi_{n_z}(z).$

As a result of differentiating expansion (66) we have

$$\partial_z^2 e^{-k|z-z'|} = -2k\delta(z-z') + k^2 e^{-k|z-z'|}.$$
 (68)

The integral of the δ -functional part is the simpler, using $\int x^{-1}J_1^2(x)dx=\frac{1}{2}$, we obtain $\pi R^2\int_0^L\Psi(z)\Phi(z)dz$. For both integrals in (63) this gives unity.

So the δ -functional part in the dipolar operator for transversely homogeneous spatial distributions gives the local slab value (61).

The second part in (68) is shown below to be non-zero only for finite samples. Indeed, it yields

$$-\pi R \int_0^L \Psi(z) \int_0^L \Phi(z') F\left(\frac{|z-z'|}{R}\right) dz' dz,$$

where

$$F(p) = \int_0^\infty J_1^2(x)e^{-px}dx$$
 (69)

is the Laplace transform of J_1^2 . Although its value can be found in tables (see, e.g. [25, formula 6.612]) for our purposes it is sufficient to know its value for small p, where it diverges logarithmically

$$F\left(\frac{|z-z'|}{R}\right) \approx -\frac{1}{\pi}\log\frac{e^2|z-z'|}{8R}.$$
 (70)

Writing for small z

$$\int_{0}^{L} \log \frac{e^{2}|z-z'|}{8R} dz' = L \log \frac{eL}{8R} + z \log \frac{z}{eL} + O(z^{2})$$

and substituting $\frac{L-z}{\xi} \to x$ we obtain for the first integral in (63)

$$1 + \frac{L}{\pi R} \log \frac{eL}{8R} + \frac{\Psi_{n_z}}{\pi} \frac{\xi}{R} \log \frac{\Theta_{n_z} \xi}{Le}.$$
 (71)

And for the second integral in (63)

$$1 + \frac{2\Phi_{n_z}}{\pi} \frac{\xi}{R} \log \frac{e^2 \Xi_{n_z} \xi}{8R}.$$
 (72)

Here n_z -dependent constants

$$\Phi_{n_z} = \frac{1}{2} \frac{\left(\int_{-\alpha'_{n_z}}^{\infty} \operatorname{Ai}(x) dx\right)^2}{\int_{-\alpha'_{n_z}}^{\infty} \operatorname{Ai}^2(x) dx},$$
(73)

$$\log \Xi_{n_z} = \frac{\int_{-\alpha'_{n_z}}^{\infty} \int_{-\alpha'_{n_z}}^{\infty} \log|x - x'| \operatorname{Ai}(x) \operatorname{Ai}(x') dx dx'}{(\int_{-\alpha'_{n_z}}^{\infty} \operatorname{Ai}(x) dx)^2}$$
(74)

$$\Psi_{n_z} = \frac{\int_{-\alpha'_{n_z}}^{\infty} x \operatorname{Ai}^2(x) dx}{\int_{-\alpha'_{n_z}}^{\infty} \operatorname{Ai}^2(x) dx},$$
(75)

$$\log \Theta_{n_z} = \frac{\int_{-\alpha'_{n_z}}^{\infty} x \log(x) \operatorname{Ai}^2(x) dx}{\int_{-\alpha'_{n_z}}^{\infty} x \operatorname{Ai}^2(x) dx}$$
(76)

are of the order unity, as is seen from the following table, where they are calculated numerically for first six modes.

$\overline{n_z}$	0	1	2	3	4	5
Φ_{n_z}	1.1197	0.9377	0.6949	0.6449	0.5717	0.5443
Ξ_{n_z}	0.5431	0.3525	0.2441	0.2384	0.2019	0.1989
Ψ_{n_z}	0.6792	2.165	3.2134	4.109	4.915	5.659
Θ_{n_z}	0.9189	2.481	3.657	4.667	5.576	6.419

Plugging (71) and (72) into (63) we get for the dipolar corrections to the modes frequencies in a finite cylinder the expression

$$\delta_{\text{dip}}\omega_{n_z}^{\text{cylinder}} = \omega_M \left(-1 + \frac{L}{\pi R} \log \frac{8R}{eL} + \frac{\xi}{\pi R} \left(\Phi_{n_z} \log \frac{8R}{e^2 \Xi_{n_z} \xi} + \Psi_{n_z} \log \frac{eL}{\Theta_{n_z} \xi} \right) \right).$$
(77)

The first two terms not dependent on the mode number n_z describe uniform shift of the spectrum, and the last two terms dependent on n_z through the constants Φ_{n_z} , Ψ_{n_z} , Ξ_{n_z} and Θ_{n_z} give the sought-for spectrum distortions.

The term proportional to Φ_{n_z} comes from the demagnetizing field produced by the rotating part \mathbf{m} of magnetization. While the term proportional to Ψ_{n_z} is due to the spatial inhomogeneity of the demagnetizing field $-4\pi\widehat{\underline{n}}[\mathbf{M}]$ produced by the initial static (homogeneous!) distribution of \mathbf{M} (28) in a finite cylinder.

The values of these two terms are plotted in the units of ω_M as functions of the mode number on Fig. 1 for $\xi/R=0.015$ and L=2R. Apart from being greater, the term brought about by the spatial inhomogeneity of the static distribution of the dipolar field stronger depends on the mode number, thus resulting in bigger mutual shifts of the modes.

In ellipsoids, in particular in a sphere, the demagnetizing field produced by the initial static distribution of \mathbf{M} is homogeneous. And so there is only the distortion to the spectrum from the rotating part \mathbf{m} of magnetization as we will see in the next section.

For finite C^{-1} the scale ξ should be replaced with complex $\xi(1+i/C)^{1/3}$. This means that the dipolar field changes also imaginary parts of the eigenfrequencies and hence half-widths of the modes. In the collisionless regime $(C\gg 1)$ the imaginary part of the correction (77) equals

$$\delta_{\rm dip}\Im\omega_{n_z}^{\rm cylinder} = \frac{\omega_M}{3C} \frac{\xi}{\pi R} \left(\Phi_{n_z} \log \frac{8R}{e^3 \Xi_{n_z} \xi} + \Psi_{n_z} \log \frac{L}{\Theta_{n_z} \xi}\right). \tag{78}$$

So the dipolar field changes the widths of the modes proportionally to ω_M . Since for all parameters being positive the initial imaginary parts $\frac{1}{3C}\alpha'_{n_z}\xi\nabla\omega_L$ of the modes (59) are negative, the modes narrow down in the first approximation.

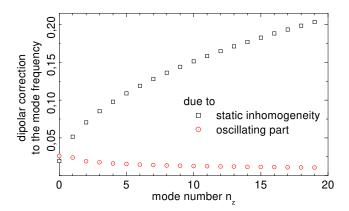


FIG. 1: Comparison of the two parts in the parameter of distortion of the spin-wave spectrum in a finite-cylindrical cell brought about by the demagnetizing field (the two last terms of (77)). The first part (third term in (77)) (\bigcirc) is due to the demagnetizing field produced by the rotating part \mathbf{m} of magnetization. The second part (the last term in (77)) (\square) results from the inhomogeneity of the dipolar field produced by the initial static distribution $\mathbf{M} = \chi_n A H^e \hat{z}$ of magnetization in a finite-cylindrical sample. Not only the second term is greater, it also depends stronger on the mode number. So the main source of spectrum distortion in a finite cylinder turns out to be the inhomogeneity of the static dipolar field.

We see that for finite ξ/R the spectrum does undergo distortion proportional to the parameter (2).

C. Dipolar error to transverse relaxation time

The calculations of the dipolar field effects carried out above in the first order of perturbation theory allow us to estimate the maximum error due to the demagnetizing field in the determination of the transverse relaxation time τ from the spin wave spectra.

In the experiment [10] τ was obtained from the regime parameter C, which, in its turn, was determined from the slope of the linear fit to the dependence of modes half-widths $\Im \omega_{\alpha}$ on their position $\Re(\omega_{\alpha} - \omega_{L} - L\nabla \omega_{L})$. In the collisionless regime in a finite cylinder, as is seen from (59) and (60), the two quantities are related through

$$\frac{\Im \omega_{\alpha}}{\Re(\omega_{\alpha} - \omega_{L} - L\nabla \omega_{L})} \approx \frac{1}{3C}.$$
 (79)

We now find the dipolar correction to this value.

As a matter of fact, experimentally measured are not the absolute positions of the modes frequencies but rather their positions relative to each other. So modes positions in Ref. [10] were determined relatively to the position ω_0 of the zeroth mode. And the position ω_0 itself was put equal to its value $\omega_0^{(0)}$ in the absence of the dipolar field. So actually plotted on Fig. 3 of Ref. [10] is $\Im \omega_{\alpha}$ vs. $\Re(\omega_{\alpha} - \omega_{L} - L \nabla \omega_{L} - \omega_{0} + \omega_{0}^{(0)})$. Calculating the

ratio of the two quantities taking into account the dipolar corrections (77), (78) we get

$$\frac{1}{3C} \left(1 - \frac{\omega_M}{\alpha'_{n_z} \xi \nabla \omega_L} \frac{\xi}{\pi R} \left(\Phi_0 \log \frac{8R}{e^{2 + \Phi_{n_z}/\Phi_0} \Xi_0 \xi} + \Psi_0 \log \frac{e^{1 - \Psi_{n_z}/\Psi_0} L}{\Theta_0 \xi} \right) \right).$$
(80)

So the error introduced to the determination of C is of the order of (3), i.e. for the experiment [10] $\approx 4.2\%$ for $M/M_0 = 3.89$.

IV. SPHERICAL CELL

A. Solutions in adiabatic approximation

In this subsection we obtain spin wave solutions in a sphere in the neglect of the dipolar field. Though for a spherical container exact analytical solution turns to be impossible, one can obtain an explicit expression for several first modes in adiabatic approximation if the radius of the sphere $R \gg \xi$.

The prerequisites of adiabatic approximation might be best understood if one exploits the analogy with the Schrödinger equation for a particle moving in an external field. If movement in one direction is somehow more restricted than in the others (geometrically or by an external field) it is a consequence of Heisenberg uncertainty relations that the movement in this direction will be faster. The slow enough movement in the other directions then will make up an adiabatic perturbation that is known not to change the state of the particle describing the fast motion.

As a result, the wave function can be combined as a multiplication of an envelope depending only on the unrestricted coordinates, and of the fast motion state depending on the unrestricted coordinates as on parameters.

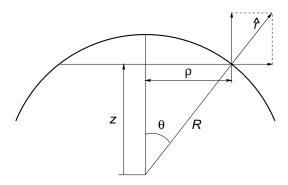


FIG. 2: A scheme of the coordinate system used to solve the eigenvalue problem in the adiabatic approximation.

For a solution of the three-dimensional eigenvalue problem in a sphere of a radius R

$$\left[D\partial^2 + z\nabla\omega_L\right]u(z,\mathbf{r}_\perp) = \delta\omega u(z,\mathbf{r}_\perp), \quad (81)$$

$$\partial_r u|_{r=R} = 0, (82)$$

where we denoted $\delta\omega = \omega - \omega_L$ for brevity, the adiabatic approximation consists in the substitution

$$u(z, \mathbf{r}_{\perp}) = v(z; \rho)w(\rho)e^{im\varphi}, \tag{83}$$

where $v_{n_z}(z;\rho)$ are the eigenfunctions of the equation

$$\left[D\partial_z^2 + z\nabla\omega_L\right]v_{n_z}(z;\rho) = \omega_{n_z}(\rho)v_{n_z}(z;\rho). \tag{84}$$

The coordinate notations are represented in Fig. 2. The appropriate boundary conditions for (84) will be discussed below.

Then Eq. (81) becomes

$$v_{n_z}(z;\rho) \left[D\partial_{\perp}^2 + \omega_{n_z}(\rho) - \delta\omega \right] w(\rho) e^{im\varphi} + De^{im\varphi} \left(w\partial_{\perp}^2 v_{n_z} + 2\partial_{\rho} w\partial_{\rho} v_{n_z} \right) = 0. (85)$$

Adiabatic approximation utilizes the fact that the second term could be for certain conditions neglected with respect to $D\partial_{\perp}^2 w(\rho)$. Then we would obtain an effectively decoupled eigenvalue problem describing the slow transverse motion

$$\left[D\partial_{\perp}^{2} + \omega_{n_{z}}(\rho)\right] w(\rho)e^{im\varphi} = \delta\omega \, w(\rho)e^{im\varphi}. \tag{86}$$

For an estimate of those neglect conditions we write

$$\partial_{\rho} v_{n_z}(z;\rho) \sim \partial_{\rho} z \partial_z v_{n_z} \sim (\rho/R) \partial_z v_{n_z},$$
 (87)

and from (84) we see that $\partial_z v_{n_z} \sim v_{n_z}/\xi$, where ξ is the Airy spin wave characteristic wavelength (58). On the other hand $\partial_\rho w \sim w/\rho$. So, the condition of applicability of the adiabatic approximation to this problem is that the ratio of the second term in (85) to $D\partial_\perp^2 w(\rho)$ should be smaller than unity

$$\rho^2/R\xi \ll 1. \tag{88}$$

The boundary condition (82) on u reads

$$[\cos\theta\partial_z + \sin\theta\partial_\rho]v_{n_z}(z;\rho)w(\rho)e^{im\varphi} = 0.$$
 (89)

For small θ we have $\cos\theta \approx 1 - \rho^2/2R^2$ and $\sin\theta \approx \rho/R$. Estimating $\partial_\rho v_{n_z}$ as above, we see that $\sin\theta\partial_\rho v_{n_z}$ is of the order of $(\rho/R)^2\partial_z v_{n_z}$, and in the first approximation in ρ/R the boundary conditions are

$$\left(w\partial_z v_{n_z} + \frac{\rho}{R}v_{n_z}\partial_\rho w\right)_{z \approx R - \frac{\rho^2}{2R}} = 0.$$
 (90)

The first term is proportional to $1/\xi$, while the second to 1/R and in the case $\xi \ll R$ the boundary conditions reduce to a much simpler form

$$\left. \partial_z v_{n_z} \right|_{z \approx R - \frac{\rho^2}{2R}} = 0 \tag{91}$$

Finally we formulate once again all our assumptions, i.e. ρ , ξ , $\rho^2/\xi \ll R$. These three reduce to $\xi \ll R$ if $\rho \sim 1/\sqrt{a}$, where $1/\sqrt{a}$ is the characteristic transverse spatial scale of the wave function (see Eq. (96) below).

Now we proceed to the solution itself. First, Eq. (84) should be solved with the boundary conditions (i) (91) at $z = R - \rho^2/2R$ and (ii) $v_i \to 0$ as $z \to -\infty$.

The solution is then

$$v_{n_z}(z;\rho) = \operatorname{Ai}\left(\frac{\omega_{n_z}(\rho) - z\nabla\omega_L}{\xi\nabla\omega_L}\right),$$
 (92)

where

$$\omega_{n_z}(\rho) = \left(R - \frac{\rho^2}{2R} + \xi \alpha'_{n_z}\right) \nabla \omega_L \tag{93}$$

and $\alpha'_n < 0$ is the *n*-th zero of the derivative of the Airy function Ai'.

Then Eq. (86) describes a two-dimensional harmonic oscillator

$$\left[D\partial_{\perp}^{2} - \frac{\nabla\omega_{L}}{R} \frac{\rho^{2}}{2}\right] w(\rho)e^{im\varphi} = \left(\omega - \left(\alpha'_{n_{z}}\xi + R\right)\nabla\omega_{L}\right)w(\rho)e^{im\varphi}. \tag{94}$$

Solution in polar coordinates is

$$w_{n_{\rho}m}(\rho) = \rho^{|m|} e^{-a\rho^2/2} L_{n_{\rho}}^{|m|}(a\rho^2),$$
 (95)

where $L_n^{\alpha}(z)$ are the Laguerre polynomials and we denoted

$$a^2 = \frac{\nabla \omega_L}{2DR} \equiv \frac{1}{2\xi^3 R}.$$
 (96)

The corresponding eigenfrequencies are

$$\omega_{n_z n} = \omega_L + R \nabla \omega_L + \xi \nabla \omega_L \left[\alpha'_{n_z} - \sqrt{2 \frac{\xi}{R}} (n+1) \right], (97)$$

where ω_L is the Larmor frequency in the center of the sphere, $n=2n_\rho+|m|$. Since $\xi/R\ll 1\sim \alpha_n'$ we see that the lower-lying levels belong to α_0 and therefore decay exponentially with diminishing z. Modes with $n_z=1$ will make a single oscillation before vanishing, modes with $n_z=2$ a double, etc.

Again we remark that only the modes with zero azimuthal quantum number m couple to the rf field. Eigenfunctions with m=0 occur for even $n=2n_{\rho}$.

Eq. (97) reduces to (59) in the limit $\xi/R \to 0$ as it must. Indeed, in both (97) and (59) there figures the Larmor frequency at the top of a sample — z = L for (59) and z = R for (97) and the second term in brackets in (97) tends to zero when $\xi/R \to 0$.

If we introduce dimensionless frequencies according to [17] $\omega_{\alpha} = \omega_L + R \nabla \omega_L f_{\alpha}$, we conclude that the observable eigenfrequencies for our problem are described in the adiabatic approximation by

$$f_{\alpha} = 1 + \frac{\xi}{R} \left[\alpha'_{n_z} - \sqrt{2\frac{\xi}{R}} (2n_{\rho} + 1) \right].$$
 (98)

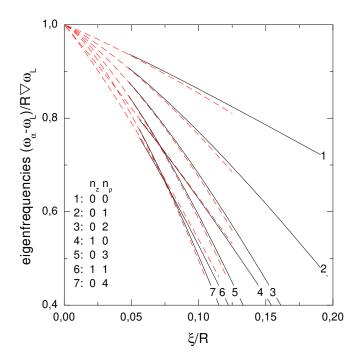


FIG. 3: Comparison of the first several spin wave modes frequencies in a cavity of spherical shape obtained numerically (solid curves [17]) and in the adiabatic approximation (dashed curves Eq. (98)). The eigenfrequencies are plotted as functions of the ratio ξ/R of the characteristic wavelength to the sphere radius. While numerics is the method of choice for relatively large ξ/R when adiabatics breaks down, it requires increasingly larger basis to obtain reliable results for small ξ/R . In this region it is easier to calculate eigenfrequencies in adiabatic approximation.

The comparison between this formula and the results obtained numerically in Ref. [17] is shown in Fig. 3. In Ref. [17] the combination ξ/R was designated as Δ .

Note that the numerical scheme developed in Ref. [17] requires more and more computational effort for ξ tending to zero. The calculation time to get safe eigenfrequencies values grows. That is why the numerical curves are not shown in the vicinity of zero. Since we ourselves use a similar computational technique we put off more detailed discussion until Section V.

Contrariwise, the discrepancy between approximate and numerical curves at large ξ is accounted for by inapplicability of adiabatics in this region as discussed above. So approximate and numerical methods complement each other.

B. Effects of dipolar field in the first order of perturbation theory

We now calculate the demagnetizing corrections (63) to the modes in a sphere.

As we saw in the previous subsection, the dipolar-free

solution of the equations of motion satisfying boundary conditions (53) is

$$\psi_{n_z n_\rho 0} = c_{n_z n_\rho 0} \operatorname{Ai}\left(\frac{R - \frac{\rho^2}{2R} - z}{\xi} + \alpha'_{n_z}\right) e^{-a\rho^2/2} L_{n_\rho}(a\rho^2), \tag{99}$$

where $n_z, n_\rho = 0, 1, 2, ..., \infty$, and m was put equal to zero because only the modes with m=0 couple to the homogeneous rf field. Furthermore, for simplicity we consider modes with $n_{\rho} = 0$ for which $L_{n_{\rho}} = 1$.

In order to calculate the normalization coefficient $c_{n_z 00}$

$$c_{n_z 00}^{-2} = 2\pi \int_0^\infty e^{-a\rho^2} \int_{-R + \frac{\rho^2}{2R}}^{R - \frac{\rho^2}{2R}} \operatorname{Ai}^2\left(\frac{R - \frac{\rho^2}{2R} - z}{\xi}\right) dz \, \rho d\rho$$

we make the substitution $x = (R - \rho^2/2R - z)/\xi$

$$c_{n_z00}^{-2} = 2\pi\xi \int_0^\infty e^{-a\rho^2} \int_0^{\frac{2R-\frac{\rho^2}{2R}}{2}\to\infty} \operatorname{Ai}^2(x+\alpha'_{n_z}) dx \,\rho d\rho$$
$$= \frac{\pi\xi}{a} \int_0^\infty \operatorname{Ai}^2(x+\alpha'_{n_z}) dx, \qquad (100)$$

Here the upper limit of integration over x may be estimated as $\sim (R/\xi - 1/aR\xi) = (R/\xi - \sqrt{2\xi/R}) \gg 1$, after which the integral over x decouples from that over ρ in the approximation $\xi/R \ll 1$.

In the case of a sphere $\widehat{\underline{n}}_{zz}[1] = n^{(z)} = \frac{1}{3}$ and as was already mentioned there is no contribution to the spectrum distortion from the static dipolar field. One needs only to calculate the second integral in (63).

Again, the δ -functional term in (68) using [22]

$$\int_0^\infty k J_{\nu}(k\rho) J_{\nu}(k\rho') dk = \frac{1}{\rho} \delta(\rho - \rho')$$

can be easily seen to give a constant 1 as it should. In the limit $\xi/R \to 0$ a sphere transforms into a half-space, the modes being localized near the boundary. A half-space is a particular case of a slab, with the height $L \to \infty$. Hence the solutions in a sphere in the limit $\xi/R \to 0$ transform into solutions for a thick slab depending on only z. The demagnetizing tensor for such solutions reduces to a constant (61).

The second term in (68) gives

$$\int_{V} \psi_{n_{z}} (z) \underline{\widehat{n}}_{zz} [\psi_{n_{z}}(z)] d^{3}\mathbf{r} = -\pi c_{n_{z}}^{2} \xi^{2} \int_{0}^{\infty} k^{2} \int_{0}^{\infty} e^{-a\rho^{2}/2} J_{0}(k\rho) \qquad \qquad \int_{0}^{\infty} e^{-k^{2}/a} e^{-kp} k^{2} dk, \qquad (103)$$

$$\times \int_{0}^{\infty} e^{-a\rho'^{2}/2} J_{0}(k\rho') \int_{0}^{\infty} \operatorname{Ai}(x + \alpha'_{n_{z}}) \int_{0}^{\infty} \operatorname{Ai}(x' + \alpha'_{n_{z}}) \text{ where } p = \xi |x - x'|, \text{ is a function of } p\sqrt{a} \sim \sqrt[4]{\xi/R}. \text{ Therefore, we can substitute (103) with the zeroth term of its}$$

$$\times e^{-k\xi \left|x - x' + \frac{\rho^{2} - \rho'^{2}}{2R\xi}\right|} dx' dx \, \rho' d\rho' \, \rho d\rho \, dk. \qquad (163)$$

The two terms under the module sign appeared from |zz'. We can estimate $x - x' \sim 1$ and $(\rho^2 - \rho'^2)/2R\xi \sim$ $1/2R\xi a = \sqrt{\xi/2R}$, therefore $|z-z'| \approx \xi |x-x'|$. Then the integrals over ρ and ρ' can be taken [25, formula 6.631]

$$\int_0^\infty e^{-a\rho^2/2} J_0(k\rho)\rho d\rho = \frac{1}{a} e^{-k^2/2a}.$$
 (102)

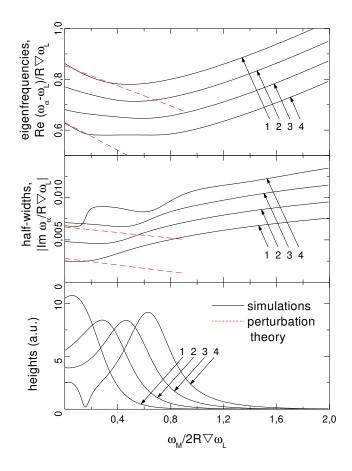


FIG. 4: The dependence of the characteristics (frequencies, half-widths and heights) of the first four modes on the strength of the demagnetizing field ω_M (solid curves) obtained by numerical simulations in Section V. Input parameters are $\xi/R = 0.1$, C = 20. Modes are numbered in the same order as on Fig. 2. First order perturbational corrections (dashed lines) calculated in the text belong to the region $\omega_M/2R\nabla\omega_L\ll 1$. Discrepancy between numerical and analytical results is accounted for by the restrictions of the adiabatic approximation used to fulfill analytical calculations. Perturbation calculations were done only for the modes with radial quantum numbers $n_{\rho} = 0$, among the four depicted only the first and the fourth are of the type.

The integral over k

$$k\rho) \qquad \int_0^\infty e^{-k^2/a} e^{-kp} k^2 dk, \qquad (103)$$

(16) Expansion in series with respect to $p\sqrt{a}$, which is $\frac{1}{4}\sqrt{\pi a^3}$. Then

$$\int_{V} \psi_{n_{z}} (z) \widehat{\underline{n}}_{zz} [\psi_{n_{z}}(z)] d^{3} \mathbf{r} = 1 - \frac{\Phi_{n_{z}}}{2} \sqrt{\pi a} \xi$$

$$= 1 - \frac{\Phi_{n_{z}} \sqrt{\pi}}{2} \sqrt[4]{\frac{\xi}{2R}}, \tag{104}$$

where Φ_{n_z} are the same numbers as in the case of a cylin-

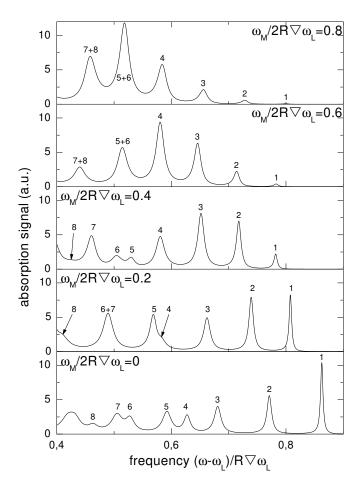


FIG. 5: Spin wave spectra obtained numerically in Section V for several $\omega_M/2R\nabla\omega_L < 1$. Input parameters are $\xi/R = 0.1$, C = 20. Modes are numbered in the same order as on Fig. 2. Modes weights are redistributing between adjacent modes with ω_M growing. Not only the weights but also half-widths and positions of themodes change.

In the end we obtain for the corrections to the modes

$$\delta_{\rm dip}\omega_{\alpha}^{\rm sphere} = \omega_M \left(-\frac{1}{3} + \frac{\Phi_{n_z}\sqrt{\pi}}{4} \sqrt[4]{\frac{\xi}{2R}} \right).$$
 (105)

And correspondingly for the corrections to the imaginary parts of the modes

$$\delta_{\rm dip} \Im \omega_{\alpha}^{\rm sphere} = \frac{\omega_M}{12C} \frac{\Phi_{n_z} \sqrt{\pi}}{4} \sqrt[4]{\frac{\xi}{2R}}.$$
 (106)

The parameter determining the relative value of the dipolar field effects in a sphere is indeed (3).

In the next section we will solve the eigenvalue problem in a sphere in the presence of a dipolar filed of an arbitrary strength. It is interesting to compare the results of numerical simulations with the first order perturbational corrections calculated above. To this end the positions $\Re(\omega_{\alpha}-\omega_{L})$ and half-widths $\Im\omega_{\alpha}$ of the first four modes

obtained from both numerics and analytics are plotted on Fig. 4 for several ω_M . Heights are plotted only as obtained numerically. The spectra themselves calculated numerically for several values of ω_M are shown on Fig. 5.

V. SPHERE. NUMERICAL CALCULATIONS

The complexity of the Hamiltonian (43) does not allow finding exact eigenfunctions by analytical methods apart from using perturbation theory. Nevertheless it is always possible to solve equation (52) numerically. We chose a spherical container for numerical investigations.

Before proceeding to the description of the simulation scheme utilized, a formalism is to be established of solving eigenvalue problem with a non-Hermitian Hamiltonian. Of interest for us is the generalization of the expansion (54) of the Green function into series over eigenfunctions. The following subsection is dedicated to the topic.

In the two remaining subsections we discuss correspondingly the technique and the results, other than already mentioned in the previous section, of the numerical simulations.

A. Green function of a non-Hermitian Hamiltonian

In this subsection we derive an analogue of (54) for a non-Hermitian Hamiltonian $\widehat{\mathcal{H}} \neq \widehat{\mathcal{H}}^+$. For $\widehat{\mathcal{H}} \neq \widehat{\mathcal{H}}^+$ the set of eigenfunctions $|\alpha\rangle$ of $\widehat{\mathcal{H}}$ is not orthogonal. A second set of functions, viz., the set of eigenfunctions of the Hermitian conjugate operator $\widehat{\mathcal{H}}^+$, is to be introduced [24].

The eigenvalues of the operator $\widehat{\mathcal{H}}^+$ are just the complex conjugates of the eigenvalues of $\widehat{\mathcal{H}}$. Indeed, the eigenvalues are found from a secular equation. And for the Hermitian conjugate operators these algebraic equations may be shown to be complex conjugate.

Thus the set of eigenfunctions of $\widehat{\mathcal{H}}^+$ may always be numbered with the same index α . To distinguish this set from $|\alpha\rangle$ we will denote it by $|\alpha\rangle$

$$\widehat{\mathcal{H}}|\alpha\rangle = \omega_{\alpha}|\alpha\rangle, \tag{107}$$

$$\widehat{\mathcal{H}}^+|\alpha\rangle = \omega_{\alpha}^*|\alpha\rangle. \tag{108}$$

However, it should be borne in mind that $|\alpha\rangle$ like $|\alpha\rangle$ is an ordinary set of ket-vectors, which has the corresponding set of bra-vectors.

It turns out then that, notwithstanding that neither the set $|\alpha\rangle$ nor $|\alpha\rangle$ is orthogonal, there is orthogonality between the two sets. Indeed, following a conventional scheme of proving mutual orthogonality of eigenfunctions, we note that

$$\langle \alpha | \widehat{\mathcal{H}} | \beta \rangle = \omega_{\beta} \langle \alpha | \beta \rangle.$$

On the other hand,

$$\langle \alpha | \widehat{\mathcal{H}} = (\widehat{\mathcal{H}}^+ | \alpha \rangle)^+ = (\omega_{\alpha}^* | \alpha \rangle)^+ = \omega_{\alpha} \langle \alpha |.$$
 (109)

Multiplying this by $|\beta\rangle$ and subtracting the previous result, we see that

$$(\omega_{\alpha} - \omega_{\beta}) \langle \alpha | \beta \rangle = 0. \tag{110}$$

Thus $|\beta\rangle$ and $|\alpha\rangle$ are orthogonal if $\alpha \neq \beta$. So it is said that the two sets $|\alpha\rangle$ and $|\alpha\rangle$ constitute a biorthogonal set of eigenfunctions.

The expansion of an arbitrary function into a convergent series is then possible

$$|x\rangle = \sum_{\alpha} |\alpha\rangle \langle \! \langle \alpha | x \rangle. \tag{111}$$

Here the eigenfunctions are supposed to be normalized so that

$$\langle \alpha | \beta \rangle = \delta_{\alpha\beta}. \tag{112}$$

Performing such an expansion for $|h^{+}\rangle$ in (41), one obtains

$$\widehat{\mathcal{G}}_{\omega} = \sum_{\alpha} \frac{|\alpha\rangle \langle \! \langle \alpha|}{\omega_{\alpha} - \omega}. \tag{113}$$

This is the sought-for generalization of (54). For a Hermitian Hamiltonian the two sets coincide $|\alpha\rangle = |\alpha\rangle$, and (113) reduces to (54).

Thus we see from (51) that the spectrum of a non-Hermitian Hamiltonian consists of a set of Lorentzians at $\omega = \Re \omega_{\alpha}$ with half-widths $\Im \omega_{\alpha}$ each entering with a weight $\langle h^{e+} | \alpha \rangle \langle \alpha | h^{e+} \rangle$. If the rf field can be regarded as uniform on the scales of the sample, the relative weights of the Lorentzian peaks are

$$\int \langle \mathbf{r} | \alpha \rangle d^3 \mathbf{r} \int \langle \alpha | \mathbf{r}' \rangle d^3 \mathbf{r}'. \tag{114}$$

In our particular case, the Hamiltonian (43) is symmetric $\widehat{\mathcal{H}}^+ = \widehat{\mathcal{H}}^*$. This is trivial to see without the dipolar field term, but this term can also be shown to be (real) symmetric, since partial differential operator ∂_z^2 and the Green operator $\widehat{\mathcal{G}}_{\infty}$ are both real symmetric and commutative $\partial_z^2 \widehat{\mathcal{G}}_{\infty} = \widehat{\mathcal{G}}_{\infty} \partial_z^2$ (We remind that for an integral operator with a kernel $G(\mathbf{r}, \mathbf{r}')$ Hermitian conjugate has the kernel $G^*(\mathbf{r}', \mathbf{r})$). Indeed, we write

$$\partial_z^2 \hat{\mathcal{G}}_{\infty} \mathbf{m} = \partial_z^2 \int \frac{\mathbf{m}(\mathbf{r}')}{|\mathbf{r} - \mathbf{r}'|} d^3 \mathbf{r}' = \int \mathbf{m}(\mathbf{r}') \partial_{z'}^2 \frac{1}{|\mathbf{r} - \mathbf{r}'|} d^3 \mathbf{r}'.$$
(115)

Taking the integral two times by parts and taking into account that $\mathbf{m}(\mathbf{r}')/|\mathbf{r}-\mathbf{r}'|\to 0$ at $z'\to\pm\infty$, we get

$$\int \frac{\partial_{z'}^{2} \mathbf{m}(\mathbf{r}')}{|\mathbf{r} - \mathbf{r}'|} d^{3} \mathbf{r}' = \hat{\mathcal{G}}_{\infty} \partial_{z}^{2} \mathbf{m}.$$
 (116)

Therefore from the definition (108) we immediately conclude that in the case of a symmetric Hamiltonian $\widehat{\mathcal{H}}^+ = \widehat{\mathcal{H}}^*$ the two sets of eigenfunctions are related through $\langle \mathbf{r} | \alpha \rangle = \langle \mathbf{r} | \alpha \rangle^* \equiv \langle \alpha | \mathbf{r} \rangle$. Expression (114) for the relative weights of the modes simplifies then to

$$\left(\int \langle \mathbf{r} | \alpha \rangle d^3 \mathbf{r} \right)^2. \tag{117}$$

Note that the (complex) value itself of the integral is squared, not its absolute value, as it would be should the Hamiltonian be Hermitian. We will use the expression (117) for the modes weights in numerical calculations of the spectra.

B. Numerical approach

One of the methods for solving a spectral Sturm-Liouville problem (conceptually, perhaps, the simplest) consists in its finite-dimensional approximation. Formally, we then are left with standard algebraic spectral problem. For the solution of the latter one can implement one of ready safe well-established algorithms. However, one must be cautious with the dimension of approximation.

One of the possible discretization techniques is to find eigenfunctions in the representation of some complete orthonormal set of functions when the Hamiltonian (43) would become a matrix. Such a scheme was developed in application to spin waves in Ref. [16], [17].

A handy orthonormal set to choose is that of eigenfunctions of the Laplace operator satisfying the boundary conditions for the geometry in question

$$\left[\partial^2 + k_\mu^2\right] \left|\mu\right\rangle = 0, \tag{118}$$

$$\widehat{n}_i \partial_i |\mu\rangle|_{\partial} = 0. \tag{119}$$

Here μ stands for a complete set of indices needed to describe a state, k_{μ} are waveconstants. In the case of such a choice of the set the first term of the Hamiltonian (43) becomes trivial and the boundary conditions are met automatically.

The eigenfunctions $|\alpha\rangle$, $|\alpha\rangle$ of the operators $\widehat{\mathcal{H}}$, $\widehat{\mathcal{H}}^+$ then take the form

$$|\alpha\rangle = \sum_{\mu} |\mu\rangle\langle\mu|\alpha\rangle, \qquad |\alpha\rangle = \sum_{\nu} |\nu\rangle\langle\nu|\alpha\rangle.$$
 (120)

where the coefficients of expansion $\langle \mu | \alpha \rangle$ and $\langle \nu | \alpha \rangle$ are found numerically as right and left eigenvectors of the matrix form of the Hamiltonian (43) corresponding to eigenfrequencies ω_{α}

$$\sum_{\nu} \mathcal{H}_{\mu\nu} \langle \nu | \alpha \rangle = \omega_{\alpha} \langle \mu | \alpha \rangle, \tag{121}$$

$$\sum_{\nu} \langle \alpha | \nu \rangle \mathcal{H}_{\nu\mu} = \omega_{\alpha} \langle \alpha | \mu \rangle, \qquad (122)$$

where $\mathcal{H}_{\mu\nu} = \langle \mu | \widehat{\mathcal{H}} | \nu \rangle$.

For a sphere μ denotes the set n, l, m of the radial, polar and azimuthal quantum numbers: $n, l = 0, 1, 2, \ldots, m = -l, -l+1, \ldots, l-1, l$. The corresponding basis is

$$\langle \mathbf{r} | \mu \rangle = \langle \mathbf{r} | nlm \rangle = c_{nl} j_l(k_{nl}r) Y_l^m(\widehat{\mathbf{r}})$$
 (123)

where j_l is the spherical Bessel function, Y_l^m is the spherical harmonic, and renormalization coefficients c_{nl} are defined according to

$$c_{nl}c_{n'l}\int_{0}^{R} j_{l}(k_{nl}r)j_{l}(k_{n'l}r)r^{2}dr = \delta_{nn'}.$$
 (124)

The waveconstants k_{nl} depend on the boundary condition. That of (119) requires that $k_{nl}R$ be the (n+1)-th zero of the derivative $\partial_r j_l(r)$ of the spherical Bessel function.

Since we are interested only in axisymmetric modes, which couple to a homogeneous rf field, we may simplify formulas by working with a sub-basis $|nl0\rangle$.

Infinite indexing n, l is to be truncated at some finite values for numerical computation. Maximum values of n_{max} , l_{max} are restricted by computational tractability of resulting matrices.

On the other hand, justification for such a truncation is that coefficients $\langle nl|\alpha\rangle$ tend to zero for large n,l because of the oscillating character of j_l . We expect $\langle nl|\alpha\rangle$ close to zero when the characteristic scale ξ of the function $\langle \mathbf{r}|\alpha\rangle$ becomes greater then the period $\sim R/n$ of the oscillations of the basis function j_l . Empirically, $n_{\max}=10$ is already quite good for customary $\xi/R\sim 0.1$. Note that change in $j_l(k_{nl}r)$ with increasing l is much less dramatic. So more l's are to be retained in the sub-basis. We used $l_{\max}=51$. Further increase of n_{\max} , l_{\max} proved to have no apparent effect on the spectra for $\xi/R\sim 0.1$.

However, for $\xi/R \to 0$ more and more sub-basis functions should be kept, which leads to rapid slowing down of the computations. In this limit adiabatic approximation (see Sec. IV) gives safer results.

It is convenient to seek for the eigenfrequencies ω_{α} in the form $\omega_L + R\nabla\omega_L f_{\alpha}$. The Hamiltonian for the matrix equation on f_{α}

$$\langle nl|\widehat{\mathcal{H}}_{f}|n'l'\rangle = -\left(\frac{\xi}{R}\right)^{3} \left(1 + \frac{i}{C}\right) \left(k_{nl}R\right)^{2} \delta_{nn'}\delta_{ll'} + \left\langle nl\left|\frac{z}{R}\right|n'l'\right\rangle + \frac{\omega_{M}}{2R\nabla\omega_{L}} \left\langle nl\left|\frac{1}{3} - \widehat{\underline{n}}_{zz}\right|n'l'\right\rangle$$
(125)

comprises three parameters — ξ/R , the ratio $\omega_M/2R\nabla\omega_L$ of ω_M to the total field gradient over the sample and the regime parameter C. Here we have used $1-2n_{\rm sphere}^{(z)}=\frac{1}{3}$.

The matrix elements of z/R and of $\underline{\hat{n}}_{zz}$ by integrating over the solid angle with appropriate spherical functions reduce to integrals over the radial coordinate r.

The matrix elements of z/R were written in [17], the integrals arising should be calculated numerically. Rather

lengthy calculations of the matrix elements of $\underline{\hat{n}}_{zz}$ were separated into Appendix B.

We cite here only the results. The matrix elements of $z/R = r\cos\theta/R$, where θ is the spherical polar angle are non-zero only if $l' = l \pm 1$

$$\langle nl | z/R | n', l' = l \pm 1 \rangle$$
 (126)
= $c_{\lambda}^{0} c_{nl} c_{n'l'} \int_{0}^{R} j_{l}(k_{nl}r) j_{l'}(k_{n'l'}r) r^{3} dr/R.$

Here λ is the greater of l, l' and

$$c_{\lambda}^{0} = \lambda / \sqrt{4\lambda^{2} - 1}. \tag{127}$$

The matrix elements of $\widehat{\underline{n}}_{zz}$ are non-zero only if $l' = \{l, l \pm 2\}$ (see (B28) in Appendix B)

$$\langle n \ l | \frac{1}{3} - \underline{\widehat{n}}_{zz} | n'l \rangle = \delta_{nn'} \left[\frac{1}{3} - (c_l^0)^2 - (c_{l+1}^0)^2 \right], \quad (128)$$

$$\langle n \ l | \frac{1}{3} - \underline{\widehat{n}}_{zz} | n', l' = l \pm 2 \rangle = c_{\lambda}^0 c_{\lambda-1}^0 c_{nl} c_{n'l'} R^2$$

$$\times \frac{k_{nl} j_{l+1} (k_{nl} R) j_l (k_{n'l'} R) - k_{n'l'} j_{l+1} (k_{n'l'} R) j_l (k_{nl} R)}{k_{nl}^2 - k_{n'l'}^2}$$

It may be verified that the matrix $\langle nl|\widehat{\mathcal{H}}_f|n'l'\rangle$ is indeed symmetric.

Algebraic eigenvalue problem for (125) with (126) was solved using standard subroutine from the Linear Algebra Package LAPACK. Eigenvectors were then normalized and the left and right eigenvectors used to find modes weights.

In calculating modes weights using (121), (122) we note that $\langle \mathbf{r}|000\rangle=1/\sqrt{V}$, where $V=4\pi R^3/3$ is the sphere volume. Thus

$$\int \langle \mathbf{r} | nlm \rangle d^3 \mathbf{r} = \sqrt{V} \langle 000 | nlm \rangle = \sqrt{V} \delta_{n0} \delta_{l0} \delta_{m0}. \quad (129)$$

The general formula (114) in this case reduces to

$$V\langle 000|\alpha\rangle\langle \alpha|000\rangle. \tag{130}$$

C. Results of simulations

Numerical results in the absence of the dipolar field were obtained in Ref. [17]. When $\omega_M=0$ there remain only two parameters in the problem — the ratio ξ/R of the characteristic wavelength to the sphere radius and the regime parameter C which determines half-widths of the modes. The dependence of the spin wave spectrum on ξ/R in the limit of weak demagnetizing field was plotted in Fig. 3 to compare adiabatic approximation with simulations. A typical absorption signal in the absence of the dipolar field is depicted as pale curves in Fig. 6 for several C. Decrease in C results in modes broadening without changing their positions.

When ω_M is small enough the dipolar field constitutes a perturbation to conventional Silin spin waves. It is this regime which was studied perturbationally in Sec. IV.2.

In this subsection we shortly consider other results of numerical calculations, viz., regimes of intermediate and strong demagnetizing fields. Although these regimes were

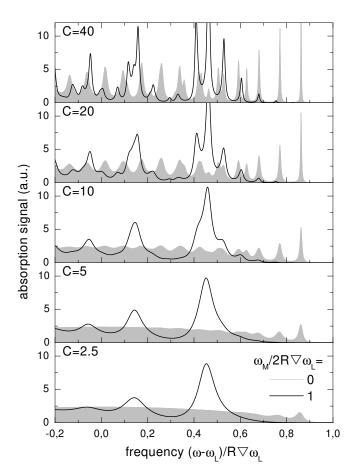


FIG. 6: Absorption signals of a polarized Fermi liquid in a spherical container for several regime parameters C in neglect of the dipolar field effects $\omega_M=0$ (pale curves) and for a dipolar field of an intermediate strength $\omega_M/2R\nabla\omega_L=1$ (solid curves). The ratio ξ/R was put 0.1.

As ω_M increases the spin wave spectrum undergoes crossover from Silin type for small demagnetizing fields $(\omega_M/2R\nabla\omega_L<1)$ to magnetostatic type for large demagnetizing fields $(\omega_M/2R\nabla\omega_L>1)$. On a gross scale this transition is represented in Fig. 7 for $\xi/R=0.1$ and C=20 (pale curves) and C=5 (solid curves). Modes weights change so that adjacent Silin modes group into fewer magnetostatic modes. These separate at even larger ω_M until a uniform (Kittel) mode singles out at extremely large ω_M .

This latter mode is the only one to remain because we chose a uniform radio-frequency field for the response of the system. And a non-uniform rf field is required to couple to non-uniform magnetostatic modes since the influence of external field gradient $\nabla \omega_L$ is negligible for large ω_M .

The behavior described is not altered by larger dissipation (smaller C) other than Silin modes grouping becomes more pronounced (see solid curves on Fig. 7).

The dependence on C of a spectrum for a demagnetizing filed of an intermediate strength $(\omega_M/2R\nabla\omega_L=1)$ is plotted in Fig. 6 as solid curves. Pronounced adjacent modes for larger C merge into magnetostatic conglomerates with no distinction for smaller C. No apparent

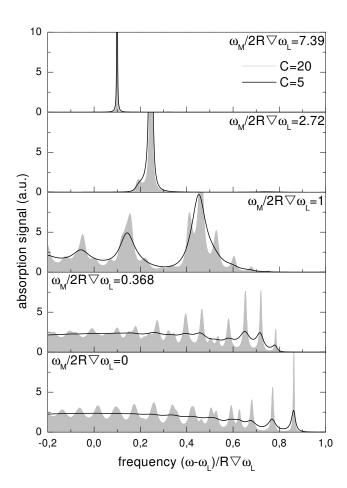


FIG. 7: From bottom to top — evolution of the spin waves spectrum of a polarized Fermi liquid at a crossover from weak to strong demagnetizing field. Several adjacent Silin modes form a group which evolves further as a magnetostatic whole. The distance between magnetostatic modes grows with ω_M until we are left with the sole mode in which magnetization in the whole sample oscillates uniformly. Input parameters were $\xi/R=0.1,\ C=20$ (pale curves) and C=5 (solid curves).

VI. DISCUSSION

We studied the influence of the dipolar (or demagnetizing) field on the spectrum of linear standing spin waves in a polarized Fermi liquid in a finite container.

The demagnetizing field was found to distort the dipolarfree spectrum changing both relative distances between modes and their widths, this change being characterized by the quantity (2) or (3) depending on the shape of the specimen.

There are two roughly equal contributions to the spin wave spectrum distortion, — one from the inhomogeneity of the static demagnetizing field and the other from the demagnetizing field produced by the rotating part of the magnetization.

The first contribution exists only in non-ellipsoidal samples making them disadvantageous if the dipolar field effects are unfavorable.

Since the spin wave spectra are used for measuring the transverse relaxation time τ , we estimated that the dipolar restrictions on the correct determination of τ in Ref. [10] from the conventional interpreting of the spectra was about 4.2%.

For even higher values of the parameters (2) and (3) the spectra no longer belong to the Silin type but rather to the magnetostatic and become unrevealing of the liquids characteristics.

Acknowledgments

The authors are grateful to Prof. I. A. Fomin for sharing with them his preliminary view of the problem. One of us (P. K.) also thanks the staff of CRTBT for their hospitality.

The work was financially supported by the Program "Jumelage entre ENS et Institut Landau" and the Landau Scholarship from Forschungszentrum Jülich, Germany (P. K.).

APPENDIX A: SPIN WAVES IN AN INFINITE MEDIUM IN A UNIFORM MAGNETIC FIELD

The non-local dipolar term $\widehat{\underline{n}}[\mathbf{m}]$ is known to become local in the important case of a medium infinite in two directions, with the proviso that \mathbf{m} depends on only the remaining third coordinate. The direction in which \mathbf{m} varies we denote as \hat{s} , and then the medium should be infinite in the two directions perpendicular to \hat{s} .

In such conditions

$$\partial_i \partial_j \int_V \frac{f(\mathbf{r}')}{|\mathbf{r} - \mathbf{r}'|} d^3 \mathbf{r}' = \hat{s}_i \hat{s}_j \partial_s \int \partial_s \hat{\mathcal{G}}_{1d}(s - s') f(s') ds',$$
(A1)

where by definition

$$\partial_a \hat{\mathcal{G}}_{1d}(a) = \int_{-\infty}^{\infty} \partial_a \frac{d^2 \mathbf{r}'_{\perp}}{\sqrt{\mathbf{r}'_{\perp}^2 + a^2}} = -\pi a \int_{a^2}^{\infty} \frac{dy}{y^{3/2}} = -2\pi \mathrm{sgn}a$$

Here \mathbf{r}_{\perp} denotes the coordinate vector in the plane perpendicular to \hat{s} .

So
$$\widehat{\underline{n}}_{ij}[f] = \hat{s}_i \hat{s}_j f$$
 and

$$\widehat{\underline{n}}[\mathbf{m}] = \hat{s}(\hat{s}\mathbf{m}). \tag{A2}$$

The case of an infinite medium in a uniform magnetic field (i.e. $\nabla \omega_L = 0$) is the simplest. Looking for a solution of (37) in the form of a running wave

$$\mathbf{m}(\mathbf{r}) = \mathbf{m}_0 e^{i\mathbf{k}\mathbf{r}} \tag{A3}$$

we have $\hat{s} = \hat{k}$. Hence, Eq. (37) from which the components of the constant \mathbf{m}_0 are to be found, becomes a linear algebraic equation

$$\begin{pmatrix} \widetilde{\omega}_L + \omega_M \hat{k}_x^2 & -i\widetilde{\omega} + \omega_M \hat{k}_x \hat{k}_y \\ i\widetilde{\omega} + \omega_M \hat{k}_x \hat{k}_y & \widetilde{\omega}_L + \omega_M \hat{k}_y^2 \end{pmatrix} \mathbf{m}_0 = \frac{\omega_M}{4\pi} \mathbf{h}_{\perp}^e,$$

where $\widetilde{\omega}_L = \omega_L - Dk^2$ and $\widetilde{\omega} = \omega + i(D/C)k^2$.

 \mathbf{m}_0 as a function of frequency has resonance at the ω which render the determinant of the matrix zero. This gives a Holstein-Primakoff type spectrum with an additional attenuation term due to dissipation $C^{-1} \neq 0$

$$\omega = \sqrt{(\omega_L - Dk^2) \left(\omega_L - Dk^2 + \omega_M \sin^2 \theta\right)} - i \frac{D}{C} k^2,$$
(A4)

where θ is the angle between \hat{z} and \mathbf{k} .

APPENDIX B: MATRIX ELEMENTS OF THE DEMAGNETIZING OPERATOR

In this Appendix we are going into the detail of calculation of the matrix elements of the dipolar integrodifferential operator $\underline{\widehat{n}}_{zz}$. We show that only those elements $\langle nlm|\underline{\widehat{n}}_{zz}|n'l'm'\rangle$ are non-zero that are between the states with m=m' and $l'=l,l\pm 2$.

Before proceeding we remark on notations. We will write the integral operator in (16) as

$$\hat{\mathcal{G}}_{\infty} \mathbf{M}(\mathbf{r}) = \int \frac{\mathbf{M}(\mathbf{r}')}{|\mathbf{r} - \mathbf{r}'|} d^3 \mathbf{r}', \tag{B1}$$

justification being that $\hat{\mathcal{G}}_{\infty}$ is the Green operator for Laplace equation with the boundary condition of vanishing at infinity.

So our plan for this section is, first, to calculate $\hat{\mathcal{G}}_{\infty}|nlm\rangle$. Then, secondly, we calculate the result of acting of ∂_z^2 on an arbitrary function $f(\mathbf{r})$ expanded in spherical harmonics

$$f(\mathbf{r}) = \sum_{lm} f_{lm}(r) Y_l^m(\hat{\mathbf{r}})$$
 (B2)

By substituting $\hat{\mathcal{G}}_{\infty}|nlm\rangle$ for f we eventually find the matrix elements themselves.

1. Calculation of $\hat{\mathcal{G}}_{\infty}|nlm\rangle$

We find $\hat{\mathcal{G}}_{\infty}|nlm\rangle$ directly by integration, using a wellknown formula from the theory of spherical harmonics

$$\frac{1}{|\mathbf{r} - \mathbf{r}'|} = \sum_{lm} \frac{4\pi}{2l+1} Y_l^m(\hat{\mathbf{r}}) Y_l^{m*}(\hat{\mathbf{r}}') \frac{r_<^l}{r_>^{l+1}},$$

where $r_{<}(r_{>})$ is the smaller (larger) of r and r'. Then

$$\hat{\mathcal{G}}_{\infty}|nlm\rangle = \frac{4\pi}{2l+1}c_{nl}Y_{l}^{m}(\hat{\mathbf{r}})$$

$$\times \left(\int_{0}^{r} \frac{r'^{l}}{r^{l+1}} + \int_{r}^{R} \frac{r^{l}}{r'^{l+1}}\right)j_{l}(k_{nl}r')r'^{2}dr'.$$
(B3)

The integrals at the right-hand side can be taken easily as follows. We notice that [26]

$$x^{-l}j_{l+1}(x) = -\partial_x \left[x^{-l}j_l(x) \right], \tag{B4}$$

$$x^{l+1}j_{l-1}(x) = \partial_x \left[x^{l+1}j_l(x) \right].$$
 (B5)

Taking integrals from the two sides we obtain

$$\int_{0}^{x} \left(\frac{y}{x}\right)^{l+1} j_{l-1}(y) dy = j_{l}(x), \tag{B6}$$

$$\int_{x}^{a} \left(\frac{x}{y}\right)^{l} j_{l+1}(y) dy = j_{l}(x) - \left(\frac{x}{a}\right)^{l} j_{l}(a).$$
 (B7)

On plugging the above into (B3) and using another property of the spherical Bessel functions

$$j_{l+1}(x) + j_{l-1}(x) = \frac{2l+1}{x}j_l(x)$$
 (B8)

we get a sum of two terms

$$\hat{\mathcal{G}}_{\infty}|nlm\rangle = \frac{4\pi R^2}{(k_{nl}R)^2}|nlm\rangle$$

$$- \frac{4\pi R^2}{2l+1} \frac{c_{nl}}{k_{nl}R} Y_l^m(\hat{\mathbf{r}}) \left(\frac{r}{R}\right)^l j_{l-1}(k_{nl}R).$$
(B9)

This expression is inapplicable when $k_{nl}R = 0$, which takes place for n = l = 0. In this particular case, integrating explicitly, we get

$$\hat{\mathcal{G}}_{\infty}|000\rangle = 4\pi c_{00} Y_0^0(\hat{\mathbf{r}}) j_0(0) \left(\frac{R^2}{2} - \frac{r^2}{6}\right).$$

Calculation of $\partial_z^2 f(\mathbf{r})$

Making use of the overt expressions of the basis vectors in the spherical coordinates

$$\widehat{\mathbf{r}} = \widehat{\mathbf{x}} \sin \theta \cos \varphi + \widehat{\mathbf{y}} \sin \theta \sin \varphi + \widehat{\mathbf{z}} \cos \theta,
\widehat{\boldsymbol{\theta}} = \widehat{\mathbf{x}} \cos \theta \cos \varphi + \widehat{\mathbf{y}} \cos \theta \sin \varphi - \widehat{\mathbf{z}} \sin \theta, \quad (B10)
\widehat{\boldsymbol{\varphi}} = -\widehat{\mathbf{x}} \sin \varphi + \widehat{\mathbf{y}} \cos \varphi,$$

and of the nabla operator

$$\partial = \hat{\mathbf{r}}\partial_r + \hat{\boldsymbol{\theta}}\frac{1}{r}\partial_\theta + \hat{\boldsymbol{\varphi}}\frac{1}{r\sin\theta}\partial_\varphi, \tag{B11}$$

it can be verified that

$$\partial_z = \cos\theta \partial_r + \frac{1}{2r} \sin\theta \left(e^{i\varphi} \hat{l}_- - e^{-i\varphi} \hat{l}_+ \right).$$
 (B12)

Here $\hat{\mathbf{l}} = -i\mathbf{r} \times \boldsymbol{\partial}$ is the angular momentum operator

$$\hat{l}_z = -i\partial_{\varphi}, \quad \hat{l}_{\pm} = e^{\pm i\varphi}(\pm\partial_{\theta} + i\cot{\theta}\partial_{\varphi}),$$
 (B13)

which has the well known effect on the spherical harmon-

$$\hat{l}_z Y_l^m = m Y_l^m, \tag{B14}$$

$$\hat{l}_{+}Y_{l}^{m} = \sqrt{(l-m)(l+m+1)}Y_{l}^{m+1},$$
 (B15)

$$\hat{l}_{-}Y_{l}^{m} = \sqrt{(l+m)(l-m+1)}Y_{l}^{m-1}.$$
 (B16)

The product of each spherical harmonic with $\sin\theta e^{i\varphi}\propto Y_1^1$, $\cos\theta\propto Y_1^0$, or $\sin\theta e^{-i\varphi}\propto Y_1^{-1}$, is a sum [27]

$$\sin \theta e^{-i\varphi} Y_l^m = a_l^m Y_{l+1}^{m-1} - b_l^m Y_{l-1}^{m-1}, \qquad (B17)$$

$$\sin \theta e^{i\varphi} Y_l^m = -a_l^{-m} Y_{l+1}^{m+1} + b_l^{-m} Y_{l-1}^{m+1}, \text{ (B18)}$$

$$\cos \theta Y_l^m = c_{l+1}^m Y_{l+1}^m + c_l^m Y_{l-1}^m \text{ (B19)}$$

$$\cos \theta Y_l^m = c_{l+1}^m Y_{l+1}^m + c_l^m Y_{l-1}^m$$
 (B19)

of the harmonics with the adjacent l and m multiplied each by a coefficient (which, in fact, are particular cases of the Clebsh-Gordan coefficients)

$$a_{l}^{m} = \sqrt{\frac{l-m+1}{2l+1} \frac{l-m+2}{2l+3}},$$

$$b_{l}^{m} = \sqrt{\frac{l+m}{2l+1} \frac{l+m-1}{2l-1}},$$

$$c_{l}^{m} = \sqrt{\frac{l+m}{2l+1} \frac{l-m}{2l-1}}.$$
(B20)

Hence from (B12)

$$\partial_z f = \sum_{lm} \left(-c_{l+1}^m Y_{l+1}^m \hat{\mathcal{L}}_l^+ + c_l^m Y_{l-1}^m \hat{\mathcal{L}}_l^- \right) f_{lm}(r). \quad (B21)$$

Here the coefficients turn out to be the same as in (B19), and we introduced two differentiating operators

$$\hat{\mathcal{L}}_{l}^{+} = -\partial_{r} + l/r,$$

$$\hat{\mathcal{L}}_{l}^{-} = \partial_{r} + (l+1)/r.$$
(B22)

We may rewrite (B21) by shifting the summation indices as

$$\partial_z f(\mathbf{r}) = \sum_{lm} (\partial_z f)_{lm}(r) Y_l^m(\hat{\mathbf{r}}),$$

where

$$(\partial_z f)_{lm} = -c_l^m \hat{\mathcal{L}}_{l-1}^+ f_{l-1,m} + c_{l+1}^m \hat{\mathcal{L}}_{l+1}^- f_{l+1,m}.$$
 (B23)

Then repeating the procedure, we get \tau

$$\partial_z^2 f(\mathbf{r}) = \sum_{lm} (\partial_z^2 f)_{lm}(r) Y_l^m(\hat{\mathbf{r}}),$$

with

$$(\partial_z^2 f)_{lm} = c_l^m c_{l-1}^m \hat{\mathcal{L}}_{l-1}^+ \hat{\mathcal{L}}_{l-2}^+ f_{l-2,m}$$

$$+ \left[(c_l^m)^2 + (c_{l+1}^m)^2 \right] (\partial^2)_l f_{lm}$$

$$+ c_{l+1}^m c_{l+2}^m \hat{\mathcal{L}}_{l+1}^- \hat{\mathcal{L}}_{l+2}^- f_{l+2,m}.$$
(B24)

Here we used that $\hat{\mathcal{L}}_{l-1}^+\hat{\mathcal{L}}_l^- = \hat{\mathcal{L}}_{l+1}^-\hat{\mathcal{L}}_l^+ = -(\partial^2)_l$, where $(\partial^2)_l$ is the l-th component of the Laplace operator

$$\left(\partial^2\right)_l = \partial_r^2 + 2\frac{\partial_r}{r} - \frac{l(l+1)}{r^2}.$$
 (B25)

Changing the summation indices in each term again we arrive at

$$\partial_{z}^{2} f = \sum_{lm} \left(c_{l+1}^{m} c_{l+2}^{m} Y_{l+2}^{m}(\hat{\mathbf{r}}) \hat{\mathcal{L}}_{l+1}^{+} \hat{\mathcal{L}}_{l}^{+} \right.$$

$$+ \left. \left[(c_{l}^{m})^{2} + \left(c_{l+1}^{m} \right)^{2} \right] Y_{l}^{m}(\hat{\mathbf{r}}) \left(\partial^{2} \right)_{l} \right.$$

$$+ \left. c_{l-1}^{m} c_{l}^{m} Y_{l-2}^{m}(\hat{\mathbf{r}}) \hat{\mathcal{L}}_{l-1}^{-} \hat{\mathcal{L}}_{l}^{-} \right) f_{lm}$$

$$+ c_{l-1}^{m} c_{l}^{m} Y_{l-2}^{m}(\hat{\mathbf{r}}) \hat{\mathcal{L}}_{l-1}^{-} \hat{\mathcal{L}}_{l}^{-} \right) f_{lm}$$

3. Matrix elements

Substituting $\hat{\mathcal{G}}_{\infty}|nlm\rangle$ from (B9) into (B26) and using the properties of $\hat{\mathcal{L}}_l^+$, $\hat{\mathcal{L}}_l^-$ summarized in the following table

f(r)	r^l	$1/r^{l+1}$	$j_l(r)$	$j_l(\text{const } r)$
$\hat{\mathcal{L}}_l^+ f$	0	(2l+1)f/r	$j_{l+1}(r)$	$const j_{l+1}(constr)$
$\hat{\mathcal{L}}_l^- f$	(2l+1)f/r	0	$j_{l-1}(r)$	$const j_{l-1}(const r)$

we find

$$\frac{1}{4\pi} \partial_z^2 \hat{\mathcal{G}}_{\infty} |nlm\rangle = c_{l+1}^m c_{l+2}^m c_{nl} j_{l+2}(k_{nl}r) Y_{l+2}^m (\hat{\mathbf{r}})
- \left[(c_l^m)^2 + (c_{l+1}^m)^2 \right] |nlm\rangle \quad (B27)
+ c_{l-1}^m c_l^m c_{nl} Y_{l-2}^m (\hat{\mathbf{r}}) \left(j_{l-2}(k_{nl}r) \right)
- (2l-1) \frac{j_{l-1}(k_{nl}R)}{k_{nl}R} \left(\frac{r}{R} \right)^{l-2} \right).$$

It is not hard to verify by straightforward differentiating that this expression holds also for n = l = m = 0.

The matrix elements $\langle n'l'm'|\partial_z^2\hat{\mathcal{G}}_\infty|nlm\rangle$ are to be obtained from this expression by integrating with the complex conjugate of (123) over the spherical volume of our sample. In doing so we see that only the elements with $m'=m, l'=l, l\pm 2$ are non-zero as we already mentioned in the text

$$\langle nlm | \frac{1}{4\pi} \ \partial_z^2 \hat{\mathcal{G}}_{\infty} | n', l' = l - 2, m \rangle$$

$$= (c_{l-1}^m c_l^m) \int_0^R cc' j_l(kr) j_l(k'r) r^2 dr;$$

$$\langle nlm | \frac{1}{4\pi} \ \partial_z^2 \hat{\mathcal{G}}_{\infty} | n' lm \rangle = -\left[(c_l^m)^2 + \left(c_{l+1}^m \right)^2 \right] \delta_{nn'};$$

$$\langle nlm | \frac{1}{4\pi} \ \partial_z^2 \hat{\mathcal{G}}_{\infty} | n', l' = l + 2, m \rangle$$

$$= (c_{l'-1}^m c_{l'}^m) cc' \left(\int_0^R j_l(kr) j_l(k'r) r^2 dr \right)$$

$$-(2l+3) R^3 \frac{j_{l+1}(kR)}{kR} \frac{j_{l+1}(k'R)}{k'R} \right),$$

where we introduced shorthand notations $k = k_{nl}$, $k' = k_{n'l'}$, $c = c_{nl}$, $c' = c_{n'l'}$.

In the last term we used

$$\int_{0}^{R} j_{l}(kr)r^{l+2}dr/R^{l} = R^{3}j_{l+1}(kR)/kR$$
 (B29)

with $k = k_{nl}$. There is one exception, though, when l = n = 0 — then $k_{nl} = k_{00} = 0$ and the division in the right-hand side of (B29) is undefined. Integrating straightforwardly, we get instead $R^3j_0(0)/3$.

At the end, we take integrals in the off-diagonal elements of (B28) using the formulas below [25, formula 5.54]

$$\int j_{l}(ax)j_{l}(bx)x^{2}dx \tag{B30}$$

$$= x^{2} \frac{bj_{l-1}(bx)j_{l}(ax) - aj_{l-1}(ax)j_{l}(bx)}{a^{2} - b^{2}}$$

$$\equiv x^{2} \frac{-bj_{l+1}(bx)j_{l}(ax) + aj_{l+1}(ax)j_{l}(bx)}{a^{2} - b^{2}}$$

$$\equiv x^{2} \frac{bj_{l+1}(bx)j_{l+2}(ax) - aj_{l+1}(ax)j_{l+2}(bx)}{a^{2} - b^{2}}$$

$$+ (2l+3)x^{3} \frac{j_{l+1}(ax)}{ax} \frac{j_{l+1}(bx)}{bx}.$$

Here $a \neq b$ and we consecutively applied recurrent relation (B8) first to j_{l-1} and then to j_l .

Plugging the integration limits we see that above-diagonal (l'=l+2) elements equal corresponding below-diagonal (l'=l-2) with the appropriate change $l' \leftrightarrow l$. (For n=l=0 this is to be verified manually.)

Finally, we get formula (128) in the text for the dipolar part of the Hamiltonian.

The case a = b in (B30) is used in the calculation of the normalization coefficients c_{nl} (124)

$$\int j_l^2(ax)x^2dx = \frac{x^3}{2} \left(j_l^2(ax) - j_{l-1}(ax)j_{l+1}(ax) \right).$$

We get

$$c_{nl} = \left(\frac{R^3}{2} \left[j_l^2(k_{nl}R) - j_{l-1}(k_{nl}R) j_{l+1}(k_{nl}R) \right] \right)^{-1/2},$$

$$= \left(\frac{R^3}{2} \left[j_l^2(k_{nl}R) + j_{l+1}^2(k_{nl}R) \right] \right)^{-1/2},$$

$$- \frac{2l+1}{k_{nl}R} j_l(k_{nl}R) j_{l+1}(k_{nl}R) \Big] \Big)^{-1/2},$$

when $n+l \geq 1$. For n=l=0 we have $k_{00}=0$ and j_{l-1} grows unlimitedly when its argument tends to zero. Then we integrate directly $c_{00}=\left(R^3j_0^2/3\right)^{-1/2}$.

- [1] A. E. Meyerovich, Phys. Lett. A107, 177 (1985).
- [2] J. W. Jeon and W. J. Mullin, J. Phys. (Paris) 49, 1691 (1988); Phys. Rev. Lett. 62, 2691 (1989); W. J. Mullin and J. W. Jeon, J. Low Temp. Phys. 88, 433 (1992).
- [3] A. E. Meyerovich and K. A. Musaelian, J. Low Temp. Phys. 89, 781 (1992); J. Low Temp. Phys. 94, 249 (1994);
 J. Low Temp. Phys. 95, 789 (1994); Phys. Rev. Lett. 72, 1710 (1994).
- [4] D. I. Golosov and A. E. Ruckenstein, Phys. Rev. Lett., 74, 1613 (1995); J. Low Temp. Phys. 112, 265 (1998).
- [5] I. A. Fomin, JETP Lett., **65**, 749 (1997).
- [6] D. Candela, D. R. McAllaster, L-J. Wei, and N. Kale-chofsy, J. Low Temp. Phys. 89, 307 (1992); L.-J. Wei, N. Kalechofsy and D. Candela, Phys. Rev. Lett. 71, 879 (1993).
- [7] D. Candela, H. Akimoto, R. M. Bowley, O. Buu, D. Clubb, J. R. Owers-Bradley, to be published in J. Low Temp. Phys.
- [8] J. H. Ager, A. Child, R. Konig et al., J. Low Temp. Phys. 99, 683 (1995).
- [9] J. R. Owers-Bradley, R. M. Bowley, O. Buu, D. Clubb and G. Vermeulen, to be published in J. Low Temp. Phys.
- [10] G. A. Vermeulen, A. Roni, Phys. Rev. Lett. 86, 248 (2001).
- [11] Ch. Kittel, Phys. Rev. 71, 270 (1947), Phys. Rev. 73, 155 (1948).
- [12] L. R. Walker, Phys. Rev. 105, 390 (1957), J. Appl. Phys. 29, 318 (1958).
- [13] The original results of deWames and Wolfram were published rather fragmentarily in several papers. A good review of the work and all the references may be found in a review article by C. E. Patton, Phys. Rep. 103, 251 (1984).
- [14] G. Deville, M. Bernier, and J. M. Delrieux, Phys. Rev. B 19, 5666 (1979).
- [15] I. A. Fomin and G. A. Vermeulen, J. Low Temp. Phys. 106, 133 (1997).
- [16] D. Candela, N. Masuhara, D. S. Sherill, and D. O. Edwards, J. Low Temp. Phys. 63, 369 (1986).
- [17] D. Candela, D. R. McAllaster, and L-J. Wei, Phys. Rev. B 44, 7510 (1991).
- [18] A. Roni and G. Vermeulen, Physica B280, 87 (2000); A. Roni, PhD thesis, Université Joseph Fourier-Grenoble I, 1999, in French (unpublished, available in pdf format from www-crtbt.polycnrs-gre.fr/he3pol/dilution/spinwaves.html).

- [19] For susceptibility of the saturated dilute phase we used table II of A. Rodriguez and G. Vermeulen, J. Low Temp. Phys. 108, 103 (1997) based on the susceptibility data of A. I. Ahonen, M. A. Paalanen, R. C. Richardson, and Y. Takano, J. Low Temp. Phys. 24, 733 (1976) and molar volume and concentration data of G. E. Watson, J. D. Reppy, and R. C Richardson, Phys. Rev. 188, 384 (1968). For the susceptibility of pure ³He, we used a fit to H. Ramm, P. Pedroni, J. R. Thompson, and H. Meyer, J. Low Temp. Phys. 2, 539 (1970) and the molar volume given by Greywall, Phys. Rev. B33, 7520 (1986). The zero-temperature susceptibility of the very dilute mixtures is calculated from m^* and $T_{\rm F}$ written in Ref. [17]. A susceptibility at a finite temperature then was read from the temperature dependence in Fig. 4 of the same reference. And molar volume data were taken from Watson et al. Spin diffusion data are taken from the respective sources, for pure ³He at 8 bar in [18] we used the spin diffusion data for 6.3 bar from [16].
- [20] A. J. Leggett, J. Phys. C 3, 448 (1970). Our notation of M as magnetization the local average macroscopic magnetic moment density differs from Leggett's M as the local spin density by the factor $\gamma\hbar$. The same holds for the current.
- [21] In Leggett's paper the external magnetic field \mathbf{H}^e entered the equations (4), (5) instead of \mathbf{B} . Strictly speaking, it should be the exact microscopic field \mathbf{h} , but the particles motion with ranges greater than interatomic distances leads to its averaging, giving magnetic flux \mathbf{B} . See discussion at the end of §62 of L. D. Landau, E. M. Lifshitz and L. P. Pitaevskii, Course of Theoretical Physics, 2nd edition, Vol. IX, Pergamon Press, 1980.
- [22] J. D. Jackson, Classical Electrodynamics, 3rd edition, Wiley, NY, 1999.
- [23] L. D. Landau, E. M. Lifshitz and L. P. Pitaevskii, Course of Theoretical Physics, 2nd edition, Vol. VIII, Chapter IX, Pergamon Press, 1984.
- [24] P. M. Morse and H. Feshbach, Methods of Theoretical Physics, Vol. I, McGraw-Hill, NY, 1953.
- [25] I. S. Gradshteyn and I. M. Ryzhik, Tables of Integrals, Series and Products, 5th edition, Academic Press, 1994.
- [26] M. Abramovitz and I. A. Stegun, ed., Handbook of Mathematical Functions, 9th edition, Dover, NY, 1972.
- [27] E. Merzbacher, Quantum Mechanics, 2nd edition, Wiley, NY, 1970.