Inherent Structure Approach to the Study of Glass Forming Liquids

Srikanth Sastry^{*}

Jawaharlal Nehru Centre for Advanced Scientific Research, Jakkur Campus, Bangalore 560064, INDIA

Abstract

The inherent structure approach, wherein thermodynamic and structural changes in glass forming liquids are analyzed in terms of local potential energy minima that the liquid samples, has recently been applied extensively to the study of thermodynamic aspects of glass forming liquids. The evalation of the configurational entropy, which arises from the multiplicity of local energy minima, plays a central role in such analyses. Results are presented here concerning the calculation of configurational entropy based on computer simulations of a model liquid, and the application of the inherent structure formalism to the study of the glass transition locus, and the fragility of glass forming liquids.

I. INTRODUCTION

Most liquids, when cooled to low temperatures in such a fashion that the equilibrium crystal phase does not form, undergo a lower temperature transformation to a solid phase which is *amorphous*, i.e., lacking the long range periodic structure that characterizes crystalline solids. The amorphous phase is a *glass*, and the transformation process is referred to as the glass transition. In the process of cooling towards the glassy state, liquids display a rapid increase in viscosity, and display other unusual dynamical features such as stretched

exponential relaxation and heterogeneous dynamics [1–5]. The glass transition observed in experiments (the "laboratory glass transition") is understood to be not a transition in the thermodynamic sense but a falling out of equilibrium of the liquid. Whether a thermodynamic transition underlies the laboratory transition, and how an explanation of such a thermodynamic transition is linked (or not) to a detailed understanding of the unusual dynamics displayed by liquids at low temperatures, is a topic is considerable current research [5]. A particular approach that has been studied, based on the analysis of local minima of the liquid's potential energy (termed "inherent structures") [6] is described here. Section II outlines the approach based the study of inherent structures. Section III describes the details of computer simulations of a model liquid employed in implementing the analysis of some properties of glass forming liquids, along with the results. Section IV contains a summary of the results and conclusions.

II. THE INHERENT STRUCTURE APPROACH

The disordered structure of a liquid has the implication that the energies of interaction between particles will generally be very complicated, and that the part of configuration space explored by the material in the liquid state is characterized by the presence of many local minima of the potential energy. Such is the case also, *e. g.*, in a crystalline solid if one allows for the presence of defects. The use of the phrase "energy landscape" to describe the complicated interactions in a glass forming liquid (and other disordered systems) therefore contains in addition the expectation that the complicated potential energy topogrphy plays an essential role in determining the properties of the system. If such is the case, it is desirable to attempt a description of glass forming liquids in terms of quantities that define the nature of the potential energy landscape. In the inherent structure approach, one considers the decomposition of the 3N dimensional (for an atomic liquid) configuration space of the liquid into basins of individual local potential energy minima. A basin of a given minimum is defined as the set of points in the configuration space (or configurations) which map to that minimum under a local energy minimization. The canonical partition function of the liquid can then be expressed as a sum over inherent structure basins, the summand being partial partition functions defined for individual basins. In the following, the equations are written for a two-component atomic liquid, since the model liquid described in the next section is such a liquid. In turn, the sum over basins is written in terms of (a) a distribution of minima in energy, and (b) the free energies of basins, as follows:

$$Q(N,\rho,T) = \Lambda^{-3N} \frac{1}{N_A! N_B!} \int d\mathbf{r}^N exp \left[-\beta\Phi\right]$$
(1)
$$= \sum_{\alpha} exp \left[-\beta\Phi_{\alpha}\right] \Lambda^{-3N} \int_{V_{\alpha}} d\mathbf{r}^N exp \left(-\beta(\Phi - \Phi_{\alpha})\right)$$
$$= \int d\Phi \ \Omega(\Phi) \ exp \left[-\beta(\Phi + F_{vib}(\Phi,T))\right]$$
$$= \int d\Phi \ exp \left[-\beta(\Phi + F_{vib}(\Phi,T) - T\mathcal{S}_c(\Phi))\right]$$

where Φ is the total potential energy of the system, α indexes individual inherent structures, Φ_{α} is the potential energy at the minimum, $\Omega(\Phi)$ is the number density of inherent structures with energy Φ , and the configurational entropy density $S_c \equiv k_B \ln \Omega$. The basin free energy $F_{vib}(\Phi_{\alpha}, T)$ is obtained by a restricted partition function sum over a given inherent structure basin, V_{α} . Λ is the de Broglie wavelength, N_A and N_B are the number of A and B type atoms in the two component liquid, T is the temperature, and ρ the density of the liquid. In the following, the dependence on ρ is not explicitly stated always since the interest is in T dependent behavior at constant density. The configurational entropy of the liquid arises from the multiplicity of local potential energy minima sampled by the liquid at temperature T, and is related to the configurational entropy density above by

$$S_c(T) = \int d\Phi \ \mathcal{S}_c(\Phi) P(\Phi, T), \tag{2}$$

where

$$P(\Phi,T) = \Omega(\Phi) \ exp\left[-\beta(\Phi + F_{vib}(\Phi,T))\right] / Q(N,\rho,T),$$

$$= exp\left[-\beta(\Phi + F_{vib}(\Phi,T) - T\mathcal{S}_{c}(\Phi))\right] / Q(N,\rho,T),$$
(3)

is the probability density that inherent structures of energy Φ are sampled at temperature T. In the above expression for the partition function, an assumption has been made that the

basin free energy does not differ for different basins of the same inherent structure energy. Without reference to the distribution of minima, the configurational entropy can be defined as the difference of the total entropy of the liquid and the vibrational entropy of typical minima sampled at a given temperature:

$$S_c(\rho, T) = S_{total}(\rho, T) - S_{vib}(\rho, T).$$
(4)

The "entropy theory" of Gibbs, Di Marzio and Adam [7,8] define the ideal glass transition, underlying the laboratory transition, as an "entropy vanishing" transition where the configurational entropy vanishes (the configurational entropy is not, however, defined in precisely the same way in [7,8]). A similar picture also emerges from the study of mean field spin glass models and calculations motivated by them [9–11]. Whether such a transition exists for real materials is still a matter of debate [12,13]. The calculations below produce such an entropy vanishing transition but it must be kept in mind that they result from extrapolations which may not be valid.

Further, Adam and Gibbs [8] theory relates the configurational entropy to relaxation times in the liquid:

$$\tau = \tau_0 \exp\left[\frac{A}{TS_c}\right],\tag{5}$$

where A is a material specific constant. The validity of this relation has been verified by numerous experimental studies (which typically use the *excess* entropy of the liquid over the crystal in place of S_c) and computer simulation studies [14–17] (where configurational entropy is evaluated). Further, if S_c has the form $TS_c = K_{AG}(T/T_K - 1)$, the Adam-Gibbs relation results in the Vogel-Fulcher-Tammann-Hesse (VFT) form, observed to describe the T dependence of viscosity, as well as diffusivity and relaxation times, in many glass formers. The VFT relation may be written as

$$\tau = \tau_0 \exp\left[\frac{1}{K_{VFT}(T/T_0 - 1)}\right],\tag{6}$$

where T_0 is the temperature of apparent divergence of viscosity. K_{VFT} is a material specific

parameter quantifying the *kinetic* fragility. Fragility is a measure of how rapidly the viscosity, relaxation times, *etc* of a liquid changes as the glassy state is approached [19].

That the basin free energy F_{vib} arises from "vibrational" motion within individual basins is emphasized by the suffix *vib*. If this motion is sufficiently localized around the minima, a suitable procedure would be to approximate the basins as harmonic wells, and to evaluate the basin free energy within this approximation. The validity of such a procedure has been tested recently in various studies [20,21,10,16,17,22]. It is found that below the temperature where the liquid begins to exhibit aspects of *slow dynamics*, (non-Arrhenius behaviour of relaxation times, and stretched exponential relaxation) [23,20,22], a harmonic approximation of the basins is reasonable. Additional evidence is provided in this paper concerning the validity of this approximation, as well as a classical (as opposed to quantum mechanical) treatment of the basin partition function. A classical calculation of the basin free energy yields

$$F_{vib} = k_B T \sum_{i=1}^{3N} \ln \frac{h\nu_i}{k_B T},\tag{7}$$

or equivalently, the basin entropy,

$$\frac{S_{vib}}{k_B} = \sum_{i=1}^{3N} 1 - \log(\frac{h\nu_i}{k_B T}),$$
(8)

where ν_i are the vibrational frequencies of the given basin, and h is Plank's constant. From the form of S_{vib} it is apparent that the entropy difference between two basins arises solely due to the difference in their frequencies. Thus, such entropy differences remain finite as $T \to 0$ which is unphysical as the basin entropy of each basin and therefore their difference must go to zero for T = 0. The extent to which this artifact affects the applicability of classical calculations employed in many recent studies depends on the deviation of the quantum mechanical result at the glass transition temperature (since below the glass transition, the system occupies a single basin). The quantum mechanical basin free energy is given, in terms of the same vibrational frequencies ν_i , as [24]

$$F_{vib} = k_B T \sum_{i}^{3N} \ln\left[\exp\left(\frac{h\nu_i}{2k_B T}\right) - \exp\left(\frac{-h\nu_i}{2k_B T}\right)\right],\tag{9}$$

and the basin entropy as

$$\frac{S_{vib}}{k_B} = \sum_{i=1}^{3N} \frac{h\nu_i}{k_B T} \left[\frac{1}{2} + \frac{1}{\exp\left(\frac{h\nu_i}{k_B T}\right) - 1} \right] - \sum_{i=1}^{3N} \ln\left[\exp\left(\frac{h\nu_i}{2k_B T}\right) - \exp\left(\frac{-h\nu_i}{2k_B T}\right) \right]. \tag{10}$$

A comparison will be made in the next section of these two (Eq.(8) and Eq.(10)) expressions for S_{vib} . Calculations based on Eq.(8), where the vibrational frequencies are obtained numerically for energy minima generated in simulations, indicate [17] (see also [25,26]) that the difference in S_{vib} , between basins is roughly linear in the basin energy. Thus one can write

$$\Delta S_{vib}(\Phi) \equiv S_{vib}(\Phi, T) - S_{vib}(\Phi_0, T) = \delta S \ (\Phi - \Phi_0), \tag{11}$$

and correspondingly,

$$F_{vib}(\Phi, T) = F_{vib}(\Phi_0, T) - T\delta S(\Phi - \Phi_0)$$
(12)

where Φ_0 is a reference basin energy. The latter expression follows since the internal energy $U_{vib} = 3Nk_BT$ for all basins.

In addition to the basin free energy, the partition function in Eq.(1) requires knowledge of the configurational entropy density S_c . Various recent studies have explored methods for estimating S_c from computer simulations [27,20,21,28,17,18]. It has been observed that the distribution $\Omega(\Phi)$ is well described by a Gaussian [27,29,17] (equivalently, $S_c(\Phi)$ an inverted parabola). Although the arguments [27,29] may not apply to low energy minima, a Gaussian form for $\Omega(\Phi)$ allows for a straightforward evaluation of the partition function Eq.(1), and whose validity has been tested in the range of temperatures where simulations are performed [17,22]. The configurational entropy density is written as

$$\frac{\mathcal{S}_c(\Phi)}{Nk_B} = \alpha - \frac{(\Phi - \Phi_o)^2}{\sigma^2} \tag{13}$$

where α is the height of the parabola and determines the total number of configurational states, *i. e.* energy minima (the total number is proportional to $\exp(\alpha N)$), Φ_0 and σ^2 respectively define the mean and the variance of the distribution. The parameters α , Φ_0 and σ have been estimated from simulation data [17]. With the above form for $S_c(\Phi)$ and Eq.(12) for the vibrational free energy, the partition function can be evaluated, from which the following temperature dependence of the configurational entropy, the ideal glass transition temperature T_K (defined by $S_c(T_K) = 0$ and the inherent structure energies are obtained:

$$\langle \Phi \rangle (T) = \Phi_0^{eff} - \frac{\sigma^2}{2Nk_BT},\tag{14}$$

where $\Phi_0^{eff} = \Phi_0 + \frac{\sigma^2 \delta S}{2Nk_B}$,

$$TS_c(T) = K_{AG}^{PEL}(T) \quad (T/T_K - 1); \quad K_{AG}^{PEL}(T) = \left(\frac{\sigma\sqrt{\alpha}}{2} + \frac{\sigma^2\delta S}{4Nk_B}\right) \left(1 + \frac{T_K}{T}\right) - \frac{\sigma^2\delta S}{2Nk_B},$$
(15)

and

$$T_K = \sigma (2Nk_B \sqrt{\alpha} + \sigma \delta S)^{-1}.$$
(16)

These equations constitute relations that express quantities relevant to the thermodynamics of glass forming liquids, the configurational entropy and the ideal glass transition temperature, in terms of paramters that describe the "energy landscape" of the liquid, namely the distribution of local energy minima, and the topography of individual minima in the form of vibrational frequencies. In particular, the expressions for TS_c shows that the fragility of the liquid can be expressed in terms of parameters that quantify the "energy landscape" of the liquid.

III. SIMULATION DETAILS AND RESULTS

Many recent computer simulation studies of dynamics and thermodynamics aspects of glass forming liquids have employed a binary mixture of atomic particles as a model system [30,31,23,20,10,16], as this system has been parametrized to prevent crystallization. Results presented here are from molecular dynamics simulations of 204 type A and 52 type B

particles. The particles interact via the Lennard-Jones (LJ) potential, with parameters $\epsilon_{AB}/\epsilon_{AA} = 1.5$, $\epsilon_{BB}/\epsilon_{AA} = 0.5$, $\sigma_{AB}/\sigma_{AA} = 0.8$, and $\sigma_{BB}/\sigma_{AA} = 0.88$, and $m_B/m_A = 1$. The LJ potential is modified with a quadratic cutoff and shifting at $r_c^{\alpha\beta} = 2.5\sigma_{\alpha\beta}$ [32]. All quantities are reported in reduced units, length in units of σ_{AA} , volume V in units of σ_{AA}^3 (density $\rho \equiv N/V$, where N is the number of particles, in units of $\sigma_{AA}^{-3} \equiv \rho_0$), temperature in units of ϵ_{AA}/k_B , energy in units of ϵ_{AA} and time in units of $\tau_m \equiv (\sigma_{AA}^2 m/\epsilon_{AA})^{1/2}$, where $m = m_A = m_B$ is the mass of the particles. Argon units are used for the A type particles when it is desirable to state values in SI units, *i. e.* $\epsilon_{AA} = 119.8K \times k_B$, $\sigma_{AA} = 0.3405 \ nm$, $m_A = 6.6337 \times 10^{-26} \ kg$. Molecular dynamics simulations are performed over a wide range of temperatures at each density, with run lengths ranging from 1.3ns to $0.4\mu s$. Local energy minimizations are performed for $1000 \ (k_B T/\epsilon_{AA} < 1.)$ or $100 \ (k_B T/\epsilon_{AA} > 1.)$ configurations to obtain typical local energy minima or 'inherent structures' [6] sampled by the liquid. The Hessian (matrix of second derivatives of the potential energy) evaluated at the minima are diagonalized to obtain the vibrational frequencies.

As the binary LJ liquid has mostly been studied at low temperatures and high densities, the location of the liquid-gas critical point has not previously been estimated. A rough estimate is obtained here by performing simulations in the appropriate range of ρ and Tof length 2.912ns. Isotherms close to the critical point are shown in Fig. 1, which result in an estimate of the liquid-gas critical point of $k_B T_c/\epsilon_{AA} \sim 1.1$, $\rho_c/\rho_0 \sim 0.416$. The glass transition locus was estimated in [16] using diffusivity data fitted to the VFT form (Eq.(6)), and by thermodynamic means via Eq. (4) (by the condition that S_c vanishes at the glass transition), where the total entropy of the liquid was obtained by thermodynamic integration from the ideal gas reference state (details in [16]). The liquid-gas spinodal locus was also obtained to study the relation between these two limits to the liquid state. The two loci are seen to intersect at a finite T leading to the prediction of an ideal glass-gas mechanical instability locus at low temperatures. Fig. 2 shows this "phase diagram" of the binary LJ liquid, along with the locus of zero pressure (which shows that at low enough density, the liquid is under tension at the simulated temperatures). The figure also shows the T, ρ points where simulations have been performed (see [16] for further details).

The method of determining basin free energy and entropy (Eq.s 7,8) from vibrational frequencies relies on the assumption that the basins are harmonic. Some indirect tests of this assumption have been presented recently elsewhere [22]. A direct test [15] would be to thermally excite the inherent structures to excitation temperatures T_e , and examine whether the energy of excitation above the inherent structure energy obeys the harmonic expectation of $\Phi(T_e) - \Phi_{min} = \frac{3}{2}Nk_BT$. The result of this test is shown in Fig. 3 for $\rho = 1.2\rho_0$, where inherent structures are selected from simulations at three different temperatures, and are subjected to thermal excitations at T_e that span a range around the simulation temperature. In all cases, the deviation from the harmonic expectation is less than 4%. Surprisingly, the deviations are bigger at lower temperatures. The reason is most likely that very closely related minima with negligible barriers exist at all energies studied [23], and transitions between them occur even for low T_e . Nevertheless, the results in Fig. 3 show that in practice, the harmonic approximation is quite valid for the binary LJ liquid.

As described in the previous section, the classical calculation of the basin entropies indicates that differences in basin entropy between two basins is independent of temperature, and remain finite at zero temperature. Since this is not true in real materials (where all entropies vanish at zero temperature), one must examine to what extent conclusions from such calculations apply to real systems. Thre temperature range relevant to studying glass forming liquids is clearly the range above the glass transition temperature. Further, the relevant quantity for the analysis above was the difference of basin entropies. Therefore, if the quantum mechanical basin entropy differences correspond to a substantial fraction of the classical basin entropy differences above the glass transition, we may conclude that the classical approximation is reasonable. Fig. 4 shows classical and quantum mechanical entropies obtained for basins sampled at two different temperatures (one 'high', one 'low') at two densities. It is clear (panels (a) and (d)) that the classical expression for the entropy deviates strongly from the quantum analog at low T (indeed, it diverges to $-\infty$ as $T \to 0$) while approaching it at high T. Similarly the quantum mechanical entropy differences approach the constant classical value at high T but decrease towards zero at low T. Nevertheless, at the glass transition temperature T_K , the quantum mechanical difference is still about 67% of the classical result. Since Argon units are used for the A atoms, and most glass formers are made of considerably bulkier molecules than atomic Argon, we may conclude that the classical result must apply well in most cases of interest.

IV. SUMMARY AND CONCLUSIONS

The discussion and results presented here indicate that the inherent structure approach is very useful in addressing interesting questions concerning the thermodynamics of glass forming liquids. It has been shown that the thermodynamic estimate of the glass transition locus agrees quite well with the one obtained from dynamic data [16]. Fruther, quantities such as the fragility of a liquid are reasonably well estimated by thermodynamic means, leading to an expression of fragility in terms of parameters that quantify the energy landscape of the liquid. Additional data are presented here supporting the evaluation of basin entropies in a harmonic approximation and the classical calculations typically employed in such studies.

FIGURES

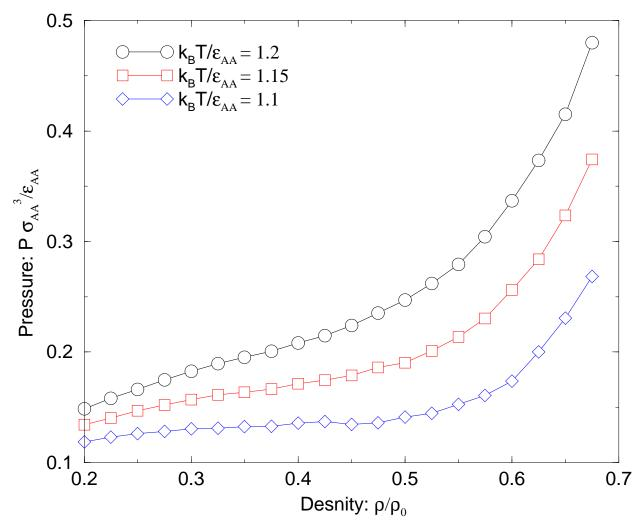


FIG. 1. Isotherms at temperatures close to the liquid-gas critical point, leading to an estiamate of the critical temperature and density, $k_B T_c / \epsilon_{AA} \sim 1.1$, $\rho_c / \rho_0 \sim 0.416$.

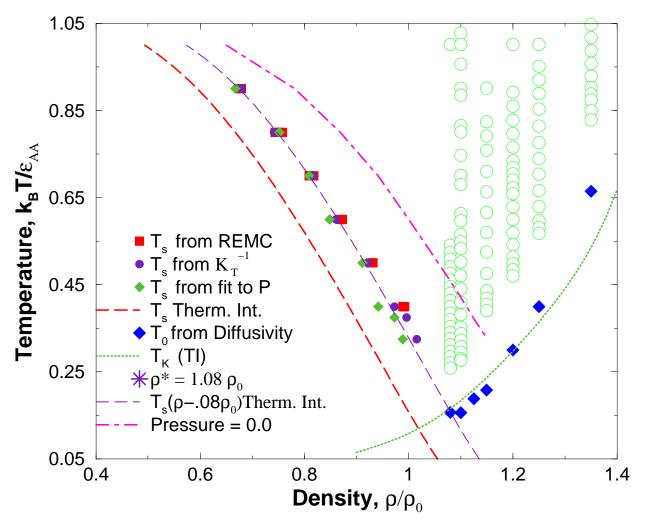


FIG. 2. Liquid-gas spinodal obtained from (a) restricted ensemble Monte Carlo simulations (REMC), (b) extrapolations of isothermal compressibility k_T , (c) polynomial fits to isotherms obtained in simulations, and (d) the empirical free energy obtained from thermodynamic integration (' T_s Therm. Int.'). The same curve is also shown shifted in ρ by $0.08\rho_0$ (' $T_s(\rho - .08)$ Therm. Int.'). The glass transition locus obtained from (e) VFT fits to diffusivity data, and (d) extrapolation of configurational entropy to zero (' T_{IG} Therm. Int.'). (*) marks the density ρ^* where inherent structure pressure is a minimum. The dot-dashed line represents the locus of zero pressure. Open circles represent T, ρ values where simulations have been performed at high densities.

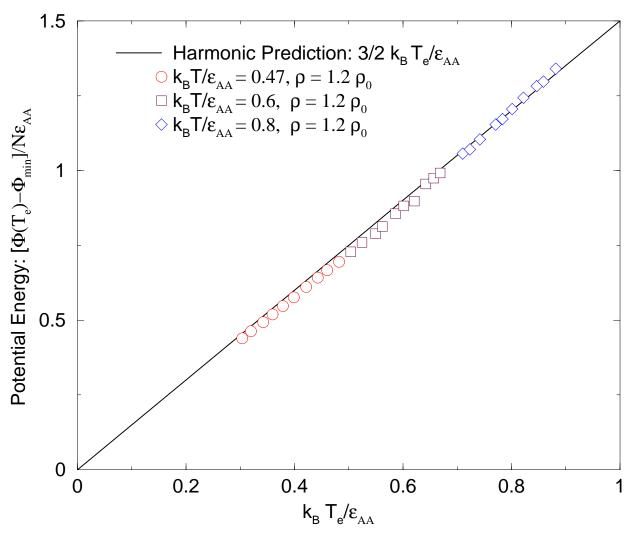


FIG. 3. Test of the harmonic structure of minima. Energies shown are obtained by thermally exciting inherent structures from runs at different temperatures (shown in the legend), at 'excitation temperature's T_e indicated on the x-axis and measuring the average potential energy.

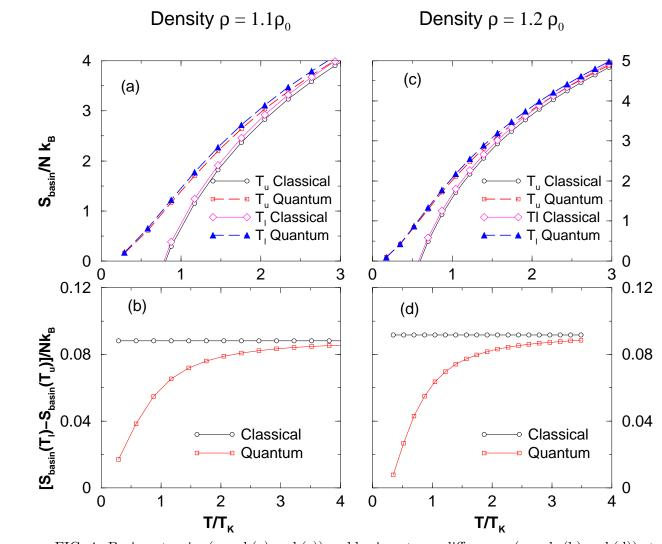


FIG. 4. Basin entropies (panel (a) and (c)) and basin entropy differences (panels (b) and (d)) at two densities of the liquid ($\rho = 1.1\rho_0$ for (a),(b), and $1.2\rho_0$ for (c), (d)). At each density, two basins sampled at a low (" T_l ") and high (" T_u ") temperature are selected, for which the basin entropy vs. T is calculated both classically and quantum mechanically. For $1.1\rho_0$, $k_BT_l/\epsilon_{AA} = 0.295$ $k_BT_u/\epsilon_{AA} = 0.6$, and for $1.2\rho_0$, $k_BT_l/\epsilon_{AA} = 0.47$ $k_BT_l/\epsilon_{AA} = 0.8$. Data shown indicates that in the quantum mechanical case, the entropy differences to indeed vanish as $T \to 0$, but at T_K , the quantum mechanical entropy difference is roughly 67% of the classical result.

REFERENCES

- * Email: sastry@jncasr.ac.in
- [1] Some recent reviews are articles in *Science* **267**, (1995).
- [2] P. G. Debenedetti, *Metastable Liquids* (Princeton University Press, Princeton, 1996).
- [3] M. D. Ediger, C. A. Angell and S. R. Nagel, Supercooled Liquids and Glasses. J. Phys. Chem. 100, 13200 (1996).
- [4] C. A. Angell, K. L. Ngai, G. B. McKenna, P. F. McMillan, and S. W. Martin J. Appl. Phys. 88, 3113 (2000).
- [5] Proceedings of Unifying Concepts in Glass Physics, Trieste, 1999, J. Phys. Cond. Mat. 12 (2000).
- [6] F.H. Stillinger and T.A. Weber, *Phys. Rev. A* 25, 978 (1982); *Science* 225, 983 (1984);
 F.H. Stillinger, *Science* 267, 1935 (1995).
- [7] J.H. Gibbs and E. A. Di Marzio J. Chem. Phys. 28, 373 (1958).
- [8] G. Adam and J.H. Gibbs, J. Chem. Phys. 43, 139 (1965).
- [9] T.R. Kirkpatrick, D. Thirumalai, *Phys. Rev. B*, **36**, 5388 (1987); T.R. Kirkpatrick, P. G. Wolynes, *Phys. Rev. B*, **36**, 8552 (1987); T.R. Kirkpatrick, D. Thirumalai, and P. G. Wolynes *Phys. Rev. A*, **40**, 1045 (1989).
- [10] B. Coluzzi, G. Parisi and P. Verrocchio, J. Chem. Phys. 112 2933 (2000); B. Coluzzi, G. Parisi and P. Verrocchio, Phys. Rev. Lett. 84, 306 (2000); B. Coluzzi, M. Mezard, G. Parisi and P. Verrocchio, J. Chem. Phys. 111, 9039 (1999); M. Mezard and G. Parisi, Phys. Rev. Lett. 82, 747 (1999).
- [11] M. Cardenas, S. Franz and G. Parisi, J. Phys. A: Math. Gen. 31, L163 (1998).
- [12] P. D. Gujrati, J. Phys. A 13, L437 (1980); P. D. Gujrati, J. Stat. Phys. 28, 241 (1982);

P. D. Gujrati and M. Goldstein, it J. Chem. Phys. 74, 2596 (1981).

- [13] F. H. Stillinger, J. Chem. Phys. 88, 7818 (1988).
- [14] R. J. Speedy, Mol. Phys. 95 169 (1998).
- [15] A. Scala, F. W. Starr, E. La Nave, F. Sciortino and H. E. Stanley, *Nature* 406, 166 (2000).
- [16] S. Sastry, *Phys. Rev. Lett.* **85** 590 (2000).
- [17] S. Sastry, *Nature* (in press) (http://arXiv.org/abs/cond-mat/0011317).
- [18] A. Crisanti and F. Ritort, *Europhysics Lett.* **51**, 147 (2000).
- [19] C. A. Angell, J. Non-Cryst. Solids 131-133, 13 (1991).
- [20] F. Sciortino, W. Kob and P. Tartaglia, *Phys. Rev. Lett.* 83, 3214 (1999).
- [21] S. Buechner and A. Heuer, Phys. Rev. E 60, 6507 (1999); Phys. Rev. Lett. 84, 2168 (2000).
- [22] S. Sastry, *PhysChemComm* (in press) (http://arXiv.org/abs/cond-mat/0012054).
- [23] S. Sastry, P. G. Debenedetti and F.H. Stillinger, *Nature* **393**, 554 (1998).
- [24] N. W. Ashcroft and N. D. Mermin, Solid State Physics (Sauders College, HRW, 1976), Chapter 23.
- [25] F. Sciortino and P. Tartaglia, Phys. Rev. Lett. (in press) (http://arXiv.org/abs/condmat/0007208).
- [26] F. W. Starr, S. Sastry, F. Sciortino, H. E. Stanley, *Phys. Rev. E* (in press) (http://arXiv.org/abs/cond-mat/0001296); F. W. Starr, S. Sastry, E. La Nave, A. Scala, H. E. Stanley, F. Sciortino, *Phys. Rev. E* (in press) (http://arXiv.org/abs/condmat/0007487).

- [27] R. J. Speedy and P. G. Debenedetti, Mol. Phys. 88 1293 (1996).
- [28] S. Sastry, J. Phys. Cond. Mat. 12, 6515 (2000).
- [29] A. Heuer and S. Buechner, J. Phys. Cond. Mat. 12, 6535–6543 (2000).
- [30] W. Kob and H. C. Andersen, *Phys. Rev. E* 51, 4626 (1995); K. Vollmayr, W. Kob and K. Binder *J. Chem. Phys.* 105, 4714 (1996).
- [31] W. Kob, C. Donati, S. J. Plimpton, P. H. Poole and S. C. Glotzer, Phys. Rev. Lett. 79, 2827 (1997).
- [32] S. D. Stoddard and J. Ford, *Phys. Rev. A* 8, 1504 (1973).