Extreme scattering events and Galactic dark matter

Mark Walker and Mark Wardle
Special Research Centre for Theoretical Astrophysics,
School of Physics, University of Sydney, NSW 2006, Australia

ABSTRACT

"Extreme Scattering Events" (ESEs) are attributed to radio-wave refraction by a cloud of free-electrons crossing the line-of-sight. We present a new model in which these electrons form the photo-ionized 'skin' of an underlying cool, self-gravitating cloud in the Galactic halo. In this way we avoid the severe over-pressure problem which afflicts other models. The UV flux in the Galactic halo naturally generates electron densities of the right order. We demonstrate, for the first time, a good reproduction of the prototypical ESE in the quasar 0954+658. The neutral clouds are a few AU in radius and have masses $\lesssim 10^{-3} \, \mathrm{M}_{\odot}$. The observed rate of ESEs implies that a large fraction of the mass of the Galaxy is in this form.

Subject headings: scattering — ISM: clouds — Galaxy: halo

1. Introduction

ESEs were discovered ten years ago during radio flux monitoring of a sample of compact radio quasars (Fiedler et al 1987). The ESE phenomenon consists of dramatic flux changes occuring over several weeks and having a characteristic shape. It is broadly agreed that ESEs are not intrinsic variations but, rather, apparent flux changes which are caused by refracting elements, a few AU in radius, crossing the line-of-sight. Both random (Fiedler et al 1987) and deterministic (Romani, Blandford & Cordes 1987) lens structures have been proposed; in all cases the refraction is attributed to free electrons. Two further points of consensus are that the blobs of free electrons must be Galactic, and that they represent a distinct component of the ISM (Narayan 1988; see also Rickett 1991). This same component is thought to be responsible for episodes of multiple imaging of radio pulsars (Cordes & Wolszczan 1986; Rickett 1991) — a phenomenon which manifests itself as periodic fringes in the dynamic spectra.

Despite the attention which the ESE phenomenon has attracted (Romani, Blandford & Cordes 1987; Romani 1988; Clegg, Chernoff & Cordes 1988; Clegg, Fey & Lazio 1998), the current state of understanding is unsatisfactory for two reasons. First the implied pressure of the electron cloud - having an inferred density $n_e \sim 10^3 \text{ cm}^{-3}$ and a temperature $T \sim 10^4 \text{ K}$ – exceeds that of the diffuse Interstellar Medium (ISM) by a factor of 10³. Such a cloud should dissipate on a time-scale comparable to the soundcrossing time, of order a year. This difficulty can be lessened by appealing to cloud geometries which are elongated along the line-of-sight, and by placing the clouds in regions of high pressure within the ISM specifically, old supernova shocks. In support of the latter idea it has been argued (Romani 1988) that the distribution on the sky of recorded ESEs reflects that of the strongest regions of non-thermal radio emission. However, with the small number of ESEs recorded to date, and the large area covered by the radio loops, this evidence is at best suggestive. The second main difficulty with existing models is that none has been able to reproduce the dual-frequency light-curve of the guasar 0954+658 — the source for which the best ESE data exist.

In this paper we present the essential elements of a new model for ESEs, wherein the free electrons comprise a 'skin' of photo-ionized material around a cool, self-gravitating cloud. The pressure of the neutral material is balanced by the self-gravity of the cloud, while the ionized gas flows continuously from the surface; complete evaporation occurs over a time-scale of order the Hubble time. We show in §2 that this model reproduces the prototypical ESE light-curves. The event rate for ESEs then leads to the conclusion (§3) that these clouds contribute substantially to the Galactic dark matter. In §4 we note some key observational tests.

2. Refraction in a photo-evaporated wind

The estimated cloud dimension and distance indicate that geometric optics is a good approximation. To proceed we need to know the electron density distribution, from which we can calculate the bending angle of rays, and hence the imaging properties of the cloud.

The photo-ionized material at the surface of the cloud is not bound, but flows away as a feeble wind. Dyson (1968) constructed an analytic solution for the density profile of a spherically symmetric photoevaporated wind from a neutral cloud; his solution is plotted in figure 1. The electron density at the surface of the cloud is given (in $\rm cm^{-3}$) by 4.87 \times $10^6 \sqrt{J_{\infty}/R}$, and in the local Galactic halo, at the solar circle, the ionising photon field is roughly $J_{\infty} \sim$ $10^6 \,\mathrm{cm}^{-2} \,\mathrm{s}^{-1} \,\mathrm{sr}^{-1}$ (Dove and Shull 1994). For a cloud radius $R \sim 3 \times 10^{13}$ cm (Fiedler et al 1987) we obtain $n_e(R) \sim 10^3 \text{ cm}^{-3}$. This model thus exhibits immediate strength in that the electron density required to explain the ESEs is a prediction of our model, whereas it is an assumption of existing models. The corresponding emission measure (see §4) is $\sim 10 \text{ pc cm}^{-6}$.

Dyson's solution cannot be used directly for our calculations, however, as it is discontinuous at the ionisation front, whereas we require the first and second derivatives of n_e to be well behaved. Another difficulty with Dyson's solution is that n_e is determined implicitly (which is computationally inconvenient). We therefore employ the approximation $n_e(x) \propto F(x) x^{-2} (1 + 4 \log_e x)^{-1/2}$, where x is the radius expressed in units of the cloud radius, and F is the Fermi function, taken to have a width of $\delta x = 0.01$. This distribution is plotted in figure 1.

Making use of this electron density distribution, together with the phase-screen approximation, it is straightforward to compute light-curves for a neutral cloud traversing the line-of-sight to a distant radio source. Figure 2 shows one such computation, appropriate to a cloud at a distance of 2 kpc and an impact parameter of R/2, along with the data for 0954+658. To simulate the non-zero size of the real source, the theoretical curves are smoothed by convolution with Gaussian functions. The adopted source model corresponds to 50% of the source flux being contained within a compact (lensed) component, with this component having a brightness temperature of 8×10^{11} K.

The main qualitative features of these light curves are accounted for as follows. The phase velocity of the wave is increased by the presence of free electrons, so the cloud acts as a diverging lens. At low frequencies the lens is powerful enough that almost all rays are refracted out of the line-of-sight, and only a small flux is measured when the lens is aligned with the source; this behavior is generic to all blobs of free electrons regardless of the details of their density distribution. At higher frequencies the refractive index of the lens is much smaller, and typically rays are no-longer refracted through sufficiently large angles that caustics form. Exceptions occur for rays that pass near the edge of the cloud: here the photoionized skin creates a large phase curvature in the wavefront and can introduce caustics even at high frequencies. These caustics are evident as sharp peaks in the model light-curve; similar features appear in the data.

The good qualitative agreement between our model and the data suggests that surface photo-evaporation – which, of course, implies underlying *cool* material – is an essential feature of real ESE clouds. By contrast, the Gaussian electron density profile originally proposed (Romani, Blandford and Cordes 1987) for ESEs cannot, even qualitatively, match the dual frequency light curve of 0954+658.

3. Implications for dark matter

Going beyond the interpretation of individual events, the principal implication of the new model is that there is much more mass present in the ESE clouds than had been previously thought (cf. Fiedler et al 1987). We now derive a lower limit on the total contribution of the ESE clouds to the mass of the Galaxy.

The sky-covering factor, f, of the clouds is estimated from the flux monitoring data (Fiedler et al 1994) to be $f \sim 5 \times 10^{-3}$. We can immediately relate f to the total surface density, Σ , in clouds at the solar circle: $\Sigma \simeq 2 \langle \sin |\mathbf{b}| \rangle f M/\pi R^2 \sim f M/\pi R^2$, for cloud mass M and radius R (ESEs do not preferen-

tially occur at low Galactic latitude, b, so we have set $\langle \sin |\mathbf{b}| \rangle \sim 0.5 \rangle$. These quantities are in turn related by the requirement of hydrostatic equilibrium within each cloud $-k \sim GMm_p/R$ at temperature T – leading to $\Sigma \sim fk T/\pi Gm_p R$. The cloud radius can be inferred from the event duration, in combination with an assumed transverse speed; a limit follows from setting the transverse speed equal to the escape speed for the Galaxy (500 km s⁻¹), giving $R \lesssim 3 \times 10^{14}$ cm. We expect that the cloud temperatures are at least as large as that of the cosmic microwave background (i.e. $T \gtrsim 3$ K), so we deduce

$$\Sigma \gtrsim 10^2 \text{ M}_{\odot} \text{ pc}^{-2}.$$
 (1)

This lower limit is already larger than the total surface density of observable matter, and consistent with the value (210 $M_{\odot}~\rm pc^{-2})$ necessary to explain the Galactic rotation curve (Binney and Tremaine 1987). Taking the dynamically determined surface density as an upper limit on the contribution from ESE clouds, we estimate the individual cloud masses to be $\lesssim 10^{-3}\,\rm M_{\odot}$: highly sub-stellar. Hence the ESE data lead us to the conclusion that low-mass gas clouds make up a good fraction of the mass of the Galaxy.

4. Discussion

The result just presented is quite a surprise; can the dark matter really be in this form and yet have escaped detection? It has been noted previously (e.g. Pfenniger, Combes & Martinet 1994, Gerhard & Silk 1996) that cold, dense gas clouds are not easy to detect directly and may indeed be a viable dark matter candidate. We reconsider these issues elsewhere (manuscript in preparation), but some brief comments are appropriate here.

First, by virtue of their high density ($\sim 10^{12} \ \mathrm{cm}^{-3}$) and low temperature, three body reactions are sufficient to ensure that the clouds are molecular. The constituent material must have a very low dust/gas ratio in comparison with the diffuse ISM, otherwise the population would already have been revealed by optical extinction events of extragalactic stars (notably in the data generated by the microlensing searches: Paczyński 1996). A low dust content might reflect either a very low metal abundance, in which case the material is primordial, or possibly (B. Paczyński, personal communication) settling of the refractory elements into a small, rocky core. Thirdly, the Galactic distribution of clouds ought not to take

the form of a thin disk, since this would lead to an excessive γ -ray background from cosmic-ray interactions within the clouds: this is a halo population. The small covering fraction, f, of the clouds means that each can make 1/f orbits of the Galaxy before colliding with another cloud, implying a lifetime of order the Hubble time. The large column density of the individual clouds (of order $10^{26}~\rm cm^{-2}$) means that interactions with the diffuse gas in the Galactic plane involve a negligible deceleration. The lifetime against UV photo-evaporation is also of order the Hubble time.

While the cool-cloud model we advance for ESEs is compatible with a variety of existing data, some specific observations can be made which would provide strong tests of the picture. We offer three such tests; the first of these is most intimately connected with ESEs, and is in some sense the easiest experiment to perform. Although the clouds are predominantly molecular, we expect sufficient atomic hydrogen to make them opaque in the 21 cm line. Thus, while an ESE is in progress there should also be a narrow absorption line present, in addition to the normal absorption spectrum of the source. (In our model, a similar connection should also hold between 21 cm absorption and multiple imaging of pulsars.) Smallscale (tens of AU) structure has already been reported in 21 cm absorption lines (Davis, Diamond & Goss 1996, Frail et al 1994), but the possible connection with ESEs has not yet been explored. The line velocities should reflect the kinematics of the cloud population, which are expected to be quite different to that of the diffuse HI in the Galactic disk. We note that, because of the multiple imaging which takes place, the absorption lines may appear saturated but with a non-zero flux minimum.

Secondly, because the inferred column density of neutral material is so large it is expected that the clouds are opaque to Rayleigh scattering (c.f. Combes & Pfenniger 1997) between $\lambda \simeq 2000\,\text{Å}$ and the Lyman/Werner bands of H₂; and opaque to Thomson scattering at X-ray energies. Thus one in 1/f extragalactic UV/X-ray sources (of sub-milliarcsecond size) should appear extinguished at any one time, with events lasting a month or so.

Finally we note that the recombination lines (H α etc) from the cloud surface may be detectable if there is a sufficiently strong local source of ionising radiation (Gerhard & Silk 1996). That is, clouds which are within a parsec of a hot star will be luminous sources

of $H\alpha$ and may thus be rendered visible. It might also be possible to detect, from their $H\alpha$ emission, the clouds which are closest to the Sun. Many clouds are expected within a parsec, and these should appear as limb-brightened $H\alpha$ nebulae of large radial velocity and very high proper-motion.

5. Conclusions

We have presented a new model for the cause of Extreme Scattering Events, where radio-wave refraction by ionized material magnifies ("lenses") a distant radio source. In our model the ionized material is generated by photo-evaporation of an underlying neutral, self-gravitating cloud, so there is no difficulty in understanding the requisite high electron pressures. In fact, just the right electron density is produced by the ambient UV field in the Galactic halo, incident upon a neutral cloud. Moreover we find it straightforward to reproduce the dual-frequency light-curve of the prototypical ESE in the source 0954+658. These facts argue strongly for the soundness of the model.

It follows immediately that a large fraction of the mass of the Galaxy is in the form of cool gas clouds of up to Jovian mass, and only a few AU in radius. We are unable to falsify this picture with existing data, but with new observations some straightforward tests can be made.

Particular thanks go to Ron Ekers for many helpful discussions; we are also grateful to Simon Johnston, Bärbel Koribalski, Don Melrose, Bohdan Paczyński, Gordon Robertson and Lister Staveley-Smith for their input.

REFERENCES

Binney, J. & Tremaine, S. 1987, Galactic Dynamics, Princeton Univ. Press: Princeton

Clegg, A. W., Chernoff, D. F. & Cordes, J. M. 1988, Radio Wave Scattering in the interstellar medium, 174, Cordes, J. M., Rickett, B. J. & Backer, D. C., AIP: New York

Clegg, A. W., Fey, A. L. & Lazio, T. J. W. 1998, ApJ (in press)

Combes, F. & Pfenniger, D. 1997, A&A 327, 453

Cordes, J. M. & Wolszczan, A. 1986, ApJL, 307, L27

Davis, R.J., Diamond, P.J., & Goss, W.M. 1996, MN-RAS 283, 1105

Dove, J. B. & Shull, J. M. 1994, ApJ 430, 222

Dyson, J. E. 1968, Ap&SS 1, 388

Fiedler, R.L., Dennison, B., Johnston, K.J., & Hewish, A. 1987, Nature 326, 675

Fiedler, R., Dennison, B., Johnston, K.J., Waltman, E.B., & Simon, R.S. 1994, ApJ 430, 581

Frail, D.A., Weisberg, J.M., Cordes, J.M. & Mathers, C. 1994, ApJ 463, 144

Gerhard, O., & Silk, J. 1996, ApJ 472, 34

Narayan, R. 1988, Radio wave scattering in the interstellar medium, 17, Cordes, J. M., Rickett, B. J. & Backer, D. C., AIP: New York

Paczyński, B. 1996, ARAA 34, 419

Pfenniger, D., Combes, F., & Martinet, L. 1994, A&A 285, 79

Rickett, B.J. 1990, ARAA 28, 561

Romani, R., Blandford, R.D., Cordes, J.M. 1987, Nature 328, 324

Romani, R. 1988, Radio Wave Scattering in the interstellar medium, 156, Cordes, J. M., Rickett, B. J. & Backer, D. C., AIP: New York

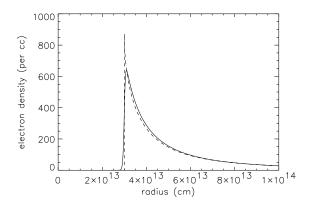
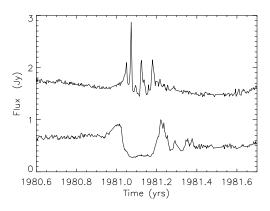


Fig. 1.— Electron density as a function of radius for a photo-evaporated wind: Dyson's (1968) solution (dashed line); and our approximation (full line).



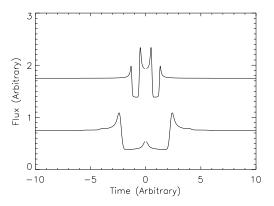


Fig. 2.— Observations (top panel, adapted from Clegg, Fey and Lazio [1998]; original data in Fiedler et al. [1987]) and theory (lower panel) for the ESE seen in the quasar 0954+658. The upper curves correspond to a radio frequency of 8.1 GHz (to which 1 Jy has been added), and the lower curves to 2.7 GHz.

This 2-column preprint was prepared with the AAS IATEX macros v4.0.