Evolution of zero-metallicity massive stars

Paola Marigo

Dipartimento di Astronomia, Università di Padova, Vicolo dell'Osservatorio 2, I-35122, Padova, Italia

Cesare Chiosi

Dipartimento di Astronomia, Università di Padova, Vicolo dell'Osservatorio 2, I-35122, Padova, Italia

Léo Girardi

Osservatorio Astronomico di Trieste, Via Tiepolo 11, I-34131, Trieste, Italia

Rolf-P. Kudritzki

Institute for Astronomy, University of Hawaii, 2680 Woodlawn Drive, Honolulu, HI 96822

Abstract. We discuss the evolutionary properties of primordial massive and very massive stars, supposed to have formed from metal-free gas. Stellar models are presented over a large range of initial masses $(8M_{\odot} \leq M_{\rm i} \leq 1000M_{\odot})$, covering the hydrogen- and helium-burning phases up to the onset of carbon burning. In most cases the evolution is followed at constant mass. To estimate the possible effect of mass loss via stellar winds, recent analytic formalisms for the mass-loss rates are applied to the very massive models $(M_{\rm i} \geq 120M_{\odot})$.

1. Introduction

Over the years the existence of a primeval generation of (very) massive stars has been invoked in relation to various astrophysical issues (see Carr et al. 1984; Weiss et al. 2000 for extended reviews), such as:

- fill the gap between the chemical abundances predicted by the Big Bang nucleosynthesis and those measured in Population-II stars;
- offer a viable solution to the G-dwarf problem in the solar neighbourhood;
- explain the observed enhancement in α -elements observed in metal-poor stars, as well as the chemical abundances in the inter-galactic medium as inferred from the spectra of high-z damped Ly- α systems;
- contribute to the cosmological helium abundance;

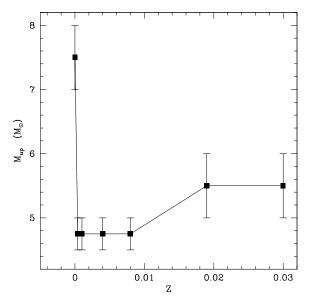


Figure 1. Expected behaviour of $M_{\rm up}$ as a function of metallicity. The prediction of this work for Z = 0 is combined to the results of Girardi et al. (2000) for other metallicities

- cause the re-ionization of the early Universe;
- provide a source of dark matter, in form of stellar remnants, as required for galactic haloes and galaxy clusters.

Several models of Population-III stars were constructed in the '80 (e.g. El Eid et al. 1983, Ober et al. 1983). In recent years, the renewed interest from the cosmologic field has again spurred several studies on primordial stellar evolution (e.g. Marigo et al. 2001; Heger & Woosley 2002).

2. Evolutionary stellar models

In this context we have carried out extensive evolutionary calculations, over a large range of stellar masses $(0.7M_{\odot} \leq M_{\rm i} \leq 1000M_{\odot})$, covering the H- and Heburning phases, and allowing for a moderate overshooting from convective cores $(\Lambda = l/H_p = 0.5)$. Rotation has not been included. Stellar tracks are computed under the assumption of constant-mass evolution. Additionally, for very massive models, with $M_{\rm i} \geq 120M_{\odot}$, we apply recent mass-loss rate (\dot{M}) prescriptions to account for i) the radiation-driven winds at very low metallicities (Kudritzki 2002), and ii) the intensification effect on \dot{M} caused by stellar rotation (Maeder & Meynet 2000).

3. The critical mass $M_{\rm up}$

Let us first consider the critical mass $M_{\rm up}$, that is the usually defined as the maximum initial mass for a star to develop an electron-degenerate C-O core,

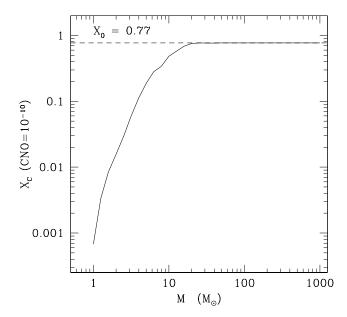


Figure 2. Evolutionary stage at the onset of the triple- α reaction, as a function of the initial mass $M_{\rm i}$. The ordinate reads the central hydrogen abundance when a CNO abundance of 10^{-10} (in mass fraction) is built up.

hence marking the boundary the limit between the class of low-intermediatemass stars and that of massive stars. We find that it is around $\sim 7 - 8M_{\odot}$ for Z = 0.

Figure 1 displays the expected trend of $M_{\rm up}$ as a function of metallicity. It is essentially controlled by the mass of the He-core left at the end of the main sequence phase. At decreasing Z and for CNO-dominated H-burning, the initial slight decline is due to the development of larger convective cores, because of larger luminosities and more concentrated energy sources. Then, the steeper rise at Z = 0 reflects a reversed situation, i.e smaller convective cores because of more extended burning regions. This is caused by the weaker temperature dependence energy generation rate when the p-p chain becomes competitive with the CNO-cycle, and this latter operates at higher temperatures as in the case of Z = 0 (or extremely low Z).

4. The onset of the triple- α reaction

A peculiarity of Z = 0 stars is that, differently from those with "normal" chemical composition, the onset of the triple- α reaction can already happen during the H-burning phase (see Marigo et al. 2001 for a detailed discussion). In few words, due to the lack of metals, initially the CNO-cycle cannot operate. The only available energy sources are the gravitational contraction and the p-p chain. Due to the rather weak temperature-dependence of the latter, the central regions can contract until quite high temperatures are reached ($\sim 1-2 \times 10^8$ K), which lead to the onset of the $\alpha(2\alpha, \gamma)^{12}$ C reaction. As soon as a tiny abundance of 12 C is synthesised, then the CNO-cycle can be activated for the first time. As

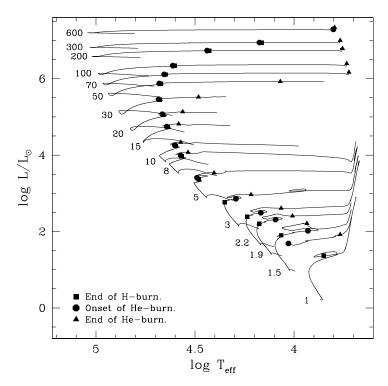


Figure 3. Evolutionary tracks in the H-R diagram for selected values of the initial stellar mass. Relevant stages are marked along the tracks

shown in Fig. 2, such occurrence depends on the stellar mass, namely it takes place earlier and earlier at increasing M_i . Specifically, in the high-mass domain the triple- α reaction ignites as soon as the star settles on the zero-age main sequence, before burning any significant amount of hydrogen.

5. The location in the H-R diagram

Figure 3 illustrates evolutionary tracks in the H-R diagram for selected values of the initial mass, under the assumption of constant-mass evolution. Basing on these stellar tracks, a set of isochrones has been constructed (see Fig. 4). It is available in electronic fromat at the web-address http://pleiadi.astro.it/.

With respect to massive models $(M_i \ge 8M_{\odot})$ we can make the following remarks: i) the H-burning phase is located at quite high effective temperatures such that, in combination with high luminosities, we expect these stars to emit large fluxes of UV photons (see Schaerer 2002); ii) the He-burning phase takes place at decreasing effective temperatures at increasing stellar mass; iii) stars with $8M_{\odot} < M_i < 70M_{\odot}$ remain always confined in the blue, and are not able to perform any redward excursion onto the Hayashi line before the ignition of central carbon. This will have important consequences for the expected surface chemical changes (see Sect. 6.).

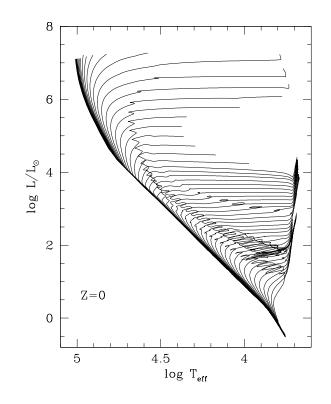


Figure 4. Theoretical isochrones in the HR diagram for the initial composition [Z = 0, Y = 0.23]. Ages span the range from $\log(t/yr) = 5.0$ to 10.2, at equally spaced intervals of $\Delta \log(t/yr) = 0.1$. In all isochrones, the main sequence is complete down to a stellar mass of 0.7 M_{\odot} .

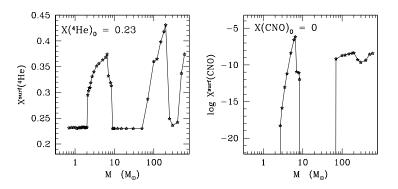


Figure 5. Surface abundances as a function of the stellar mass in the case of constant-mass evolution. The stage corresponds to the onset of the first thermal pulses on the AGB for low- and intermediate-mass stars, and the onset of carbon-burning for massive and very massive stars

6. Surface chemical changes

As we do not account for any rotationally-induced mixing, changes in the surface chemical composition are conditioned to the redward evolution of the star onto its Hayashi line (see Fig. 3). Correspondingly, a deep convective envelope develops and extends into a chemically-variable profile (left by the receding convective core during the H-burning phase), so that newly-synthesised elements are dredge-up to the surface. Predictions for constant-mass evolution are shown in Fig. 5

In summary, we find that the 1st dredge-up is experienced by stars with $0.7M_{\odot} \leq M_{\rm i} \leq 1.1M_{\odot}$, whereas the 2nd dredge-up takes place in stars with $2.2M_{\odot} \leq M_{\rm i} \leq 8.0M_{\odot}$, and $M_{\rm i} \geq 70M_{\odot}$. It should be noticed that further chemical changes may occur in the case of mass loss (see Sect. 7.).

7. Mass loss and other evolutionary properties

Mass loss is a crucial, but still uncertain, issue for primordial stellar evolution. In this work, we consider two possible driving-processes, namely: radiative line acceleration and stellar rotation. To this aim, we adopt analytic formalisms recently presented by Kudritzki (2002), and Maeder & Meynet (2000), respectively.

In summary we find that, for a metallicity as low as $Z = 10^{-4} \times Z_{\odot}$, radiation is not an efficient mass-loss mechanism, except for very massive stars with $M_{\rm i} > 500 M_{\odot}$.

Let us consider Fig. 6, referring to a $250M_{\odot}$ model to which we apply Kudritzki's (2002) prescription. In this particular case, the amount of mass ejected during the evolution from the ZAMS to the onset of carbon-burning is negligible, i.e. $\sim 0.7M_{\odot}$. Note the large extension (in mass coordinate) of the convective cores during nuclear burnings, and the continuous transition from the end of core H-burning to the onset of core He-burning. In practice, we do not expect any intermediate H-shell burning phase in zero-metallicity (very) massive models, due to the already high temperatures reached in the central regions at the stage of exhaustion od central hydrogen.

Close to the end of the main sequence, the $250M_{\odot}$ model evolves towards lower effective temperatures until it approaches its Hayashi line. Consequently, an extended convective envelope develops so that the surface chemical composition is polluted with nuclear products of H-burning (mainly ⁴He and ¹⁴N).

Stellar rotation is expected to increase the purely-radiative mass-loss rates. As already discussed by Meynet & Maeder (2001), the almost total preservation of the initial angular momentum may favour the attainment of the break-up velocity (Ω -limit). In combination with the very large luminosities of very massive stars, the $\Omega\Gamma$ -limit might also be approached. However, it should be noticed that (see Heger & Langer (1998) for an extensive discussion), since a large fraction of the total angular momentum is deposited in the outermost layers, the ejection of a relatively small amount of mass from the surface should make the star to get rid of a significant part of its angular momentum, with consequent spinning down of the rotational velocity. As a consequence, the rotational effect on the mass-loss rate should also weaken.

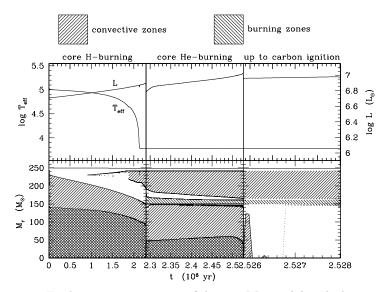


Figure 6. Evolutionary properties of the 250 M_{\odot} model with the prescription for the purely radiative mass loss. Top panel: Stellar luminosity and effective temperature as a function of time during the major nuclear burnings up to central carbon ignition. Bottom panel: Convective and burning regions (in mass coordinate from the centre to the surface) across the stellar structure. The upper solid line represents the mass coordinate of the stellar surface

The effectiveness of stellar rotation in driving mass loss from zero-metallicity stars will be examined in more detail in a forthcoming paper (Marigo et al., in preparation). This is an important issue for very massive stars, in relation to the possible occurrence of pair-instability supernovae (Heger A. & Woosley 2002).

Acknowledgments. P.M. is grateful to N. Langer for providing his expertise on stellar rotation and helpful remarks on this work.

References

Carr B.J., Bond J.R., Arnett W.D. 1984, ApJ 277, 445
El Eid M.F., Fricke K.J., Ober W.W. 1983, A&A 119, 54
Girardi L., Bressan A., Bertelli G., Chiosi C. 2000, A&A 361, 1023
Heger A., Langer N. 2002, A&A 334, 210
Heger A., Woosley S.E. 2002, ApJ 567, 532
Kudritzki R.-P. 2002, ApJ, in press
Maeder A., Meynet G. 2000, A&A 361, 159
Marigo P., Girardi L, Chiosi C., Wood P.R. 2001, A&A 371, 152
Ober W.W., El Eid M.F., Fricke K.J. 1983, A&A 119, 61
Weiss A., Abel T., Hill V. (eds.), 2000, The First Stars, Proc. of the MPA/ESO
Workshop held at Garching, 4-6 august 1999, ESO Astrophysics Symposia, Springer