¹⁸⁰Ta production in the s-process

Markus Loewe¹, Petr Alexa², Jorrit de Boer¹, Michael Würkner¹

¹Sektion Physik, Munich University, Am Coulombwall 1, Garching, D-85768, Germany

²Department of Physics and Measurements, Institute of Chemical Technology,

Technická 5, CZ-166 28 Prague 6, Czech Republic

(December 2, 2024)

The production and survival of the quasistable isomer ¹⁸⁰Ta during the stellar nucleosynthesis has remained unexplained for years. A careful analysis of the available experimental data and theoretical calculations enabled us to reproduce the observed solar abundance of ¹⁸⁰Ta in the classical s-process (kT = 28 keV - 33 keV).

26.20.+f, 26.30.+k, 27.70.+q, 97.10.Cv

¹⁸⁰Ta is the only nucleus present in nature in an 9⁻ isomeric state (¹⁸⁰Ta^m) at an energy of 75.3 keV. For its half-life an experimental lower limit of 1.2×10^{15} y was obtained [1]. The 1⁺ ground state of ¹⁸⁰Ta decays to ¹⁸⁰Hf and ¹⁸⁰W (half-life 8.15 h). ¹⁸⁰Ta^m has a very small abundance: Only 0.012% of natural Ta consists of ¹⁸⁰Ta^m, the rest is ¹⁸¹Ta. The solar abundance of ¹⁸⁰Ta^m (normalized to Si with the solar abundance of 10^{12}) is 2.48 (cf. solar abundances of neighbouring isotopes: 4.20· 10^4 for ¹⁷⁸Hf, 2.10·10⁴ for ¹⁷⁹Hf, 5.4·10⁴ for ¹⁸⁰Hf, and 173 for ¹⁸⁰W) [2].

To explain the production of 180 Ta^m during the nucleosynthesis, two types of production processes were proposed. A reliable analysis can be performed only for rand s-processes, other processes are more speculative.

I. Explosive processes occur in supernovae:

1. The r-process leading to an isomer in ¹⁸⁰Lu decaying to an 8⁻ isomer in ¹⁸⁰Hf at 1.14 MeV, further decaying partially to ¹⁸⁰Ta^m [3,4]: The amount of ¹⁸⁰Ta^m produced in the r-process relative to the amount of ¹⁸⁰Hf can be obtained from [5]:

$$\frac{N_r(^{180}\text{Ta}^m)}{N_r(^{180}\text{Hf})} = f_m^{180} \cdot f_{\beta^-}^m , \qquad (1)$$

where f_m^{180} and $f_{\beta^-}^m$ are the branching factors for the β^- or $\beta^- + \gamma$ transitions ${}^{180}\text{Lu} \rightarrow {}^{180}\text{Hf}^m$ and ${}^{180}\text{Hf}^m \rightarrow {}^{180}\text{Ta}^m$, respectively. For $f_{\beta^-}^m$ a value of $(0.29 \pm 0.08)\%$ was found [4]. The laboratory value can also be used for the r-process. Corrections due to the high degree of ionization of ${}^{180}\text{Hf}^m$ can be neglected since the r-process duration ($\leq 100 \text{ s}$) is short compared to the isomer half-life (5.5 hr) and the temperature and density are greatly diminished when the decay of ${}^{180}\text{Hf}^m$ occurs. Values of $(0.46 \pm 0.15)\%$ [3] or $(0.005 \pm 0.018)\%$ [6] were found for f_m^{180} . These two values of f_m^{180} lead to $(9 \pm 4)\%$ of the observed ¹⁸⁰Ta^m solar abundance or to a negligible ¹⁸⁰Ta^m production.

- 2. In the rapid p-process, ${}^{180}\text{Ta}^m$ can be produced in the ${}^{181}\text{Ta}(\gamma, n)$ reaction [7,8].
- 3. In the ν -process during the supernova-core collapse into a neutron star, ¹⁸⁰Ta^m can be produced in the ¹⁸¹Ta(ν,ν' n) reaction [9].
- II. Non-explosive processes can be summarized as follows:
 - 1. The s-process branching in ¹⁸⁰Hf: In the s-process via ¹⁷⁹Hf(n, γ), the 8⁻ isomer in ¹⁸⁰Hf partially decaying to ¹⁸⁰Ta^m (with the branching factor $f_{\beta^-}^m$) is populated with the branching factor ^{Hf} f_n^m or *B* [10]. We assume that the classical s-process lasts more than 1 year, the temperature lies between kT = 28 keV and 33 keV [11], the neutron density $n_n = (4.1 \pm 0.6) \cdot 10^8$ cm⁻³ [12], the electron density $n_e = 5.4 \cdot 10^{26}$ cm⁻³ [13], and kT, n_n , and n_e remain constant during the s-process. For the relative abundance of ¹⁸⁰Ta^m one then obtains:

$$\left[\frac{N_s(^{180}\mathrm{Ta}^m)}{N_s(^{179}\mathrm{Hf})}\right]_1 = \frac{\langle \sigma \rangle_{^{179}\mathrm{Hf}+\mathrm{n}}}{\langle \sigma \rangle_{^{180}\mathrm{Ta}^m+\mathrm{n}}} \cdot ^{\mathrm{Hf}} f_n^m \cdot f_{\beta^-}^m , \quad (2)$$

where $\langle \sigma \rangle_{1^{79}\text{Hf}+n}$ and $\langle \sigma \rangle_{1^{80}\text{Ta}^m+n}$ are Maxwellian averaged neutron-capture cross sections taken from [5] (Table VIII) and [14] (Table 9), respectively. For $\langle \sigma \rangle_{1^{79}\text{Hf}+n} = (991 \pm 30) \text{ mb}, \langle \sigma \rangle_{1^{80}\text{Ta}^m+n} =$ $(1465 \pm 100) \text{ mb} (kT = 30 \text{ keV}), \overset{\text{Hf}}{\text{Hf}}_n^m =$ $\sigma^m (^{179}\text{Hf})/\sigma (^{179}\text{Hf}) = (1.24 \pm 0.06)\%$ [5], and $f_{\beta^-}^m \approx 0.7\%$ [5], this s-process branching can account for only $(16 \pm 3)\%$ of the observed $^{180}\text{Ta}^m$ solar abundance.

2. The s-process branching in ¹⁷⁹Hf: Excited states in ¹⁷⁹Hf decaying to ¹⁷⁹Ta can be thermally populated. ¹⁸⁰Ta^m is then produced in the ¹⁷⁹Ta(n, γ) reaction [15] with the branching factor ^{Ta}f_n^m. For the relative abundance of ¹⁸⁰Ta^m one then obtains:

$$\left[\frac{N_s(^{180}\mathrm{Ta}^m)}{N_s(^{178}\mathrm{Hf})}\right]_2 = \frac{\langle\sigma\rangle_{^{178}\mathrm{Hf}+\mathrm{n}}}{\langle\sigma\rangle_{^{180}\mathrm{Ta}^m+\mathrm{n}}} \cdot {^{\mathrm{Ta}}f_n^m} \cdot f_{180} , \quad (3)$$

where f_{180} is the branching factor for neutron captures at ¹⁷⁸Hf leading to ¹⁸⁰Ta,

$$f_{180} = \left\{ \frac{\lambda (^{179}\text{Hf}+\text{n})}{\lambda (^{179}\text{Hf})_{\beta^{-}}} \cdot \left[\frac{\lambda (^{179}\text{Ta})_{EC}}{\lambda (^{179}\text{Ta}+\text{n})} + 1 \right] + 1 \right\}^{-1}$$
(4)

and λ are transition rates. For kT = 30 keV, $\langle \sigma \rangle_{^{178}\text{Hf}+n} = 310 \text{ mb } [5], \text{Ta}f_n^m \approx (4.3 \pm 0.8)\%$ [16]. The other parameters are taken from [17] (an error of $\pm 30\%$ assumed) and interpolated for the n_e and T. For kT = 30 keV this s-process branching yields $(190 \pm 40)\%$ of the $^{180}\text{Ta}^m$ solar abundance.

It should be noted that all $^{180}{\rm W}$ can be produced in the s-process via the decay of the $^{180}{\rm Ta}$ ground-state. For the relative abundance of $^{180}{\rm W}$ one can write

$$\frac{N_s(^{180}W)}{N_s(^{178}Hf)} = \frac{\langle \sigma \rangle_{^{178}Hf+n}}{\langle \sigma \rangle_{^{180}W+n}} \cdot \left(1 - {^{Ta}f_n^m}\right) \cdot f_{180} \cdot f_{\beta^-} ,$$
(5)

where f_{β^-} is the branching factor for the ¹⁸⁰Ta ground-state decay to ¹⁸⁰W (numerical values taken from [16,17]). For kT = 30 keV this process can account for $(95 \pm 36)\%$ of the ¹⁸⁰W solar abundance.

- 3. The slow p-process: During the presupernova phase under temperatures $T > 10^9$ K, thermal photons can induce the reaction $^{181}\text{Ta}(\gamma,n)$ populating $^{180}\text{Ta}^m$ [18].
- 4. $^{180}\text{Ta}^m$ production in the cosmic radiation: Protons from the low-energy component of the galactic cosmic radiation can produce $^{180}\text{Ta}^m$ via the (p,yp xn) reaction on s-process or r-process nuclei in the interstellar medium [19].

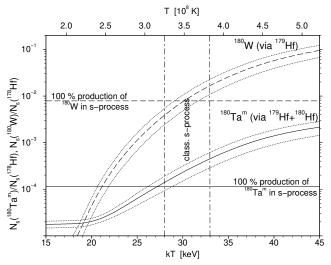


FIG. 1. The total s-process abundance of 180 Ta^m (solid line) and 180 W (long-dashed line) calculated relative to the 178 Hf abundance as a function of the thermal energy kT or temperature T. Error bands are depicted by dotted lines. The s-process temperature window [11] is marked by dot-dashed lines.

The total relative s-process abundance of $^{180}\mathrm{Ta}^m$ can be calculated from:

$$\frac{N_s(^{180}\mathrm{Ta}^m)}{N_s(^{178}\mathrm{Hf})} = \frac{N_s(^{179}\mathrm{Hf})}{N_s(^{178}\mathrm{Hf})} \cdot \left[\frac{N_s(^{180}\mathrm{Ta}^m)}{N_s(^{179}\mathrm{Hf})}\right]_1 + \left[\frac{N_s(^{180}\mathrm{Ta}^m)}{N_s(^{178}\mathrm{Hf})}\right]_2$$
(6)

From Fig. 1 one can see that for kT = 30 keV an amount of ¹⁸⁰Ta^m (2.0 ± 0.5) times larger than the observed one can be produced in the classical s-process.

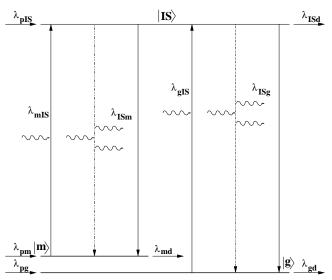


FIG. 2. Internal and external population and depopulation possibilities in the three-level system described by means of transition rates λ [20].

This overproduction is reduced by intermediate states (IS) in ¹⁸⁰Ta: In the s-process site thermal photons may excite higher-lying levels which then decay back either to the 1^+ ground state or to the 9^- isomer. To find these levels Belic et al. [21,22] used the Stuttgart Dynamitron facility with both enriched (5.6%) and natural Ta targets. Irradiations were performed for bremsstrahlung endpoint energies $E_0 = 0.8-3.1$ MeV. Depopulation of the isomer was observed down to $E_0 \approx 1.01$ MeV. This means that the lowest IS may have an excitation energy $E_{IS} = 1.085$ MeV (above the ground state). Assuming that E_{IS} is the excitation energy of the lowest IS, the experimental total integrated depopulation cross section I_D turns out to be (5.7 ± 1.2) eV fm². Then the effective lifetime of the IS for the depopulation into the ground state $\tau_{\rm eff}$ is roughly equal to $6 \cdot 10^{-11}$ s.

The IS $|\text{IS}\rangle$ decays via a γ -cascade, and lifetimes and energies of the decay states $|\mathbf{k}\rangle$ are not known. Klay [23] showed that multi-step transitions from $|\text{IS}\rangle$ to the ground-state $|\mathbf{g}\rangle$ can be substituted by a direct transition from $|\text{IS}\rangle$ to $|\mathbf{g}\rangle$ if the states $|\mathbf{k}\rangle$ posses short enough lifetimes τ_k , i.e.

$$\tau_k \ll \tau_{\text{eff}} \cdot \frac{2I_k + 1}{2I_{IS} + 1} \cdot \exp\left(|E_{IS} - E_k|/kT\right) \tag{7}$$

where E_{IS} and I_{IS} , E_k and I_k are the energies and spins of the IS and the states $|\mathbf{k}\rangle$, respectively. It can be shown that the condition (7) is fulfilled in ¹⁸⁰Ta and transitions from the isomer $|\mathbf{m}\rangle$ to the ground-state $|\mathbf{g}\rangle$ can be studied in the three-level system (see Fig. 2).

The population of the three-level system can be described by the following coupled inhomogeneous linear differential equations:

$$\frac{dN_m}{dt} = \lambda_{pm} N_s - (\lambda_{mIS} + \lambda_{md}) N_m + \lambda_{ISm} N_{IS}$$

$$\frac{dN_{IS}}{dt} = \lambda_{pIS} N_s + \lambda_{gIS} N_g + \lambda_{mIS} N_m$$

$$- (\lambda_{ISg} + \lambda_{ISm} + \lambda_{ISd}) N_{IS} \qquad (8)$$

$$\frac{dN_g}{dt} = \lambda_{pg} N_s - (\lambda_{gIS} + \lambda_{gd}) N_g + \lambda_{ISg} N_{IS} ,$$

where λ_{px} (λ_{xd}) are the population (depopulation) transition rates of the state $|x\rangle$, λ_{xy} are the transition rates between the states $|x\rangle$ and $|y\rangle$, N_x is the number of nuclei in the state $|x\rangle$, $N_x(t=0) = 0$, and N_s is a constant number of seed nuclei (¹⁷⁸Hf in our case).

In previous analyses, e.g. [21,24], the effect of an IS on the survival of ¹⁸⁰Ta^m in the presence of a stellar photon bath was calculated by solving coupled differential equations for the three-level system isomer \leftrightarrow IS \leftrightarrow ground-state without taking into account the population of the three levels due to the s-process simultaneously, i.e. $\lambda_{pm} = \lambda_{pIS} = \lambda_{pg} = 0$ was assumed.

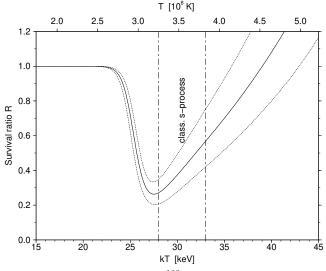


FIG. 3. Survival ratio R of ¹⁸⁰Ta^{*m*} as a function of kT or T for the IS at $E_{IS} = 1.085$ MeV. Error bands are marked by dotted lines, the s-process temperature window by dot-dashed lines.

For $t \to \infty$ the solution of (8) approaches the equilibrium solution. Since the maximum equilibrium relaxation time τ_{max} ($\tau_{max} < 100$ days for kT between 15 keV and 45 keV) is smaller than the s-process duration (> 1 year) the exact solution of (8) can be approximated by the equilibrium solution. In the case of existing IS one can define the survival ratio R of ${}^{180}\mathrm{Ta}^m$ (depicted in Fig. 3):

$$R \equiv \frac{N_m(t \to \infty)}{N_s(^{178}\text{Hf})} / \frac{N_s(^{180}\text{Ta}^m)}{N_s(^{178}\text{Hf})}$$
(9)

where $N_s(^{178}\text{Hf}) = N_s \text{ in } (8)$, $N_s(^{180}\text{Ta}^m)/N_s(^{178}\text{Hf})$ represents the relative abundance for no IS and is obtained from (6). The survival ratio R is larger than 0.2 in the whole temperature interval. For $kT \leq 21$ keV the coupling between the isomer and the ground state via the IS is negligible. Note that R > 1 for $kT \approx 40$ keV.

It can be shown that for kT = 30 keV only dominant transition rates λ must be taken into account and that the equilibrium solution can be approximated by

$$\frac{N_m(t \to \infty)}{N_s(^{178}\text{Hf})} = \left[\frac{N_s(^{180}\text{Ta}^m)}{N_s(^{178}\text{Hf})}\right]_{IS} \approx \frac{\lambda_{pm} + \lambda_{pg} + \lambda_{pIS}}{\lambda_{gd}/P + \lambda_{md}}$$
(10)

where

$$P = \frac{2I_m + 1}{2I_g + 1} \cdot \exp\left(-75.3 \text{ keV}/kT\right) \approx 0.5 , \qquad (11)$$

$$\lambda_{md} = \lambda (^{180} \mathrm{Ta}^m + \mathrm{n}) = n_n \cdot \left(\frac{2kT}{m_n}\right)^{1/2} \langle \sigma \rangle_{^{180} \mathrm{Ta}^m + \mathrm{n}} ,$$
(12)

 $\lambda_{md} \approx 10^{-7} \text{ s}^{-1}, m_n \text{ is the neutron mass, } \lambda_{gd} = \lambda ({}^{180}\text{Ta})_{\beta^-} + \lambda ({}^{180}\text{Ta})_{EC} = 4.2 \cdot 10^{-6} \text{ s}^{-1} [17],$

$$\lambda_{pm} + \lambda_{pg} + \lambda_{pIS} \approx \lambda (^{178} \text{Hf} + \text{n}) \cdot \left(f_{180} + ^{\text{Hf}} f_n^m \cdot f_{\beta^-}^m \right) ,$$
(13)

where $\lambda(^{178}\text{Hf}+n)$ can be calculated from $\langle \sigma \rangle_{178}\text{Hf}+n$. The two terms in (13) originate in the two s-process branchings via ¹⁷⁹Hf and ¹⁸⁰Hf^m that can produce ¹⁸⁰Ta. As a consequence of (10) the approximate solution does not depend on properties of the IS like its spin, energy, lifetime and transition rates to isomer and ground state.

In Fig. 4 the relative abundance of ${}^{180}\text{Ta}^m$ as a function of kT or T is depicted. The equilibrium solution of (8) with the IS at 1.085 MeV is compared to the case of no IS (cf. Fig. 1). Note that for $kT \ge 29$ keV the approximate (10) and the equilibrium solution are indistinguishable. As can be seen in Fig. 4 exactly 100% of the solar ${}^{180}\text{Ta}^m$ abundance can be reproduced in the middle of the s-process temperature window. Other IS that may be found in the future will not change this result (cf. a possible IS below 737 keV [25]).

If the IS at 1.085 MeV in 180 Ta is taken into account the relative abundance of 180 W (5) must be corrected:

$$\left[\frac{N_s(^{180}\mathrm{W})}{N_s(^{178}\mathrm{Hf})}\right]_{IS} \approx \frac{\langle \sigma \rangle_{^{178}\mathrm{Hf}+\mathrm{n}}}{\langle \sigma \rangle_{^{180}\mathrm{W}+\mathrm{n}}} \cdot \left(1 - {^{\mathrm{Ta}}f_n^m R}\right) \cdot f_{180} \cdot f_{\beta^-} .$$
(14)

Since the survival ratio $R \leq 1$ for the s-process temperature window (see Fig. 3) and ${}^{\mathrm{Ta}}f_n^m = 4.3\%$ the maximum change of the relative abundance of ${}^{180}\mathrm{W}$ due to the IS represents about 4% and can be neglected.

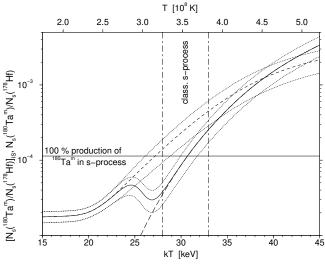


FIG. 4. Comparison of the total s-process abundances of $^{180}\text{Ta}^m$ calculated relative to the ^{178}Hf abundance as a function of the thermal energy kT or temperature T: for the IS at 1.085 MeV the equilibrium solution of (8) is denoted by a bold solid line, and the approximate solution (10) by a bold long-dashed line, and the total abundance for no IS from (6) by a bold dashed line. Dotted lines correspond to error bands, dot-dashed lines to the s-process temperature window.

We have shown that ${}^{180}\text{Ta}^m$ could be produced in the classical s-process dominantly via the branching in 179 Hf. The production of 180 Ta^m is then connected to the production of 180 W. For the temperature window kT = (28 - 33) keV we obtain $(50 \pm 20)\% - (220 \pm 80)\%$ of ¹⁸⁰W produced in the s-process via ¹⁸⁰Ta. Assuming sufficiently low temperatures in the star evolution phases following the s-process and the IS at $E_{IS} < 1.085$ MeV as observed in the Stuttgart photoactivation experiment [21,22], the s-process production of $^{180}\text{Ta}^m$ ranges from $(30 \pm 10)\%$ to $(230 \pm 80)\%$ of its observed solar abundance for the same temperature window. For the middle of the temperature window (kT = 30.5 keV) we obtain (90 ± 30) % of ¹⁸⁰Ta^m (see Fig. 4) and (110 ± 40) % of 180 W. It should be noted that 180 W is often listed among p-process nuclei [8]. An upper limit for its production in the s-process provided by an improved model of the p-process would have direct consequences for the ${}^{180}\text{Ta}^m$ production in the classical s-process via the branchings in 179 Hf and 180 Hf.

ACKNOWLEDGMENTS

The authors are grateful to Dr. F. Käppeler for valuable discussions.

- J.B. Cumming, D.E. Alburger, Phys. Rev. C 31, 1494 (1985).
- [2] E. Anders and N. Grevesse, Geochim. Cosmochim. Acta 53, 197 (1989).
- [3] W. Eschner, W.D. Schmitt-Ott, E. Runte, L. Gippert, H. Beer, G. Walter, R. Kirchner, O. Klepper, E. Roeckl, and D. Schardt, Z. Phys. A317, 281 (1984).
- [4] S.E. Kellogg and E.B. Norman, Phys. Rev. C 46, 1115 (1992).
- [5] H. Beer and R.L. Macklin, Phys. Rev. C 26, 1404 (1982).
- [6] S.E. Kellogg and E.B. Norman, Phys. Rev. C 34, 2248 (1986).
- [7] S.E. Woosley and W.M. Howard, Astrophys. J. Suppl. Series 36, 285 (1978).
- [8] M. Rayet, M. Arnould, M. Hashimoto, N. Prantzos, and K. Nomoto, Astron. Astrophys. 298, 517 (1995).
- [9] S.E. Woosley, D.H. Hartmann, R.D. Hoffman, and W.C. Haxton, Astrophys. J. 356, 272 (1990).
- [10] H. Beer and E. Warde, Nature (London) 291, 308 (1981).
- [11] K. Wisshak, F. Voss, F. Käppeler, K. Guber, L. Kazakov, N. Kornilov, M. Uhl, and G. Reffo, Phys. Rev. C 52, 2762 (1995).
- [12] K.A. Toukan, K. Debus, F. Käppeler, and G. Reffo, Phys. Rev. C 51, 1540 (1995).
- [13] J. Best, Forschungszentrum Karlsruhe Report No. 5824 (1996).
- [14] K. Wisshak, F. Voss, C. Arlandini, F. Käppeler, M. Heil, R. Reifarth, M. Krtička, and F. Bečvář, Forschungszentrum Karlsruhe Report No. 6362 (2000); K. Wisshak, F. Voss, C. Arlandini, F. Bečvář, O. Straniero, R. Gallino, M. Heil, F. Käppeler, M. Krtička, S. Masera, R. Reifarth, and C. Travaglio, Phys. Rev. Lett. 87, 251102 (2001).
- [15] K. Yokoi and K. Takahashi, Nature (London) **305**, 198 (1983).
- [16] Zs. Németh, F. Käppeler, and G. Reffo, Astrophys. J. 392, 277 (1992).
- [17] K. Takahashi and K. Yokoi, Atomic Data Nucl. Data Tables 36, 375 (1987).
- [18] M. Arnould, Astron. Astrophys. 46, 117 (1976).
- [19] K.L. Hainebach, D.N. Schramm, and J.B. Blake, Astrophys. J. 205, 920 (1976).
- [20] R.A. Ward and W.A. Fowler, Astrophys. J. 238, 266 (1980).
- [21] D. Belic, C. Arlandini, J. Besserer, J. de Boer, J.J. Carroll, J. Enders, T. Hartmann, F. Käppeler, H. Kaiser, U. Kneissl, M. Loewe, H.J. Maier, H. Maser, P. Mohr, P. von Neumann-Cosel, A. Nord, H.H. Pitz, A. Richter, M. Schumann, S. Volz, and A. Zilges, Phys. Rev. Lett. 83, 5242 (1999).
- [22] D. Belic, C. Arlandini, J. Besserer, J. de Boer, J.J. Carroll, J. Enders, T. Hartmann, F. Käppeler, H. Kaiser, U. Kneissl, E. Kolbe, K. Langanke, M. Loewe, H.J. Maier, H. Maser, P. Mohr, P. von Neumann-Cosel, A. Nord, H.H. Pitz, A. Richter, M. Schumann, F.-K. Thielemann, S. Volz, A. Zilges, Phys. Rev. C 65, 035801 (2002).
- [23] N. Klay, PhD. Thesis, Forschungszentrum Karlsruhe Report No. 4675 (1990).
- [24] M. Schumann, PhD. Thesis, Forschungszentrum Karlsruhe Report No. 5985 (1997).
- [25] L. Lakosi, T.C. Nguyen, Nucl. Phys. A 697, 44 (2002).