# On the atomic polarization of the ground level of Na I

#### Roberto Casini

High Altitude Observatory, National Center for Atmospheric Research, P.O. Box 3000, Boulder CO 80307-3000

# Egidio Landi Degl'Innocenti

Dipartimento di Astronomia e Scienza dello Spazio, Università di Firenze, Largo E. Fermi 2, I-50125 Firenze, Italy

### Marco Landolfi

Istituto Nazionale di Astrofisica, Osservatorio Astrofisico di Arcetri, Largo E. Fermi 5, I-50125 Firenze, Italy

and

Javier Trujillo Bueno<sup>2</sup>

Instituto de Astrofísica de Canarias, Vía Láctea s/n, E-38200 La Laguna, Tenerife, Spain

## ABSTRACT

In a recent letter (Trujillo Bueno et al. 2002b), we showed the remarkable result that the atomic alignment of the levels  $P_{1/2}$  and  $S_{1/2}$  of the  $D_1$  line of Na I is practically destroyed in the presence of magnetic fields sensibly larger than 10 G, irrespectively of the field direction. In this paper, we demonstrate analytically that this property is a consequence of the decoupling of the electronic and nuclear angular momenta, J and I, in the excited state  $P_{3/2}$ , which is achieved when the Zeeman splitting from the local magnetic field becomes much larger than the typical hyperfine separation for that level.

Subject headings: atomic processes — polarization — scattering — Sun: magnetic fields

<sup>&</sup>lt;sup>1</sup>The National Center for Atmospheric Research is sponsored by the National Science Foundation

<sup>&</sup>lt;sup>2</sup>Consejo Superior de Investigaciones Científicas, Spain

#### 1. Introduction

The observation and theoretical modeling of weak polarization signatures in spectral lines are opening a new window on the investigation of the weak magnetism of the solar atmosphere (see, e.g., the recent reviews by Stenflo 2001; Trujillo Bueno 2001; Trujillo Bueno & Manso Sainz 2002). To this aim, it is important to investigate carefully within the framework of the quantum theory of polarization (e.g., Landi Degl'Innocenti 1983) the observable effects of the atomic polarization of the energy levels involved in the line transitions of interest, including their subtle modification by the presence of magnetic fields.

In this respect, in a recent letter (Trujillo Bueno et al. 2002b, hereafter Paper I), we reported on an interesting property of the polarizability of the levels of the  $D_1$  line of Na I: in spite of the fact that those levels can both be aligned,<sup>3</sup> when proper account is taken of the additional quantum numbers introduced by the hyperfine structure (HFS) of Na I, the alignment is drastically reduced for fields larger than 10 G, and practically vanishes for  $B \gtrsim 100$  G, irrespective of the relative directions of the magnetic field and of the incident radiation. Accordingly, any contribution to the linear polarization in the core of  $D_1$  that arises from atomic alignment is suppressed for magnetic fields sensibly larger than 10 G, so the only expected linear-polarization signal for such field strengths must be due to the transverse Zeeman effect (see Fig. 2 of Paper I; the reader should note how the Stokes-Q signature of single-scattering events taking place in the presence of a vertical magnetic field changes from antisymmetric for B < 10 G to symmetric for  $B \gtrsim 50$  G).

In Paper I, we were concerned mainly with a detailed calculation of the polarizability of the Na I levels, and with the consequences it bears for our understanding of the magnetic-field distribution and topology in the solar atmosphere. In the present work, we focus instead on the investigation of the atomic physics that is behind the polarization properties of those lines.

To this end, we follow our approach of Paper I, and apply the quantum theory of line formation in the limit of complete frequency redistribution (CRD) and in the collisionless regime, as developed by Landi Degl'Innocenti (1983, 1984, 1985), to investigate the statistical equilibrium (SE) of an ensemble of Na I atoms illuminated by anisotropic radiation (see also Landolfi & Landi Degl'Innocenti 1985). The hypothesis of CRD corresponds to the requirement that the incident radiation field coming from the underlying photosphere, and illuminating the scattering atoms, be spectrally flat over an interval much larger than the energy separation between atomic levels whose wavefunctions sensibly overlap (leading to the phenomenon of quantum interferences). In the case

<sup>&</sup>lt;sup>3</sup> Atomic alignment is a condition of population imbalances between the Zeeman substates of a level, such that the total populations of substates with different values of |M| are different. One speaks instead of atomic orientation when, for a given value of |M|, the substates labeled by M and -M have different populations. See, e.g., Landi Degl'Innocenti (1984), or the recent review by Trujillo Bueno (2001).

of the  $D_1$  and  $D_2$  lines forming in the solar atmosphere, this is a good assumption only if we neglect the quantum interferences between the upper levels of  $D_1$  and  $D_2$ . More specifically, these are interferences between the levels  $P_{1/2}$  and  $P_{3/2}$  pertaining to the same atomic term. Whereas the role of these so-called *super-interferences* is important for a correct interpretation of line polarization in the wings of  $D_1$  and  $D_2$ , the line-core polarization of those lines, which was the subject of the investigation of Paper I, is expected to be largely unaffected by them.

In § 2, we summarize our qualitative description of the polarization properties of the levels of Na I (see Paper I), and introduce some useful new concepts and terminology. In § 3, we put those concepts on a more quantitative basis, and provide an algebraic proof that the alignment of the levels of  $D_1$  is suppressed when a magnetic regime of complete decoupling of the angular momenta J and I is reached in the excited state  $P_{3/2}$ . Finally, in the conclusive section, we provide further arguments to illuminate this interesting phenomenon.

# 2. Polarizability of the Na I levels: qualitative description

The stable isotope of sodium has a nuclear spin I=3/2, therefore we must take into account the role of HFS in the solution of the SE problem of Na I. HFS was already indicated by Landi Degl'Innocenti (1998) as the only possible mechanism allowing for the existence of atomic alignment in the levels of the D<sub>1</sub> line. In fact, levels with total angular momentum J=1/2 cannot be aligned, whereas both hyperfine levels F=1 and F=2, into which a level J=1/2 splits in the coupling process with a nuclear spin I=3/2, can be aligned.

For this reason, it is convenient to introduce the concept of intrinsic polarizability (IP), for those levels whose values of J allow the presence of atomic alignment, and of extrinsic polarizability (EP), for those levels that can carry atomic alignment only through the "internal" F quantum numbers, because of the presence of HFS. (What distinguishes the roles of J and F as quantum numbers, in this context, is the assumption we made at the beginning, that quantum interferences can exist only between different F levels, but not between different J levels.) In this sense, we can speak of EP only in the cases of J = 0 and J = 1/2. Therefore, both levels of the D<sub>1</sub> line of Na I are EP, whereas the upper level of D<sub>2</sub> is IP, because J = 3/2.

This nomenclature has a direct link with the physics of the interaction processes of the atom with the incident radiation field. We speak of IP of an atomic level when this level has the possibility of absorbing the multipole order K=2 of the polarization tensor of the incident radiation field (Landi Degl'Innocenti 1983; see also Trujillo Bueno 2001), expressed in the irreducible spherical tensor representation,  $J_Q^K$  ( $Q=-K,\ldots,K$ ). In particular, if we assume that the incident radiation field is unpolarized, and has cylindrical symmetry around the local solar vertical through the

scattering centre, only the multipole orders K=0 (intensity) and K=2 (anisotropy) are present in the radiation-field tensor. In this case, it is found that an EP level can only absorb the multipole order K=0, so there is no atomic polarization directly induced by the incident radiation field. Any atomic alignment (K=2, in the irreducible spherical representation of the density matrix) that such level can show—when proper account is taken of its sub-structure associated with HFS—can only come from the transfer of atomic alignment from other atomic levels that are instead IP. In the case of Na I, for instance, if the two levels of  $D_1$  were isolated (i.e., not radiatively connected with other levels in the atom), no atomic alignment could be created, even accounting for the presence of HFS. Because of the presence of the upper level  $P_{3/2}$  of  $D_2$  in the SE problem of Na I, instead, transfer of atomic polarization from such IP level to the lower level of  $D_1$  can occur, via the radiative de-excitation associated with the formation of the  $D_2$  line. Once EP has been created in the level  $S_{1/2}$ , this can be transferred via absorption processes to the upper level of  $D_1$  as well. In our case, the two levels of  $D_1$  manifest their EP because of the alignment induced onto the corresponding HFS levels, with F=1,2 (see Fig. 1 of Paper I; also Fig. 1 introduced below).

On the other hand, the transfer of atomic alignment from an IP level to an EP level can be inhibited under particular conditions. For the three-level model of the Na I atom considered here, and for the prescribed radiation field, we determined that the atomic polarization in the two EP levels vanishes when the IP level  $P_{3/2}$  reaches the regime of the complete Paschen-Back effect, in which the Zeeman splittings of the F levels due to the local magnetic field become much larger than the HFS separations between those levels. In this regime, the HFS coupling of the electronic and nuclear angular momenta, J and I, of the Na I atoms in the excited state  $P_{3/2}$ , is "relaxed" by the presence of the strong magnetic field, through the electronic Zeeman effect.<sup>4</sup> [To understand the meaning of such decoupling process, we must observe that, in the regime of complete Paschen-Back effect, and assuming the direction of B as the quantization axis,  $J_z$  becomes a conserved quantity (rigorously, an element of the complete set of commuting observables of the atomic system), along with  $F_z$ . Because  $I_z = F_z - J_z$  must be conserved as well, both  $M_J$  and  $M_I$  become good quantum numbers, so the eigenvectors of the atomic system take the form  $|JM_J, IM_I\rangle$ .]

The inhibition of the transfer of atomic alignment from an IP level to an EP level for increasing magnetic strengths is clearly illustrated by the results presented in Paper I. In Figure 1, we reproduce similar results. We calculated the atomic alignment of the levels of  $D_1$  and  $D_2$  for magnetic strengths between  $10^{-4}$  G and  $10^3$  G. A vertical field (i.e., aligned along the symmetry axis of the radiation cone from the photosphere illuminating the scattering atom) was chosen, in order to clarify that the obtained trend of the alignment against the magnetic field strength is *not* due to Hanle-effect depolarization. As we see, atomic alignment in the levels of  $D_1$  is drastically

<sup>&</sup>lt;sup>4</sup>The nuclear Zeeman effect is completely negligible in our picture, up to field strengths of the order of 10<sup>5</sup> G.

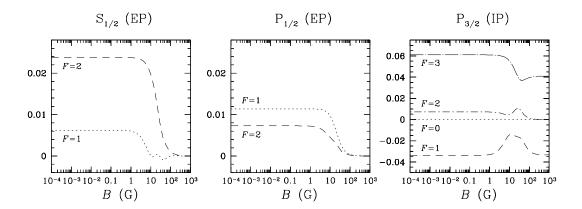


Fig. 1.— Fractional atomic alignment,  $\sigma_0^2(F) = \rho_0^2(F, F)/\rho_0^0(F, F)$ , of the three lowest levels of Na I against the magnetic field strength. A vertical field, and a height of 10" of the scattering atoms above the solar surface, are assumed. The kinetic temperature of the emitting plasma is  $T = 6000 \,\mathrm{K}$ . These results show that the atomic alignment of the levels of  $D_1$  is practically zero when  $B \gtrsim 100 \,\mathrm{G}$ , even for vertical fields.

reduced for fields larger than 10 G, and practically vanishes for fields of the order of 100 G or larger. In Figure 2, we show analogous results for the atomic orientation (K = 1, in the irreducible spherical representation of the density matrix; see Note 3 for a description of atomic orientation), for magnetic strengths between  $10^{-3}$  G and  $10^{4}$  G. Also in this case, the orientation of the levels of the D<sub>1</sub> line practically vanishes for  $B \gtrsim 100$  G. (We note that, for B > 100 G, the level P<sub>3/2</sub> approaches the regime of complete Paschen-Back effect. In fact, for  $B \sim 500$  G, the typical Zeeman splitting is already 10 times larger than the typical HFS separation for that level.)

On the other hand, as suggested by the work of Lehmann (1969) concerning optical-pumping processes in cadmium, a sufficient condition for the vanishing of atomic alignment in the EP level is that the HFS frequency separation of the IP level be negligible with respect to the Einstein A-coefficient of the atomic transition. This condition is very general, as it holds regardless of the magnetic-field strength (in particular, it is valid also for zero magnetic fields). In the case of Na I, the HFS frequency separation of the IP level  $P_{3/2}$  is comparable with the Einstein A-coefficient of the  $D_2$  line.<sup>5</sup> For this reason, transfer of atomic alignment from the IP upper level to the EP lower level is possible when  $B < 100 \,\mathrm{G}$ , since J and I are still significantly coupled in the IP level  $P_{3/2}$  (cf. also Paper I, end of §3).

These results suggest that the inhibition of the transfer of atomic alignment from an IP level

<sup>&</sup>lt;sup>5</sup>Coincidentally, this implies that the regime of complete Paschen-Back effect in the upper level also corresponds to the saturation regime of the Hanle effect for that level.

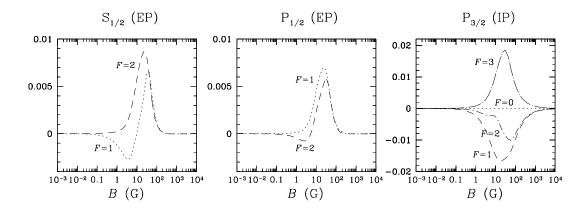


Fig. 2.— Fractional atomic orientation,  $\sigma_0^1(F) = \rho_0^1(F,F)/\rho_0^0(F,F)$ , of the three lowest levels of Na I against the magnetic field strength (notice the different range of magnetic strengths with respect to Fig. 1). The scattering geometry and the plasma conditions are the same as in the calculation of Figure 1. These results show that atomic orientation in the levels of D<sub>1</sub> is negligible for fields  $B \gtrsim 100 \,\mathrm{G}$ .

to an EP level should be regarded as an aspect of the so-called *principle of spectroscopic stability* applied to the IP level: Whenever the hyperfine structure of the IP level becomes negligible, whether because a magnetic field is present which is strong enough to reach the complete Paschen-Back regime for that level, or because the HFS separation of that level is much smaller than its radiative width, the transfer of alignment from the IP level to the EP level is inhibited, so the EP level behaves as if the atomic HFS were not present at all. The reason for this is hidden in the complexity of the SE problem, and it is addressed in the following section.

### 3. Polarizability of the Na I levels: analytical description

We consider an IP level with total electronic angular momentum J. We assume that this level can only interact with EP levels in the atom. Beyond this restriction, the atomic system can be arbitrary, so the following formalism applies also for atoms other than Na I. If a nuclear spin is present, of angular momentum I, the density matrix for the IP level in the irreducible spherical tensor representation is (cf. Landi Degl'Innocenti 1984)

$${}^{JI}\rho_Q^K(F,F') = \sum_{M_F M_F'} (-1)^{F-M_F} \sqrt{2K+1} \begin{pmatrix} F & F' & K \\ M_F & -M_F' & -Q \end{pmatrix} {}^{JI}\rho(FM_F,F'M_F') . \tag{1}$$

We write explicitly

$$^{JI}\rho(FM_F, F'M_F') = \langle (JI)FM_F|\rho|(JI)F'M_F'\rangle , \qquad (2)$$

where

$$|(JI)FM_F\rangle = \sum_{M_JM_I} C(JM_J IM_I; FM_F)|JM_J, IM_I\rangle . \tag{3}$$

In the previous equation,  $C(JM_J IM_I; FM_F)$  are Clebsh-Gordan coefficients, which can be expressed in terms of 3j symbols as

$$C(JM_J IM_I; FM_F) = (-1)^{J-I+M_F} \sqrt{2F+1} \begin{pmatrix} J & I & F \\ M_J & M_I & -M_F \end{pmatrix}.$$
 (4)

Substitution of eq. (3) into eq. (2), using eq. (4), gives

$$\begin{array}{rcl}
^{JI}\rho(FM_{F},F'M'_{F}) & = & (-1)^{M_{F}-M'_{F}}\sqrt{(2F+1)(2F'+1)} \\
\times \sum_{M_{I}M_{I}M'_{I}M'_{I}} \begin{pmatrix} J & I & F \\ M_{J} & M_{I} & -M_{F} \end{pmatrix} \begin{pmatrix} J & I & F' \\ M'_{J} & M'_{I} & -M'_{F} \end{pmatrix} \langle JM_{J}, IM_{I}|\rho|JM'_{J}, IM'_{I} \rangle .
\end{array} (5)$$

We now make the assumption that the electronic spin and the nuclear spin are decoupled (or very weakly coupled) when the atom is in the IP level. As anticipated in the previous section, this can be the case if the HFS separation is much smaller than the natural width of that level, or, in the presence of a magnetic field, if the level is in the regime of complete Paschen-Back effect. In either case, the atomic density matrix for the IP level can be factorized as

$$\langle JM_J, IM_I | \rho | JM'_J, IM'_I \rangle = \rho(JM_J, JM'_J) \rho(IM_I, IM'_I) . \tag{6}$$

We introduce at this point the formalism of the irreducible spherical tensors for both  $\rho(JM_J, JM'_J)$  and  $\rho(IM_I, IM'_I)$ ,

$$\rho(JM_J, JM_J') = \sum_{K_J Q_J} (-1)^{J-M_J} \sqrt{2K_J + 1} \begin{pmatrix} J & J & K_J \\ M_J & -M_J' & -Q_J \end{pmatrix} \rho_{Q_J}^{K_J}(J) , \qquad (7a)$$

$$\rho(IM_I, IM_I') = \sum_{K_I Q_I} (-1)^{I-M_I} \sqrt{2K_I + 1} \begin{pmatrix} I & I & K_I \\ M_I & -M_I' & -Q_I \end{pmatrix} \rho_{Q_I}^{K_I}(I) . \tag{7b}$$

Substitution of eq. (6) into eq. (5), using eqs. (7a) and (7b), gives

$$\sum_{M_{J}M_{I}M_{I}M_{I}M_{I}M_{I}} \sum_{I} \sum_{I} \sum_{I} \sum_{I} \sqrt{(2K_{J} + 1)(2K_{I} + 1)} \rho_{Q_{J}}^{K_{J}}(J) \rho_{Q_{I}}^{K_{I}}(I) \times \sum_{I} \sum_{I} \sum_{I} \sum_{I} \sqrt{(2K_{J} + 1)(2K_{I} + 1)} \rho_{Q_{J}}^{K_{J}}(J) \rho_{Q_{I}}^{K_{I}}(I) \times \sum_{I} \sum_{I} \sum_{I} \sum_{I} \sqrt{(2K_{J} + 1)(2K_{I} + 1)} \rho_{Q_{J}}^{K_{J}}(J) \rho_{Q_{I}}^{K_{I}}(I) \times \sum_{I} \sum_{I} \sum_{I} \sum_{I} \sum_{I} \sqrt{(2K_{J} + 1)(2K_{I} + 1)} \rho_{Q_{J}}^{K_{J}}(J) \rho_{Q_{I}}^{K_{I}}(I) \times \sum_{I} \sum_{I} \sum_{I} \sum_{I} \sum_{I} \sqrt{(2K_{J} + 1)(2K_{I} + 1)} \rho_{Q_{J}}^{K_{J}}(J) \rho_{Q_{I}}^{K_{I}}(I) \times \sum_{I} \sum_{I$$

Finally, this equation must be substituted into eq. (1). We then obtain an expression which involves the contraction over all magnetic quantum numbers of a product of five 3j symbols. This contraction

can be evaluated using, e.g., eq. (14), p. 456, of Varshalovich, Moskalev & Khersonskii (1988), yielding the expression

$$J^{I} \rho_{Q}^{K}(F, F') = (-1)^{K-Q} \sqrt{(2K+1)(2F+1)(2F'+1)} \sum_{K_{J}K_{I}} \sqrt{(2K_{J}+1)(2K_{I}+1)} \begin{Bmatrix} J & I & F' \\ J & I & F' \\ K_{J} & K_{I} & K \end{Bmatrix} \\
\times \sum_{Q_{J}Q_{I}} \begin{pmatrix} K & K_{J} & K_{I} \\ Q & -Q_{J} & -Q_{I} \end{pmatrix} \rho_{Q_{J}}^{K_{J}}(J) \rho_{Q_{I}}^{K_{I}}(I) . \tag{8}$$

As a particular case, if nuclear polarization is absent  $(K_I = Q_I = 0)$ , eq. (8) reduces to

$${}^{JI}\rho_Q^K(F,F') = (-1)^{J+I+F'+K}\rho_0^0(I)\sqrt{\frac{(2F+1)(2F'+1)}{2I+1}} \left\{ \begin{array}{cc} J & J & K \\ F & F' & I \end{array} \right\} \rho_Q^K(J) . \tag{9}$$

In this case, the (electronic) atomic polarization of the J level translates directly (i.e., with the same K and Q) into the atomic polarization of the (F, F') pair.

### 3.1. The effect of very weak J-I coupling on the SE problem

As an application of the former development, we consider a two-level atom  $(J_u, J_l)$  endowed with HFS. Neglecting stimulated emission for simplicity, the SE equations for the two levels read (Landi Degl'Innocenti 1983, 1984, 1985)

$$\frac{d}{dt} J_{u}^{I} \rho_{Q_{u}}^{K_{u}}(F_{u}, F_{u}') = -i \sum_{F_{u}'' F_{u}'''} \sum_{K_{u}' Q_{u}'} \sum_{Q_{u}''} J_{u}^{I} \rho_{Q_{u}'}^{K_{u}'}(F_{u}'', F_{u}''') N(F_{u}F_{u}'K_{u}Q_{u}; F_{u}''F_{u}'''K_{u}'Q_{u}') 
- \sum_{F_{u}'' F_{u}'''} \sum_{K_{u}' Q_{u}'} \sum_{J_{u}^{I}} \rho_{Q_{u}'}^{K_{u}'}(F_{u}'', F_{u}''') R_{E}(F_{u}F_{u}'K_{u}Q_{u}; F_{u}''F_{u}'''K_{u}'Q_{u}') 
+ \sum_{F_{l}F_{l}'} \sum_{K_{l}Q_{l}} \sum_{J_{l}^{I}} \rho_{Q_{l}}^{K_{l}}(F_{l}, F_{l}') T_{A}(F_{u}F_{u}'K_{u}Q_{u}; F_{l}F_{l}'K_{l}Q_{l})$$
(10)

and

$$\frac{d}{dt} J_{l} I \rho_{Q_{l}}^{K_{l}}(F_{l}, F_{l}') = -i \sum_{F_{l}'' F_{l}'''} \sum_{K_{l}' Q_{l}'} \sum_{I'} J_{l} I \rho_{Q_{l}'}^{K_{l}'}(F_{l}'', F_{l}''') N(F_{l} F_{l}' K_{l} Q_{l}; F_{l}'' F_{l}''' K_{l}' Q_{l}') 
- \sum_{F_{l}'' F_{l}'''} \sum_{K_{l}' Q_{l}'} \sum_{I'} J_{l} I \rho_{Q_{l}'}^{K_{l}'}(F_{l}'', F_{l}''') R_{A}(F_{l} F_{l}' K_{l} Q_{l}; F_{l}'' F_{l}''' K_{l}' Q_{l}') 
+ \sum_{F_{u} F_{u}'} \sum_{K_{u} Q_{u}} J_{u} I \rho_{Q_{u}}^{K_{u}}(F_{u}, F_{u}') T_{E}(F_{l} F_{l}' K_{l} Q_{l}; F_{u} F_{u}' K_{u} Q_{u}) .$$
(11)

To understand how atomic polarization is created in an EP level, assuming that the other level is IP, we must consider explicitly the expressions of the transfer rates for absorption and spontaneous emission processes, respectively,

$$T_{A}(F_{u}F'_{u}K_{u}Q_{u};F_{l}F'_{l}K_{l}Q_{l}) = (2J_{l}+1)B_{J_{l}J_{u}}\sqrt{(2F_{u}+1)(2F'_{u}+1)} \times \sum_{K_{r}Q_{r}} \sqrt{3(2K_{u}+1)(2K_{l}+1)(2K_{r}+1)} \begin{pmatrix} K_{u} & K_{l} & K_{r} \\ -Q_{u} & Q_{l} & -Q_{r} \end{pmatrix} J_{Q_{r}}^{K_{r}}(\omega_{ul}) \times (-1)^{F'_{l}-F_{l}+K_{l}+Q_{l}} \sqrt{(2F_{l}+1)(2F'_{l}+1)} \begin{cases} F_{u} & F_{l} & 1 \\ F'_{u} & F'_{l} & 1 \\ K & K, K \end{cases} \begin{cases} J_{u} & J_{l} & 1 \\ F_{l} & F_{u} & I \end{cases}$$

$$(12)$$

and

$$T_{E}(F_{l}F'_{l}K_{l}Q_{l}; F_{u}F'_{u}K_{u}Q_{u}) = \delta_{K_{l}K_{u}}\delta_{Q_{l}Q_{u}}(2J_{u}+1)A_{J_{u}J_{l}}\sqrt{(2F_{l}+1)(2F'_{l}+1)} \times (-1)^{F'_{l}+F'_{u}+K_{l}+1}\sqrt{(2F_{u}+1)(2F'_{u}+1)} \begin{Bmatrix} F_{l} & F'_{l} & K_{l} \\ F'_{u} & F_{u} & 1 \end{Bmatrix} \begin{Bmatrix} J_{u} & J_{l} & 1 \\ F_{l} & F_{u} & I \end{Bmatrix} \begin{pmatrix} J_{u} & J_{l} & 1 \\ F'_{l} & F'_{u} & I \end{pmatrix}. \quad (13)$$

The relaxation rate due to spontaneous emission,  $R_{\rm E}$ , is completely diagonal, so it can only relate each of the elements  $^{JI}\rho_Q^K(F,F')$  to itself. The relaxation rate due to absorption,  $R_{\rm A}$ , is a necessary ingredient of this demonstration. However, the only fact we will rely upon is the presence in that rate of the 6j symbol

$$\left\{ \begin{array}{ccc} J_l & J_l & K_r \\ 1 & 1 & J_u \end{array} \right\}.$$
(14)

The rate N, in both eqs. (10) and (11), describes magnetic and HFS depolarization. The importance of this rate is that it accounts for the conversion mechanism of atomic alignment (K = 2) into atomic orientation (K = 1) discussed by Kemp, Macek & Nehring (1984). This is related to the fact that, in the algebraic expression of the rate (not given here),  $K_u$  and  $K'_u$  (cf. eq. [10]) or  $K_l$  and  $K'_l$  (cf. eq. [11]) can have different parity. If the radiation illuminating the atom is not circularly polarized (which is the case of the present discussion), this conversion mechanism is the only process capable of creating orientation in the atomic system (see, e.g., Landolfi & Landi Degl'Innocenti 1985). On the other hand, this mechanism is only effective when quantum interferences between different F levels are important, which corresponds to a regime of magnetic fields such that level crossing between F levels can occur. Therefore, for magnetic fields such that the upper level approaches the regime of complete Paschen-Back effect ( $E > 100 \, G$ ), the conversion of atomic alignment into atomic orientation is drastically reduced (see Fig. 2). For this reason, the role of the rate N is not of immediate concern for the following arguments.

We first consider the case in which  $J_u$  is the IP level. When this level is in a regime of very weak coupling between J and I (whether because the HFS separation is much smaller than  $A_{J_uJ_l}$ ,

or because a magnetic field is present that is strong enough to establish a regime of complete Paschen-Back effect in that level), the irreducible components of the density matrix for that level,  $J_uI \rho_{Q_u}^{K_u}(F_u, F_u')$ , can be written according to eq. (8). It is then found that the double summation over  $F_u$  and  $F_u'$  in eq. (11) can be performed algebraically. This corresponds to a contracted product of a 9j symbol with three 6j symbols, which is evaluated using, e.g., eq. (36), p. 471, of Varshalovich, Moskalev & Khersonskii (1988). The result is that the overall contribution of the transfer rate  $T_E$  to eq. (11) is proportional to the product (notice that  $K_l = K_u$ )

$$\left\{ \begin{array}{ccc}
 J_l & I & F_l \\
 J_l & I & F_l' \\
 K_{J_u} & K_I & K_l
 \end{array} \right\} \left\{ \begin{array}{ccc}
 J_l & J_l & K_{J_u} \\
 J_u & J_u & 1
 \end{array} \right\}.
 \tag{15}$$

Since  $J_l < 1$  for the EP level, the former product vanishes unless  $K_{J_u} < 2$ . In particular, to create alignment in the EP lower level  $(K_l = 2)$ , either both electronic and nuclear orientations  $(K_{J_u} = 1, K_I = 1, 3)$  or only nuclear alignment  $(K_{J_u} = 0, K_I = 2)$  must be present when the atom is in the excited state  $J_u$ .

To convince ourselves that these conditions cannot be met, let us assume that initially (i.e., before irradiation) atomic polarization is completely absent, in particular  $K_l = 0$ . Since the level  $J_l$  is EP, it is only sensitive (through the relaxation rate  $R_A$ ; cf. the 6j symbol [14]) to the intensity of the incident radiation field, so lower-level polarization  $(K_l > 0)$  cannot be created directly by irradiation. Therefore, when irradiation begins, from eqs. (10) and (12) we see that the prescribed radiation field  $(K_r = 0, 2)$  can only induce atomic alignment in the upper level (besides populating it), because of the selection rule introduced by the 3j symbol in eq. (12). Since the atom was initially unpolarized, and by assumption the electronic and nuclear systems are decoupled in the excited state,  $J_u$ , the atomic alignment of the upper level can only be electronic. In fact, electric-dipole transitions cannot affect the nuclear system, so the nuclear Zeeman sublevels remain naturally populated in all cases of interest, even if strong J-I coupling is present in the EP level. From this argument, we conclude that  $K_{J_u} = 0, 2$ , and  $K_I = 0$ , as a result of the excitation process. As anticipated above, we can dismiss the alignment-to-orientation conversion mechanism as a possible source of upper-level orientation  $(K_{J_u} = 1)$ , because of the assumed regime of weak J-I coupling. Also, upper-level alignment  $(K_{J_u} = 2)$  cannot be transferred in the de-excitation process, because the product (15) vanishes. Therefore, nuclear polarization can never be created in this regime, and eq. (9) applies to the upper level. Under these conditions, the product (15) vanishes identically for  $K_l > 0$ , so lower-level polarization cannot be created. This is in agreement with the results of Paper I, and of Figures 1 and 2 in this paper.

In summary, when the IP upper level is in a regime of very weak J-I coupling, the creation of atomic alignment in the EP lower level ( $K_l = 2$ ) by transfer of atomic alignment from the IP upper level ( $K_{J_u} = 2$ ) is inhibited. In the case of Na I, this implies that the ground level  $S_{1/2}$  cannot be

aligned, and consequently also the upper level  $P_{1/2}$  of  $D_1$  must have zero alignment, as illustrated in Paper I and by Figure 1 in this paper. Lower-level orientation ( $K_l = 1$ ) can in principle be created directly by irradiation, if  $J_l = 1/2$ , although it requires that the incident radiation be circularly polarized ( $K_r = 1$ ; cf. the 6j symbol [14]). In our case, because of the prescribed radiation field, lower-level orientation can only be created by the transfer of atomic orientation from the upper level ( $K_{J_u} = 1$ ), which is not inhibited in principle. On the other hand, the alignment-to-orientation conversion mechanism in the upper level becomes very inefficient for very weak J-I coupling (see Fig. 2), so also upper-level orientation can only be created if the incident radiation field is circularly polarized.

We checked our conclusion that eq. (9) must apply to the IP upper level, in the regime of very weak J-I coupling, against the numerical results of Paper I (cf. also Fig. 1 in this paper). In particular, we verified that the ratio of the quantities  $\sigma_0^2(3)$  and  $\sigma_0^2(1)$  for the upper level  $P_{3/2}$  of Na I (I=3/2) in the strong-field limit ( $B=1000\,\mathrm{G}$ ; see rightmost panels of Fig. 1 in Paper I; also Fig. 1 in this paper) is correctly reproduced by eq. (9). This equation also accounts for the curious vanishing of the quantity  $\sigma_0^2(2)$  in the same limit, which is due to the fact that  $\rho_Q^2(2,2)$  vanishes identically because of the (non-trivial) nullity of the 6j symbol in eq. (9).

Within the same approximation of the two-level atom  $(J_u, J_l)$ , we now assume that the decoupling of J and I is reached first in the lower level, while strong coupling is still present in the upper level. This time we assume that  $J_l$  is the IP level, whereas  $J_u$  is the EP level. Since we assumed that the lower level is in a regime of very weak coupling between J and I, the irreducible components of the density matrix for that level,  $J_l^I \rho_{Q_l}^{K_l}(F_l, F_l')$ , can be written according to eq. (8). It is then found that the double summation over  $F_l$  and  $F_l'$  in eq. (10) can be performed algebraically. This corresponds to a contracted product of two 9j symbols with two 6j symbols that is evaluated using, e.g., eq. (37), p. 471, of Varshalovich, Moskalev & Khersonskii (1988). The result is that the overall contribution of the transfer rate  $T_A$  to eq. (10) is proportional to the sum

$$\sum_{k} (-1)^{k} (2k+1) \begin{Bmatrix} 1 & J_{l} & J_{u} \\ 1 & J_{l} & J_{u} \\ K_{r} & K_{J_{l}} & k \end{Bmatrix} \begin{Bmatrix} I & F_{u} & J_{u} \\ I & F'_{u} & J_{u} \\ K_{I} & K_{u} & k \end{Bmatrix} \begin{Bmatrix} K_{r} & K_{J_{l}} & k \\ K_{I} & K_{u} & K_{l} \end{Bmatrix}.$$
(16)

Since  $J_u < 1$  for the EP level, this sum is limited to k = 0, 1. Again, we assume that the atomic polarization is absent before irradiation. Because the lower level is IP, lower-level alignment can be created when irradiation begins. However, since J and I are decoupled in the lower level, nuclear polarization remains zero  $(K_I = 0)$ , so all the alignment of the lower level must be electronic  $(K_{J_l} = 2)$ . Under these conditions, the sum (16) is restricted to k = 0 only, because the first 9j symbol in the sum (16) vanishes for k = 1 unless  $K_r + K_{J_l}$  is an odd integer. Therefore atomic polarization in the upper level  $(K_u > 0)$  can never be created, because of nullity of the second 9j symbol in the sum (16).

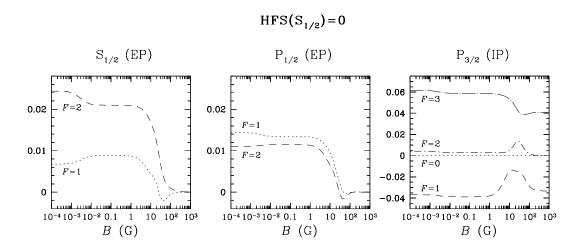


Fig. 3.— The same calculations of Figure 1, but assuming that no HFS is present in the ground level  $S_{1/2}$ . These results show that transfer of atomic alignment from the IP level  $P_{3/2}$  to the EP level  $S_{1/2}$  still occurs, even if J and I are completely decoupled in the EP level, so far that J-I coupling is present in the IP level.

This shows, in particular, that the concept of EP is also valid for an upper level. In this case, the EP upper level is sensitive to the anisotropy of radiation  $(K_r = 2)$  through the transfer rate  $T_A$ , but nonetheless creation of alignment in the upper level through the absorption of that anisotropy is not possible when the IP lower level is in a regime of very weak J-I coupling, because of the selection rules implied by the sum (16). Upper-level orientation  $(K_u = 1)$  is not excluded in principle, if  $J_u = 1/2$ , although it can only be created by transfer of atomic orientation from the lower level  $(K_{J_l} = 1$ ; see eq. [16]). However, when the lower level is in the regime of weak J-I coupling, its orientation can only be due to the presence of circular polarization in the incident radiation field.

#### 4. Conclusions

In this paper we demonstrated analytically that the presence of J-I coupling in the IP level  $P_{3/2}$  of Na I is a necessary condition for the transfer of atomic alignment from that level to the EP ground level  $S_{1/2}$ . We based our demonstration on the quantum theory of line formation, as developed by Landi Degl'Innocenti (1983, 1984, 1985), and assuming unpolarized incident radiation without spectral structure over the frequency intervals encompassing the HFS components of the atomic transitions of interest. Under these conditions, we relied on the argument that nuclear polarization cannot be created in an atom having only one IP level, if J and I are completely decoupled in that level, because the assumed incident radiation cannot induce directly nuclear

transitions in the atom. It follows, from the results of  $\S 3$ , that atomic polarization cannot be created in the EP levels, when J and I are completely decoupled in the IP level.

We can further strengthen this argument by showing that the possibility of nuclear polarization actually resides in the presence of J-I coupling in the IP level, whereas the presence of J-I coupling in the EP level is not relevant. To this purpose, we repeated the calculation of Figure 1 after artificially zeroing the HFS separation in the level  $S_{1/2}$  of Na I. The results of this calculation are shown in Figure 3. Since J and I are completely decoupled in the "modified" level  $S_{1/2}$ , the factorization (6) always applies to this level. On the other hand, any atomic alignment in this modified EP level requires the presence of nuclear polarization (cf. eq. [8]), since the electronic angular momentum of the level is J=1/2. Such nuclear polarization in the EP level  $S_{1/2}$  can only come from the atomic polarization of the IP level  $P_{3/2}$  (which is transferred to the EP level via radiative de-excitation), since it is not possible for the prescribed radiation field to directly create atomic polarization in the EP level. From the results of Figure 3, it is evident that the nuclear polarization in the modified level  $S_{1/2}$  vanishes when the regime of complete Paschen-Back effect is reached in the level  $P_{3/2}$ , and eq. (6) also applies to that level. Comparing the results of Figures 1 and 3, we see that the suppression of J-I coupling in the level  $S_{1/2}$  does not alter substantially the SE of the model atom. On the basis of these arguments, it seems safe to conclude that, even in the real case, nuclear polarization cannot be created in the atom, when the regime of complete Paschen-Back effect is reached in the (only) IP level.

Finally, we must emphasize that the presence of atomic alignment in the upper level of the D<sub>1</sub> line induces a characteristic antisymmetric signature in the core of the Stokes-Q profile resulting from the scattering of the anisotropic radiation illuminating the atom (see Fig. 2 of Paper I). This applies particularly to the optically thin "prominence case" considered in Paper I, where the scattering polarization is solely due to the emission events following atomic excitation by the anisotropic radiation. Currently we are investigating to what extent such antisymmetric signature can be modified through dichroism and radiative transfer effects, because of the presence of atomic alignment in the ground level of Na I (see, e.g., Trujillo Bueno & Landi Degl'Innocenti 1997; for the observable effects of dichroism and ground-level polarization on the He I 10830 Å multiplet, see Trujillo Bueno et al. 2002a).

In this respect, it is interesting to note that spectropolarimetric observations of the Na I D-lines obtained with THÉMIS<sup>6</sup> in quiet regions close to the solar limb show an antisymmetric signature in the fractional linear polarization Q/I of the D<sub>1</sub> line (see Fig. 1 of Trujillo Bueno & Manso Sainz 2001, which was adapted from Trujillo Bueno et al. 2001; see also Bommier & Molodij

<sup>&</sup>lt;sup>6</sup>THÉMIS is a polarization-free solar telescope operated by CNRS-CNR in the Spanish Observatorio del Teide of the Instituto de Astrofísica de Canarias.

2002). There seems to be an indication of a similar antisymmetric signature in the Q/I atlas of Gandorfer (2000), which was obtained with the polarimeter ZIMPOL-II attached to the Gregory Coudé Telescope (GCT) of IRSOL at Locarno (Italy). On the contrary, analogous observations that Stenflo, Gandorfer & Keller (2000) had obtained previously with the polarimeter ZIMPOL-I attached to the McMath-Pierce facility of the National Solar Observatory show almost symmetric profiles with a central positive peak (see their Fig. 3).

As shown in Paper I, for single-scattering events, one should expect a symmetric shape of the Stokes-Q signature in the core of the  $D_1$  line for magnetic fields  $B \gtrsim 50\,\mathrm{G}$  (see Fig. 2 of Paper I; note that such symmetric signature would change its sign if we considered, say, a horizontal canopy-like field instead of the vertical field assumed for the calculation of that figure). Nevertheless, we think that the above mentioned linear-polarization observations of the  $D_1$  line in very quiet regions of the solar disk, with THÉMIS and ZIMPOL, both have the same physical origin, i.e., atomic alignment in the levels of the Na I  $D_1$  line. Now that we understand how the ground level of Na I becomes polarized, and how its polarization is modified by the presence of weak magnetic fields, it will be worthwhile to investigate the sodium polarization problem by means of full radiative transfer simulations, taking also into account the quantum interferences among the two upper levels of the "enigmatic" Na I D-lines.

The authors are grateful to Philip Judge and Arturo López Ariste (both of HAO), and to Rafael Manso Sainz (Università di Firenze, Italy), for reading the manuscript, and for helpful comments and suggestions. They also thank Maurizio Landi Degl'Innocenti (Italian Council for National Research) for helpful discussions about the principle of spectroscopic stability during the early stages of this work. Thanks are also due to Jan Stenflo and co-workers for some useful discussions and clarifications concerning their spectropolarimetric observations. One of the authors (J.T.B.) acknowledges the support of the Spanish Ministerio de Ciencia y Tecnología through project AYA2001-1649.

### REFERENCES

Bommier, V., & Molodij, G. 2002, A&A, 381, 241.

Kemp, J. C., Macek, J. H., & Nehring, F.W. 1984, ApJ, 278, 863

Gandorfer, J. 2000, The Second Solar Spectrum: a high spectral resolution polarimetric survey of

<sup>&</sup>lt;sup>7</sup>These Q/I observations of quiet solar regions were obtained in March 1998 (i.e., two years earlier than the above mentioned THÉMIS observations), when the Sun had not yet reached the maximum of its magnetic activity cycle.

scattering polarization at the solar limb in graphical representation, vdf Hochschulverlag AG an der ETH Zürich

Landi Degl'Innocenti, E. 1983, Sol. Phys., 85, 3

Landi Degl'Innocenti, E. 1984, Sol. Phys., 91, 1

Landi Degl'Innocenti, E. 1985, Sol. Phys., 102, 1

Landi Degl'Innocenti, E. 1998, Nature, 392, 256

Landolfi M., & Landi Degl'Innocenti, E. 1985, Sol. Phys., 98, 53

Lehmann, J. C. 1969, Phys. Rev., 178, 153

Stenflo, J. O. 2001, in ASP Conf. Ser. 236, Advanced Solar Polarimetry: Theory, Observation and Instrumentation, ed. M. Sigwarth (San Francisco: ASP), 97

Stenflo, J. O., Gandorfer, A. & Keller, C. U. 2000, A&A, 355, 781

Trujillo Bueno, J. 2001, in ASP Conf. Ser. 236, Advanced Solar Polarimetry: Theory, Observation and Instrumentation, ed. M. Sigwarth (San Francisco: ASP), 161

Trujillo Bueno, J., & Landi Degl'Innocenti, E. 1997, ApJ, 482, L183

Trujillo Bueno, J., Landi Degl'Innocenti, E., Collados, M., Merenda, L. & Manso Sainz, R. 2002a, Nature, 415, 403

Trujillo Bueno, J., Casini, R., Landolfi, M., & Landi Degl'Innocenti, E. 2002b, ApJ, 566, L53 (Paper I)

Trujillo Bueno, J., Collados, M., Paletou, F., & Molodij, G. 2001, in ASP Conf. Ser. 236, Advanced Solar Polarimetry: Theory, Observation and Instrumentation, ed. M. Sigwarth (San Francisco: ASP), 141

Trujillo Bueno, J., & Manso Sainz, R. 2001, in ASP Conf. Ser. 248, Magnetic Fields across the Hertzsprung-Russell diagram, eds. G. Mathys, S.K. Solanki, & D.T. Wickramasinghe (San Francisco: ASP), 83

Trujillo Bueno, J., & Manso Sainz, R. 2002, Il Nuovo Cimento, in press

Varshalovich, D. A., Moskalev, A. N., & Khersonskii, V. K. 1988, The Quantum Theory of Angular Momentum (Singapore: World Scientific)

This preprint was prepared with the AAS IATEX macros v5.0.