Complexity of some modal logics of density (extended version)

Philippe Balbiani and Olivier Gasquet

Institut de recherche en informatique de Toulouse CNRS-INPT-UT

Abstract. By using a selective filtration argument, we prove that the satisfiability problem of the unimodal logic of density is in **EXPTIME**. By using a tableau-like approach, we prove that the satisfiability problem of the bimodal logic of weak density is in **PSPACE**.

Keywords: Modal logics of density · Satisfiability problem · Complexity

Introduction

For modal logics defined by grammar axioms of the form $\langle a_1 \rangle \dots \langle a_m \rangle p \rightarrow \langle b_1 \rangle \dots \langle b_n \rangle p$ the satisfiability problem is known to be undecidable in general [4] while for some specific grammar logics, the satisfiability problem is known to be decidable in **NEXPTIME** [7] and even in **PSPACE**, for instance the well-known **K**, **KT**, **K4** or **S4**, or also a logic like **K** + $\langle p \leftrightarrow \Diamond \rangle p$ [3].

In this paper, we study the complexity of some modal logics defined by axioms of the form $\langle a \rangle p \to \langle b \rangle \langle c \rangle p$. Firstly, by using a selective filtration argument, we prove that the satisfiability problem of the unimodal logic of density is in **EXPTIME**. Secondly, by using a tableau-like approach, we prove that the satisfiability problem of the bimodal logic of weak density is in **PSPACE**. Let **KDe** be the modal logic $\mathbf{K} + \langle p \to \rangle \langle \rangle p$. In Section 1, we prove that **KDe** is **PSPACE**-hard. In Section 2, we prove that **KDe** is in **EXPTIME**. Then, let **KDe**_{a,b} be the modal logic $\mathbf{K} + \langle a p \to \rangle_a \langle b p$, the rest of the paper is devoted to prove it to be **PSPACE**-complete.

Syntax Let At be the set of all atoms (p, q, ...). The set Fo of all formulas $(\phi, \psi, ...)$ is defined by

$$\phi := p \mid \bot \mid \neg \phi \mid (\phi \land \phi) \mid \Box \phi$$

where p ranges over At. We follow the standard rules for omission of the parentheses. We use the standard abbreviations for the Boolean connectives \top , \lor and \rightarrow . The *degree* of a formula ϕ (in symbols $d(\phi)$) is defined as usual. For all formulas ϕ , $|\phi|$ denotes the number of occurrences of symbols in ϕ . For all formulas ϕ , we write $\Diamond \phi$ as an abbreviation instead of $\neg \Box \neg \phi$. Semantics A frame is a couple (W, R) where W is a nonempty set and R is a binary relation on W. A frame (W, R) is dense if for all $s, t \in W$, if sRt then there exists $u \in W$ such that sRu and uRt. A valuation on a frame (W, R) is a function $V : \mathbf{At} \longrightarrow \wp(W)$. A model is a 3-tuple consisting of the 2 components of a frame and a valuation on that frame. A model based on the frame (W, R) is a model of the form (W, R, V). With respect to a model (W, R, V), for all $s \in W$ and for all formulas ϕ , the satisfiability of ϕ at s in (W, R, V) (in symbols $s \models \phi$) is inductively defined as usual. In particular,

 $-s \models \Box \phi$ if and only if for all $t \in W$, if sRt then $t \models \phi$.

As a result,

 $-s \models \Diamond \phi$ if and only if there exists $t \in W$ such that sRt and $t \models \phi$.

A formula ϕ is true in a model (W, R, V) (in symbols $(W, R, V) \models \phi$) if for all $s \in W$, $s \models \phi$. A formula ϕ is valid in a frame (W, R) (in symbols $(W, R) \models \phi$) if for all models (W, R, V) based on (W, R), $(W, R, V) \models \phi$. A formula ϕ is valid in a class C of frames (in symbols $C \models \phi$) if for all frames (W, R) in C, $(W, R) \models \phi$.

A decision problem Let DP be the following decision problem:

input: a formula ϕ ,

output: determine whether ϕ is valid in the class of all dense frames.

Using the fact that the least filtration of a dense model is dense, one may readily prove that DP is in **coNEXPTIME** [1, Chapter 2]. We will prove in Section 2 that DP is in **EXPTIME**.

Axiomatization In our language, a modal logic is a set of formulas closed under uniform substitution, containing the standard axioms of **CPL**, closed under the standard inference rules of **CPL**, containing the axioms

$$\begin{array}{ll} (\mathbf{A1}) & \Box p \land \Box q \to \Box (p \land q), \\ (\mathbf{A2}) & \Box \top, \end{array}$$

and closed under the inference rule

(**R**1) $\frac{p \to q}{\Box p \to \Box q}$.

Let **KDe** be the least modal logic containing the formula $\Box \Box p \rightarrow \Box p$. As is well-known, **KDe** is equal to the set of all formulas ϕ such that ϕ is valid in the class of all dense frames. This can be proved by using the so-called canonical model construction [1, Chapter 4].

Theories Let **L** be a modal logic. A **L**-theory is a set of formulas containing **L** and closed under modus ponens. A **L**-theory Γ is proper if $\bot \notin \Gamma$. A proper **L**-theory Γ is prime if for all formulas ϕ, ψ , if $\phi \lor \psi \in \Gamma$ then either $\phi \in \Gamma$, or $\psi \in \Gamma$. For all **L**-theories Γ and for all sets Δ of formulas, let $\Gamma + \Delta$ be the **L**-theory $\{\psi \in \mathbf{Fo} : \text{there exists } m \in \mathbb{N} \text{ and there exists } \phi_1, \ldots, \phi_m \in \Delta \text{ such that } \phi_1 \land \ldots \land \phi_m \to \psi \in \Gamma\}$. For all **L**-theories Γ and for all formulas $\varphi, \psi \in \Gamma$ and for all formulas $\psi, \psi \in \Gamma$ and for all formulas $\varphi, \psi \in \Gamma$. Theory $\{\psi \in \mathbf{Fo} : \mathrm{there exists } m \in \mathbb{N} \text{ and there exists } \phi_1, \ldots, \phi_m \in \Delta \text{ such that } \phi_1 \land \ldots \land \phi_m \to \psi \in \Gamma\}$. For all **L**-theories Γ and and for all formulas $\phi, \psi \in \mathbf{Fo} : \Box \phi \in \Gamma$.

Canonical model The canonical frame of \mathbf{L} is the couple $(W_{\mathbf{L}}, R_{\mathbf{L}})$ where $W_{\mathbf{L}}$ is the set of all prime \mathbf{L} -theories and $R_{\mathbf{L}}$ is the binary relation on $W_{\mathbf{L}}$ such that for all $\Gamma, \Delta \in W_{\mathbf{L}}, \Gamma R_{\mathbf{L}} \Delta$ if and only if $\Box \Gamma \subseteq \Delta$. As is well-known, if \mathbf{L} contains \mathbf{KDe} then $(W_{\mathbf{L}}, R_{\mathbf{L}})$ is dense. The canonical valuation of \mathbf{L} is the function $V_{\mathbf{L}}$: $\mathbf{At} \longrightarrow \wp(W_{\mathbf{L}})$ such that for all atoms $p, V_{\mathbf{L}}(p) = \{\Gamma \in W_{\mathbf{L}} : p \in \Gamma\}$. The canonical model of \mathbf{L} is the triple $(W_{\mathbf{L}}, R_{\mathbf{L}}, V_{\mathbf{L}})$. The completeness of \mathbf{KDe} is a direct consequence of (i) the fact that if \mathbf{L} contains \mathbf{KDe} then $(W_{\mathbf{L}}, R_{\mathbf{L}})$ is dense and (ii) the following Truth Lemma [1, Lemma 4.21]:

Lemma 1 (Truth Lemma). Let ϕ be a formula. For all $\Gamma \in W_{\mathbf{L}}$, $\phi \in \Gamma$ if and only if $(W_{\mathbf{L}}, R_{\mathbf{L}}, V_{\mathbf{L}}), \Gamma \models \phi$.

1 DP is PSPACE-hard

For all atoms p, let τ_p : Fo \longrightarrow Fo be the function inductively defined as follows:

 $\begin{aligned} &-\tau_p(q)=q,\\ &-\tau_p(\bot)=\bot,\\ &-\tau_p(\neg\phi)=\neg\tau_p(\phi),\\ &-\tau_p(\phi\lor\psi)=\tau_p(\phi)\lor\tau_p(\psi),\\ &-\tau_p(\Box\phi)=\Box(p\to\tau_p(\phi)). \end{aligned}$

Obviously, for all atoms p and for all $\phi \in \mathbf{Fo}$, $|\tau_p(\phi)| \leq 5.|\phi|$.

Lemma 2. For all atoms p and for all formulas ϕ , if p does not occur in ϕ then the following conditions are equivalent:

1. ϕ is valid in the class of all frames,

2. $\tau_p(\phi)$ is valid in the class of all frames,

3. $\tau_p(\phi)$ is valid in the class of all dense frames.

Proof. Let p be an atom and ϕ be a formula. Suppose p does not occur in ϕ . Obviously, $(2) \Rightarrow (3)$. Consequently, it suffices to prove that $(1) \Rightarrow (2)$ and $(3) \Rightarrow (1)$.

 $(1) \Rightarrow (2)$: Suppose $\tau_p(\phi)$ is not valid in the class of all frames. Hence, there exists a model M = (W, R, V) and there exists $s \in W$ such that $M, s \not\models \tau_p(\phi)$. Let M' = (W', R', V') be the model such that

- -W'=W,
- for all $t, u \in W$, tR'u if and only if tRu and $u \in V(p)$,
- for all atoms q, V'(q) = V(q).

As the reader may easily verify by induction on $\psi \in \mathbf{Fo}$, if p does not occur in ψ then for all $t \in W$, $M, t \models \tau_p(\psi)$ if and only if $M', t \models \psi$. Since p does not occur in ϕ and $M, s \not\models \tau_p(\phi)$, then $M', s \not\models \phi$. Thus, ϕ is not valid in the class of all frames.

 $(\mathbf{3}) \Rightarrow (\mathbf{1})$: Suppose ϕ is not valid in the class of all frames. Consequently, there exists a model M = (W, R, V) and there exists $s \in W$ such that $M, s \not\models \phi$. Without loss of generality, suppose W and R are disjoint. Let M' = (W', R', V') be the dense model such that

- $-W' = W \cup R,$
- for all $t, u \in W$, tR'u if and only if tRu,
- for all $t \in W$ and for all $(u, v) \in R$, tR'(u, v) if and only if t = u
- for all $(t, u) \in R$ and for all $v \in W$, (t, u)R'v if and only if u = v,
- for all $(t, u), (v, w) \in R$, (t, u)R'(v, w) if and only if t = v and u = w,
- for all atoms q, if $q \neq p$ then V'(q) = V(q).
- -V'(p) = W.

As the reader may easily verify by induction on $\psi \in \mathbf{Fo}$, if p does not occur in ψ then for all $t \in W$, $M, t \models \psi$ if and only if $M', t \models \tau_p(\psi)$. Since p does not occur in ϕ and $M, s \not\models \phi$, then $M', s \not\models \tau_p(\phi)$. Thus, $\tau_p(\phi)$ is not valid in the class of all dense frames.

Proposition 1. DP is PSPACE-hard.

Proof. By Lemma 2 and the fact that the validity problem in the class of all frames is **PSPACE**-hard [1, Theorem 6.50].

$\mathbf{2}$ DP is in EXPTIME

From now on, the elements of $W_{\mathbf{KDe}}$ — i.e. the prime \mathbf{KDe} -theories — will be denoted s, t, etc.

Let us consider a formula ϕ . Let Σ_{ϕ} be the set of all subformulas of ϕ . Let n_{ϕ} be the cardinal of Σ_{ϕ} . Obviously, $n_{\phi} \leq |\phi|$. Let $(\psi_1, \ldots, \psi_{n_{\phi}})$ be an enumeration of Σ_{ϕ} such that for all $i, j, k \in (n_{\phi})$,

- $\begin{array}{l} \text{ if } \psi_i = \neg \psi_j \text{ then } i > j, \\ \text{ if } \psi_i = \psi_j \lor \psi_k \text{ then } i > j \text{ and } i > k, \end{array}$
- if $\psi_i = \Box \psi_i$ then i > j.

A ϕ -tip is an n_{ϕ} -tuple $(a_1, \ldots, a_{n_{\phi}})$ of bits such that for all $i, j, k \in (n_{\phi})$,

- if $\psi_i = \bot$ then $a_i = 0$,
- if $\psi_i = \neg \psi_i$ then $a_i = 1 a_i$.
- if $\psi_i = \psi_i \lor \psi_k$ then $a_i = \max\{a_i, a_k\}$.

Obviously, there exists at most $2^{n_{\phi}} \phi$ -tips.

For all $s \in W_{\mathbf{KDe}}$, let $\tau_{\phi}(s)$ be the n_{ϕ} -tuple $(a_1, \ldots, a_{n_{\phi}})$ of bits such that for all $i \in (n_{\phi})$, if $\psi_i \in s$ then $a_i = 1$ else $a_i = 0$.

Lemma 3. For all $s \in W_{\mathbf{KDe}}$, $\tau_{\phi}(s)$ is a ϕ -tip.

Proof. This is an immediate consequence of the definitions.

Let (W^0_{ϕ}, R^0_{ϕ}) be the relational structure where

 $- W^0_{\phi}$ is the set of all ϕ -tips,

 $- R^{0}_{\phi} \text{ is the binary relation on } W^{0}_{\phi} \text{ such that for all } (a_{1}, \ldots, a_{n_{\phi}}), (b_{1}, \ldots, b_{n_{\phi}}) \in W^{0}_{\phi}, (a_{1}, \ldots, a_{n_{\phi}})R^{0}_{\phi}(b_{1}, \ldots, b_{n_{\phi}}) \text{ if and only if for all } i, j \in (n_{\phi}), \text{ if } \psi_{i} = \Box \psi_{j} \text{ and } a_{i} = 1 \text{ then } b_{j} = 1.$

A ϕ -clip is a relational structure (W, R) where

- -W is a set included in W^0_{ϕ} ,
- -R is a binary relation on W included in R^0_{ϕ} ,
- for all $s \in W_{\mathbf{KDe}}, \tau_{\phi}(s) \in W$,
- for all $s, t \in W_{\mathbf{KDe}}$, if $sR_{\mathbf{KDe}}t$ then $\tau_{\phi}(s)R\tau_{\phi}(t)$.

Let C_{ϕ} be the set of all ϕ -clips. Since there exists at most $2^{n_{\phi}} \phi$ -tips, then C_{ϕ} is finite.

Lemma 4. The frame (W^0_{ϕ}, R^0_{ϕ}) is in \mathcal{C}_{ϕ} .

Proof. This is an immediate consequence of the definitions and Lemma 3.

Let \ll_{ϕ} be the partial order on \mathcal{C}_{ϕ} such that for all $(W, R), (W', R') \in \mathcal{C}_{\phi}, (W, R) \ll_{\phi} (W', R')$ if and only if $W \subseteq W'$ and $R \subseteq R'$.

Lemma 5. $(\mathcal{C}_{\phi}, \ll_{\phi})$ is well-founded.

Proof. This is an immediate consequence of the fact that C_{ϕ} is finite.

For all $(W, R) \in \mathcal{C}_{\phi}$, let $\sigma_{\phi}(W, R)$ be the relational structure (W', R') where

- W' is the set of all $(a_1, \ldots, a_{n_{\phi}}) \in W$ such that: for all $i, j \in (n_{\phi})$, if $\psi_i = \Box \psi_j$ and $a_i = 0$ then there exists $(b_1, \ldots, b_{n_{\phi}}) \in W$ such that $(a_1, \ldots, a_{n_{\phi}}) R(b_1, \ldots, b_{n_{\phi}})$ and $b_j = 0$,
- R' is the binary relation on W' s.th. for all $(a_1, \ldots, a_{n_\phi}), (b_1, \ldots, b_{n_\phi}) \in W',$ $(a_1, \ldots, a_{n_\phi})R'(b_1, \ldots, b_{n_\phi})$ if and only if $(a_1, \ldots, a_{n_\phi})R(b_1, \ldots, b_{n_\phi})$ and there exists $(c_1, \ldots, c_{n_\phi}) \in W$ such that $(a_1, \ldots, a_{n_\phi})R(c_1, \ldots, c_{n_\phi})$ and $(c_1, \ldots, c_{n_\phi})R(b_1, \ldots, b_{n_\phi}).$

Lemma 6. For all $(W, R) \in C_{\phi}$, $\sigma_{\phi}(W, R) \in C_{\phi}$. Moreover, $\sigma_{\phi}(W, R) \ll_{\phi} (W, R)$.

Proof. This is an immediate consequence of the definitions.

Lemma 7. For all $(W, R) \in C_{\phi}$, there exists $k \in \mathbb{N}$ such that $\sigma_{\phi}^{k+1}(W, R) = \sigma_{\phi}^{k}(W, R)$.

Proof. By Lemmas 5 and 6.

Let k_{ϕ} be the least $k \in \mathbb{N}$ s.th. $\sigma_{\phi}^{k+1}(W_{\phi}^0, R_{\phi}^0) = \sigma_{\phi}^k(W_{\phi}^0, R_{\phi}^0)$. Let $(W_{\phi}^{k_{\phi}}, R_{\phi}^{k_{\phi}})$ be $\sigma_{\phi}^{k_{\phi}}(W_{\phi}^0, R_{\phi}^0)$.

Lemma 8. $(W_{\phi}^{k_{\phi}}, R_{\phi}^{k_{\phi}}) \models \mathbf{KDe}.$

Proof. As is well-known, a frame validates **KDe** if and only if it is dense. Hence, it suffices to demonstrate that $(W_{\phi}^{k_{\phi}}, R_{\phi}^{k_{\phi}})$ is dense. For the sake of the contradiction, suppose $(W_{\phi}^{k_{\phi}}, R_{\phi}^{k_{\phi}})$ is not dense. Thus, there exists $(a_1, \ldots, a_{n_{\phi}}), (b_1, \ldots, b_{n_{\phi}}) \in W_{\phi}^{k_{\phi}}$ such that that $(a_1, \ldots, a_{n_{\phi}})R_{\phi}^{k_{\phi}}(b_1, \ldots, b_{n_{\phi}})$ and for all $(c_1, \ldots, c_{n_{\phi}}) \in W_{\phi}^{k_{\phi}}$, either not $(a_1, \ldots, a_{n_{\phi}})R_{\phi}^{k_{\phi}}(c_1, \ldots, c_{n_{\phi}})$, or not $(c_1, \ldots, c_{n_{\phi}})R_{\phi}^{k_{\phi}}(b_1, \ldots, b_{n_{\phi}})$. This contradicts the fact that $\sigma_{\phi}^{k_{\phi}+1}(W_{\phi}^0, R_{\phi}^0) = \sigma_{\phi}^{k_{\phi}}(W_{\phi}^0, R_{\phi}^0)$.

Let $V_{\phi}^{k_{\phi}}$ be a valuation on $(W_{\phi}^{k_{\phi}}, R_{\phi}^{k_{\phi}})$ such that for all atoms p and for all $i \in (n_{\phi})$, if $B_i = p$ then $V_{\phi}^{k_{\phi}}(p) = \{(a_1, \ldots, a_{n_{\phi}}) \in W_{\phi}^{k_{\phi}} : a_i = 1\}.$

Lemma 9. For all $i \in (n_{\phi})$ and for all $(a_1, \ldots, a_{n_{\phi}}) \in W_{\phi}^{k_{\phi}}$:

$$(W_{\phi}^{k_{\phi}}, R_{\phi}^{k_{\phi}}, V_{\phi}^{k_{\phi}}), (a_1, \dots, a_{n_{\phi}}) \models \psi_i \text{ if and only if } a_i = 1$$

Proof. By induction on *i*. Let $(a_1, ..., a_{n_\phi}) \in W_{\phi}^{k_\phi}$. We only show the case where $\psi_i = \Box \psi_j$ for some $j \in (n_\phi)$ such that i > j. Suppose $(W_{\phi}^{k_\phi}, R_{\phi}^{k_\phi}, V_{\phi}^{k_\phi}), (a_1, ..., a_{n_\phi}) \models \psi_i$ and $a_i = 1$ are not equivalent. Hence, either $(W_{\phi}^{k_\phi}, R_{\phi}^{k_\phi}, V_{\phi}^{k_\phi}), (a_1, ..., a_{n_\phi}) \models \psi_i$ and $a_i \neq 1$, or $(W_{\phi}^{k_\phi}, R_{\phi}^{k_\phi}, V_{\phi}^{k_\phi}), (a_1, ..., a_{n_\phi}) \not\models \psi_i$ and $a_i \neq 1$. In the former case, $a_i = 0$. Since $\sigma_{\phi}^{k+1}(W_{\phi}^0, R_{\phi}^0) = \sigma_{\phi}^k(W_{\phi}^0, R_{\phi}^0), (W_{\phi}^{k_\phi}, R_{\phi}^{k_\phi})$ is $\sigma_{\phi}^{k_\phi}(W_{\phi}^0, R_{\phi}^0)$ and $\psi_i = \Box \psi_j$, then there exists $(b_1, ..., b_{n_\phi}) \in W_{\phi}^{k_\phi}$ such that $(a_1, ..., a_{n_\phi})R_{\phi}^{k_\phi}(b_1, ..., b_{n_\phi})$, $(b_1, ..., b_{n_\phi}) \not\models \psi_i$: a contradiction. In the latter case, there exists $(b_1, ..., b_{n_\phi}) \in W_{\phi}^{k_\phi}$ such that $(W_{\phi}^{k_\phi}, R_{\phi}^{k_\phi}, V_{\phi}^{k_\phi}), (b_1, ..., b_{n_\phi}) \not\models \psi_i$. Since $\sigma_{\phi}^{k+1}(W_{\phi}^0, R_{\phi}^0) = \sigma_{\phi}^k(W_{\phi}^0, R_{\phi}^0), (W_{\phi}^{k_\phi}, R_{\phi}^k), R_{\phi}^k), (b_1, ..., b_{n_\phi}) \not\models \psi_j$. Since $(a_1, ..., a_{n_\phi})R_{\phi}^{k_\phi}(b_1, ..., b_{n_\phi})$, and $(W_{\phi}^{k_\phi}, R_{\phi}^{k_\phi}, V_{\phi}^{k_\phi}), (b_1, ..., b_{n_\phi}) \not\models \psi_j$. Since $\sigma_{\phi}^{k+1}(W_{\phi}^0, R_{\phi}^0) = \sigma_{\phi}^k(W_{\phi}^0, R_{\phi}^0), (W_{\phi}^{k_\phi}, R_{\phi}^k), R_{\phi}^k), (b_1, ..., b_{n_\phi}) \not\models \psi_j$. Since $\sigma_{\phi}^{k+1}(W_{\phi}^0, R_{\phi}^0) = \sigma_{\phi}^k(W_{\phi}^0, R_{\phi}^0), (W_{\phi}^{k_\phi}, R_{\phi}^{k_\phi})$ is $\sigma_{\phi}^{k_\phi}(W_{\phi}^0, R_{\phi}^0), a_i = 1$ and $\psi_i = \Box \psi_j$, then $b_j = 1$. Since i > j, then by induction hypothesis, $(W_{\phi}^{k_\phi}, R_{\phi}^{k_\phi}, R_{\phi}^{k_\phi}), (b_1, ..., b_{n_\phi}) \models \psi_j$. We only show the case where w_j is contradiction.

Lemma 10. $\phi \in \mathbf{KDe}$ if and only if for all $(a_1, \ldots, a_{n_{\phi}}) \in W_{\phi}^{k_{\phi}}, a_{n_{\phi}} = 1$.

Proof. Suppose $\phi \notin \mathbf{KDe}$. Hence, by Lindenbaum's Lemma, there exists a prime **KDe**-theory s such that $\phi \notin s$ [1, Lemma 4.17]. By construction of $(W_{\phi}^{k_{\phi}}, R_{\phi}^{k_{\phi}})$, there exists $(a_1, \ldots, a_{n_{\phi}}) \in W_{\phi}^{k_{\phi}}$ such that $\tau_{\phi}(s) = (a_1, \ldots, a_{n_{\phi}})$. Since $\phi \notin s$, then $a_{n_{\phi}} = 0$.

Proposition 2. KDe is in EXPTIME.

Proof. By Lemma 10, it suffices to demonstrate that given a formula ϕ , $(W_{\phi}^{k_{\phi}}, R_{\phi}^{k_{\phi}})$ can be deterministically computed in exponential time. As the reader meay easily see, this is a consequence of the fact that $\operatorname{Card}(W_{\phi}^{0}) \leq 2^{|\phi|}$ and for all $(W, R) \in \mathcal{C}_{\phi}, \sigma_{\phi}(W, R)$ can be deterministically computed in polynomial time with respect to the size of (W, R).

3 A weakly dense logic

Let $\mathbf{KDe}_{\mathbf{a},\mathbf{b}}$ be the modal logic $\mathbf{K}_a \oplus \mathbf{K}_b + \Box_a \Box_b p \to \Box_a p$. Obviously, $\mathbf{KDe}_{\mathbf{a},\mathbf{b}}$ is a conservative extension of ordinary modal logic \mathbf{K} . Hence, $\mathbf{KDe}_{\mathbf{a},\mathbf{b}}$ is **PSPACE**-hard. In Section 6, we prove that $\mathbf{KDe}_{\mathbf{a},\mathbf{b}}$ is in **PSPACE**.

Syntax Let At be the set of all atoms (p, q, ...). The set Fo of all formulas $(\phi, \psi, ...)$ is now defined by

$$\phi := p \mid \bot \mid \neg \phi \mid (\phi \land \phi) \mid \Box_a \phi \mid \Box_b \phi$$

where p ranges over **At**. As before, we follow the standard rules for omission of the parentheses, we use the standard abbreviations for the Boolean connectives \top , \lor and \rightarrow and for all formulas ϕ , $d(\phi)$ denotes the degree of ϕ and $|\phi|$ denotes the number of occurrences of symbols in ϕ . For all formulas ϕ , we write $\Diamond_a \phi$ as an abbreviation instead of $\neg \Box_a \neg \phi$ and we write $\Diamond_b \phi$ as an abbreviation instead of $\neg \Box_b \neg \phi$.

Semantics A frame is now a 3-tuple (W, R_a, R_b) where W is a nonempty set and R_a and R_b are binary relations on W. A frame (W, R_a, R_b) is weakly dense if for all $s, t \in W$, if sR_at then there exists $u \in W$ such that sR_au and uR_bt . A valuation on a frame (W, R_a, R_b) is a function $V : \mathbf{At} \longrightarrow \wp(W)$. A model is a 4-tuple consisting of the 3 components of a frame and a valuation on that frame. A model based on the frame (W, R_a, R_b) is a model of the form (W, R_a, R_b, V) . With respect to a model (W, R_a, R_b, V) , for all $s \in W$ and for all formulas ϕ , the satisfiability of ϕ at s in (W, R_a, R_b, V) (in symbols $s \models \phi$) is inductively defined as usual. In particular,

 $-s \models \Box_a \phi$ if and only if for all $t \in W$, if $sR_a t$ then $t \models \phi$,

 $-s \models \Box_b \phi$ if and only if for all $t \in W$, if $sR_b t$ then $t \models \phi$.

As a result,

- $-s \models \Diamond_a \phi$ if and only if there exists $t \in W$ such that $sR_a t$ and $t \models \phi$,
- $-s \models \Diamond_b \phi$ if and only if there exists $t \in W$ such that $sR_b t$ and $t \models \phi$.

A formula ϕ is true in a model (W, R_a, R_b, V) (in symbols $(W, R_a, R_b, V) \models \phi$) if for all $s \in W$, $s \models \phi$. A formula ϕ is valid in a frame (W, R_a, R_b) (in symbols $(W, R_a, R_b) \models \phi$) if for all models (W, R_a, R_b, V) based on (W, R_a, R_b) , $(W, R_a, R_b, V) \models \phi$. A formula ϕ is valid in a class C of frames (in symbols $C \models \phi$) if for all frames (W, R_a, R_b) in C, $(W, R_a, R_b) \models \phi$.

A decision problem Let $DP_{a,b}$ be the following decision problem:

input: a formula ϕ ,

output: determine whether ϕ is valid in the class of all weakly dense frames.

Using the fact that the least filtration of a weakly dense model is weakly dense, one may readily prove that $DP_{a,b}$ is in **CONEXPTIME**. We will prove in Section 6 that $DP_{a,b}$ is in **PSPACE**.

Axiomatization In our language, a modal logic is a set of formulas closed under uniform substitution, containing the standard axioms of **CPL**, closed under the standard inference rules of **CPL**, containing the axioms

$$\begin{array}{ll} (\mathbf{A}\mathbf{1}_{a}) & \Box_{a}p \wedge \Box_{a}q \rightarrow \Box_{a}(p \wedge q), \\ (\mathbf{A}\mathbf{2}_{a}) & \Box_{a}\top, \\ (\mathbf{A}\mathbf{1}_{b}) & \Box_{b}p \wedge \Box_{b}q \rightarrow \Box_{b}(p \wedge q), \\ (\mathbf{A}\mathbf{2}_{b}) & \Box_{b}\top, \end{array}$$

and closed under the inference rules

$$\begin{array}{l} (\mathbf{R}\mathbf{1}_a) \quad \frac{p \to q}{\Box_a p \to \Box_a q}, \\ (\mathbf{R}\mathbf{1}_b) \quad \frac{p \to q}{\Box_b p \to \Box_b q}. \end{array}$$

Let $\mathbf{KDe}_{\mathbf{a},\mathbf{b}}$ be the least modal logic containing the formula $\Box_a \Box_b p \to \Box_a p$. As is well-known, $\mathbf{KDe}_{\mathbf{a},\mathbf{b}}$ is equal to the set of all formulas ϕ such that ϕ is valid in the class of all weakly dense frames. This can be proved by using the so-called canonical model construction.

4 Windows

Let w be a finite set of formulas. We define $d(w) = \max\{d(\phi) : \phi \in w\}$ and $|w| = \Sigma\{|\phi| : \phi \in w\}$. Moreover, let CSF(w) be the least set u of formulas such that for all formulas ϕ, ψ ,

 $\begin{array}{l} - \ w \subseteq u, \\ - \ \mathrm{if} \ \phi \wedge \psi \in u \ \mathrm{then} \ \phi \in u \ \mathrm{and} \ \psi \in u, \\ - \ \mathrm{if} \ \neg (\phi \wedge \psi) \in u \ \mathrm{then} \ \neg \phi \in u \ \mathrm{and} \ \neg \psi \in u, \\ - \ \mathrm{if} \ \neg \phi \in u \ \mathrm{then} \ \phi \in u. \end{array}$

In other respect, SF(w) is the least set u of formulas s. th. for all formulas ϕ, ψ ,

- $w \subseteq u,$
- if $\phi \land \psi \in u$ then $\phi \in u$ and $\psi \in u$,
- if $\neg(\phi \land \psi) \in u$ then $\neg \phi \in u$ and $\neg \psi \in u$,
- if $\neg \phi \in u$ then $\phi \in u$,
- if $\Box_a \phi \in u$ then $\phi \in u$,
- if $\neg \Box_a \phi \in u$ then $\neg \phi \in u$,
- if $\Box_b \phi \in u$ then $\phi \in u$,
- if $\neg \Box_b \phi \in u$ then $\neg \phi \in u$.

Finally, let $\Box_a(w) = \{\phi \colon \Box_a \phi \in w\}$ and $\Box_b(w) = \{\phi \colon \Box_b \phi \in w\}$. Notice that $d(\Box_a(w)) \leq d(w) - 1$ and $d(\Box_b(w)) \leq d(w) - 1$.

For all finite sets u of formulas, let CCS(u) be the set of all finite sets w of formulas such that $u \subseteq w \subseteq CSF(u)$ and for all formulas ϕ, ψ ,

- if $\phi \land \psi \in w$ then $\phi \in w$ and $\psi \in w$,
- $\text{ if } \neg(\phi \land \psi) \in w \text{ then } \neg \phi \in w \text{ or } \neg \psi \in w,$

 $\begin{array}{l} - \text{ if } \neg \neg \phi \in w \text{ then } \phi \in w, \\ - \bot \not \in w, \\ - \text{ if } \neg \phi \in w \text{ then } \phi \not \in w. \end{array}$

For all finite sets u of formulas, the elements of CCS(u) are in fact simply unsigned saturated open branches for tableaux of classical propositional logic (see [8]). As a result, for all finite sets u of formulas, an element of CCS(u) is called a *consistent classical saturation (CCS) of* u. As the reader may easily verify, for all finite sets u, w of formulas, if $w \in CCS(u)$ then d(u) = d(w) and $CCS(w) = \{w\}$. Moreover, there exists an integer c_0 such that for all finite sets u, w of formulas, if $w \in CCS(u)$ then $|w| \leq c_0.|u|$.

Proposition 3 (Properties of CCSs). For all finite sets u, v, w, w_1, w_2 of formulas,

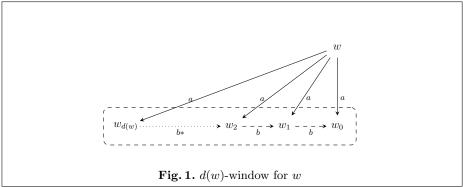
- 1. if $w \in CCS(u \cup w_1)$ and $w_1 \in CCS(v)$ then $w \in CCS(u \cup v)$,
- 2. if $w \in CCS(u \cup v)$ then it exists $v_1 \in CCS(u)$ and $v_2 \in CCS(v)$ s.th. $v_1 \cup v_2 = w$,
- 3. if $w \in CCS(u \cup w_1)$ and w_1 is a CCS then it exists $v_2 \in CCS(u)$ s.th. $w_1 \cup v_2 = w$,
- 4. if $w \in CCS(u \cup w_1)$ and $w_1 \in CCS(v)$ then $d(w \setminus w_1) \leq d(u)$,
- 5. if u is true at a world $x \in W$ of a $\mathbf{KDe}_{\mathbf{a},\mathbf{b}}$ -model $M = (W, R_a, R_b, V)$, then the set $SF(u) \cap \{\phi \colon M, x \models \phi\}$ is in CCS(u).

Proof. Item (1) is an immediate consequence of the properties of classical open branches of tableaux. As for Item (2), take $v_1 = w \cap CSF(u)$ and $v_2 = w \cap CSF(v)$. Item (3) follows from Item (2). Concerning Item (4), if $w \in CCS(u \cup w_1)$ then by Item (3), there exists $w_2 \colon w_2 \in CCS(u)$ and $w_1 \cup w_2 = w$. Therefore, $w \setminus w_1 \subseteq w_2$ and $d(w \setminus w_1) \leq d(w_2) = d(u)$. Finally, about Item (5), the reader may easily verify it by applying the definition clauses of \models .

Let u be a finite set of formulas and w be a CCS of u. Let $k \ge d(w)$. A k-window for w (Fig. 1) is a sequence $(w_i)_{0 \le i \le k}$ of sets of formulas (called *dense-successors* of w) such that

- 1. $w_k \in \operatorname{CCS}(\Box_a^{-}(w)),$
- 2. for all $0 \le i < k$, $w_i \in \text{CCS}(\Box_a^-(w) \cup \Box_b^-(w_{i+1}))$. (Notice that for all $0 \le i \le k$, $|w_i| \le c_0 . |\Box_a^-(w) \cup \Box_b^-(w_{i+1})| \le c_0 . |w|$)

An ∞ -window for w is an infinite sequence $(w_i)_{0 \leq i}$ of sets of formulas such that for all $i \geq 0$, $w_i \in \operatorname{CCS}(\Box_a^-(w) \cup \Box_b^-(w_{i+1}))$.



Let $T_0 = (w_i)_{0 \le i \le k}$ and $T_1 = (\tilde{w}_i)_{1 \le i \le k+1}$ be two k-windows for $w: T_1$ continues T_0 for w if for all $i \in \{1, \ldots, k\}, \tilde{w}_i \in \mathsf{CCS}(\Box_{\tilde{b}}(\tilde{w}_{i+1}) \cup w_i)$ (Fig. 2).

Lemma 11 (Property of continuations). Let u be a finite set of formulas and w be a CCS of u. Let $k \ge d(w)$. Let $T_0 = (w_i)_{0 \le i \le k}$ be a k-windows for w. If it exists $T_1 = (\tilde{w}_i)_{1 \le i \le k+1}$ which continues T_0 for w then $(w_0, \tilde{w}_1, \tilde{w}_2, \cdots, \tilde{w}_{k+1})$ is a (k + 1)-window for w.

Proof. First we prove that for $1 \leq i \leq k$: $d(\tilde{w}_i \setminus w_i) \leq d(w) - k + i - 1$ by descending induction on $i \in \{1, \ldots, k\}$. Take $i \in \{1, \ldots, k\}$. Then, either i = k, or i < k. In the former case, $\tilde{w}_k \in \operatorname{CCS}(\Box_b^-(\tilde{w}_{k+1}) \cup w_k)$. Since $w_k \in \operatorname{CCS}(\Box_a^-(w))$ and $\tilde{w}_{k+1} \in \operatorname{CCS}(\Box_a^-(w))$, then $d(w_k) \leq d(w) - 1$ and $d(\Box_b^-(\tilde{w}_{k+1})) \leq d(w) - 2$. Consequently, $d(\tilde{w}_k \setminus w_k) \leq d(w) - 1$. In the latter case, $\tilde{w}_i \in \operatorname{CCS}(\Box_b^-(\tilde{w}_{i+1}) \cup w_i)$; and since $\tilde{w}_{i+1} = \tilde{w}_{i+1} \cup w_{i+1} = (\tilde{w}_{i+1} \setminus w_{i+1}) \cup w_{i+1}$, and $\Box_b^-(A \cup B) = \Box_b^-(A) \cup \Box_b^-(B)$, we have $\tilde{w}_i \in \operatorname{CCS}(\Box_b^-(\tilde{w}_{i+1} \setminus w_{i+1}) \cup \Box_b^-(w_{i+1}) \cup w_i)$; but $\Box_b^-(w_{i+1}) \subseteq w_i$, hence $\tilde{w}_i \in \operatorname{CCS}(\Box_b^-(\tilde{w}_{i+1} \setminus w_{i+1}) \cup w_i)$. Now, by Prop. 3.3: $\exists u : u \in \operatorname{CCS}(\Box_b^-(\tilde{w}_{i+1} \setminus w_{i+1}) \cup w_i) \land w_i = u_i \cup u$. Thus $\tilde{w}_i \setminus w_i \subseteq u$, and $d(\tilde{w}_i \setminus w_i) \leq d(u) = d(\Box_b^-(\tilde{w}_{i+1} \setminus w_{i+1}) \cup w_i) \land w_i \in w_i + 1$.

Now we check that $(w_0, \tilde{w}_1, \tilde{w}_2, \dots, \tilde{w}_{k+1})$ is a k+1-window for w by examining the definition of continuations. Firstly, $\tilde{w}_{k+1} \in \operatorname{CCS}(\Box_a^-(w))$. Secondly, since $\tilde{w}_k \in \operatorname{CCS}(\Box_b^-(\tilde{w}_{k+1}) \cup w_k)$ and $w_k \in \operatorname{CCS}(\Box_a^-(w))$, then $\tilde{w}_k \in \operatorname{CCS}(\Box_b^-(\tilde{w}_{k+1}) \cup \Box_a^-(w))$. Thirdly, take $i \in \{1, \dots, k-1\}$. Then, $\tilde{w}_i \in \operatorname{CCS}(\Box_b^-(\tilde{w}_{i+1}) \cup w_i)$ and $w_i \in \operatorname{CCS}(\Box_a^-(w) \cup \Box_b^-(w_{i+1}))$. Hence by Prop. 3.1, $\tilde{w}_i \in \operatorname{CCS}(\Box_b^-(\tilde{w}_{i+1}) \cup \Box_a^-(w) \cup \Box_b^-(w_{i+1}))$. Since T_1 is a continuation of $T_0, w_{i+1} \subseteq \tilde{w}_{i+1}$. Then $\Box_b^-(w_{i+1}) \subseteq \Box_b^-(\tilde{w}_{i+1})$, and $\tilde{w}_i \in \operatorname{CCS}(\Box_b^-(\tilde{w}_{i+1}) \cup \Box_a^-(w))$. Fourthly, it remains to prove that $w_0 \in \operatorname{CCS}(\Box_b^-(\tilde{w}_1) \cup \Box_a^-(w))$. By the fact above, $d(\tilde{w}_1 \setminus w_1) \leq d(w) - k \leq 0$, hence if $\Box_b \phi \in \tilde{w}_1$ then $\Box_b \phi \in w_1$ and thus $\Box_b^-(\tilde{w}_1) = \Box_b^-(w_1)$. Since $w_0 \in \operatorname{CCS}(\Box_b^-(\tilde{w}_1) \cup \Box_a^-(w))$, then $w_0 \in \operatorname{CCS}(\Box_b^-(\tilde{w}_1) \cup \Box_a^-(w))$.

Lemma 12 (Loop and existence of infinite window). Let u be a finite set of formulas and w be a CCS of u. Let $(T_i)_{0 \le i \le 2^{c_0 \cdot (d(w)+1) \cdot |w|}}$ be a sequence of d(w)-windows for w such that for all $i < 2^{c_0 \cdot (d(w)+1) \cdot |w|}$, T_{i+1} is a continuation of T_i for w. Then there exists a ∞ -window for w.

Proof. All CCS used in d(w)-windows for w have their size bounded by $c_0.|w|$, then there are at most $2^{c_0.(d(w)+1).|w|}$ distinct d(w)-windows for w. Hence, there exists integers h, δ such that $\delta \neq 0$ and $h + \delta \leq 2^{c_0.(d(w)+1).|w|}$ and $T_h = T_{h+\delta}$. Let $(\tilde{T}_i)_{0\leq i}$ be the infinite sequence such that for all $i \leq h$, $\tilde{T}_i = T_i$ and for all i > h, $\tilde{T}_i = T_{h+((i-h) \mod \delta)}$. By construction, for all $i \geq 0$, \tilde{T}_{i+1} is a continuation of \tilde{T}_i for w. For all $i \geq 0$, suppose that $\tilde{T}_i = (w_0^i, \cdots, w_{d(w)}^i)$. For all $i \geq 0$, let $\tilde{w}_i = w_0^i$. As the reader may easily verify, $(\tilde{w}_i)_{i>0}$ is an infinite window for w.

5 The algorithm

Because of Prop. 3.5, testing the $\mathbf{KDe}_{\mathbf{a},\mathbf{b}}$ -satisfiability of a set u of formulas amouts to testing that of a CCS, since u is $\mathbf{KDe}_{\mathbf{a},\mathbf{b}}$ -satisfiable if and only if there

exists a $\mathbf{KDe}_{\mathbf{a},\mathbf{b}}$ -satisfiable $w \in CCS(u)$. Hence, given an initial set of formulas u to be tested, the initial call is $Sat(ChooseCCS(\{u\}))$.

In what follows we use built-in functions and and all. The former function lazily implements a logical "and". The latter function lazily tests if all members of its list argument are true.

Function 1 Test for $\mathbf{KDe}_{\mathbf{a},\mathbf{b}}$ -satisfiability of a set w: w must be classically consistent and recursively each \diamond -formula must be satisfied as well as all the dense-successors of w.

```
 \begin{array}{c|c} \textbf{function Sat}(w): \\ & \text{return} \\ & w \neq \{\bot\} \\ & \text{and all}\{\texttt{Sat}(\texttt{ChooseCCS}(\{\neg\phi\} \cup \Box_{\bar{b}}(w)): \neg \Box_{\bar{b}}\phi \in w\} \\ & \text{and all}\{\texttt{SatW}(\texttt{ChooseW}(w, \neg\phi), w, 2^{c_0.(d(w)+1).|w|}): \neg \Box_a \phi \in w\} \end{array}
```

Function 2 Returns $\{\bot\}$ if x is not classically consistent, otherwise returns one classically saturated open branch non-deterministically choosen

```
\begin{array}{c|c} \textbf{function CHOOSECCS}(x) \\ \textbf{if } CCS(x) \neq \emptyset \textbf{ then} \\ | \text{ return one } w \in CCS(x) \\ \textbf{else} \\ | \text{ return } \{\bot\} \end{array}
```

Function 3 Non-deterministically chooses a d(w)-window for w if possible, see fig. 1

```
function CHOOSEW(w, \neg \phi)

if there exists a d(w)-window (w_0, \cdots, w_{d(w)}) for w such that \neg \phi \in w_0 then

| return (w_0, \cdots, w_{d(w)})

else


| return (\{\bot\}, \cdots, \{\bot\})
```

Function 4 Tests the satisfiability of each dense-successor of a window for w and recursively for those of its continuation until a repetition happens or a contradiction is detected

```
 \begin{array}{c|c} \mathbf{function} \; \mathtt{SatW}(((w_0,\cdots,w_{d(w)}),w,N): \\ \mathbf{if} \; N=0 \; \mathbf{then} \\ | \; \; \mathrm{return} \; \mathsf{True} \\ \mathbf{else} \\ | \; \; \mathrm{return} \\ \; \; \mathtt{Sat}(w_0) \\ \; \; \mathtt{and} \; \mathtt{SatW}(\mathtt{NextW}((w_0,\cdots,w_{d(w)}),w),w,N-1) \\ \end{array}
```

Function 5 Non-deterministically chooses a continuation of a window for w if possible, see fig. 2

 $\begin{array}{c|c} \textbf{function NextW}(T_0 = (w_0, \cdots, w_{d(w)}), w) \\ \textbf{if there exists a continuation } T_1 \text{ of } T_0 \text{ for } w \textbf{ then} \\ | return T_1 \\ \textbf{else} \\ | return (\{\bot\}, \cdots, \{\bot\}) \end{array}$



6 Analysis of the algorithm

Given a **KDe**_{**a**,**b**}-model M = (W, Ra, Rb, v) and a set s of formulas, we will write $M, x \models s$ for $\forall \phi \in s \colon M, x \models \phi$.

Lemma 13 (Soundness).

If w is a $\mathbf{KDe}_{\mathbf{a},\mathbf{b}}$ -satisfiable CCS then the call $\mathbf{Sat}(w)$ returns True.

Proof. Since w is $\mathbf{KDe}_{\mathbf{a},\mathbf{b}}$ -satisfiable, then $w \neq \{\bot\}$. Hence the result of $\mathbf{Sat}(w)$ rely on that of:

 $\texttt{all}\{\texttt{Sat}(\texttt{ChooseCCS}(\{\neg\phi\}\cup\square_{\bar{b}}(w))\colon \neg\square_{b}\phi\in w\}$ and

$$\begin{split} & \texttt{all}\{\texttt{SatW}(\texttt{ChooseW}(w,\neg\phi,d(w)),\Box_a^{\text{-}}(w),2^{c_0.(d(w)+1).|w|})\colon \neg\phi\in w\}\\ & \text{We proceed by induction on }d(w). \end{split}$$

- Case d(w) = 0: then the sets $\{\operatorname{Sat}(\operatorname{ChooseCCS}(\{\neg\phi\} \cup \Box_{\overline{b}}(w)): \neg \Box_{b}\phi \in w\} \text{ and}$ $\{\operatorname{SatW}(\operatorname{ChooseW}(w, \neg\phi, d(w)), \Box_{\overline{a}}(w), 2^{c_{0}.(d(w)+1).|w|}): \neg\phi \in w\}$ are empty. Hence $\operatorname{Sat}(w)$ returns True.
- Case $d(w) \ge 1$: for some $\mathbf{KDe}_{\mathbf{a},\mathbf{b}}$ -model M = (W, Ra, Rb, v) and $x \in W$, $M, x \models w$ and
 - 1. since $M, x \models w$ then for all $\neg \Box_b \phi \in w$, $M, x \models \neg \Box_b \phi$. Hence for all $\neg \Box_b \phi \in w$, there exists $y \in W$ s.th. $(x, y) \in Rb$ and $M, y \models \neg \phi$ and $M, y \models \Box_{\overline{b}}(w)$. Thus for all $\neg \Box_b \phi \in w$, if $u_0 = \{\neg \phi\} \cup \Box_{\overline{b}}(w)$ then u_0 is

KDe_{**a**,**b**}-satisfiable. Let $w_0 = \text{CSF}(u_0) \cap y$, then by Prop. 3.5 $w_0 \in \text{CCS}(u_0)$ and w_0 is **KDe**_{**a**,**b**}-satisfiable too. Thus by IH (since $d(w_0) < d(w)$), for all $\neg \Box_b \phi \in w$ there exists $w_0 \in \text{CCS}(u_0)$ such that $\text{Sat}(w_0)$ returns True. Hence {Sat(ChooseCCS({ $\neg \phi$ }) $\cup \Box_b^-(w)$): $\neg \Box_b \phi \in w$ } returns True.

- 2. since $M, x \models w$ then for all $\neg \Box_a \phi \in w$, $M, x \models \neg \Box_a \phi$. Hence, for all $\neg \Box_a \phi \in w$, there exists an infinite sequence $(y_i)_{i \ge 0}$ such that for $0 \le i$:
 - $(x, y_i) \in Ra$
 - $(y_{i+1}, y_i) \in Rb$
 - $M, y_0 \models \neg \phi$
 - $M, y_i \models \Box_a^{-}(w)$
 - $M, y_i \models \Box_{\overline{b}}(y_{i+1})$

Let

- $w_{2^{c_0.(d(w)+1).|w|}} = \text{CSF}(\Box_a^-(w)) \cap y_{2^{c_0.(d(w)+1).|w|}}$
- $w_i = \text{CSF}(\Box_a^-(w) \cup \Box_b^-(w_{i+1})) \cap y_i$ for $0 \le i < 2^{c_0 \cdot (d(w)+1) \cdot |w|}$
- $w_0 = \operatorname{CSF}(\{\neg\phi\} \cup \Box_a^{-}(w) \cup \Box_b^{-}(w_1)) \cap y_0$

By Prop. 3.5, these $(w_i)_{0 \le i \le 2^{c_0.(d(w)+1).|w|}}$ form a sequence of $\mathbf{KDe}_{\mathbf{a},\mathbf{b}}$ -satisfiable CCS such that:

- $w_{2^{c_0.(d(w)+1).|w|}} \in \text{CCS}(\Box_a^{-}(w))$
- $w_i \in \text{CCS}(\Box_a^{-}(w) \cup \Box_b^{-}(w_{i+1}) \text{ for } 1 \le i < 2^{c_0 \cdot (d(w)+1) \cdot |w|}$
- $w_0 \in \mathsf{CCS}(\{\neg\phi\} \cup \Box_a(w) \cup \Box_b(w_1))$

Since $d(w_i) < d(w)$ for each $0 \le i \le 2^{c_0 \cdot (d(w)+1) \cdot |w|}$, then, by IH, $\operatorname{Sat}(w_i)$ returns True for all $0 \le i \le 2^{c_0 \cdot (d(w)+1) \cdot |w|}$.

Obviously each subsequence $(w_i, \dots, w_{i+d(w)})$ is a d(w)-window for w and $(w_{i+1}, \dots, w_{i+d(w)+1})$ is a continuation of it. Thus for each $\neg \Box_a \phi \in w$ the call SatW(ChooseW $(w, \neg \phi), \Box_a^-(w), 2^{c_0.(d(w)+1).|w|})$ will reduce to returning:

 $\operatorname{Sat}(w_0)$ and $\operatorname{Sat}(w_1)$ and \ldots and $\operatorname{Sat}(w_{2^{c_0}\cdot (d(w)+1)\cdot |w|})$

which is True.

Lemma 14 (Completeness).

Given a set x of formulas, if Sat(ChooseCCS(x)) returns True, then x is $KDe_{a,b}$ -satisfiable.

Proof. We inductively construct M = (W, Ra, Rb, V). Let $w \in CCS(x)$ such that Sat(w) returns True, and let $\neg \Box_b \phi_1, \cdots, \neg \Box_b \phi_k$ and $\neg \Box_a \phi_1, \cdots, \neg \Box_a \phi_l$ the \diamond -formulas of w. In what follows we define V_w by: $V_w(p) = \{w\}$ if $p \in w$ and else $V_w(p) = \emptyset$, for all $p \in At$.

- Firstly, for $1 \le i \le k$ and $\neg \Box_b \phi_i \in w$ suppose that $\operatorname{Sat}(\operatorname{ChooseCCS}(\{\neg \phi_i\} \cup \Box_{\overline{b}}(w)))$ returns True. By IH, $\{\neg \phi_i\} \cup \Box_{\overline{b}}(w)$ is true in some $\operatorname{KDe}_{\mathbf{a},\mathbf{b}}$ model: $(U_i, \rho a_i, \rho b_i, \alpha_i), v_i \models \{\neg \phi_i\} \cup \Box_{\overline{b}}(w)$
- Secondly, for each $k + 1 \leq i \leq l$ and for each $\neg \Box_a \phi_i \in w$ suppose that the call SatW(ChooseW($w, \neg \phi_i$), $w, 2^{c_0.(d(w)+1).|w|}$) returns True

Then, call to **ChooseW** followed by repeated calls to **NextW** will compute a sequence of $2^{c_0.(d(w)+1).|w|} d(w)$ -windows for w each being a continuation

of the previous. Thus by lemma 12, there exists a ∞ -window for w. Let it be denoted by $(\tilde{w}_j^i)_{j\geq 0}$. By IH, each \tilde{w}_j^i is is true in some **KDe**_{**a**,**b**}model: $(W_j^i, ra_j^i, rb_j^i, \beta_j^i), v^i \models \tilde{w}_j^i$.

Now we set:

$$\begin{aligned} &-W = \{w\} \cup \bigcup_{1 \le i \le k} U_i \cup \bigcup_{k+1 \le i \le l} \bigcup_{0 \le j} W_j^i \\ &- Ra = \bigcup_{1 \le i \le k} \rho a_i \cup \bigcup_{k+1 \le i \le l} \bigcup_{0 \le j} (ra_j^i \cup \{(w, \tilde{w}_j^i))\}) \\ &- Rb = \{(w, v_i) \colon 1 \le i \le k\} \cup \bigcup_{1 \le i \le k} \rho b_i \cup \bigcup_{k+1 \le i \le l} \bigcup_{0 \le j} (rb_j^i \cup \{(\tilde{w}_{j+1}, \tilde{w}_j)\}) \\ &- V(p) = \bigcup_{1 < i < k} \alpha_i(p) \cup \bigcup_{k+1 < i < l} \bigcup_{0 < j} \beta_j^i(p) \cup V_w(p) \text{ for all } p \in \mathbf{At}. \end{aligned}$$

Let us show that this Kripke model M is a $\mathbf{KDe}_{\mathbf{a},\mathbf{b}}$ -model: if $(w, \tilde{w}) \in Ra$, then $\exists i: k + 1 \leq i \leq l: \exists j: (w, \tilde{w}) \in ra_j^i$ or $\tilde{w} = \tilde{w}_j^i$. In the former case there exists $z: (w, z) \in Ra$ and $(z, \tilde{w}) \in Rb$ because (W_j^i, ra_j, rb_j) is a $\mathbf{KDe}_{\mathbf{a},\mathbf{b}}$ -frame and in the latter case by definition of d(w)-windows for $w: (w, \tilde{w}_j^{i+1}) \in Ra$ and $(\tilde{w}_i^{i+1}, \tilde{w}_j^i) \in Rb$.

Let us prove that for all $v \in W$ and for all $\phi \in v$, then $M, v \models \phi$. We only consider the cases $\neg \Box_a \phi, \neg \Box_b \phi, \Box_a \phi$ and $\Box_b \phi$:

- For $\neg \Box_a \phi_i \in v$ (resp. $\neg \Box_b \phi_i \in v$), there exists an infinite window $(\tilde{w}_j^i)_{j\geq 0}$ for v (resp. there exists a CCS \tilde{w}_0^i) with $\neg \phi_i \in \tilde{w}_0^i$ and s.th. $\operatorname{Sat}(\tilde{w}_0^i)$ returns **True**. Thus by IH $M, \tilde{w}_0^i \models \neg \phi_i$. By construction $(v, \tilde{w}_0^i) \in Ra$ (resp. $\in Rb$), hence $M, v \models \neg \Box_a \phi_i$ (resp. $\neg \Box_b \phi_i$).
- For all $\Box_a \phi \in v$ and $(v, \tilde{w}) \in Ra$, by construction \tilde{w} is some CCS s.th. $\tilde{w} \supseteq \Box_a^-(v)$ and by IH $M, \tilde{w} \models \phi$. Hence $M, v \models \Box_a \phi$ for all $\Box_a \phi \in w$.
- For all $\Box_b \phi \in v$ and $(v, \tilde{w}) \in Rb$, by construction \tilde{w} is some CCS s.th. $\Box_b^-(v) \subseteq \tilde{w}$ (in the case \tilde{w} comes from the development of a $\neg \Box_b$ -formula), or it is some \tilde{w}_j of a window and v is \tilde{w}_{j+1} , and again $\Box_b^-(v) \subseteq \tilde{w}$. Thus by IH $M, \tilde{w} \models \phi$. Hence $M, v \models \Box_b \phi$ for all $\Box_b \phi \in v$.

Lemma 15. Sat(w) runs in polynomial space w.r.t. |w|.

Fig. 3 is provided in order to illustrate how works the algorithm.

Proof. First, we recall that functions **all** and **and** are lazily evaluated.

Obviously, ChooseCCS runs in polynomial space. On another hand, the size of each d(w)-window for w is bounded by d(w).|w|, hence by $|w|^2$ since $d(w) \leq |w|$. Thus the functions ChooseW and NextW run in polynomial space, namely $\mathcal{O}(|w|^2)$. It is also clear that functions Sat and SatW terminate since their recursion depth is bounded (respectively by |w| and |N|) as well as their recursion width. Among all of these calls, let \tilde{w} be the argument for which Sat has the maximum cost in terms of space, i.e. such that $space(Sat(\tilde{w}) \text{ is maximal.})$

Let $T_0 = (w_0, \dots, w_{d(w)})$ be a d(w)-window for w. Let us firstly evaluate the cost of $space(\mathtt{SatW}(T_0, w, N))$. For $0 \leq i < N$, let T_{i+1} be the result of $\mathtt{NextW}(T_i, w)$ (note that $|T_i| = |T_0|$). The function \mathtt{SatW} keeps its arguments in memory during the call $\mathtt{Sat}(w_0)$ and either terminate or forget them and continue, hence:

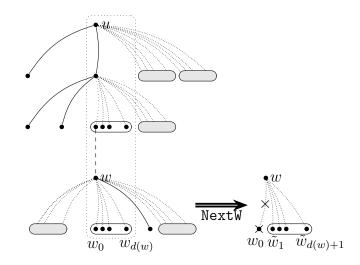


Fig. 3. A view of the computation tree of Sat(u) when has just been executed a call $SatW((w_0, \dots, w_{d(w)}), w, 2^{c_0 \cdot (d(w)+1) \cdot |w|})$. Solid lines are *b*-edges, dotted ones are *a*-edges. Small boxes are windows. The big dotted box shows the part stored in memory. On the right, $(\tilde{w}_1, \tilde{w}_2, \dots, \tilde{w}_{d(w)+1})$ is a continuation of $(w_0, \dots, w_{d(w)})$ for w, which will be explored once $Sat(w_0)$ will have returned True $(w_0$ can be forgotten).

$$\begin{split} space(\texttt{SatW}(T_0, w, N)) \\ &\leq \max\{ |T_0| + |w| + |N| + space(\texttt{Sat}(w_0)), \\ & space(\texttt{SatW}(T_1, w, N - 1))) \} \\ &\leq \max\{ |T_0| + |w| + |N| + space(\texttt{Sat}(\tilde{w})), \\ & |T_1| + |w| + |N - 1| + space(\texttt{SatW}(T_2, w, N - 1))) \} \\ &\leq \max\{ |T_0| + |w| + |N| + space(\texttt{Sat}(\tilde{w})), \\ & |T_0| + |w| + |N - 1| + space(\texttt{Sat}(\tilde{w})), \\ & \cdots \\ & |T_0| + |w| + |0| \} \\ &\leq |T_0| + |w| + |N| + space(\texttt{Sat}(\tilde{w})) \end{split}$$

Since $N \leq 2^{c_0.(d(w)+1).|w|}$ and $|T_0| \leq |w|^2$, $spaceSatW(T_0, w, N)$ is bounded by $c'.|w|^2 + space(Sat(\tilde{w}))$ for some constant c' > 0.

Now, concerning the function Sat, it also keeps of its argument in memory during recursion in order to range over its \diamond -formulas. Thus: space(Sat(w))

 $\leq |w| + \max\{space(\operatorname{Sat}(\tilde{w})), c'. |w|^2 + space(\operatorname{Sat}(\tilde{w}))\}$ $\leq (c'+1). |w|^2 + space(\operatorname{Sat}(\tilde{w}))$

With respect to the size of the arguments (and since $|\tilde{w}| \leq |w|$) we are left with a recurrence equation of the form: $space(|w|) \leq space(|w|-1) + (c'+1) \cdot |w|^2$ with space(0) = 1 which yields $space(\mathsf{Sat}(|w|)) = \mathcal{O}(|w|^3)$.

Theorem 1. $DP_{a,b}$ is **PSPACE**-complete.

Proof. On the one hand, $DP_{a,b}$ is **PSPACE**-hard as recalled p. 7, and on the other hand, our function **Sat** can decide non-deterministically and within poly-

nomial space whether a set of formulas is satisfiable, $\mathbf{KDe}_{\mathbf{a},\mathbf{b}}$ -satisfiability is in **NPSPACE**, i.e. in **PSPACE** (by Savitch' theorem. Thus $DP_{a,b}$ is in co-**PSPACE** which is equal to **PSPACE**.

Conclusion

Despite their apparent simplicity, the exact complexity of satisfiability of density as well as that of multimodal logics with more complex weak forms of density remains open in full generality. Still, we showed that both selective filtration and our *windows* could provide tools for studying some of them and bring some new results. We think they could be used to solve some of these open problems.

References

- P. Blackburn, M. de Rijke, Y. Venema. Modal logic, Cambridge Tracts in Theoretical Computer Science - Series, Cambridge Univ. Press, 2001. DOI: 10.1017/CBO9781107050884
- M. Castilho, Fariñas del Cerro, O. Gasquet, A. Herzig, (1997). Modal Tableaux with Propagation Rules and Structural Rules. *Fundamenta Informaticæ*: 32. DOI: 10.3233/FI-1997-323404
- L. Fariñas del Cerro and O. Gasquet. Tableaux Based Decision Procedures for Modal Logics of Confluence and Density. *Fundamenta Informaticæ*:40, 1999. DOI: 10.3233/FI-1999-40401
- 4. L. Fariñas del Cerro, M. Penttonen. Grammar Logics. Logique & Analyse:31, 1988
- O. Gasquet, A. Herzig, B. Said, F. Schwarzentruber. Kripke's Worlds-An Introduction to Modal Logics via Tableaux. Studies in Universal Logic - Series, Springer-Verlag, pp.XV, 198, 2014. DOI: 10.1007/978-3-7643-8504-0
- R. E. Ladner. The Computational Complexity of Provability in Systems of Modal Propositional Logic. in SIAM Journal on Computing:6(3) 1977. DOI: 10.1137/0206033
- T. Lyon, P. Ostropolski-Nalewaja, Decidability of Quasi-Dense Modal Logics, LICS'24: Proc. of the 39th ACM/IEEE Symposium on Logic in Computer Science, 2024. DOI: 10.1145/3661814.3662111
- 8. R. M. Smullyan, First-order logic, Berlin, Springer-Verlag, 1968