The quantum Mpemba effect in long-range spin systems

Shion Yamashika¹ and Filiberto Ares²

¹Department of Engineering Science, The University of Electro-Communications, Tokyo 182-8585, Japan.

²SISSA and INFN, via Bonomea 265, 34136 Trieste, Italy.

One of the manifestations of the quantum Mpemba effect (QME) is that a tilted ferromagnet exhibits faster restoration of the spin-rotational symmetry after a quantum quench when starting from a larger tilt angle. This phenomenon has recently been observed experimentally in an ion trap that simulates a long-range spin chain. However, the underlying mechanism of the QME in the presence of long-range interactions remains unclear. Using the time-dependent spin-wave theory, we investigate the dynamical restoration of the spin-rotational symmetry and the QME in generic longrange spin systems. We show that quantum fluctuations of the magnetization drive the restoration of symmetry by melting the initial ferromagnetic order and are responsible for the QME. We find that this effect occurs across a wide parameter range in long-range systems, in contrast to its absence in some short-range counterparts.

Introduction.— Non-equilibrium many-body quantum systems exhibit a rich phenomenology absent in equilibrium, including quantum thermalization, anomalous transport, and emergent dynamical phases [1-4]. Today we possess not only a deeper understanding of these phenomena but also significant experimental insights, thanks to remarkable progress in controllable quantum simulators that enable their realization in the laboratory [5-8].

Among the most striking and counterintuitive nonequilibrium phenomena, the Quantum Mpemba Effect (QME) has recently garnered considerable attention. As in its classical counterpart [9–15], it describes the situation in which a system initially farther from equilibrium relaxes faster than one initially closer to it. Several versions of this effect have been studied in recent years across a variety of quantum systems [16–23]; see also the reviews [24–26].

A particularly relevant case is that of a quantum quench in a closed system [18]. In this scenario, the system follows a unitary time evolution and the QME arises purely from quantum correlations. In closed quantum systems, the relaxation to equilibrium occurs locally. An ideal proxy for monitoring this process is symmetry: the system starts in an nonequilibrium state that breaks a global internal symmetry and undergoes a unitary evolution that respects such symmetry. In general, a subsystem eventually relaxes to a symmetric state. In this context, the QME manifests when the symmetry is locally restored faster for the initial state that breaks it more.

This form of the QME has been experimentally observed in a trapped-ion quantum simulator [27] — see [28, 29] for experimental realizations of other quantum versions of the effect. The ion-trap is initially prepared in different tilted ferromagnetic states, which break to a different extent the rotational spin symmetry around the z-axis. The system then evolves, simulating the dynamics of a long-range interacting spin-1/2 Hamiltonian that respects the rotational symmetry. The QME was probed through direct measurements along the time evolution of the entanglement asymmetry — a quantum information based observable that quantifies the degree of symmetry breaking in a subsystem.

Despite the experimental success, a theoretical explanation for the occurrence of the QME in that setup is still lacking. Here, we aim to bridge this gap. The QME in closed quantum systems via symmetry restoration is actually only fully understood in integrable systems in terms of the quasiparticle picture: It occurs when, in the state that initially breaks more the symmetry, most of the charge is transported by the fastest entangled pairs of quasiparticles created in the quench [30–39]. However, this picture cannot be generally applied [40-46] — in particular, to the long-range spin model of the experiment in Ref. [27]. A unified framework that explains the QME in ergodic systems remains elusive. Some mechanisms have been proposed for U(1)-symmetric random unitary circuits [47–50] as well as in Hamiltonian systems devoid of any symmetry [51, 52].

In this Letter, employing a semiclassical approach based on the time-dependent spin-wave approximation, we investigate the microscopic mechanism of dynamical symmetry restoration and identify the origin of the QME in generic U(1)-symmetric long-range interacting spin systems after a quench from classically ordered states. Understanding these systems is important not only because of their relevance to QME experiments, but also due to their fundamentally distinct dynamics compared to short-range systems, including prethermalization and anomalous entanglement propagation [53–63].

Setting.— Let us consider the quench dynamics of a ddimensional lattice of N spin-s that is initially prepared in the tilted ferromagnetic state,

$$|\Psi_0\rangle = e^{-i\phi\hat{M}^z} e^{-i\theta\hat{M}^y} |\uparrow,\uparrow,...,\uparrow\rangle, \qquad (1)$$

where $\hat{M}^{\mu} = \sum_{i=1}^{N} \hat{S}_{i}^{\mu}$ is the total magnetization operator along the μ axis and $\hat{\mathbf{S}}_{i} = (\hat{S}_{i}^{x}, \hat{S}_{i}^{y}, \hat{S}_{i}^{z})$ is the spin-*s* operator in *i*-th site. We denote as $|\uparrow (\downarrow)\rangle_{i}$ the eigenstates of \hat{S}_{i}^{z} with eigenvalue $\pm s$, respectively. When $\theta = 0$ or π , the state (1) is invariant under global spin rotations around the *z*-axis, whereas it breaks this symmetry for $0 < \theta < \pi$. The system evolves as $|\Psi_t\rangle = e^{-itH} |\Psi_0\rangle$, with a Hamiltonian H invariant under global spin rotations around the z-axis. If we further assume that H is symmetric under translations in the lattice, then it can be written, without loss of generality, as

$$H = -\sum_{i,j=1}^{N} J(|\mathbf{r}_{i} - \mathbf{r}_{j}|) [\hat{s}_{i}^{x} \hat{s}_{j}^{x} + \hat{s}_{i}^{y} \hat{s}_{j}^{y} + (1 - \Delta) \hat{s}_{i}^{z} \hat{s}_{j}^{z}] - h \sum_{i=1}^{N} \hat{s}_{i}^{z}, \quad (2)$$

where $\hat{\mathbf{s}}_i = \hat{\mathbf{S}}_i^{\mu}/s$ are the normalized spin-*s* operators, \mathbf{r}_i is the *d*-dimensional vector identifying the position of *i*-th spin, $J(|\mathbf{r}_i - \mathbf{r}_j|)$ is the strength of interactions between the *i*-th and the *j*-th spins, Δ is the anisotropy parameter of the interactions, and *h* is an external field in the *z* direction. In the experiment in Ref. [27], the ion trap simulates a *d* = 1 chain of *N* = 10 spins *s* = 1/2 prepared in states of the form (1) with $\phi = 0$ and different θ that evolves with the Hamiltonian (2), with $\Delta = 1$, h = 0, $J(|\mathbf{r}|) \propto |\mathbf{r}|^{-\alpha}$, and $\alpha \approx 1$.

As in the experiment, we are interested in the fate of the rotational symmetry broken by the initial state (1) after the quench. To this end, we consider a subsystem A of N_A contiguous spins. In this interval, the spin rotations around the z-axis are generated by $\hat{M}_A^z = \sum_{i \in A} \hat{S}_i^z$. In the limit $N \to \infty$, the reduced density matrix of subsystem A, $\rho_A(t) = \text{Tr}_{\bar{A}}[|\Psi_t\rangle\langle\Psi_t|]$, relaxes to a statistical ensemble determined by the Hamiltonian (2) that respects the rotational symmetry initially broken, i.e., $[\rho_A(t \to \infty), \hat{M}_A^z] = 0$ [64–66]. When ρ_A commutes with \hat{M}_A^z , it is block diagonal in the eigenbasis of \hat{M}_A^z . Based on this property, we can quantify the extent the symmetry is broken in A and monitor its restoration with the entanglement asymmetry [18], defined as

$$\Delta S_A = \ln \left(\operatorname{Tr}_A[\rho_A^2] \right) - \ln \left(\operatorname{Tr}_A[\tilde{\rho}_A^2] \right), \tag{3}$$

where $\tilde{\rho}_A = \sum_m \Pi_m \rho_A \Pi_m$ denotes the symmetrized reduced density matrix, and Π_m is the projection operator onto the eigenspace of \hat{M}_A^z with eigenvalue m. The entanglement asymmetry (3) is positive semidefinite, $\Delta S_A \ge 0$, and vanishes if and only if ρ_A is symmetric, that is, $\Delta S_A = 0$ iff $[\rho_A, \hat{M}_A^z] = 0$ [18]. In Ref. [27], the entanglement asymmetry (3) was directly measured in the ion-trap quantum simulator by applying the randomized-measurement toolbox [67, 68].

The conditions for the occurrence of the QME can be formulated in terms of ΔS_A . If we denote as $\Delta S_{A,i}(t)$ the entanglement asymmetry at time t for a system described by $\rho_{A,i}(t)$ (i = 1, 2), the QME is said to occur if (i) the system 1 is initially more asymmetric, $\Delta S_{A,1}(0) > \Delta S_{A,2}(0)$; and (ii) after a certain time $t_M > 0$ (the Mpemba time), system 1 becomes more symmetric, i.e., $\Delta S_{A,1}(t) < \Delta S_{A,2}(t) \ \forall t > t_M$.

Entanglement asymmetry from time-dependent spinwave theory.— We can determine when and how conditions (i) and (ii) are met within our setup by calculating the time evolution of the entanglement asymmetry. To this end, we employ the time-dependent spinwave theory [69–72], an effective theory that treats fluctuations of spins in classically ordered states as perturbations. In our setup, the magnetization $\langle \mathbf{M}(t) \rangle =$ $\langle \Psi_t | (\hat{M}^x, \hat{M}^y, \hat{M}^z)^T | \Psi_t \rangle$ precesses around the z-axis since its z-component is conserved by the Hamiltonian (2) [73]. To apply the time-dependent spin-wave theory, we move to the rotated frame in which $\langle \hat{\mathbf{M}}(t) \rangle$ is aligned with the z-axis. The spin operators in that frame, \tilde{S}_i^{μ} , are related to the original ones by $\tilde{S}_i^{\mu} = R_t \hat{S}_i^{\mu} R_t^{\dagger}$, where $R_t = e^{-i\phi_t \hat{M}^z} e^{-i\theta \hat{M}^y}$ and ϕ_t is the azimuthal angle of the magnetization at time t, see Fig. 1 (a) and [73]. We then perform a semiclassical expansion of the spin operators in the rotated frame via the Holstein-Primakoff transformation [74],

$$\tilde{S}_i^x \simeq \sqrt{\frac{s}{2}} (b_i + b_i^{\dagger}), \tilde{S}_i^y \simeq i \sqrt{\frac{s}{2}} (b_i^{\dagger} - b_i), \tilde{S}_i^z = s - b_i^{\dagger} b_i,$$
(4)

where b_i (b_i^{\dagger}) is a bosonic annihilation (creation) operator associated with the *i*-th spin. In the bosonic picture, the initial tilted-ferromagnetic state corresponds to the bosonic vacuum state, and the quantum fluctuations of spins are described by bosonic excitations, which are referred to as spin waves. We approximate the Hamiltonian (2) in the rotated frame, $\tilde{H} = H + iR_t\partial_t R_t^{\dagger}$ [69–72], by a quadratic expansion in $\mathbf{b}_i = (b_i^{\dagger}, b_i)$ and obtain

$$\tilde{H} \simeq \frac{1}{2s} \sum_{\mathbf{k}} (\xi_{\mathbf{k}} b_{\mathbf{k}}^{\dagger} b_{\mathbf{k}} + \kappa_{\mathbf{k}} b_{\mathbf{k}}^{\dagger} b_{-\mathbf{k}}^{\dagger} + \text{H.c.}), \qquad (5)$$

where $b_{\mathbf{k}} = \sum_{i} e^{-i\mathbf{k}\cdot\mathbf{r}_{i}} b_{i}/\sqrt{N}$ is the annihilation operators for the spin waves with momentum \mathbf{k} and

$$\xi_{\mathbf{k}} = 2(\tilde{J}_{\mathbf{0}} - \tilde{J}_{\mathbf{k}}) + \tilde{J}_{\mathbf{k}} \Delta \sin^2 \theta, \qquad (6)$$

$$\kappa_{\mathbf{k}} = \tilde{J}_{\mathbf{k}} \Delta \sin^2 \theta, \ \tilde{J}_{\mathbf{k}} = \sum_{i=1}^{N} J(|\mathbf{r}_i|) e^{i\mathbf{k} \cdot \mathbf{r}_i}.$$
 (7)

The quadratic expansion performed in deriving Eq. (5) is valid when the spin waves are dilute, namely, when the spin fluctuations are small. As explicitly shown in [73], the mode occupation number of spin waves $n_{\mathbf{k}}$ evolves in time as

$$n_{\mathbf{k}}(t) = \frac{\Delta^2 \tilde{J}_{\mathbf{k}}^2 \sin^4 \theta}{\omega_{\mathbf{k}}^2} \sin^2 \left(\frac{\omega_{\mathbf{k}} t}{s}\right),\tag{8}$$

where $\omega_{\mathbf{k}} = \sqrt{\xi_{\mathbf{k}}^2 - \kappa_{\mathbf{k}}^2}$ is the Bogoliubov dispersion relation for the effective Hamiltonian (5). Provided $\text{Im}[\omega_{\mathbf{k}}] = 0 \forall \mathbf{k}$, the right-hand side of Eq. (8) can be bounded above by $O[(t/s)^2]$ and thus the spin wave theory is valid up to the Ehrenfest time $t_{\text{Ehr}} = O(\sqrt{sN})$, which diverges in either the thermodynamic limit $(N \to \infty)$ or in the classical spin limit $(s \to \infty)$, or both. When $\text{Im}[\omega_{\mathbf{k}}] \neq 0$

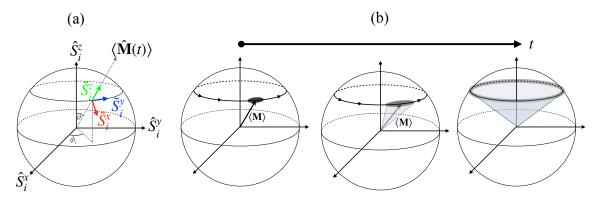


FIG. 1. (a) Relation between spin operators $(\hat{S}_i^x, \hat{S}_i^y, \hat{S}_i^z)$ in the laboratory frame and those $(\tilde{S}_i^x, \tilde{S}_i^y, \tilde{S}_i^z)$ in the rotated frame. In the rotated frame, \tilde{S}_i^x and \tilde{S}_i^y correspond to the spin fluctuation components in the polar and azimuthal directions, while \tilde{S}_i^z is the component in the direction of the precessing magnetization $\langle \hat{\mathbf{M}}(t) \rangle$. (b) Schematic illustration of the precessing magnetization in the lab frame and the restoration of symmetry due to its fluctuations. The gray area along the precessing trajectory represents the increasing uncertainty in the azimuthal component of the magnetization during the time evolution. This uncertainty eventually leads to the recovering of the rotational symmetry around the z-axis in the subsystem.

for some **k**, the corresponding mode occupation numbers grow exponentially, and the time-dependent spinwave theory is not applicable. Thus, for the theory to be valid, we assume $\text{Im}[\omega_{\mathbf{k}}] = 0 \forall \mathbf{k}$. This condition is guaranteed when the long-range interaction $J(|\mathbf{r}|)$ decays slowly enough with the distance to ensure the stability of the precessing ferromagnetic order [72], on which the spin-wave expansion is based.

As long as the spin-wave theory is valid, the dynamics of the system is described by the quadratic Hamiltonian (5). This implies that the time-evolved reduced density matrix $\rho_A(t)$ satisfies Wick's theorem and, therefore, it is univocally characterized by the mean vector $\langle \mathbf{b}_i \rangle$ and the covariance matrix $\Gamma_{ij} = \langle \{ (\mathbf{b}_i - \langle \mathbf{b}_i \rangle)^{\dagger}, \mathbf{b}_j - \langle \mathbf{b}_j \rangle \} \rangle$, where $i, j \in A$. This property allows us to calculate the entanglement asymmetry (3) by standard bosonic Gaussian techniques [37, 75–77]. In particular, we find that, for large subsystems $N_A \gg 1$, it is given by [73]

$$\Delta S_A(t) \simeq \frac{1}{2} \ln \left(s\pi \sin^2 \theta [\boldsymbol{u} \cdot \boldsymbol{\Gamma}(t)^{-1} \boldsymbol{u}] \right), \qquad (9)$$

where \boldsymbol{u} is the $2N_A$ -dimensional vector whose elements are $u_i = (-1)^i$.

Equation (9) can be expanded in terms of the density of spin waves $n_{\mathbf{k}}$, see [73], as

$$\Delta S_A(t) \simeq \frac{1}{2} \ln \left(\frac{2s\pi N_A \sin^2 \theta}{1 + 4n_0(t) f_A(f_A - 1)} \right) + O\left(\frac{n_{\mathbf{k}\neq \mathbf{0}}(t)}{n_0(t)} \right),\tag{10}$$

where $f_A = N_A/N$ is the fraction of the number of spins inside subsystem A. At t = 0, since $n_{\mathbf{k}}(t) = 0$, we have

$$\Delta S_A(t=0) \simeq \frac{1}{2} \ln \left(s \pi N_A \sin^2 \theta \right). \tag{11}$$

This is the entanglement asymmetry of the tiltedferromagnetic state (1) for large subsystems $N_A \gg 1$, which was the derived for spin-1/2 chains in Ref. [18]. Observe that the degree the symmetry is broken at t = 0 increases monotonically as the polar angle θ approaches $\pi/2$, at which it is maximal.

For t > 0, the first term in the expansion in Eq. (10) only depends on the number of spin waves with zero momentum and it generally provides the dominant contribution to the entanglement asymmetry. The reason is that, given Eq. (8), the ratio between the number of spin waves with zero momentum and those with finite momenta is bounded above as

$$\frac{n_{\mathbf{k}\neq\mathbf{0}}(t)}{n_{\mathbf{0}}(t)} = \left(\frac{\tilde{J}_{\mathbf{k}}}{\tilde{J}_{\mathbf{0}}}\right)^2 \frac{\sin^2(\omega_{\mathbf{k}}t/s)}{(\omega_{\mathbf{k}}t/s)^2} \le O[(s/t)^2].$$
(12)

Therefore, $n_{\mathbf{k}\neq\mathbf{0}}(t)$ is comparable to $n_{\mathbf{0}}(t)$ only at short times, and the subsequent evolution of the entanglement asymmetry is mainly governed by the zero-momentum spin waves. In particular, in the long-range interaction limit $J(|\mathbf{r}|) = \text{const.}$, Eq. (10) is accurate even at short times, as the emergent permutation symmetry of spins in this limit forbids the excitation of spin waves with finite momenta during the time evolution. A more quantitative discussion on the contribution of finite-momentum spin waves is provided in [73].

According to Eqs. (10) and (12), in the classical limit $s \gg 1$, the entanglement asymmetry is constant after the quench, suggesting that the quantum fluctuations of the spin are the crucial ingredient for the restoration of the symmetry, as we will see later.

We check the results above in Fig. 2, where we plot the time evolution of the entanglement asymmetry taking the Hamiltonian in Eq. (2) with $J(|\mathbf{r}|) = 1/(K|\mathbf{r}|^{\alpha})$, where $K = N^{-1} \sum_{j \neq j'} |\mathbf{r}_j - \mathbf{r}_{j'}|^{-\alpha}$ is the Kac rescaling factor, d = 1 and s = 1/2. We consider different exponents $0 \leq \alpha \leq 1$, for which the condition $\text{Im}[\omega_{\mathbf{k}}] = 0 \forall \mathbf{k}$ is satisfied. We compare the entanglement asymmetry computed numerically by applying exact diagonalization (for

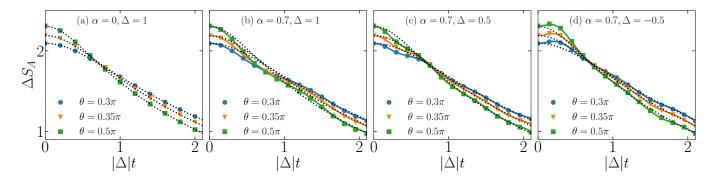


FIG. 2. Time evolution of the entanglement asymmetry after a quench from different tilted ferromagnetic states in the long-range spin-1/2 chain with Hamiltonian (2). The symbols have been obtained with ED in panel (a) and MPS-TDVP in panels (b)-(d). The solid curves are the prediction of the time-dependent spin-wave theory (Eq. (9)) and the dotted curves (Eq. (10)) are the dominant contribution of the zero momentum spin-waves. The crossings between the curves for the different values of θ indicate the occurrence of the QME. We set N = 128 and $N_A = 32$ in all the plots. The MPS-TDVP calculation is implemented taking as maximal bond dimension D = 32.

 $\alpha = 0$) and the matrix-product-state time-dependentvariational-principle (MPS-TDVP [78–81], for $\alpha > 0$) with the predictions of Eqs. (9) (solid curves) and (11) (dotted curves). The details of the numerical simulations are provided in [73]. The entanglement asymmetries decrease in time and intersect at specific times for any pair of initial states (1) and $\Delta \neq 0$, indicating the occurrence of the QME. As expected, Eq. (11) deviates from (9) at short times for $\alpha > 0$ due to the contribution of the finite momentum spin-waves, which are suppressed in the infinite-range case ($\alpha = 0$, panel (a)).

Generality of the QME.— Equipped with the previous results, we can show that the QME generally occurs in U(1)-symmetric long-range spin systems in a quench from classically ordered states.

Let us consider two systems prepared in the tiltedferromagnetic states with polar angles $\theta_i \in (0, \pi/2]$ (i = 1, 2). On one hand, according to Eq. (11), condition (i) is satisfied when $\theta_1 > \theta_2$. On the other hand, condition (ii) is equivalent to the existence of a Mpemba time $t_M > 0$ at which $\Delta S_{A,1}(t_M) = \Delta S_{A,2}(t_M)$, since Eqs. (8) and (10) imply that, at leading order in the spin-wave density, $\Delta S_{A,1}(t)$ and $\Delta S_{A,2}(t)$ intersect at most once for t > 0. Solving $\Delta S_{A,1}(t_M) = \Delta S_{A,2}(t_M)$ using Eqs. (8) and (10), we obtain

$$t_M = \frac{s}{2\sqrt{f_A(1-f_A)}|\tilde{J}_0\Delta\sin\theta_1\sin\theta_2|}.$$
 (13)

When the condition (i) is met, i.e., $\theta_1 > \theta_2$, the Mpemba time t_M given by this equation is typically finite and smaller than the Ehrenfest time $t_{\text{Ehr}} = O(\sqrt{sN})$, beyond which the time-dependent spin-wave theory becomes unreliable. Exceptions occur in exotic cases, such as when $\tilde{J}_0 = 0$, in which the interactions between spins can be ferromagnetic or antiferromagnetic depending on the distance, or the isotropic point $\Delta = 0$, at which the spin waves are not excited as shown by Eq. (8). We thus conclude that conditions (i) and (ii) are satisified and thereby the QME occurs in the quench dynamics of a broad variety of symmetric long-range spin systems starting from tilted-ferromagnetic states. In the same quenches, but taking nearest-neighbor interactions in (2), the QME only occurs in the regime $0 < \Delta < 2$ [18, 36].

Physical interpretation.— The analytic prediction (10) also provides a clear interpretation of the mechanism underlying the dynamical restoration of spin rotations in the presence of long-range interactions. According to this expression, the entanglement asymmetry decreases as the number of zero-momentum spin waves, n_0 , increases. By performing the inverse of the Holstein-Primakoff transformation (4), n_0 can be expressed in terms of the spin operators in the rotated frame,

$$n_{\mathbf{0}} = \frac{\operatorname{Var}\left(\sum_{i=1}^{N} \tilde{S}_{i}^{x}\right) + \operatorname{Var}\left(\sum_{i=1}^{N} \tilde{S}_{i}^{y}\right)}{2sN} - \frac{1}{2}, \quad (14)$$

where $\operatorname{Var}(\cdot) = \langle \cdot^2 \rangle - \langle \cdot \rangle^2$ denotes the variance. As illustrated in Fig. 1 (a), \tilde{S}_i^x and \tilde{S}_i^y are the polar and azimuthal components of the precessing magnetization $\langle \hat{\mathbf{M}}(t) \rangle$, respectively. Therefore, Eq. (14) indicates that the excitation of zero-momentum spin waves after the quench corresponds to the generation of fluctuations in the transverse components of the magnetization. More specifically, since

$$\frac{\operatorname{Var}\left(\sum_{i=1}^{N} \tilde{S}_{i}^{x}\right)}{sN} = \frac{1}{2},$$
(15)

$$\frac{\operatorname{Var}\left(\sum_{i=1}^{N} \tilde{S}_{i}^{y}\right)}{sN} = \frac{1}{2} + \tilde{J}_{\mathbf{0}}^{2} \Delta^{2} \sin^{4} \theta(t/s)^{2}, \qquad (16)$$

the magnetization fluctuations only increase in the azimuthal direction during the time evolution.

At t = 0, the magnetization $\langle \hat{\mathbf{M}}(t) \rangle$ points in a direction away the z axis and the symmetry under rotations around this axis is broken. After the quench, the symmetric dynamics not only makes the magnetization to precess around the axis but it also increases the quantum fluctuations in the azimuthal direction. As shown in

Fig. 1 (b), these fluctuations cause the direction of the precessing magnetization along its classical trajectory to become increasingly uncertain, ultimately leading to the restoration of the rotational symmetry around the z-axis in the long time limit.

From this perspective, the QME in symmetric longrange spin systems can be regarded as a property of ferromagnetic states: the closer the polar angle θ is to $\pi/2$, i.e. the more the symmetry is initially broken, the faster the quantum uncertainty of the azimuthal magnetization grows after the quench, causing the symmetry to be restored sooner. This mechanism is distinct from that in the short-range counterparts of Hamiltonian (2), where the emergence of the QME is attributed to charge transport properties determined by the initial state [30].

Conclusions.— We investigated the dynamical restoration of rotational symmetry and the emergence of the QME in generic long-range spin systems, following quenches from classically ordered states. To monitor the extent to which the symmetry is broken in a subsystem, we used the entanglement asymmetry. By applying the time-dependent spin-wave approximation, we derived analytical expressions for this observable and demonstrated that the QME generally occurs in such quenches.

We found that the time evolution of the entanglement asymmetry is governed by the zero-momentum spin waves generated after the quench. These excitations are responsible for increasing the quantum fluctuations of the global magnetization, leading to the melting of the initial ferromagnetic order and the eventual restoration of rotational symmetry. The rate at which the zero-momentum spin waves are generated increases with the asymmetry of the initial states, thereby explaining the emergence of the QME.

Our approach can be readily applied to study other symmetries—for example, spin parity in long-range Ising chains. It may also be extended to examine the QME in dissipative and monitored long-range spin systems [82, 83]. However, it is limited to classically ordered initial states. In such cases, Gaussian approximations of the system dynamics can still be obtained, as we did here, albeit using different formalisms [84]. The exploration of these directions lies beyond the scope of the present work and will be addressed in future studies.

Acknowledgments.— SY thanks D. Kagamihara for fruitful discussions. FA acknowledges support from European Union-NextGenerationEU, in the framework of the PRIN 2022 Project HIGHEST no. 2022SJCKAH_002. SY acknowledges support from University of Electro-Communications and the computational resources provided by S. Tsuchiya.

- A. Polkovnikov, K. Sengupta, A. Silva, and M. Vengalattore, Rev. Mod. Phys. 83, 863 (2011).
- [2] C. Gogolin and J. Eisert, Rept. Prog. Phys. 79, 056001 (2016).
- [3] P. Calabrese, F. H. L. Essler, and G. Mussardo, J. Stat. Mech. 064001 (2016).
- [4] M. Heyl, Rept. Prog. Phys. 81, 054001 (2018).
- [5] R. Blatt and C. F. Roos, Nat. Phys. 8, 277 (2012).
- [6] I. M. Georgescu, S. Ashhab, and F. Nori, Rev. Mod. Phys. 86, 153 (2014).
- [7] C. Gross and I. Bloch, Science **357**, 995 (2017).
- [8] W. Hofstetter and T. Qin, J. Phys. B **51**, 082001 (2018).
- [9] E. B. Mpemba and D. G. Osborne, Phys. Educ. 4, 172 (1969).
- [10] Z. Lu and O. Raz, PNAS 114, 5083 (2017).
- [11] I. Klich, O. Raz, O. Hirschberg, and M. Vucelja, Phys. Rev. X 9, 021060 (2019).
- [12] A. Kumar and J. Bechhoefer, Nature 584, 64 (2020).
- [13] J. Bechhoefer, A. Kumar, and R. Chétrite, Nature Rev. Phys. 3, 534 (2021).
- [14] A. Kumar, R. Chétrite, and J. Bechhoefer, PNAS 119, e2118484119 (2022).
- [15] T. V. Vu and H. Hayakawa, Phys. Rev. Lett. 134, 107101 (2025).
- [16] A. Nava and M. Fabrizio, Phys. Rev. B 100, 125102 (2019).
- [17] F. Carollo, A. Lasanta, and I. Lesanovsky, Phys. Rev. Lett. **127**, 060401 (2021).
- [18] F. Ares, S. Murciano, and P. Calabrese, Nature Commun. 14, 2036 (2023).
- [19] A. K. Chatterjee, S. Takada, and H. Hayakawa, Phys.

Rev. Lett. **131**, 080402 (2023).

- [20] M. Moroder, O. Culhane, K. Zawadzki, and J. Goold, Phys. Rev. Lett. 133, 140404 (2024).
- [21] A. Nava and R. Egger, Phys. Rev. Lett. 133, 136302 (2024).
- [22] D. J. Strachan, A. Purkayastha, and S. R. Clark, Phys. Rev. Lett. **134**, 220403 (2025).
- [23] S. Longhi, Quantum 9, 1677 (2025).
- [24] G. Teza, J. Bechhoefer, A. Lasanta, O. Raz, and M. Vucelja, arXiv:2502.01758.
- [25] F. Ares, P. Calabrese, and S. Murciano, Nature Rev. Phys. (2025).
- [26] H. Yu, S. Liu, and S.-X. Zhang, AAPPS Bull. 35, 17 (2025).
- [27] L. K. Joshi et al., Phys. Rev. Lett. 133, 010402 (2024).
- [28] S. A. Shapira, Y. Shapira, J. Markov, G. Teza, N. Akerman, O. Raz, and R. Ozeri, Phys. Rev. Lett. 133, 010403 (2024).
- [29] J. Zhang et al., Nature Comms. 16, 301 (2025).
- [30] C. Rylands, K. Klobas, F. Ares, P. Calabrese, S. Murciano, and B. Bertini, Phys. Rev. Lett. 133, 010401 (2024).
- [31] B. Bertini, K. Klobas, M. Collura, P. Calabrese, and C. Rylands, Phys. Rev. B 109, 184312 (2024).
- [32] S. Murciano, F. Ares, I. Klich, and P. Calabrese, J. Stat. Mech. 013103 (2024).
- [33] K. Chalas, F. Ares, C. Rylands, and P. Calabrese, J. Stat. Mech. 103101 (2024).
- [34] S. Yamashika, F. Ares, and P. Calabrese, Phys. Rev. B 110, 085126 (2024).
- [35] K. Klobas, J. Phys. A: Math. Theor. 57, 505001 (2024).

- [36] C. Rylands, E. Vernier, and P. Calabrese, J. Stat. Mech. 123102 (2024).
- [37] S. Yamashika, P. Calabrese, and F. Ares, Phys. Rev. A 111, 043304 (2025).
- [38] F. Caceffo, S. Murciano, and V. Alba, J. Stat. Mech. 063103 (2024).
- [39] F. Ares, V. Vitale, and S. Murciano, Phys. Rev. B 111, 104312 (2025).
- [40] T. Banerjee, S. Das, and K. Sengupta, arXiv:2412.03654.
- [41] S. Liu, S.-X. Z. H.-K. Zhang, S. Yin, and H. Yao, arXiv:2408.07750.
- [42] G. D. Giulio, X. Turkeshi, and S. Murciano, Entropy 27, 407 (2025).
- [43] F. Benini, V. Godet, and A. H. Singh, Prog. Theor. Exp. Phys., 063B05 (2025).
- [44] K. Klobas, C. Rylands, and B. Bertini, Phys. Rev. B 111, L140304 (2025).
- [45] T. Jin, H. Yu, L. Zhang, K. Xu, and H. Fan, arXiv:2505.02040.
- [46] M. Gibbins, A. Smith, and B. Bertini, arXiv:2506.14555.
- [47] S. Liu, H.-K. Zhang, S. Yin, and S.-X. Zhang, Phys. Rev. Lett. 133, 140405 (2024).
- [48] X. Turkeshi, P. Calabrese, and A. D. Luca, arXiv:2405.14514.
- [49] Z.-X. Li, H. Yu, and S.-X. Zhang, arXiv:2501.13459.
- [50] A. Foligno, P. Calabrese, and B. Bertini, PRX Quantum 6, 010324 (2025).
- [51] T. Bhore, L. Su, I. Martin, A. A. Clerk, and Z. Papić, arXiv:2505.17181.
- [52] F. Ares, C. Rylands, and P. Calabrese, arXiv:2507.05946 (2025).
- [53] P. Hauke and L. Tagliacozzo, Phys. Rev. Lett. 111, 207202 (2013).
- [54] J. Schachenmayer, B. P. Lanyon, C. F. Roos, and A. J. Daley, Phys. Rev. X 3, 031015 (2013).
- [55] P. Richerme, Z.-X. Gong, A. Lee, C. Senko, J. Smith, M. Foss-Feig, S. Michalakis, A. V. Gorshkov, and C. Monroe, Nature **511**, 198 (2014).
- [56] P. Jurcevic, B. P. Lanyon, P. Hauke, C. Hempel, P. Zoller, R. Blatt, and C. F. Roos, Nature 511, 202 (2024).
- [57] A. S. Buyskikh, M. Fagotti, J. Schachenmayer, F. Essler, and A. J. Daley, Phys. Rev. A 93, 053620 (2016).
- [58] I. Frérot, P. Naldesi, and T. Roscilde, Phys. Rev. Lett. 120, 050401 (2018).
- [59] L. Cevolani, J. Despres, G. Carleo, L. Tagliacozzo, and L. Sanchez-Palencia, Phys. Rev. B 98, 024302 (2018).
- [60] M. K. Joshi, F. Kranzl, A. Schuckert, I. Lovas, C. Maier,

R. Blatt, M. Knap, and C. F. Roos, Science **376**, 720 (2022).

- [61] L. Colmenarez and D. J. Luitz, Phys. Rev. Res. 2, 043047 (2020).
- [62] N. Defenu, T. Donner, T. Macrì, G. Pagano, S. Ruffo, and A. Trombettoni, Rev. Mod. Phys. **95**, 035002 (2023).
- [63] N. Defenu, A. Lerose, and S. Pappalardi, Phys. Rep. 1074, 1 (2024).
- [64] M. Rigol, V. Dunjko, and M. Olshanii, Nature 452, 854 (2008).
- [65] J. M. Deutsch, Phys. Rev. A 43, 2046 (1991).
- [66] M. Srednicki, Phys. Rev. E 50, 888 (1994).
- [67] A. Elben, S. T. Flammia, H.-Y. Huang, R. Kueng, J. Preskill, B. Vermersch, and P. Zoller, Nature Rev. Phys. 5, 9 (2023).
- [68] H.-Y. Huang, R. Kueng, and J. Preskill, Nature Phys. 16, 1050 (2020).
- [69] A. Rückriegel, A. Kreisel, and P. Kopietz, Phys. Rev. B 85, 054422 (2012).
- [70] A. Lerose, J. Marino, B. Žunkovič, A. Gambassi, and A. Silva, Phys. Rev. Lett. **120**, 130603 (2018).
- [71] A. Lerose, B. Žunkovič, J. Marino, A. Gambassi, and A. Silva, Phys. Rev. B 99, 045128 (2019).
- [72] A. Lerose and S. Pappalardi, Phys. Rev. Res. 2, 012041 (2020).
- [73] See Supplemental Material (SM).
- [74] T. Holstein and H. Primakoff, Phys. Rev. 58, 1098 (1940).
- [75] I. Peschel, J. Phys. A **36**, L205 (2003).
- [76] A. Botero and B. Reznik, Phys. Rev. A 70, 052329 (2004).
- [77] L. Banchi, S. L. Braunstein, and S. Pirandola, Phys. Rev. Lett. **115**, 260501 (2015).
- [78] J. Haegeman, C. Lubich, I. Oseledets, B. Vandereycken, and F. Verstraete, Phys. Rev. B 94, 165116 (2016).
- [79] J. Haegeman, J. I. Cirac, T. J. Osborne, I. Pižorn, H. Verschelde, and F. Verstraete, Phys. Rev. Lett. 107, 070601 (2011).
- [80] B. Pirvu, V. Murg, J. I. Cirac, and F. Verstraete, New J. Phys. **12**, 025012 (2010).
- [81] I. P. McCulloch and J. J. Osborne, arXiv:2403.00562.
- [82] K. Seetharam, A. Lerose, R. Fazio, and J. Marino, Phys. Rev. B 105, 184305 (2022).
- [83] Z. Li, A. Delmonte, X. Turkeshi, and R. Fazio, Nature Comms. 16, 4329 (2025).
- [84] R. Senese, J. H. Robertson, and F. H. L. Essler, SciPost Phys. 17, 139 (2024).

Supplemental Material for "The quantum Mpemba effect in long-range spin systems"

In this supplemental material, we report some useful information complementing the main text:

- In Sec. I, we discuss the time-dependent spin wave theory employed to obtain the analytic results presented in the main text.
- In Sec. II, we give the details of the derivation of Eq. (9) of the main text.
- In Sec. III, we describe how to derive Eq. (10) of the main text and determine its first order correction.
- In Sec. IV, we explain the methods we employed to calculate numerically the time evolution of the asymmetry.

I. TIME-DEPENDENT SPIN-WAVE THEORY

Here, we describe the formalism of the time-dependent spin wave theory and derive the effective Hamiltonian (5) of the main text. We consider a *d*-dimensional N spin-*s* system that is invariant under global spin rotations around the *z*-axis and spatial translations in the spin lattice. The corresponding Hamiltonian is

$$H = -\sum_{i,j=1}^{N} J(|\mathbf{r}_{i} - \mathbf{r}_{j}|) [\hat{s}_{i}^{x} \hat{s}_{j}^{x} + \hat{s}_{i}^{y} \hat{s}_{j}^{y} + (1 - \Delta) \hat{s}_{i}^{z} \hat{s}_{j}^{z}] - h \sum_{i=1}^{N} \hat{s}_{i}^{z}, \qquad (\text{SM-1})$$

where $\hat{s}_i^{\mu} = \hat{S}_i^{\mu}/s$ are the normalized spin-*s* operators in the μ -axis, \mathbf{r}_i is the *d*-dimensional vector identifying the position of *i*-th spin, $J(|\mathbf{r}_i - \mathbf{r}_j|)$ is the strength of interactions between *i*-th and *j*-th spins, Δ is the anisotropy parameter of the interactions, and *h* is the external field in *z* direction.

We move to the rotated frame in which the expectation value of the magnetization operator, $\langle \hat{\mathbf{M}}(t) \rangle$ is always aligned with the z-axis. If we denote as θ_t and ϕ_t the polar and azimuthal angles of the magnetization at time t, the spin operators in the rotated frame are

$$\hat{S}_i^{\mu} \to \tilde{S}_i = R_t \hat{S}_i^{\mu} R_t^{\dagger}, \qquad (\text{SM-2})$$

where

$$R_t = e^{-\mathrm{i}\phi_t \hat{M}^z} e^{-\mathrm{i}\theta_t \hat{M}^y}.$$
(SM-3)

Accordingly, the Hamiltonian (SM-1) transforms into

$$H \to \tilde{H} = H + iR_t \partial_t R_t^{\dagger}.$$
 (SM-4)

Now we perform a semiclassical expansion of the spin operators \tilde{S}_i^{μ} in the Hamiltonian \tilde{H} by applying the Holstein-Primakoff transformation,

$$\tilde{S}_i^x \simeq \sqrt{\frac{s}{2}} (b_i^{\dagger} + b_i), \quad \tilde{S}_i^y \simeq i \sqrt{\frac{s}{2}} (b_i^{\dagger} - b_i), \quad \tilde{S}_i^z = s - b_i^{\dagger} b_i. \tag{SM-5}$$

Inserting Eq. (SM-5) into Eq. (SM-4) and neglecting the cubic and higher order terms in $\boldsymbol{b}_i = (b_i, b_i^{\dagger})^T$, we obtain

$$\ddot{H} \simeq H_1 + H_2 + \text{const.},$$
 (SM-6)

where

$$\sqrt{s}H_1 = \frac{1}{\sqrt{2}}\sum_{i=1}^N (h\sin\theta_t - 2\Delta\tilde{J}_0\sin\theta_t\cos\theta_t + s\sin\theta_t\partial_t\phi_t + i\partial_t\theta_t)b_i^{\dagger} + \mathbf{H.c.},$$
(SM-7)

and

$$sH_2 = -\sum_{i,j=1}^{N} \tilde{J}(|\mathbf{r}_i - \mathbf{r}_j|) \left[\left(1 - \frac{\Delta \sin^2 \theta_t}{2} \right) b_i^{\dagger} b_j - \frac{\Delta \sin^2 \theta}{2} b_i^{\dagger} b_j^{\dagger} + \text{H.c.} \right] + \sum_{i=1}^{N} (h + s\partial_t \phi_t - 2\Delta \tilde{J}_0 \cos \theta_t) \cos \theta_t b_i^{\dagger} b_i + 2\tilde{J}_0 \sum_i b_i^{\dagger} b_i.$$
(SM-8)

In these expressions, we introduced $\tilde{J}_{\mathbf{k}} = \sum_{\mathbf{r}} J(|\mathbf{r}|) e^{i\mathbf{k}\cdot\mathbf{r}}$.

Since the magnetization $\langle \hat{\mathbf{M}}(t) \rangle$ is always aligned with the z-axis in the rotated frame, its x and y components in this frame have to be zero during the time evolution, i.e., $\langle \tilde{M}^x(t) \rangle = \langle \tilde{M}^y(t) \rangle = 0$. This constraint can be satisfied by choosing θ_t and ϕ_t such that the linear term in \mathbf{b}_i in the Hamiltonian (SM-6) vanishes, i.e., $H_1 = 0$. From this condition, we obtain the equations that determine the classical trajectory of the magnetization,

$$s\partial_t \theta_t = 0, \quad s\partial_t \phi_t = 2\Delta J_0 \cos \theta - h.$$
 (SM-9)

Solving these equations with the initial conditions $(\theta_0, \phi_0) = (\theta, \phi)$, which are the polar and azimuthal angles of the initial tilted ferromagnet, cf. Eq. (1) in the main text, we obtain

$$\theta_t = \theta, \ \phi_t = (2\Delta J_0 \cos \theta - h)(t/s) + \phi.$$
 (SM-10)

The expressions above clearly show that the magnetization undergoes precession following the quench. This originates from the fact that the Hamiltonian (2) preserves the z component of the magnetization, i.e. $[H, \hat{M}^z] = 0$.

Plugging Eq. (SM-10) into Eq. (SM-6) and performing the Fourier transform, $b_{\mathbf{k}} = \sum_{i} e^{-i\mathbf{k}\cdot\mathbf{r}_{i}} b_{i}/\sqrt{N}$, we obtain the effective Hamiltonian in Eq. (5) of the main text,

$$\tilde{H} = \frac{1}{2s} \sum_{\mathbf{k}} \left\{ \xi_{\mathbf{k}} b_{\mathbf{k}}^{\dagger} b_{\mathbf{k}} + \kappa_{\mathbf{k}} b_{\mathbf{k}}^{\dagger} b_{\mathbf{k}} + \text{H.c.} \right\},$$
(SM-11)

with the definitions

$$\xi_{\mathbf{k}} = 2(\tilde{J}_{\mathbf{0}} - \tilde{J}_{\mathbf{k}}) + \tilde{J}_{\mathbf{k}} \sin^2 \theta, \ \kappa_{\mathbf{k}} = \tilde{J}_{\mathbf{k}} \Delta \sin^2 \theta.$$
(SM-12)

Within the time-dependent spin-wave theory, the dynamics of the system is described by the effective Hamiltonian (SM-11), which is quadratic in terms of the bosonic operators $\mathbf{b}_i = (b_i, b_i^{\dagger})$. Therefore, the reduced density matrix ρ_A satisfies Wick's theorem and can be univocally determined by the mean vector $\langle \mathbf{b}_i \rangle$ and the two-point correlation matrix $\Gamma_{ij} = \langle \{\mathbf{b}_i - \langle \mathbf{b}_i \rangle, \mathbf{b}_j^{\dagger} - \langle \mathbf{b}_j^{\dagger} \rangle \} \rangle$, where $i, j \in A$. We take this advantage to calculate the entanglement asymmetry. To this end, it is convenient to introduce the canonical operators

$$q_i = \frac{b_i + b_i^{\dagger}}{\sqrt{2}}, \ p_i = \frac{b_i - b_i^{\dagger}}{i\sqrt{2}},$$
 (SM-13)

which are Hermitian and satisfy the canonical commutation relations $[q_i, q_j] = [p_i, p_j] = 0$ and $[q_i, p_j] = i\delta_{i,j}$. We define in terms of them the mean vector s and the covariance matrix Σ , whose entries are given by

$$\boldsymbol{s}_{i} = \left\langle \begin{pmatrix} q_{i} \\ p_{i} \end{pmatrix} \right\rangle, \ \boldsymbol{\Sigma}_{ij} = \left\langle \left\{ \begin{cases} q_{i} - \langle q_{i} \rangle, q_{j} - \langle q_{j} \rangle \} & \{q_{i} - \langle q_{i} \rangle, p_{j} - \langle p_{j} \rangle \} \\ \{p_{i} - \langle p_{i} \rangle, q_{j} - \langle q_{j} \rangle \} & \{p_{i} - \langle p_{i} \rangle, p_{j} - \langle p_{j} \rangle \} \end{cases} \right\rangle \right\rangle.$$
(SM-14)

The covariance matrix Σ is related to the two-point correlation matrix Γ through the unitary transformation

$$\Gamma = U\Sigma U^{\dagger}, \ U = \bigoplus_{i=1}^{N_A} \frac{1}{\sqrt{2}} \begin{pmatrix} 1 & i \\ 1 & -i \end{pmatrix}.$$
 (SM-15)

Observing that q_i and p_i correspond to \tilde{S}_i^x and \tilde{S}_i^y via the Holstein-Primakoff transformation (SM-5), we obtain $s_i = \mathbf{0}$ since we have chosen (θ_t, ϕ_t) such that $\langle \tilde{S}_i^x \rangle = \langle \tilde{S}_i^y \rangle = 0$. On the other hand, the correlators in Σ involving these operators may have non-zero expectation values. In particular, the translational symmetry of the system allows us to rewrite the entries of the covariance matrix Σ in the Fourier representation,

$$\Sigma_{ij} = \frac{1}{N} \sum_{\mathbf{k}} e^{-i\mathbf{k} \cdot (\mathbf{r}_i - \mathbf{r}_j)} g_{\mathbf{k}}, \qquad (\text{SM-16})$$

where $g_{\mathbf{k}}$ is the 2 × 2 matrix whose entries are given by

$$g_{\mathbf{k}} = \begin{pmatrix} g_{\mathbf{k}}^{qq} & g_{\mathbf{k}}^{qp} \\ g_{\mathbf{k}}^{pq} & g_{\mathbf{k}}^{pp} \end{pmatrix}, \quad g_{\mathbf{k}}^{xy} = \langle \tilde{x}_{\mathbf{k}} \tilde{y}_{-\mathbf{k}} + \tilde{y}_{\mathbf{k}} \tilde{x}_{-\mathbf{k}} \rangle, \ x, y \in \{q, p\},$$
(SM-17)

and $\tilde{q}_{\mathbf{k}}$ an $\tilde{p}_{\mathbf{k}}$ are the operators

$$\tilde{q}_{\mathbf{k}} = \frac{b_{\mathbf{k}} + b_{-\mathbf{k}}^{\dagger}}{\sqrt{2}}, \quad \tilde{p}_{\mathbf{k}} = \frac{b_{\mathbf{k}} - b_{-\mathbf{k}}^{\dagger}}{\mathrm{i}\sqrt{2}}.$$
(SM-18)

According to Eq. (SM-16), all the information about ρ_A is encoded in the symbol $g_{\mathbf{k}}$. From the Heisenberg equations of motion $i\partial_t b_{\mathbf{k}} = [b_{\mathbf{k}}, \tilde{H}]$, we derive the equations describing the time evolution of $g_{\mathbf{k}}$,

$$s\partial_t g_{\mathbf{k}}^{qq} = 2(\xi_{\mathbf{k}} - \kappa_{\mathbf{k}})g_{\mathbf{k}}^{qp},\tag{SM-19}$$

$$s\partial_t g_{\mathbf{k}}^{qp} = -(\xi_{\mathbf{k}} + \kappa_{\mathbf{k}})g_{\mathbf{k}}^{qq} + (\xi_{\mathbf{k}} - \kappa_{\mathbf{k}})g_{\mathbf{k}}^{pp}, \qquad (\text{SM-20})$$

$$s\partial_t g^{pp}_{\mathbf{k}} = -2(\xi_{\mathbf{k}} + \kappa_{\mathbf{k}})g^{qp}_{\mathbf{k}}.$$
(SM-21)

In the initial tilted ferromagnetic state, we have $g_{\mathbf{k}}^{xy}(t=0) = \delta_{x,y}$. The solution of the equations with these initial conditions is

$$g_{\mathbf{k}}^{qq} = 1 - \frac{2\kappa_{\mathbf{k}}(\xi_{\mathbf{k}} - \kappa_{\mathbf{k}})}{\omega_{\mathbf{k}}^2} \sin^2\left(\frac{\omega_{\mathbf{k}}t}{s}\right),\tag{SM-22}$$

$$g_{\mathbf{k}}^{qp} = -\frac{2\kappa_{\mathbf{k}}}{\omega_{\mathbf{k}}} \sin\left(\frac{\omega_{\mathbf{k}}t}{s}\right) \cos\left(\frac{\omega_{\mathbf{k}}t}{s}\right),\tag{SM-23}$$

$$g_{\mathbf{k}}^{pp} = 1 + \frac{2\kappa_{\mathbf{k}}(\xi_{\mathbf{k}} + \kappa_{\mathbf{k}})}{\omega_{\mathbf{k}}^2} \sin^2\left(\frac{\omega_{\mathbf{k}}t}{s}\right),\tag{SM-24}$$

where $\omega_{\mathbf{k}} = \sqrt{\xi_{\mathbf{k}}^2 - \kappa_{\mathbf{k}}^2}$. The each entry of Σ and, accordingly, that of Γ , is calculated by inserting Eqs. (SM-22), (SM-23), and (SM-24) into Eq. (SM-16). We can also obtain from the previous expressions the mode occupation number of spin waves, reported in Eq. (8) of the main text,

$$n_{\mathbf{k}}(t) = \frac{g_{\mathbf{k}}^{qq} + g_{\mathbf{k}}^{pp} - 2}{4} = \frac{\kappa_{\mathbf{k}}^2}{\omega_{\mathbf{k}}^2} \sin^2\left(\frac{\omega_{\mathbf{k}}t}{s}\right).$$
 (SM-25)

II. DERIVATION OF EQ. (9)

Here, we derive the analytic expressions for the entanglement asymmetry given in Eq. (9) of the main text by applying bosonic Gaussian state techniques. To exploit the Gaussianity of ρ_A in calculating the entanglement asymmetry, we first rewrite Eq. (3) of the main text using the Fourier representation of the projection operator,

$$\Pi_m = \int_{-\pi}^{\pi} \frac{\mathrm{d}\alpha}{2\pi} e^{\mathrm{i}\alpha(\hat{M}_A^z - m)},\tag{SM-26}$$

as

$$\Delta S_A = -\log\left(\int_{-\pi}^{\pi} \frac{\mathrm{d}\alpha}{2\pi} \frac{Z(\alpha)}{Z(0)}\right),\tag{SM-27}$$

where $Z(\alpha)$ is the charged moment, defined as

$$Z(\alpha) = \operatorname{Tr}_{A} \left[\rho_{A} e^{i\alpha \hat{M}_{A}^{z}} \rho_{A} e^{-i\alpha \hat{M}_{A}^{z}} \right].$$
(SM-28)

If we rewrite the subsystem magnetization \hat{M}_A^z in the rotated frame, it reads

$$\hat{M}_A^z = \sum_{i \in A} (\tilde{S}_i^z \cos \theta - \tilde{S}_i^x \sin \theta).$$
(SM-29)

Applying the Holstein-Primakoff transformation (SM-5) in Eq. (SM-29), we obtain

$$\hat{M}_A^z \simeq -s \cos \theta \sum_{i \in A} \left[\left(\frac{q_i}{\sqrt{2s}} + \frac{\tan \theta}{\sqrt{2}} \right)^2 + \frac{p_i^2}{2s} - 1 - \frac{\tan^2 \theta}{2} - \frac{1}{2s} \right].$$
(SM-30)

Introducing the displacement operator

$$D_A = \exp\left(-i\sqrt{\frac{s}{2}}\tan\theta\sum_{i\in A}p_i\right),\tag{SM-31}$$

it diagonalizes \hat{M}_A^z as

$$\hat{M}_{A}^{z} = D_{A}^{\dagger} \tilde{M}_{A}^{z} D_{A} + N_{A} \left[\left(s + \frac{1}{2} \right) \cos \theta + s \frac{\sin^{2} \theta}{2 \cos \theta} \right] I, \qquad (\text{SM-32})$$

where

$$\tilde{M}_{A}^{z} = -\frac{\cos\theta}{2} \sum_{i \in A} (q_{i}^{2} + p_{i}^{2}).$$
(SM-33)

Applying the result in Eq. (SM-32) in Eq. (SM-28), the charged moment can be written as

$$Z(\alpha) \simeq \operatorname{Tr}_{A}[\rho_{A,\alpha}\rho_{A,-\alpha}]. \tag{SM-34}$$

where $\rho_{A,\pm\alpha}$ stand for

$$\rho_{A,\pm\alpha} = e^{\pm i\frac{\alpha\cos\theta}{2}\hat{n}_A} D_A \rho_A D_A^{\dagger} e^{\mp i\frac{\alpha\cos\theta}{2}\hat{n}_A}, \qquad (\text{SM-35})$$

and

$$\hat{n}_A = \sum_{i \in A} b_i^{\dagger} b_i. \tag{SM-36}$$

Note that $\rho_{A,\pm\alpha}$ are also Gaussian states because D_A is a Gaussian operator and \hat{n}_A is quadratic in b_i . Therefore, Eq. (SM-35) shows that, in the time-dependent spin wave approximation, the charged moment $Z(\alpha)$ corresponds to the overlap between two bosonic Gaussian states. As explicitly shown in Appendix B of Ref. [37], this property allows us to derive, applying the Wigner function formalism, an explicit expression of the charged moment (SM-35) in terms of the mean vector $s_{\pm\alpha}$ and the covariance matrix $\Sigma_{\pm\alpha}$ of $\rho_{A,\pm\alpha}$,

$$\frac{Z(\alpha)}{Z(0)} = e^{-N_A F(\alpha)} \tag{SM-37}$$

where

$$N_A F(\alpha) = (\mathbf{s}_{\alpha} - \mathbf{s}_{-\alpha})^T (\Sigma_{\alpha} + \Sigma_{-\alpha})^{-1} (\mathbf{s}_{\alpha} - \mathbf{s}_{-\alpha}) + \frac{1}{2} \log \left(\det \left[\frac{\Sigma_{\alpha} + \Sigma_{-\alpha}}{2\Sigma} \right] \right).$$
(SM-38)

The entries of \boldsymbol{s}_{α} and $\boldsymbol{\Sigma}_{\alpha}$ are

$$[\mathbf{s}_{\alpha}]_{i} = \sqrt{s} \tan \theta \begin{pmatrix} \cos(\alpha \cos \theta/2) \\ \sin(\alpha \cos \theta/2) \end{pmatrix}, \quad [\Sigma_{\alpha}]_{ij} = e^{-i\sigma_{y}\alpha \cos \theta/2} \Sigma_{ij} e^{i\sigma_{y}\alpha \cos \theta/2}. \tag{SM-39}$$

Inserting Eq. (SM-37) in Eq. (SM-27), we obtain

$$\Delta S_A = -\log\left(\int_{-\pi}^{\pi} \frac{\mathrm{d}\alpha}{2\pi} e^{-N_A F(\alpha)}\right). \tag{SM-40}$$

For $N_A \gg 1$, the integral in α can be evaluated using the saddle point approximation. The saddle point condition for the integrand, $\partial_{\alpha}F(\alpha) = 0$, yields the saddle point at $\alpha = 0$ and, therefore, the integral in Eq. (SM-40) can be approximated as

$$\Delta S_A \simeq -\log\left(\int_{-\infty}^{\infty} \frac{\mathrm{d}\alpha}{2\pi} e^{-\frac{N_A \alpha^2}{2} [\partial_{\alpha}^2 F(\alpha)]_{\alpha=0}}\right),\tag{SM-41}$$

where $[\partial_{\alpha}^2 F(\alpha)]_{\alpha=0}$ in the leading order in N_A reads

$$[\partial_{\alpha}^2 F(\alpha)]_{\alpha=0} \simeq \frac{s \sin^2 \theta(\boldsymbol{v}^T \boldsymbol{\Sigma}^{-1} \boldsymbol{v})}{N_A}, \qquad (\text{SM-42})$$

with $\boldsymbol{v} = (0, 1, 0, 1, ..., 0, 1)^T$. Within this approximation, the integral in Eq. (SM-41) can be calculated by the standard Gaussian integration techniques, resulting in

$$\Delta S_A \simeq \frac{1}{2} \ln \left(2\pi s \sin^2 \theta [\boldsymbol{v}^T \Sigma^{-1} \boldsymbol{v}] \right).$$
(SM-43)

Recalling $\Gamma = U\Sigma U^{\dagger}$, where U is given in Eq. (SM-15), one finds that Eq. (SM-43) is equal to Eq. (9) of the main text.

III. DERIVATION OF EQ. (10)

Here, we derive Eq. (10) of the main text from Eq. (SM-43), identifying the explicit form of the sub-leading term of order $O(n_{\mathbf{k}\neq 0}/n_{\mathbf{0}})$.

Let us first decompose the covariance matrix Σ into the contributions of $\mathbf{k} = \mathbf{0}$ and $\mathbf{k} \neq \mathbf{0}$ modes as

$$\Sigma = \Sigma^{(\mathbf{0})} + \Sigma^{(\mathbf{k}\neq\mathbf{0})},\tag{SM-44}$$

where the entries of $\Sigma^{(0)}$ and $\Sigma^{(\mathbf{k}\neq\mathbf{0})}$ are given by

v

$$\Sigma_{ij}^{(\mathbf{0})} = \begin{pmatrix} \delta_{i,j} & -\frac{2\kappa_0 t}{sN} \\ -\frac{2\kappa_0 t}{sN} & \delta_{i,j} + N \left(\frac{2\kappa_0 t}{sN}\right)^2 \end{pmatrix}, \quad \Sigma_{ij}^{(\mathbf{k}\neq\mathbf{0})} = \frac{1}{N} \sum_{\mathbf{k}\neq\mathbf{0}} e^{-i\mathbf{k}\cdot(\mathbf{r}_i - \mathbf{r}_j)} (g_{\mathbf{k}} - I).$$
(SM-45)

Since the mode $\mathbf{k} = \mathbf{0}$ is dominant except at short times as shown in Eq. (12), we expand $\boldsymbol{v}^T \Sigma^{-1} \boldsymbol{v}$ in terms of $\Sigma^{(\mathbf{k}\neq\mathbf{0})}$ as follows

$${}^{T}\Sigma^{-1}\boldsymbol{v} = \boldsymbol{v}^{T}(I + [\Sigma^{(0)}]^{-1}\Sigma^{(\mathbf{k}\neq\mathbf{0})})^{-1}(\Sigma^{(0)})^{-1}\boldsymbol{v}$$

= $\boldsymbol{v}^{T}(\Sigma^{(0)})^{-1}\boldsymbol{v} - \boldsymbol{v}^{T}(\Sigma^{(0)})^{-1}\Sigma^{(\mathbf{k}\neq\mathbf{0})}(\Sigma^{(0)})^{-1}\boldsymbol{v} + O[(\Sigma^{(\mathbf{k}\neq\mathbf{0})})^{2}].$ (SM-46)

By simple algebra, one finds that the inverse of $\Sigma^{(0)}$ is

$$[\Sigma^{(\mathbf{0})}]_{ij}^{-1} = \begin{pmatrix} \delta_{i,j} + \frac{4n_{\mathbf{0}}f_A}{N[1+4n_{\mathbf{0}}f_A(1-f_A)]} & \frac{2\kappa_{\mathbf{0}}t}{sN[1+4n_{\mathbf{0}}f_A(1-f_A)]} \\ \frac{2\kappa_{\mathbf{0}}t}{sN[1+4n_{\mathbf{0}}f_A(1-f_A)]} & \delta_{i,j} - \frac{4n_{\mathbf{0}}f_A}{N[1+4n_{\mathbf{0}}f_A(1-f_A)]} \end{pmatrix},$$
(SM-47)

where $n_0 = \kappa_0^2 (t/s)^2$ is the number of spin waves with zero momentum. Inserting Eq. (SM-47) into Eq. (SM-46), we obtain

$$v^T \Sigma^{-1} v \simeq \frac{N_A (1 + X_A)}{1 + 4n_0 f_A (1 - f_A)}.$$
 (SM-48)

Here, X_A is the contribution of the $\mathbf{k} \neq \mathbf{0}$ modes and is specifically given by

$$X_{A} = \frac{f_{A}}{1 + 4n_{0}f_{A}(1 - f_{A})} \sum_{\mathbf{k}\neq\mathbf{0}} \left|\delta_{\mathbf{k},\mathbf{0}}^{A}\right| \left[\frac{4n_{0}f_{A}^{2}\kappa_{\mathbf{k}}(\xi_{\mathbf{k}} - \kappa_{\mathbf{k}})}{\omega_{\mathbf{k}}^{2}}\sin^{2}\left(\frac{\omega_{\mathbf{k}}t}{s}\right) + \frac{2\kappa_{0}\kappa_{\mathbf{k}}f_{A}(t/s)}{\omega_{\mathbf{k}}}\sin\left(\frac{\omega_{\mathbf{k}}t}{s}\right)\cos\left(\frac{\omega_{\mathbf{k}}t}{s}\right) - \frac{\kappa_{\mathbf{k}}(\xi_{\mathbf{k}} + \kappa_{\mathbf{k}})}{\omega_{\mathbf{k}}^{2}}\sin^{2}\left(\frac{\omega_{\mathbf{k}}t}{s}\right)\right], \quad (\text{SM-49})$$

with $\delta_{\mathbf{k},\mathbf{0}}^A = N_A^{-1} \sum_{i \in A} e^{i\mathbf{k}\cdot\mathbf{r}_i}$. Applying Eq. (SM-48) in Eq. (SM-43) and expanding the latter in terms of X_A , we find

$$\Delta S_A \simeq \frac{1}{2} \ln \left(\frac{2s N_A \sin^2 \theta}{1 + 4n_0 f_A (1 - f_A)} \right) + X_A.$$
(SM-50)

This is Eq. (10) of the main text. Note that X_A corresponds to the unspecified $O(n_{\mathbf{k}\neq\mathbf{0}}/n_{\mathbf{0}})$ term in that equation, which can be explicitly computed using Eq. (SM-49). In Fig. 2 of the main text, we compared Eq. (SM-50), excluding the term X_A , with quasi-exact results obtained from *ab initio* numerical calculations (see the next section). We attributed the deviations at short times to the neglect of the contribution X_A . In Fig. SM-1, we now compare the analytic prediction (SM-50) including the term X_A with the numerical results (for two different elections of the bond dimension), showing a good agreement between them even at short times.

IV. NUMERICAL METHODS FOR THE LONG-RANGE XXZ SPIN CHAIN WITH POWER-LAW DECAYING COUPLINGS

Here, we provide the details of the numerical calculation of the entanglement asymmetry in the one-dimensional long-range XXZ Hamiltonian with power-law decaying couplings,

$$H_{\rm XXZ} = -\sum_{i \neq j} \frac{\hat{\sigma}_i^x \hat{\sigma}_j^x + \hat{\sigma}_i^y \hat{\sigma}_j^y + (1 - \Delta) \hat{\sigma}_i^z \hat{\sigma}_j^z}{\left|\mathbf{r}_i - \mathbf{r}_j\right|^{\alpha} K},\tag{SM-51}$$

where $\hat{\sigma}_i^{\mu}$ are the standard Pauli matrices on the *i*-th site and $K = N^{-1} \sum_{i \neq j} |\mathbf{r}_i - \mathbf{r}_j|^{-\alpha}$ is the Kac rescaling factor. We first describe the exact diagonalization (ED) for the case of long-range interaction limit $\alpha = 0$ and then the matrix-product-state time-dependent-variational-principle (MPS-TDVP) method for $\alpha > 0$.

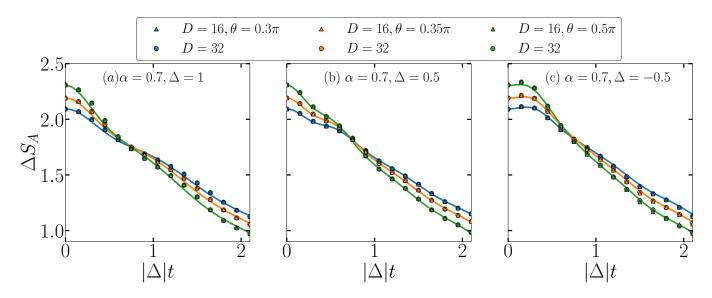


FIG. SM-1. Time evolution of the entanglement asymmetry calculated with the MPS-TDVP algorithm for maximal bonddimension D = 16 (triangles) and D = 32 (circles). The solid lines are the analytic prediction (SM-50) of the spin-wave theory taking into account the contributions of the $\mathbf{k} \neq \mathbf{0}$ modes, contained in the X_A term. We set N = 128 and $N_A = 32$ in all the plots.

A. Exact Diagonalization for $\alpha = 0$

In the long-range interaction limit $\alpha \to 0$, the Hamiltonian (SM-51) can be written in terms of total magnetization operators as

$$H_{\rm XXZ} = \frac{4\Delta(\hat{M}^z)^2}{N} - \frac{4\hat{\mathbf{M}}^2}{N}.$$
 (SM-52)

Since the initial-tilted ferromagnetic state (1) is an eigenstate of $\hat{\mathbf{M}}^2$ and $[H_{XXZ}, \hat{\mathbf{M}}^2] = 0$, $\hat{\mathbf{M}}^2$ is conserved during the dynamics. We thus neglect $\hat{\mathbf{M}}^2$ in Eq. (SM-52) in the following.

It is convenient to introduce the computational basis $|\mathbf{n}\rangle = \bigotimes_{i=1}^{N} |n_i\rangle$ $(n_i = 0, 1)$ such that $\hat{\sigma}_i^z |\mathbf{n}\rangle = (-1)^{n_i} |\mathbf{n}\rangle$. In that basis, the tilted-ferromagnetic state can be expanded as

$$|\Psi_0\rangle = \sum_{m=0}^{N} \cos^m(\theta/2) \sin^{N-m}(\theta/2) \sum_{|\mathbf{n}|=N-m} |\mathbf{n}\rangle$$
(SM-53)

$$=\sum_{m=0}^{N}\sqrt{\binom{N}{m}}\cos^{m}(\theta/2)\sin^{N-m}(\theta/2)\left|m-N/2\right\rangle,$$
(SM-54)

where

$$|m - N/2\rangle = {\binom{N}{m}}^{-1/2} \sum_{|\mathbf{n}|=N-m} |\mathbf{n}\rangle$$
 (SM-55)

is the simultaneous eigenstate of \hat{M}^z and $\hat{\mathbf{M}}^2$ with eigenvalues m - N/2 and N/2(N/2+1), respectively. Multiplying the time-evolution operator $e^{-i\frac{\Delta t}{N}(\hat{M}^z)^2}$ to Eq. (SM-54), we obtain the explicit form of the time-evolved state

$$|\Psi_t\rangle = \sum_{m=0}^N \sqrt{\binom{N}{m}} e^{-i\frac{4\Delta t}{N} \left(m - \frac{N}{2}\right)^2} \cos^m(\theta/2) \sin^{N-m}(\theta/2) \left|m - N/2\right\rangle.$$
(SM-56)

To calculate the reduced density matrix ρ_A , we need to perform on Eq. (SM-56) the partial trace over the Hilbert

space for the complement of A. To this end, we decompose $|n - N/2\rangle$ in Eq. (SM-56) as

$$|n-N/2\rangle = \sum_{n_A=0}^{N_A} \sqrt{\frac{\binom{N_A}{n_A}\binom{N_{\bar{A}}}{n_{\bar{A}}}}{\binom{N}{n}}}{\binom{N}{n}}} |n_A - N_A/2\rangle \otimes |n_{\bar{A}} - N_{\bar{A}}/2\rangle, \qquad (\text{SM-57})$$

where $N_{\bar{A}} = N - N_A$, $n_A = n - n_{\bar{A}}$, and $|n_{A(\bar{A})} - N_{A(\bar{A})}/2\rangle$ is the eigenstate of $\hat{M}^z_{A(\bar{A})} = \sum_{i \in A(\bar{A})} \hat{S}^z_i$ with eigenvalues $n_{A(\bar{A})} - N_{A(\bar{A})}/2$. Inserting Eq. (SM-57) into Eq. (SM-56) and taking the partial trace, we obtain

$$\rho_A(t) = \sum_{n_{\bar{A}}=0}^{N_{\bar{A}}} \left\langle n_{\bar{A}} - N_{\bar{A}} | \Psi_t \right\rangle \left\langle \Psi_t | n_{\bar{A}} - N_{\bar{A}} \right\rangle, \tag{SM-58}$$

$$=\sum_{n_A,n_A'=0}^{N_A} C_{n_A,n_A'}(t,\theta) \left| n_A - N_A/2 \right\rangle \left\langle n_A' - N_A/2 \right|, \qquad (\text{SM-59})$$

where

$$C_{n_A,n'_A}(t,\theta) = \sum_{n,n'=0}^{N} \delta_{n-n_A,n'-n'_A} \cos^{n+n'}(\theta/2) \sin^{N-n-n'}(\theta/2) \times e^{-\frac{4i\Delta t}{N} [(n-N/2)^2 - (n'-N/2)^2]} \sqrt{\binom{N_A}{n_A} \binom{N_A}{n'_A} \binom{N-N_A}{n-n_A} \binom{N-N_A}{n'-n'_A}}.$$
 (SM-60)

This expression allows us to easily calculate the symmetrized reduced density matrix, $\tilde{\rho}_A = \sum_m \Pi_m \rho_A \Pi_m$ where Π_m is the projection onto the eigenspace of \hat{M}_A^z with eigenvalue m. We obtain

$$\tilde{\rho}_A(t) = \sum_{n_A=0}^{N_A} C_{n_A, n_A}(t, \theta) \left| n_A - N_A/2 \right\rangle \left\langle n_A - N_A/2 \right|.$$
(SM-61)

Plugging Eqs. (SM-59) and (SM-61) into Eq. (3) of the main text, we finally arrive at

$$\Delta S_A(t) = \ln \left(\frac{\sum_{n_A, n_A'=0}^{N_A} C_{n_A, n_A'}(t, \theta) C_{n_A', n_A}(t, \theta)}{\sum_{n_A=0}^{N_A} C_{n_A, n_A}(t, \theta)^2} \right).$$
(SM-62)

This formula is exact at any t. The symbols in Fig. 2 (a) of the main text are obtained by computing numerically Eq. (SM-62).

B. Matrix-Product-State Time-Dependent-Variational-Principle for $\alpha > 0$

For spatially decaying interactions ($\alpha > 0$), we use the MPS-TDVP algorithm [78, 79], which yields quasi-exact time evolution for long-range systems. To handle algebraically decaying interactions, we approximate the corresponding matrix-product operator (MPO) as a sum of MPOs for exponentially decaying interactions, adapting a technique from Ref. [80]. This approximation leverages the periodicity of the interaction strength, $f(l) = |\mathbf{r}_i - \mathbf{r}_{i+l}|^{-\alpha}/K = f(l+N)$, allowing its representation as a sum of exponentials with imaginary exponents. We set the relative tolerance for this approximation as 10^{-10} , which requires a MPO bond dimension of order O(N).

Setting a threshold D for the MPS bond dimension, we use the hybrid MPS-TDVP scheme depending on whether the dimension of each bond is larger than D or not: For bonds with dimension below D, we use the two-site MPS-TDVP scheme with randomized singular-value decomposition [81], truncating Schmidt coefficients smaller than 10^{-10} , while for bonds with dimension larger than D, we employ the standard single-site MPS-TDVP [78]. We subsequently increase D until the entanglement asymmetry converges within the desired time window (see Fig. SM-1). The convergence is already achieved for D = 32, which is the value used to calculate the results shown in Fig. 2 (b)-(d) of the main text.