FIFA: Unified Faithfulness Evaluation Framework for Text-to-Video and Video-to-Text Generation

Liqiang Jing¹, Viet Lai², Seunghyun Yoon², Trung Bui², Xinya Du¹

¹University of Texas at Dallas, ²Adobe Research jingliqiang6@gmail.com, xinya.du@utdallas.edu

Abstract

Video Multimodal Large Language Models (VideoMLLMs) have achieved remarkable progress in both Video-to-Text and Text-to-Video tasks. However, they often suffer from hallucinations, generating content that contradicts the visual input. Existing evaluation methods are limited to one task (e.g., V2T) and also fail to assess hallucinations in openended, free-form responses. To address this gap, we propose FIFA, a unified FaIthFulness evAluation framework that extracts comprehensive descriptive facts, models their semantic dependencies via a Spatio-Temporal Semantic Dependency Graph, and verifies them using VideoQA models. We further introduce Post-Correction, a tool-based correction framework that revises hallucinated content. Extensive experiments demonstrate that FIFA aligns more closely with human judgment than existing evaluation methods, and that Post-Correction effectively improves factual consistency in both text and video generation. Our code is available at https://github. com/du-nlp-lab/FIFA.

1 Introduction

Video Multimodal Large Language Models (VideoMLLMs) (Maaz et al., 2024; Zhang et al., 2023) have demonstrated impressive performance across a wide range of video tasks, such as Videoto-Text (V2T) (Yan et al., 2021) and Text-to-Video (T2V) (Brooks et al., 2024). Although VideoM-LLMs have demonstrated remarkable performance, they are often susceptible to hallucinations, *i.e.*, the fabricated or inaccurate content generation (Wang et al., 2024). Such hallucinations pose serious risks, potentially leading to misinformation and safety concerns, and ultimately undermining the reliability of these models in real-world applications. Despite the criticality of this issue, limited research has focused specifically on hallucination in VideoMLLMs (Li et al., 2024a). Existing studies

mainly leveraged existing Video Question Answering (VideoQA) datasets or constructed specialized datasets for hallucination evaluation in VideoM-LLMs (Wang et al., 2024; Li et al., 2024a).

Although multiple works have worked on hallucination evaluation in VideoMLLMs, existing efforts are relatively isolated and face notable limitations. **First**, most approaches are restricted to simplified evaluation settings, such as binary-labeled VideoQA (Wang et al., 2024). As a result, they fail to address hallucinations in complex, free-form, and long-form responses to open-ended questions, scenarios that more accurately reflect real-world usage. **Second**, current research predominantly targets the V2T models (Li et al., 2024a; Wang et al., 2024), while overlooking T2V generation. Despite their significance to the development of general artificial intelligence, hallucinations in video generation tasks remain an underexplored issue.

To develop a unified evaluation framework for both T2V and V2T tasks involving free-form questions, we resort to decomposition-based evaluation methods, which first break down a response into smaller atomic information units (*i.e.*, atomic facts) and then verify each unit individually. However, designing such a framework for VideoMLLMs is non-trivial due to the following three challenges:

• Full Semantic Coverage: On the one hand, the existing work focuses on static scenes (Jing et al., 2024; Hu et al., 2023), overlooking the hallucination in video dynamic scenes, such as temporal hallucination. On the other hand, they typically rely on atomic units, which may fail to capture the full meaning, potentially overlooking hallucinations during video-related tasks. For example, for the V2T task, consider a video where "*There are two people, one is wearing red clothes and the other is wearing a blue hat.*", The predicted video description is "*There are two people; one is wearing red clothes and a blue hat.*" When decomposed into atomic information units such as

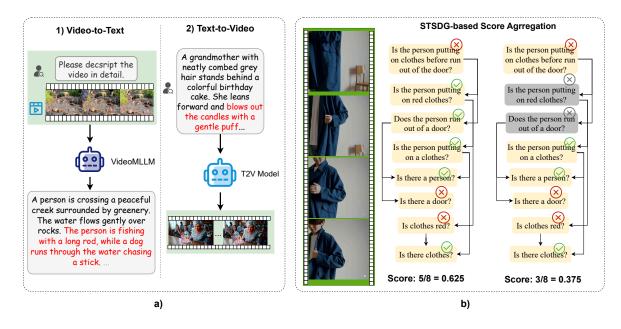


Figure 1: a) Illustration of the V2T and T2V tasks. The content in red font denotes hallucinated content. b) Illustration of Spatio-Temporal Semantic Dependency Graph-based Score Aggregation.

"two people", "red clothes", "blue hat", "one person wears red clothes", and "one person wears a blue hat", each individual unit might appear faithful compared to video content. However, the predicted video description contains a hallucination: it incorrectly attributes both the red clothes and the blue hat to the same person. This inter-fact contradiction is missed in the evaluation process. There are also similar situations in the T2V task.

- Dependency Between Information Units: In the video-related task, the correctness of facts derived from text tends to depend on the others. For instance, the statement "*The dog is white*" presumes that "*There is a dog*" is true. If the model hallucinates the existence of a dog, then any attributes ascribed to it, such as color—are also hallucinated by implication. Without explicitly modeling these dependencies, the evaluation may produce inconsistencies. For example, if "*There is a dog*" is (correctly) identified as hallucinated, yet "*The dog is white*" is (incorrectly) judged as faithful, the evaluation fails to capture the inherent dependency between the two facts.
- Complexity of Responses: Unlike closeddomain tasks such as binary VideoQA (Li et al., 2024a), answering open-ended video-related questions often requires not only describing visual content but also providing analytical reasoning that incorporates external commonsense

knowledge. These subjective or abstract elements go beyond direct observation and can confound factuality judgments if not properly separated from descriptive content. Failing to distinguish between analytical and descriptive content inevitably distracts the factual measurement.

To tackle the above challenges, we propose FIFA, a unified faithfulness metric for T2V and V2T with a Spatio-Temporal Semantic Dependency Graph. FIFA first extracts a comprehensive set of facts from the generated text or text instruction, including both atomic facts (including temporal hallucinations) and event-level facts (a kind of composite fact including all associated atomic facts/information of core objects in an event) that better captures the full semantics of the text. We instruct LLMs to extract only descriptive facts to avoid evaluation bias caused by subjective or analytical content. Subsequently, we construct a Directed Acyclic Graph (DAG), the Spatio-Temporal Semantic Dependency Graph (STSDG), by linking fact pairs that exhibit semantic dependency relationships. Next, we transform the extracted facts into questions and utilize state-of-the-art VideoQA models to answer them based on the given video content. Finally, we aggregate the verification results of all questions using the constructed STSDG to derive the overall faithfulness score. These dependencies ensure the consistency that if the answer to a prerequisite question is negative, all downstream questions that depend on it are skipped during evaluation, thus preventing invalid fact verification and ensuring reliable scoring.

To evaluate FIFA, we conduct human annotation to assess hallucinations in both T2V and V2T tasks. We then compute the correlations between human judgments and various baseline methods. FIFA yields the highest correlation with human evaluations compared to existing metrics across T2V and V2T tasks. To further validate the key components of FIFA, we construct several dedicated evaluation sets targeting different stages of the pipeline, including Fact Extraction, Fact-to-Question Generation, VideoQA, and Dependency Generation. In addition, we introduce a unified correction framework, Post-Correction, which could utilize our Post-Correction intermediate evaluation results to mitigate hallucinations in both generated video and text outputs. Extensive experiments confirm the effectiveness of our full pipeline in enhancing the factuality and reliability of generated content.

Our contributions are summarized as: 1) To the best of our knowledge, we are the first to propose a unified evaluation metric that jointly addresses both Video-to-Text and Text-to-Video tasks. 2) We construct a STSDG to explicitly model dependencies between a comprehensive set of facts, thereby enhancing the robustness and reliability of the evaluation process. 3) We are the first to develop a unified correction framework, Post-Correction, which can identify hallucinated content and revise it to improve the factual consistency of both generated text and video. 4) We conduct comprehensive experiments, and the results demonstrate the effectiveness of both our proposed FIFA metric and the hallucination mitigation strategy. 5) We created a human-annotated dataset that could facilitate future research on video-based multimodal hallucination and faithfulness evaluation.

2 Related Work

Video-to-Text Generation. Video-ChatGPT (Maaz et al., 2024) applies spatial-temporal pooling to extract relevant video features, while Video-LLaMA (Zhang et al., 2023) introduces a Video Q-Former to summarize frame-level information. Vista-LLaMA (Ma et al., 2024) enhances the alignment between visual and language modalities by maintaining equal attention distances and further proposes a temporal Q-Former for temporal reasoning. LLaMA-VID (Li et al., 2024b), on the other hand, adopts a dual-token design, assigning each frame both a context and a content token, which aids in modeling long-range temporal dependencies. Despite their promising results on several benchmarks, these models still exhibit hallucinations (Wang et al., 2024).

Text-to-Video Generation. Early studies such as TGANs-C (Pan et al., 2017) and VQ-VAE (van den Oord et al., 2017) generate short videos with some temporal coherence. Diffusion-based model, e.g., VDM (Ho et al., 2022), MagicVideo (Zhou et al., 2022), PixelDance (Zeng et al., 2024), and VideoCrafter2 (Chen et al., 2024a), leverage latent diffusion and temporal attention to generate high-fidelity videos with improved temporal consistency. In parallel, autoregressive transformers (Vaswani et al., 2023), such as NUWA (Wu et al., 2022a), Phenaki (Villegas et al., 2023), and VideoGPT (Yan et al., 2021), model video sequences as discrete latent tokens, allowing better handling of temporal structure and long-context reasoning. While these methods have greatly improved video generation quality, they often produce hallucinated content, including objects, attributes, or actions that do not faithfully reflect the input prompt. This hallucination issue presents a serious challenge for practical applications where semantic consistency and factual grounding are essential (Wu et al., 2024; Zheng et al., 2025).

MLLM Hallucination. Hallucination is a persistent issue in large language models (LLMs) (Huang et al., 2023) and MLLM (Zhang et al., 2023). Early studies primarily focus on hallucinations in image-related tasks (Jing et al., 2024; Hu et al., 2023; Cho et al., 2024; Liu et al., 2024a). For example, Woodpecker (Yin et al., 2024) refines generated responses using additional visual evidence. Similarly, Volcano (Lee et al., 2024) employs a self-refinement pipeline comprising critique, revision, and decision phases to enhance the factual accuracy of model outputs. Recently, the research community has investigated hallucination evaluation for video-related tasks (Zheng et al., 2025; Ullah and Mohanta, 2022; Zhang et al., 2024; Rawte et al., 2024; Li et al., 2024a; Wang et al., 2024). Different from them, we propose a unified reference-free faithfulness evaluation framework with a spatio-temporal semantic dependency graph for both V2T and T2V. We also propose a Post-Correction method to mitigate the hallucination in the generated video and text.

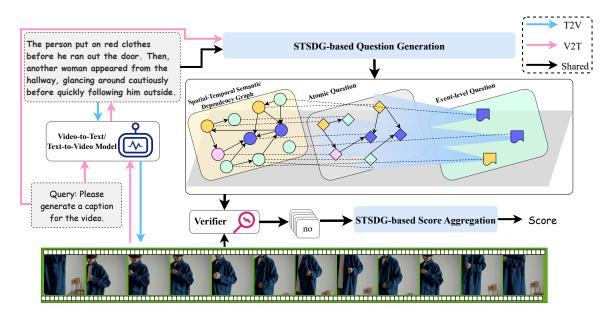


Figure 2: Illustration of our proposed FIFA metric. The blue arrows represent the information flow for T2V, the pink arrows represent the flow for V2T, and the black arrows are shared information pathways of both tasks.

3 Unified Fine-grained Faithfulness Evaluation Framework

This section presents a unified fine-grained faithfulness evaluation metric with STSDG. This metric evaluates the fine-grained hallucination in T2V and V2T models. Specifically, our FIFA consists of three components: STSDG-based Question Generation, Fact Verification, and STSDG-based Score Aggregation (See Figure 2).

3.1 Unified Faithfulness Evaluation Problem Formulation

Tasks. Firstly, we formulated the text-to-video task and the video-to-text task. 1) **Video-to-Text.** Given an input video V_t and a corresponding query Q, the video-to-text task aims to generate a response T_t from a large-scale video-language model \mathcal{M}_t as follows: $\mathcal{M}_t(V_t, T_p) \to T_t$. 2) **Text-to-Video.** Given an input text T_v , the text-to-video task aims to generate a video V_v from a large-scale video generation model \mathcal{M}_v as follows: $\mathcal{M}_v(T_v) \to V_v$.

Unified Evaluation Metric. Our goal is to develop a novel unified faithfulness metric, which necessitates the check of each video-text pair a = (V, T), wherein V denotes either the visual input provided to a large video-language model, or the visual output synthesized by a large video generation model. Formally, the faithfulness score is defined as follows, $f = \mathcal{F}(V, T, Q)$, where f is a scalar ranging from 0.0 to 1.0-higher values indicate greater faithfulness and fewer hallucinations

in the model output. $\mathcal{F}(\cdot)$ is the faithfulness estimation, which takes video, text, and input query (V, T, Q) or video and text (V, T) as inputs. $Q = \phi$ for the text-to-video task. Importantly, we make the proposed evaluation approach reference-free, meaning it does not rely on ground-truth annotations or human-written answers, making it broadly applicable across diverse video-based tasks.

3.2 STSDG-based Question Generation

We introduce how we generate various questions and the STSDG, as shown in Figure 3.

3.2.1 Extensive Semantic Fact Extraction

To enable fine-grained faithfulness evaluation, we introduce an extensive semantic fact extraction module that segments the response into atomic factual units. Inspired by prior works (Min et al., 2023), we define an atomic fact as the smallest indivisible unit of meaning. Furthermore, in the context of T2V and V2T, we categorize atomic facts as entities, attributes, relations, or scenes. This granularity ensures that each piece of information can be individually assessed for accuracy without interference from unrelated content. Specifically: Entity facts express the presence or absence of specific objects, including a whole entity or part of an entity(e.g., door, man, and tree). Attribute facts refer to object characteristics, including type, material, count, color, shape, texture, and size (e.g., wooden door and red chair). Relation facts describe interactions or spatial-temporal relationships

between entities, including spatial relation, action, and temporal relation (*e.g.*, the man picks up the book). **Scene** facts reflect global properties of the scene, such as lighting condition (e.g., bright lighting), overall composition, or atmosphere (*e.g.*, the atmosphere looks happy).

To evaluate the hallucination precisely, another principle is full semantic coverage: all contents of possible hallucination for the prompt, and only the contents of the prompt, should be represented by the generated questions. However, only these kinds of hallucinations are sometimes not enough to demonstrate real faithfulness for text-video pairs. Just as we mentioned in the example in the introduction. Therefore, we additionally introduce another type of fact: the event-level fact.

Event-level facts are composite facts capturing high-level semantics that cannot be expressed by a single atomic fact alone. An event-level fact involves multiple core objects (typically an action or relation). Then, all associated semantic information about these core objects, such as their attributes, states, locations, or other relations, is integrated into a single holistic fact. This abstraction allows for disambiguation and full interpretation of complex visual events, which would otherwise be underspecified using only atomic facts. Start with an atomic fact (e.g., a person runs out of a *door*), and enrich it by aggregating other atomic facts associated with each object in that atomic fact (e.g., "The person looks sad" and "The door is green") into one comprehensive fact (e.g., a sad person runs out of a green door). These facts are designed to cover the full meaning of a text, especially when multiple entities, relations, or temporal logic are involved, hence covering semantics when atomic-level representations fall short.

We leverage an LLM to extract all facts from the descriptive text (Min et al., 2023). Meanwhile, we explicitly instruct the LLMs to exclude any facts that involve non-descriptive content during generation. We construct a few-shot prompt by annotating a set of K_1 demonstration examples, and use them to guide the LLM in decomposing descriptive sentences into fine-grained facts. Formally, given the text T for the T2V task/the text and query (T, Q) for the V2T task, we obtain fact groups:

$$G = \begin{cases} \text{LLM}(P_{t2v}, T), task = t2v, \\ \text{LLM}(P_{v2t}, T, Q), task = v2t, \end{cases}$$
(1)

where $G = \{g^1, \cdots, g^n\}$ denotes the set of n gen-

erated facts. P_{t2v} and P_{v2t} are in-context instruction of fact extraction for the T2V task and V2T task, respectively (See Appendix E for prompt template).

3.2.2 STSDG Construction

To verify the faithfulness of all facts, we further convert them into a yes-or-no question in natural language format with LLM as $\{q_1, \dots, q_n\} =$ $LLM(P_q, G, T, Q)$, where $Q = \phi$ for the textto-video task. P_q is the prompt and is shown in Appendix E. q_i is the generated question for the *i*-th fact. As we mentioned before, there are semantic relationships between different facts/questions, which could improve the reliability of our metric. Therefore, in this component, we construct an STSDG (see Figure 3) to model dependent relationships between questions.

Briefly sketched, the STSDG is a set of Text-Video alignment validation questions structured in a directed scene graph, produced from the text as the ground truth. In particular, we deem the generated question as nodes in the graph, denoted as $Q = \{q_1, \cdots, q_n\}$. Next, we generate the edges for the nodes. Specifically, similar to the last step, we also implemented this stage by an LLM given task-specific in-context examples: we prompt an LLM with a preamble (with input and output sampled from manual annotations with fixed seeds) to elicit annotations of the same format for new inputs. The details on the preamble engineering is in Appendix E. Specifically, we obtain semantic dependency edges between questions as an adjacency matrix $\mathbf{E} \in \mathbb{R}^{n \times n}$,

$$E_{ij} = \begin{cases} 1, & if \ \mathcal{S}(q_i, q_j), \\ 0, & otherwise, \end{cases}$$
(2)

where $i, j \in [1, n]$, and $S(q_i, q_j)$ is True when the semantics of the question q_i is depend on the question q_j . Notably, **E** is the adjacency matrix of a directed acyclic graph, which means $\mathbf{E}_{ij} == \mathbf{E}_{ji}$ does not necessarily hold true.

3.3 Fact Verification

Based on the video content, we verify the faithfulness of each fact by answering the generated question with a VideoQA model as follows,

$$A = \{a_1, \cdots, a_n\} = \text{VideoQA}(V, q_1, \cdots, q_n),$$
(3)

where VideoQA(\cdot) is a video question answering model. $\{q_1, \dots, q_n\}$ is the question set and q_i is

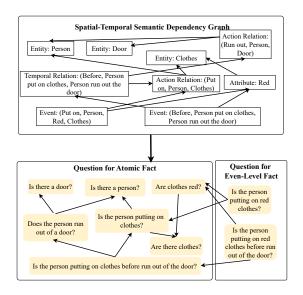


Figure 3: Illustration of STSDG-based Question Generation and STSDG-based Score Aggregation. The generation process is for the text "The person put on red clothes before he ran out the door.".

the *i*-th question corresponding *i*-th fact. *A* is the corresponding answer for the question set. The reason why we use VideoQA Models to verify the consistency between fact and video, even if the VideoQA may also introduce hallucination: Our method converts the AI labeling task into a discriminative task that usually generates a short response ("yes" or "no"), and this kind of task tends to generate low hallucination (Min et al., 2023; Jing et al., 2024).

3.4 STSDG-based Score Aggregation

Finally, we calculate the faithfulness score FIFA for all the derived facts. In particular, we first convert answers $A = \{a_1, \dots, a_n\}$ into scores $S = \{s_1, \dots, s_n\}$. Thereafter, we utilize the semantic dependency relation to derive the refined scores to improve the reliability of the fact verification:

$$\hat{s}_i = \mathbb{I}(a_i = yes) \prod_{j \text{ s.t. } E_{ij} = 1} s_j, \qquad (4)$$

where $\mathbb{I}(\cdot)$ is the indicator function, and the value of $\mathbb{I}(a_i = yes)$ is 1 when a_i is "yes". $i, j \in [1, n]$ and $i \neq j$. Then the final faithfulness score \hat{f} is the average of all refined scores: $\hat{f} = 1/n \sum_{i=1}^{n} \hat{s}_i$.

4 Meta Evaluation for FIFA

4.1 Evaluation Setup

We evaluate four widely-used models: two T2V models: CogVideoX (Yang et al., 2024) and HunyuanVideo (Kong et al., 2024), and two V2T models: Video-LLaVA (Lin et al., 2024) and Video-LLaMA (Zhang et al., 2023). For each task, we have 60 evaluation samples, yielding a total of 120 annotated samples of hallucination across T2V and V2T. More details are in Appendix B

To evaluate the superiority of our proposed metric FIFA, we compare it with several T2V and V2T evaluation metrics. For V2T metrics, we compare FIFA with 1) reference-based: BLEU-4 (Papineni et al., 2002), ROUGE-L (Lin, 2004), ME-TEOR (Banerjee and Lavie, 2005), BERT-Score (Zhang* et al., 2020), and COAHA (Ullah and Mohanta, 2022); and 2) reference-free: CLIP-Score (Hessel et al., 2021). For T2V metrics, it is harder to collect ground-truth compared with the V2T task. Hence, we only select reference-free metrics for comparison. We select CLIP-Score, XCLIP-Score (Ni et al., 2022), BLIP-BLEU (Liu et al., 2024b), mPLUG-BLEU (Liu et al., 2024b) and FAST-VQA (Wu et al., 2022b) as baselines.

To quantify the human evaluation of faithfulness, we employ the 1-5 Likert Scale (Likert, 1932) to score the faithfulness of the text-video pair on a tangible scale, ranging from 1 (worst) to 5 (best). The details about the annotation process are given in the Appendix J. Table 1 delineates the correlation between various evaluation metrics and human judgment regarding the faithfulness of T2V and V2T. The result shows that our evaluation framework consistently achieves a significant improvement across T2V and V2T. We add more ablation studies in Appendix A and detailed benchmark results in Appendix G.

4.2 STSDG-based Generation

In this section, we evaluate every key stage in Spatial-Temporal Semantic Dependency Graph Construction. We use the human evaluation to verify the reliability in each intermediate stage.

Are the generated questions reliable? The first stage of our evaluation framework is to extract all facts and then transform them into a question format. Therefore, it is very important to get highquality questions. To evaluate the quality of the generated questions, we define the metrics precision and recall. For each text, we employ annota-

Table 1: Correlation between each evaluation metric and human judgment on V2T and T2V faithfulness evaluation, measured by Pearson's r, Spearman's ρ , and Kendall's τ . The p-value of the significance test between our result and the baseline result is less than 0.01.

| Task | Туре | Metrics | Pearson's r | Kendall's τ | Spearman's ρ |
|------|-----------------|-------------|-------------|------------------|-------------------|
| | | BLEU-4 | 41.12 | 35.92 | 45.39 |
| | | ROUGE-L | 29.55 | 22.83 | 29.31 |
| | Reference-based | METEOR | 45.74 | 35.95 | 46.10 |
| V2T | | BERT-Score | 43.77 | 36.85 | 50.11 |
| | | COAHA | -38.15 | -11.41 | -13.70 |
| | Reference-free | CLIP-Score | 4.58 | -1.20 | -1.01 |
| | Keterence-tree | FIFA | 58.20 | 53.20 | 62.96 |
| | | CLIP-Score | 30.22 | 3.42 | 5.31 |
| | | XCLIP-Score | 24.96 | 20.63 | 29.39 |
| TAX | Defense | BLIP-BLEU | 57.67 | 43.61 | 60.90 |
| T2V | Reference-free | mPLUG-BLEU | -26.39 | -30.07 | -22.70 |
| | | FAST-VQA | 7.65 | 4.79 | 5.68 |
| | | FIFA | 67.92 | 64.25 | 77.50 |

Table 2: Human evaluation results of generated questions, converting facts into questions, and validity of generated dependency for T2V and V2T tasks.

| Task | Question O | Generation Recall | Fact Conversion | Dependency Valid Ratio | |
|------|------------|----------------------|-----------------|----------------------------------|--|
| | Fiecision | Recall | Accuracy | | |
| T2V | 98.71 | 99.22 | 99.06 | 99.06 | |
| V2T | 95.11 | 95.22 | 99.03 | 99.03 | |
| All | 96.31 | 96.55 | 99.04 | 99.04 | |

tors to write the corresponding facts, denoted as $C = \{c_1, \dots, c_{n_c}\}$. Follow the definition of the last section, the generated questions are denoted as $U = \{q_1, \dots, q_n\}$. Based on the generated questions and annotated facts, we define $\sum m_{t,q}/|Q|$ as precision and $\sum m_{t,q}/|T|$ as recall. |Q| and |T| are the total number of questions and facts, respectively. $m_{t,q} = 1$ if t matches q, otherwise, it is 0. We show the experimental results in Table 2. Overall, the generated questions are close to perfect in matching the source semantic fact. Furthermore, we compute the consistency between 3 annotators and found Fleiss' Kappa is 0.84, which indicates an almost perfect agreement between annotators.

Can the tuple be transferred into independent questions correctly? To evaluate the performance of the conversion of extracted facts into corresponding questions, we further conduct an analysis using accuracy as the evaluation metric. The results are presented in Table 2. Overall, the accuracy of converting facts into questions are close to perfect (99.88% for T2V and 99.26% for V2T). Furthermore, we compute the consistency between 3 annotators and found the Fleiss' Kappa is 0.91, which indicates an almost perfect agreement between annotators.

Are the generated dependencies between questions valid? To enhance the reliability of fact verification, our method (FIFA) introduces directed

Table 3: Human evaluation for fact verification.

| Model | T2V Accuracy | V2T Accuracy | Average |
|-----------------|--------------|--------------|---------|
| InternVL-2.5-8b | 73.86 | 68.21 | 71.56 |
| Video-LLaVA | 75.47 | 76.75 | 76.19 |
| Video-LLaMA3 | 79.46 | 79.55 | 79.51 |
| Qwen2.5-VL-7b | 73.69 | 73.25 | 73.44 |
| Qwen2.5-VL-32b | 77.11 | 75.73 | 76.33 |
| Qwen2.5-VL-72b | 80.00 | 80.11 | 80.06 |

dependency edges between questions. Specifically, if question q_i depends on question q_j , then q_i is considered a valid VideoQA query only if the answer to the dependent question q_j is positive (e.g., "*is the dog white*?" is only valid if the answer to "*is there a dog*?" is positive). To evaluate the effectiveness of the LLM in generating such dependencies, we ask human annotators to make binary judgments for each question–dependent-question pair. We show the human evaluation results in Table 2. Overall, the valid ratio of dependency generation are close to perfect (99.06% for T2V and 99.03% for V2T).

4.3 Performance on Fact Verification

As the verifier in our evaluation framework, the performance of VideoQA models plays a critical role. To assess their effectiveness, we evaluate several state-of-the-art VideoQA models, including InternVL-2.5-8b (Chen et al., 2024b), Video-LLaMA3-7b (Zhang et al., 2025), Video-LLaVA-7b (Lin et al., 2024), Qwen2.5-VL-7b/32b/72b(Bai et al., 2025). Specifically, we collect 555 questions from the T2V evaluation set and 714 questions from the V2T evaluation set, each paired with its corresponding video. Every question is independently annotated by three annotators, and the final label is determined using majority voting. The performance of all evaluated VideoQA models is reported in Table 3. Overall, Qwen2.5-VL-72b achieves the best performance on the T2V and V2T tasks.

5 Post-Correction

Method. Our initial experiments show various hallucinations in the T2V and V2T models. Therefore, we devise a post-correction method to alleviate these issues. In particular, our goal is to identify and rectify hallucinations in texts in T2V and V2T tasks. A central challenge lies in detecting hallucinated content and identifying factual information that can serve as the basis for correction. To address this, we utilize the intermediate evaluation result of our FIFA and divide the entire process into

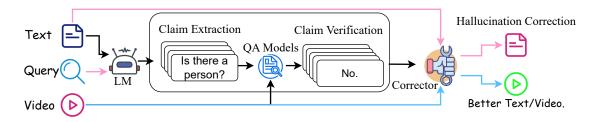


Figure 4: The proposed Post-Correction method consists of three key stages: Claim Extraction, Claim Verification, and Hallucination Correction. The Corrector takes claim-answer pairs with video for T2V, and with text for V2T.

three subtasks: key claim extraction, claim verification, and hallucination correction. An overview of our framework is shown in Figure 4. 1) Claim Extraction. Since the text usually consists of multiple claims, such as objects, attributions, and relations, we follow Eq. 1 to extract facts from the text. 2) Claim Verification. Then, we ask a series of questions around them to make the hallucination diagnosis following operations in Eq. 3. For all questions, we apply a VideoQA model to answer the questions conditioned on the video. The first two stages are the intermediate process in our FIFA. 3) Hallucination Correction. For the V2T task, an LLM corrects hallucinated content in the generated textual responses. Specifically, we aggregate the QA pairs into a structured prompt and instruct the LLM to generate a refined version of the response with hallucinations corrected. For the T2V task, a video editing model is employed to revise hallucinated visual content in generated videos. In particular, we first use an LLM to generate editing instructions based on the input prompt and corresponding QA pairs. For example, given the input prompt "a green door", and QA pairs: "Is there a *door*? \rightarrow *Yes*" and "*Is the door green*? \rightarrow *No*", the generated instruction might be "change the door to green." The original generated video, along with this editing instruction, is then passed to a video editing model to produce a refined video.

Experiments. We construct evaluation sets for both T2V and V2T tasks. For the V2T task, we sample 100 videos from the MSR-VTT dataset to perform the captioning task. For the T2V task, due to the slow generation speed of video generation models and video editing models, we adopt 30 prompts from the meta-evaluation benchmark for our experiments. We use Qwen2.5-VL-72b as the VideoQA model and TokenFlow as the video editing model in our Post-Correction method. Table 4 shows the performance of all the baselines without and with our correction method. For the

| Task | Model | $\mathbf{COAHA} \downarrow$ | | FIFA↑ | |
|-------|--------------|-----------------------------|-------|-------|-------|
| Task | | w/o | w/ | w/o | w/ |
| | Video-LLaVA | 52.45 | 47.23 | 63.43 | 66.08 |
| V2T | Video-LLaMA | 53.34 | 45.86 | 60.46 | 65.54 |
| V 2 1 | Video-LLaMA2 | 37.65 | 25.93 | 64.49 | 69.82 |
| | Video-LLaMA3 | 63.25 | 51.27 | 65.28 | 70.41 |
| T2V | CogVideoX | - | - | 54.53 | 60.70 |

Table 4: Results on the V2T and T2V tasks. w/ and w/o denote whether the generated content is or is not corrected by our Post-Correction method.

T2V task, we found that our FIFA can improve the performance of all baselines across COAHA and FIFA metrics. For the V2T task, our method can also improve the FIFA and reduce hallucinations in the generated video, which demonstrates the effectiveness of our Post-Correction method. In addition, we show more benchmark results in Appendix H.

6 Conclusion

In this work, we propose FIFA, a unified and reference-free faithfulness evaluation framework for both V2T and T2V tasks. FIFA introduces a comprehensive fact extraction strategy and constructs an STSDG to model inter-fact relationships. These facts are then converted into questions and verified using powerful VideoQA models, with dependencies guiding the final score aggregation. Our method achieves the highest correlation with human judgments compared to existing baselines. In addition, we propose a unified correction pipeline, Post-Correction, to mitigate hallucinations in both generated videos and texts.

Limitations

FIFA focuses primarily on factual precision, ensuring that each piece of information in a text is supported by the visual input. Factual recall is more challenging and an open question (Min et al., 2023).

References

- Shuai Bai, Keqin Chen, Xuejing Liu, Jialin Wang, Wenbin Ge, Sibo Song, Kai Dang, Peng Wang, Shijie Wang, Jun Tang, Humen Zhong, Yuanzhi Zhu, Mingkun Yang, Zhaohai Li, Jianqiang Wan, Pengfei Wang, Wei Ding, Zheren Fu, Yiheng Xu, Jiabo Ye, Xi Zhang, Tianbao Xie, Zesen Cheng, Hang Zhang, Zhibo Yang, Haiyang Xu, and Junyang Lin. 2025. Qwen2.5-vl technical report. arXiv preprint arXiv:2502.13923.
- Satanjeev Banerjee and Alon Lavie. 2005. METEOR: an automatic metric for MT evaluation with improved correlation with human judgments. In *Summarization@ACL*, pages 65–72. ACL.
- Tim Brooks, Bill Peebles, Connor Holmes, Will DePue, Yufei Guo, Li Jing, David Schnurr, Joe Taylor, Troy Luhman, Eric Luhman, et al. 2024. Video generation models as world simulators. *OpenAI Blog*, 1:8.
- Haoxin Chen, Yong Zhang, Xiaodong Cun, Menghan Xia, Xintao Wang, Chao Weng, and Ying Shan.
 2024a. Videocrafter2: Overcoming data limitations for high-quality video diffusion models. In IEEE/CVF Conference on Computer Vision and Pattern Recognition, CVPR 2024, Seattle, WA, USA, June 16-22, 2024, pages 7310–7320. IEEE.
- Zhe Chen, Weiyun Wang, Yue Cao, Yangzhou Liu, Zhangwei Gao, Erfei Cui, Jinguo Zhu, Shenglong Ye, Hao Tian, Zhaoyang Liu, et al. 2024b. Expanding performance boundaries of open-source multimodal models with model, data, and test-time scaling. *arXiv preprint arXiv:2412.05271*.
- Jaemin Cho, Yushi Hu, Jason M. Baldridge, Roopal Garg, Peter Anderson, Ranjay Krishna, Mohit Bansal, Jordi Pont-Tuset, and Su Wang. 2024. Davidsonian scene graph: Improving reliability in fine-grained evaluation for text-to-image generation. In *The Twelfth International Conference on Learning Representations, ICLR 2024, Vienna, Austria, May 7-11,* 2024. OpenReview.net.
- Jack Hessel, Ari Holtzman, Maxwell Forbes, Ronan Le Bras, and Yejin Choi. 2021. Clipscore: A referencefree evaluation metric for image captioning. In *EMNLP*, pages 7514–7528. ACL.
- Jonathan Ho, Tim Salimans, Alexey A. Gritsenko, William Chan, Mohammad Norouzi, and David J. Fleet. 2022. Video diffusion models. In Advances in Neural Information Processing Systems 35: Annual Conference on Neural Information Processing Systems 2022, NeurIPS 2022, New Orleans, LA, USA, November 28 - December 9, 2022.
- Yushi Hu, Benlin Liu, Jungo Kasai, Yizhong Wang, Mari Ostendorf, Ranjay Krishna, and Noah A. Smith. 2023. TIFA: accurate and interpretable text-to-image faithfulness evaluation with question answering. In *IEEE/CVF International Conference on Computer Vision, ICCV 2023, Paris, France, October 1-6, 2023*, pages 20349–20360. IEEE.

- Lei Huang, Weijiang Yu, Weitao Ma, Weihong Zhong, Zhangyin Feng, Haotian Wang, Qianglong Chen, Weihua Peng, Xiaocheng Feng, Bing Qin, and Ting Liu. 2023. A survey on hallucination in large language models: Principles, taxonomy, challenges, and open questions. *CoRR*, abs/2311.05232.
- Liqiang Jing, Ruosen Li, Yunmo Chen, and Xinya Du. 2024. Faithscore: Fine-grained evaluations of hallucinations in large vision-language models. In *Findings of the Association for Computational Linguistics: EMNLP 2024, Miami, Florida, USA, November 12-16, 2024*, pages 5042–5063. Association for Computational Linguistics.
- Weijie Kong, Qi Tian, Zijian Zhang, Rox Min, Zuozhuo Dai, Jin Zhou, Jiangfeng Xiong, Xin Li, Bo Wu, Jianwei Zhang, Kathrina Wu, Qin Lin, Junkun Yuan, Yanxin Long, Aladdin Wang, Andong Wang, Changlin Li, Duojun Huang, Fang Yang, Hao Tan, Hongmei Wang, Jacob Song, Jiawang Bai, Jianbing Wu, Jinbao Xue, Joey Wang, Kai Wang, Mengyang Liu, Pengyu Li, Shuai Li, Weiyan Wang, Wenqing Yu, Xinchi Deng, Yang Li, Yi Chen, Yutao Cui, Yuanbo Peng, Zhentao Yu, Zhiyu He, Zhiyong Xu, Zixiang Zhou, Zunnan Xu, Yangyu Tao, Qinglin Lu, Songtao Liu, Daquan Zhou, Hongfa Wang, Yong Yang, Di Wang, Yuhong Liu, Jie Jiang, and Caesar Zhong. 2024. Hunyuanvideo: A systematic framework for large video generative models. CoRR, abs/2412.03603.
- Seongyun Lee, Sue Hyun Park, Yongrae Jo, and Minjoon Seo. 2024. Volcano: Mitigating multimodal hallucination through self-feedback guided revision. In Proceedings of the 2024 Conference of the North American Chapter of the Association for Computational Linguistics: Human Language Technologies (Volume 1: Long Papers), NAACL 2024, Mexico City, Mexico, June 16-21, 2024, pages 391–404. Association for Computational Linguistics.
- Chaoyu Li, Eun Woo Im, and Pooyan Fazli. 2024a. Vidhalluc: Evaluating temporal hallucinations in multimodal large language models for video understanding. *CoRR*, abs/2412.03735.
- Yanwei Li, Chengyao Wang, and Jiaya Jia. 2024b. Llama-vid: An image is worth 2 tokens in large language models. In *Computer Vision - ECCV 2024 -18th European Conference, Milan, Italy, September* 29-October 4, 2024, Proceedings, Part XLVI, volume 15104 of Lecture Notes in Computer Science, pages 323–340. Springer.
- Rensis Likert. 1932. A technique for the measurement of attitudes. *Archives of psychology*.
- Bin Lin, Yang Ye, Bin Zhu, Jiaxi Cui, Munan Ning, Peng Jin, and Li Yuan. 2024. Video-Ilava: Learning united visual representation by alignment before projection. In Proceedings of the 2024 Conference on Empirical Methods in Natural Language Processing, EMNLP 2024, Miami, FL, USA, November 12-16, 2024, pages 5971–5984. Association for Computational Linguistics.

- Chin-Yew Lin. 2004. ROUGE: A package for automatic evaluation of summaries. In *Text Summarization Branches Out*, pages 74–81. ACL.
- Fuxiao Liu, Kevin Lin, Linjie Li, Jianfeng Wang, Yaser Yacoob, and Lijuan Wang. 2024a. Mitigating hallucination in large multi-modal models via robust instruction tuning. In *The Twelfth International Conference on Learning Representations, ICLR 2024, Vienna, Austria, May 7-11, 2024.* OpenReview.net.
- Haotian Liu, Chunyuan Li, Qingyang Wu, and Yong Jae Lee. 2023. Visual instruction tuning. *CoRR*, abs/2304.08485.
- Yaofang Liu, Xiaodong Cun, Xuebo Liu, Xintao Wang, Yong Zhang, Haoxin Chen, Yang Liu, Tieyong Zeng, Raymond Chan, and Ying Shan. 2024b. Evalcrafter: Benchmarking and evaluating large video generation models. In *IEEE/CVF Conference on Computer Vision and Pattern Recognition, CVPR 2024, Seattle, WA, USA, June 16-22, 2024*, pages 22139–22149. IEEE.
- Fan Ma, Xiaojie Jin, Heng Wang, Yuchen Xian, Jiashi Feng, and Yi Yang. 2024. Vista-Ilama: Reducing hallucination in video language models via equal distance to visual tokens. In *IEEE/CVF Conference* on Computer Vision and Pattern Recognition, CVPR 2024, Seattle, WA, USA, June 16-22, 2024, pages 13151–13160. IEEE.
- Muhammad Maaz, Hanoona Abdul Rasheed, Salman Khan, and Fahad Khan. 2024. Video-chatgpt: Towards detailed video understanding via large vision and language models. In Proceedings of the 62nd Annual Meeting of the Association for Computational Linguistics (Volume 1: Long Papers), ACL 2024, Bangkok, Thailand, August 11-16, 2024, pages 12585–12602. Association for Computational Linguistics.
- Sewon Min, Kalpesh Krishna, Xinxi Lyu, Mike Lewis, Wen-tau Yih, Pang Wei Koh, Mohit Iyyer, Luke Zettlemoyer, and Hannaneh Hajishirzi. 2023. Factscore: Fine-grained atomic evaluation of factual precision in long form text generation. In Proceedings of the 2023 Conference on Empirical Methods in Natural Language Processing, EMNLP 2023, Singapore, December 6-10, 2023, pages 12076–12100. Association for Computational Linguistics.
- Bolin Ni, Houwen Peng, Minghao Chen, Songyang Zhang, Gaofeng Meng, Jianlong Fu, Shiming Xiang, and Haibin Ling. 2022. Expanding language-image pretrained models for general video recognition. In *Computer Vision - ECCV 2022 - 17th European Conference, Tel Aviv, Israel, October 23-27, 2022, Proceedings, Part IV*, volume 13664 of *Lecture Notes in Computer Science*, pages 1–18. Springer.
- Yingwei Pan, Zhaofan Qiu, Ting Yao, Houqiang Li, and Tao Mei. 2017. To create what you tell: Generating videos from captions. In *Proceedings of the 2017*

ACM on Multimedia Conference, MM 2017, Mountain View, CA, USA, October 23-27, 2017, pages 1789–1798. ACM.

- Kishore Papineni, Salim Roukos, Todd Ward, and Wei-Jing Zhu. 2002. Bleu: a method for automatic evaluation of machine translation. In *ACL*, pages 311–318. ACL.
- Vipula Rawte, Sarthak Jain, Aarush Sinha, Garv Kaushik, Aman Bansal, Prathiksha Rumale Vishwanath, Samyak Rajesh Jain, Aishwarya Naresh Reganti, Vinija Jain, Aman Chadha, Amit P. Sheth, and Amitava Das. 2024. Vibe: A text-to-video benchmark for evaluating hallucination in large multimodal models. *CoRR*, abs/2411.10867.
- Nasib Ullah and Partha Pratim Mohanta. 2022. Thinking hallucination for video captioning. In *Computer Vision - ACCV 2022 - 16th Asian Conference on Computer Vision, Macao, China, December 4-8, 2022, Proceedings, Part IV,* volume 13844 of *Lecture Notes in Computer Science,* pages 623–640. Springer.
- Aäron van den Oord, Oriol Vinyals, and Koray Kavukcuoglu. 2017. Neural discrete representation learning. In Advances in Neural Information Processing Systems 30: Annual Conference on Neural Information Processing Systems 2017, December 4-9, 2017, Long Beach, CA, USA, pages 6306–6315.
- Ashish Vaswani, Noam Shazeer, Niki Parmar, Jakob Uszkoreit, Llion Jones, Aidan N. Gomez, Lukasz Kaiser, and Illia Polosukhin. 2023. Attention is all you need.
- Ruben Villegas, Mohammad Babaeizadeh, Pieter-Jan Kindermans, Hernan Moraldo, Han Zhang, Mohammad Taghi Saffar, Santiago Castro, Julius Kunze, and Dumitru Erhan. 2023. Phenaki: Variable length video generation from open domain textual descriptions. In *The Eleventh International Conference* on Learning Representations, ICLR 2023, Kigali, Rwanda, May 1-5, 2023. OpenReview.net.
- Yuxuan Wang, Yueqian Wang, Dongyan Zhao, Cihang Xie, and Zilong Zheng. 2024. Videohallucer: Evaluating intrinsic and extrinsic hallucinations in large video-language models. *CoRR*, abs/2406.16338.
- Chenfei Wu, Jian Liang, Lei Ji, Fan Yang, Yuejian Fang, Daxin Jiang, and Nan Duan. 2022a. Nüwa: Visual synthesis pre-training for neural visual world creation. In *Computer Vision - ECCV 2022 - 17th European Conference, Tel Aviv, Israel, October 23-27, 2022, Proceedings, Part XVI*, volume 13676 of *Lecture Notes in Computer Science*, pages 720–736. Springer.
- Haoning Wu, Chaofeng Chen, Jingwen Hou, Liang Liao, Annan Wang, Wenxiu Sun, Qiong Yan, and Weisi Lin.
 2022b. FAST-VQA: efficient end-to-end video quality assessment with fragment sampling. In Computer Vision - ECCV 2022 - 17th European Conference, Tel Aviv, Israel, October 23-27, 2022, Proceedings,

Part VI, volume 13666 of Lecture Notes in Computer Science, pages 538–554. Springer.

- Jay Zhangjie Wu, Guian Fang, Haoning Wu, Xintao Wang, Yixiao Ge, Xiaodong Cun, David Junhao Zhang, Jia-Wei Liu, Yuchao Gu, Rui Zhao, Weisi Lin, Wynne Hsu, Ying Shan, and Mike Zheng Shou. 2024. Towards A better metric for text-to-video generation. *CoRR*, abs/2401.07781.
- Jun Xu, Tao Mei, Ting Yao, and Yong Rui. 2016. MSR-VTT: A large video description dataset for bridging video and language. In 2016 IEEE Conference on Computer Vision and Pattern Recognition, CVPR 2016, Las Vegas, NV, USA, June 27-30, 2016, pages 5288–5296. IEEE Computer Society.
- Wilson Yan, Yunzhi Zhang, Pieter Abbeel, and Aravind Srinivas. 2021. Videogpt: Video generation using VQ-VAE and transformers. *CoRR*, abs/2104.10157.
- Zhuoyi Yang, Jiayan Teng, Wendi Zheng, Ming Ding, Shiyu Huang, Jiazheng Xu, Yuanming Yang, Wenyi Hong, Xiaohan Zhang, Guanyu Feng, Da Yin, Xiaotao Gu, Yuxuan Zhang, Weihan Wang, Yean Cheng, Ting Liu, Bin Xu, Yuxiao Dong, and Jie Tang. 2024. Cogvideox: Text-to-video diffusion models with an expert transformer. *CoRR*, abs/2408.06072.
- Shukang Yin, Chaoyou Fu, Sirui Zhao, Tong Xu, Hao Wang, Dianbo Sui, Yunhang Shen, Ke Li, Xing Sun, and Enhong Chen. 2024. Woodpecker: hallucination correction for multimodal large language models. *Sci. China Inf. Sci.*, 67(12).
- Yan Zeng, Guoqiang Wei, Jiani Zheng, Jiaxin Zou, Yang Wei, Yuchen Zhang, and Hang Li. 2024. Make pixels dance: High-dynamic video generation. In IEEE/CVF Conference on Computer Vision and Pattern Recognition, CVPR 2024, Seattle, WA, USA, June 16-22, 2024, pages 8850–8860. IEEE.
- Boqiang Zhang, Kehan Li, Zesen Cheng, Zhiqiang Hu, Yuqian Yuan, Guanzheng Chen, Sicong Leng, Yuming Jiang, Hang Zhang, Xin Li, Peng Jin, Wenqi Zhang, Fan Wang, Lidong Bing, and Deli Zhao. 2025. Videollama 3: Frontier multimodal foundation models for image and video understanding. *CoRR*, abs/2501.13106.
- Hang Zhang, Xin Li, and Lidong Bing. 2023. Videollama: An instruction-tuned audio-visual language model for video understanding. In Proceedings of the 2023 Conference on Empirical Methods in Natural Language Processing, EMNLP 2023 - System Demonstrations, Singapore, December 6-10, 2023, pages 543–553. Association for Computational Linguistics.
- Jiacheng Zhang, Yang Jiao, Shaoxiang Chen, Jingjing Chen, and Yu-Gang Jiang. 2024. Eventhallusion: Diagnosing event hallucinations in video llms. *CoRR*, abs/2409.16597.

- Tianyi Zhang*, Varsha Kishore*, Felix Wu*, Kilian Q. Weinberger, and Yoav Artzi. 2020. Bertscore: Evaluating text generation with bert. In *International Conference on Learning Representations*.
- Dian Zheng, Ziqi Huang, Hongbo Liu, Kai Zou, Yinan He, Fan Zhang, Yuanhan Zhang, Jingwen He, Wei-Shi Zheng, Yu Qiao, and Ziwei Liu. 2025. Vbench-2.0: Advancing video generation benchmark suite for intrinsic faithfulness. *CoRR*, abs/2503.21755.
- Daquan Zhou, Weimin Wang, Hanshu Yan, Weiwei Lv, Yizhe Zhu, and Jiashi Feng. 2022. Magicvideo: Efficient video generation with latent diffusion models. *CoRR*, abs/2211.11018.

A More Ablation Study

To explore the roles of different components in our proposed evaluation framework, we compared FIFA with the following derivations. 1) w/o-Dependency. To explore the effect of the generated semantic dependency relation, we removed the STSDG in our evaluation framework. Specifically, we remove Equation 4 from our FIFA. 2) w/-Qwen2.5-VL-7b and 3) w/-Qwen2.5-VL-32b. To verify the importance of our selected VideoQA model, we replace it with Qwen2.5-VL-7b and Qwen2.5-VL-32b, respectively. Table 5 summarizes the performance of FIFA with its derivations. From the results, we observe that: 1) Our FIFA surpasses w/o-Dependency, demonstrating the importance of introducing semantic dependency relationships between facts/questions. 2) w/-Qwen2.5-VL-7b and w/-Qwen2.5-VL-32b perform worse than our FIFA, which demonstrates the correctness of our choice of the current VideoQA model. 3) By comparing the VideoQA accuracy in Table 3 and Table 5, we observe that models with higher VideoQA accuracy tend to achieve better correlation performance. This suggests that improving the accuracy of the VideoQA verifier is crucial for enhancing the overall correlation between model outputs and human judgments.

Table 5: Experiment results of ablation study.

| Method | Pearson's r | Kendall's τ | Spearman's ρ |
|-------------------|-------------|------------------|-------------------|
| FIFA | 63.06 | 58.73 | 70.23 |
| w/o-Dependency | 58.53 | 52.77 | 66.56 |
| w/-Qwen2.5-VL-7b | 56.25 | 45.66 | 58.06 |
| w/-Qwen2.5-VL-32b | 46.46 | 44.89 | 54.69 |

B Experimental Setups for Meta-Evaluation

V2T Data. We sampled videos from the validation set of the widely-used video captioning dataset MSR-VTT (Xu et al., 2016) for human evaluation. To enrich the diversity of question types in our dataset, we designed different types of queries for evaluation. Specifically, we selected 10 videos for the captioning task, using the query "*Please generate a brief for the video*" with the ground-truth captions from MSR-VTT serving as the reference answers.

For the remaining two tasks, i.e., detailed description and complex question answering, we sampled 10 different videos for each task and used GPT-40 to generate corresponding prompt-answer pairs, following LLaVA (Liu et al., 2023).

T2V Data. We selected 20 captions from the validation set of MSR-VTT as inputs for the T2V task. However, these captions are typically short and contain limited semantic elements, such as objects, attributes, and temporal relationships. To address this limitation, we further sampled an additional set of 10 captions and employed GPT-40 to generate richer and more informative prompts, aiming to better evaluate the model's ability to handle complex and detailed textual inputs.

C Comparison with Existing Evaluation Metrics

To evaluate the superiority of our proposed metric FIFA, we compare it with several T2V and V2T evaluation metrics. For V2T metrics, we compare FIFAwith 1) reference-based: BLEU-{1/2/3/4} (Papineni et al., 2002), ROUGE-{1/2/L} (Lin, 2004), METEOR (Banerjee and Lavie, 2005), BERT-Score (Zhang* et al., 2020), and COAHA (Ullah and Mohanta, 2022); and 2) reference-free: CLIP-Score (Hessel et al., 2021). For T2V metrics, it is harder to collect ground-truth compared with the V2T task. Hence, we only select reference-free metrics for comparison. Specifically, we select CLIP-Score, XCLIP-Score (Ni et al., 2022), BLIP-BLEU (Liu et al., 2024b), mPLUG-BLEU (Liu et al., 2024b) and FAST-VQA (Wu et al., 2022b) as baselines.

For all evaluation tasks, we employed three annotators to independently annotate each sample to ensure the reliability and consistency of the annotations. All GPT-40 outputs used in our experiments were generated with the model version gpt-40-2024-08-06. We use Qwen2.5-VL-72b (Bai et al., 2025) as our videoQA model and use GPT-40 as the LLM in our evaluation framework. Details of our annotation interface are provided in Appendix J.

D Human Evaluation

We employ 3 workers for annotation via Amazon Mechanical Turk¹. Every worker is a native English speaker. They are paid 15-20 USD per hour. Every worker went through a qualification test of 2 hours and was tested to be highly qualified.

¹https://www.mturk.com/.

| T2V Model | Entity | Attribute | Spatial | Temporal | Action | Event |
|---------------------------|-------------------|-----------------|------------------|-------------------|----------------|----------------|
| CogVideox HunyuanVideo | 84.07 86.49 | 77.42 76.67 | 72.22 66.67 | 60.00 20.00 | 71.70 54.72 | 63.46 52.94 |
| | | | | | | |
| V2T Model | Entity | Attribute | Spatial | Temporal | Action | Event |
| V2T Model Video-LLaMA | Entity 88.08 | Attribute 73.53 | Spatial 71.43 | Temporal 68.00 | Action 73.81 | Event 58.97 |

Table 6: Comparison of T2V models V2T models.

E Prompts

Fact Extraction Prompt

Prompt: Task: given input prompts, describe each scene with skill-specific tuples. Do not generate the same tuples again. Do not generate tuples that are not explicitly described in the prompts. output format: id | tuple \${In-context Examples}\$

Question Generation Prompt

Prompt: Task: given input prompts and skill-specific tuples, re-write tuple each in natural language question. output format: id | question \${In-context Examples}\$

Dependency Generation Prompt

Prompt: Task: given input prompts and tuples, describe the parent tuples of each tuple. output format: id | dependencies. \${In-context Examples}\$

We show the concert in-context examples in Section I.

F Experimental Details

We run all experiments on a server with $4 \times A100$ GPUs.

G Fine-grained Benchmark for V2T and T2V

Table 6 presents a comparison of T2V and V2T models across different fact categories in our human evaluation. We observe that entity and attribute categories achieve relatively high FIFA

| Model | Accuracy \uparrow | | |
|--------------|---------------------|-------|--|
| WIOdel | w/o | w/ | |
| Video-LLaVA | 55.75 | 56.68 | |
| Video-LLaMA | 53.75 | 62.25 | |
| Video-LLaMA2 | 56.25 | 61.75 | |
| Video-LLaMA3 | 65.42 | 67.02 | |

Table 7: Results on the VideoHallucer benchmark, aV2T hallucination evaluation task.

scores across all models, indicating that hallucinations related to objects and their properties are less frequent in video-related tasks. In contrast, action and relation categories (particularly spatial and temporal relations) tend to have lower scores, suggesting these are the main sources of hallucination. Notably, the temporal category shows the lowest accuracy in T2V settings, highlighting the importance of modeling temporal hallucinations explicitly. Additionally, the low scores in the event-level facts underscore the necessity of incorporating composite, high-level semantic facts to better capture and evaluate complex visual events.

H Hallucination Mitigation on More Benchmarks

In addition to the caption task, we also conduct experiment on VideoHallucer (Wang et al., 2024), which is a binary-QA question answering benchmark. We show the results in Table 7. From this table, we found that our method could mitigate hallucination for all baselines. In addition, we observe a positive correlation between the performance of our method and the baseline models. In general, the stronger the baseline, the greater the improvement achieved by our approach.

I In-context Examples for Prompts

I.1 Fact Extraction for Video-to-Text

```
query: Please generate a caption for
    \hookrightarrow the video.
input: A male skateboarder is trying to
    \hookrightarrow pull off a trick on the ramp.
output: 1 | entity - whole
    \hookrightarrow (skateboarder)
2 | entity - whole (ramp)
3 | attribute - type (skateboarder,
    → male)
4 | action - (male skateboarder, pull
    \hookrightarrow off a trick)
5 | relation - spatial (male
    \hookrightarrow skateboarder, ramp, on)
6 | event - ambigity (skateboarder,
→ male, pull off a trick)
7 | event - ambiguity (male
    \hookrightarrow skateboarder, ramp, on)
8 | event - ambiguity (skateboarder,
    \hookrightarrow pull off a trick, ramp, on)
query: Please generate a caption for
    \hookrightarrow the video.
input: A car playing soccer, digital
    \hookrightarrow art.
output: 1 | entity - whole (car)
2 | global - (digital art)
3 | action - (car, soccer, play)
query: Please generate a caption for
    \hookrightarrow the video.
input: A set of 2x2 emoji icons with
    \hookrightarrow happy, angry, surprised and
    \hookrightarrow sobbing faces. The emoji icons
    \hookrightarrow look like pigs. All of the pigs
    \hookrightarrow are wearing crowns.
output: 1 | entity - whole (emoji icons)
2 | other - count (emoji icons, ==4)
3 | attribute - state (emoji icons, 2x2
    \hookrightarrow grid)
4 | attribute - type (emoji icons, pig)
5 | attribute - state (emoji_1, happy)
6 | attribute - state (emoji_2, angry)
7 | attribute - state (emoji_3,
    \hookrightarrow surprised)
8 | attribute - state (emoji_4, sobbing
    \hookrightarrow face)
9 | entity - part (pig's crown)
query: Please generate a caption for
    \rightarrow the video.
input: a photo of bear and dining
    \hookrightarrow table; dining table is below bear
output: 1 | global - (photo)
2 | entity - whole (bear)
3 | entity - whole (dining table)
4 | relation - spatial (dining table,
    \hookrightarrow bear, below)
query: Please generate a caption for
    \hookrightarrow the video.
input: A group of children sitting in
    \hookrightarrow the grass with two of them
    \hookrightarrow holding a Frisbee .
output: 1 | entity - whole (children)
2 | entity - whole (grass)
3 | entity - whole (frisbee)
4 | attribute - state (children, sit)
5 | relation - spatial (a group of
    ↔ children, grass, sitting in)
6 | entity - part (two of the children)
```

 \hookrightarrow frisbee, hold) query: Please generate a caption for \hookrightarrow the video. input: the word 'START' written in \hookrightarrow chalk on a sidewalk output: 1 | entity - whole (word) 2 | entity - whole (sidewalk) 3 | other - text rendering (word, → "START") 4 | attribute - texture (word, chalk) 5 | relation - spatial (word 'START', → sidewalk, on) query: Please generate a caption for \hookrightarrow the video. input: A pear, orange, and two bananas \hookrightarrow in a wooden bowl. output: 1 | entity - whole (pear) 2 | entity - whole (orange) 3 | entity - whole (bananas) 4 | other - count (bananas, ==2) 5 | entity - whole (bowl) 6 | attribute - material (bowl, wood) 7 | relation - spatial (pear, bowl, in) 8 | relation - spatial (orange, bowl, → in) 9 | relation - spatial (bananas, bowl, \rightarrow in) 10 | relation - spatial (bananas, bowl, → in) 11 | event - ambiguity (pear, orange, → bananas, ==2, bowl, in) query: Please generate a caption for \hookrightarrow the video. input: Closeup picture of the front of \hookrightarrow a clean motorcycle. output: 1 | entity - whole (motorcycle) 2 | global - (closeup) 3 | global - (picture) 4 | attribute - state (motorcycle, \hookrightarrow clean) 5 | entity - part (front of the clean ↔ motorcycle) query: Please generate a caption for \hookrightarrow the video. input: a sad man with green hair output: 1 | entity - whole (man) 2 | entity - part (man's hair) 3 | attribute - state (man, sad) 4 | attribute - color (man's hair, \hookrightarrow green) 5 | event - ambiguity (man, sad, man's \hookrightarrow hair, green) query: Please generate a caption for \hookrightarrow the video. input: A commercial airplane with \hookrightarrow propellers flying through the air. output: 1 | entity - whole (airplane) 2 | entity - part (airplane's \rightarrow propellers) 3 | action - (airplane, air, fly \hookrightarrow through)

7 | action - (two of the children,

4 | event - ambiguity (airplane, with → propellers, air, fly through)

```
query: Please generate a caption for
     \rightarrow the video.
input: A little boy grips a soccer ball
    \hookrightarrow in his arms surrounded by other
    \hookrightarrow youth soccer players.
output: 1 | entity - whole (boy)
2 | entity - whole (ball)
3 | entity - whole (soccer players)
4 | entity - part (boy's arms)
5 | entity - scale (boy, little)
6 | attribute - type (ball, soccer)
7 | attribute - state (soccer players,
    ↔ youth)
8 | relation - spatial (little boy,
    \hookrightarrow ball, grip in his arms)
9 | relation - spatial (little boy
    \hookrightarrow gripping the ball in his arms,
    \hookrightarrow soccer players, surrounded by)
10 | event - ambiguity (boy's arm,
    \hookrightarrow little, ball, soccer, grip in his
    \hookrightarrow arms)
11 | event - ambiguity (boy, little,
    \hookrightarrow soccer players, youth, surrounded
    \rightarrow bv)
query: Please generate a caption for
    \hookrightarrow the video.
input: A traffic light and a signpost
    ↔ at a crossroads intersection near
    \hookrightarrow a waterway.
output: 1 | entity - whole (traffic
    \hookrightarrow light)
2 | entity - whole (signpost)
3 | entity - whole (crossroads
    \hookrightarrow intersection)
4 | entity - whole (waterway)
5 | relation - spatial (traffic light,

→ crossroads intersection, at)

6 | relation - spatial (signpost,
    \hookrightarrow crossroads intersection, at)
7 | relation - spatial (traffic light,
    \hookrightarrow waterway, near)
8 | relation - spatial (signpost,
    \hookrightarrow waterway, near)
9 | relation - spatial (crossroads

→ intersection, waterway, near)

10 | event - ambiguity (traffic light,
    → signpost, crossroads
    ↔ intersection, at)
11 | event - ambiguity (traffic light,

→ crossroads intersection, at,

    → waterway, near)
12 | event - spatial (signpost,
    \hookrightarrow crossroads intersection, at,
    \hookrightarrow waterway, near)
query: Please generate a caption for
    \hookrightarrow the video.
input: a photo of dining table and
    → traffic light; traffic light is
    \hookrightarrow below dining table
output: 1 | global - (photo)
2 | entity - whole (dining table)
3 | entity - whole (traffic light)
4 | relation - spatial (traffic light,
    \hookrightarrow dining table, below)
query: Please generate a caption for
    \hookrightarrow the video.
```

input: A realistic photo of a ← Pomeranian dressed up like a \hookrightarrow 1980s professional wrestler with \hookrightarrow neon green and neon orange face \hookrightarrow paint and bright green wrestling \hookrightarrow tights with bright orange boots. output: 1 | global - (photo) 2 | entity - whole (Pomeranian) 3 | global - (realistic) 4 | entity - part (Pomeranian's costume) 5 | attribute - type (Pomeranian's \hookrightarrow costume, 1980s professional \hookrightarrow wrestler) 6 | entity - part (Pomeranian's ↔ costume's wrestling tights) 7 | entity - part (Pomeranian's ↔ costume's wrestling tights' boots) 8 | entity - part (Pomeranian's \hookrightarrow facepaint) 9 | attribute - color (Pomeranian's \hookrightarrow facepaint, neon green) 10 | attribute - color (Pomeranian's \hookrightarrow facepaint, neon orange) \hookrightarrow bright green) 12 | attribute - color (Pomeranian's ↔ costume's wrestling tights' \hookrightarrow boots, bright orange) query: Please generate a caption for \hookrightarrow the video. input: a four-piece band on a stage in $\hookrightarrow \text{front of a small crowd}$ output: 1 | entity - whole (band) 2 | entity - whole (stage) 3 | entity - whole (crowd)
4 | other - count (band members, ==4) 5 | attribute - shape (crowd, small) 6 | relation - spatial (four-piece \hookrightarrow band, stage, on) 7 | relation - spatial (four-piece \hookrightarrow band, crowd, in front of) 8 | relation - spatial (stage, crowd, \hookrightarrow in front of) 9 | event - ambiguity (band, ==4 \hookrightarrow picece, stage, on) 10 | event - ambiguity (band, ==4 \hookrightarrow picece, crowd, small, in front of) query: Please generate a caption for \hookrightarrow the video. input: two laptops, a mouse cord, and a \hookrightarrow monitor output: 1 | entity - whole (laptops) 2 | other - count (laptops, ==2) 3 | entity - whole (mouse coord)
4 | entity - whole (monitor) query: Please generate a caption for \hookrightarrow the video. input: A red motorcycle parked by paint \hookrightarrow chipped doors. output: 1 | entity - whole (motorcycle) 2 | entity - whole (doors)

3 | attribute - color (motorcycle, red)
4 | attribute - state (door, paint

→ chipped)

5 | relation - spatial (red motorcycle, \hookrightarrow paint chipped door, next to) 6 | attribute - state (motorcycle, \hookrightarrow parked) 7 | event- ambiguity (motorcycle, red, \hookrightarrow door, paint chipped, next to) 8 | event- ambiguity (motorcycle, red, \hookrightarrow parked) query: Please generate a caption for \hookrightarrow the video. input: A cube made of denim. A cube \hookrightarrow with the texture of denim. output: 1 | entity - whole (cube) 2 | attribute - material (cube, denim)
3 | attribute - texture (cube, denim) query: Please generate a caption for \hookrightarrow the video. input: an espresso machine that makes \hookrightarrow coffee from human souls output: 1 | entity - whole (espresso \rightarrow machine) 2 | entity - whole (coffee) 3 | entity - whole (human souls) 4 | action - (espresso machine, coffee, → make) 5 | attribute - material (coffee, human \hookrightarrow souls) 6 | event - ambiguity (espresso → machine, coffee, make, human \hookrightarrow souls) query: Please generate a caption for \hookrightarrow the video. input: Three people standing next to an \hookrightarrow elephant along a river. output: 1 | entity - whole (people) 2 | other - count (people, ==3) 3 | entity - whole (elephant) 4 | entity - whole (river) 5 | attribute - state (people, stand) 6 | relation - spatial (three people, \hookrightarrow elephant, next to) 7 | relation - spatial (people, river, \hookrightarrow next to) 8 | relation - spatial (elephant, \hookrightarrow river, next to) 9 | event - ambiguity (people, ==3, \hookrightarrow stand) 10 | event - ambiguity (people, ==3, \hookrightarrow elephant, next to) 11 | event - ambiguity (people, ==3, \hookrightarrow river, next to) 12 | event - ambiguity (people, stand, \hookrightarrow elephant, next to) 13 | event - ambiguity (people, stand, \hookrightarrow river, next to) 14 | event - ambiguity (people, \hookrightarrow elephant, next to, river, next to) query: Please generate a caption for \hookrightarrow the video. input: Aerial view of downtown \hookrightarrow Manhattan, but with Millennium \hookrightarrow Wheel next to the Statue of \hookrightarrow Liberty. The Great Pyramid is on \hookrightarrow a sandy island near the buildings. output: 1 | entity - (downtown \hookrightarrow Manhattan)

- 2 | entity (Millennium Wheel)
- 3 | entity (the Statue of the Liberty)
- 4 | entity (the Great Pyramid)
- 5 | entity (island)
- 6 | entity (buildings) 7 | global (aerial view)
- 8 | attribute texture (island, sandy) 9 | relation - spatial (Millennium
- \hookrightarrow Wheel, the Statue of Liberty, \hookrightarrow next to)
- 10 | relation spatial (the Great \hookrightarrow Pyramid, island, on)
- 11 | relation spatial (the Great → Pyramid, buildings, near)
- \rightarrow near)
- query: Please generate a caption for \hookrightarrow the video.
- input: A laptop with external keyboard, \hookrightarrow mouse, phone and photo on a desk.
- output: 1 | entity whole (laptop)
- 2 | entity whole (keyboard) 3 | entity whole (mouse)
- 4 | entity whole (phone)
- 5 | entity whole (photo)
- 6 | entity whole (desk)
- 7 | attribute type (keyboard, → external)
- 8 | relation spatial (laptop, desk, ↔ on)
- 9 | relation spatial (keyboard, desk, ↔ on)
- 10 | relation spatial (mouse, desk, ↔ on)
- 11 | relation spatial (phone, desk, ↔ on)
- 12 | relation spatial (photo, desk, ↔ on)
- 13 | event ambiguity (laptop, ↔ external keyboard, mouse, phone, \hookrightarrow photo, desk, on)
- query: Please generate a caption for \rightarrow the video. input: A white slope covers the \hookrightarrow background, while the foreground \hookrightarrow features a grassy slope with \hookrightarrow several rams grazing and one \hookrightarrow measly and underdeveloped \hookrightarrow every reen in the foreground. output: 1 | entity - whole (slopes) 2 | other - count (slopes, ==2) 3 | entity - whole (rams) 4 | entity - whole (evergreen) 5 | attribute - color (slope_1, white) 6 | attribute - texture (slope_2, \hookrightarrow grassy) 7 | attribute - state (evergreen, \hookrightarrow measly and underdeveloped) 8 | relation - spatial (slope_1, \hookrightarrow background, in) 9 | relation - spatial (slope_2, \hookrightarrow foreground, in)
- 10 | relation spatial (several, rams, \hookrightarrow grassy slope_2, on)
- 11 | attribute state (several rams, \hookrightarrow graze)

```
12 | event - ambiguity (slope_1, white,
    → background, in)
13 | event - ambiguity (slope_2,

→ grassy, foreground, in)

14 | event - ambiguity (several, rams,
    \hookrightarrow slope_2, grassy, on)
query: Please generate a caption for
    \hookrightarrow the video.
input: A man walks into a room and sits
    \hookrightarrow on a chair. A dog follows him.
output: 1 | entity - whole (man)
2 | entity - whole (room)
3 | entity - whole (chair)
4 | entity - whole (dog)
5 | action - (man, walk, room)
6 | action - (man, sit on, chair)
7 | action - (dog, follow, man)
8 | relation - temporal (man, sit,
    \hookrightarrow before, walk)
9 | relation - temporal (dog, follows,
    \hookrightarrow after, man, sit)
10 | event - temporal (man, walks into
    \hookrightarrow a room and sits on a chair, dog
    \hookrightarrow follows him)
query: Please generate a caption for
    \hookrightarrow the video.
input: A car is parked by the roadside.
    \hookrightarrow Later, it starts moving and
    \hookrightarrow drives away.
output: 1 | entity - whole (car)
2 | entity - whole (roadside)
3 | relation - spatial (car, roadside,
    ↔ park)
4 | action - (car, move)
5 | action - (car, drives away)
6 | relation - temporal (car, starts,
    \hookrightarrow after, parked)
7 | relation - temporal (car, drive
→ away, after, parked)
8 | event - temporal (car, move,
    \hookrightarrow roadside, park, after)
9 | event - temporal (car, drive away,
    \hookrightarrow roadside, park, after)
10 | event - temporal (car, starts,

→ parked, move, drive away)

query: What's unusual in this video?
input: A man is running across a street
    \hookrightarrow while carrying a large bag. This
    \hookrightarrow is unusual because people
    \hookrightarrow typically do not carry large bags
    \hookrightarrow while running across streets.
output: 1 | entity - whole (man)
2 | entity - whole (street)
3 | entity - whole (bag)
4 | relation - spatial (man, run,
    → street)
5 | entity - scale (large bag)
6 | relation - spatial (man, carry,
    \hookrightarrow large bag)
7 | relation - temporal (man, carry,
    \hookrightarrow while, running)
8 | event - ambiguity (man, large bag,
    ↔ carry)
9 | event - temporal (man, run, street,
    \hookrightarrow while, carry, large bag)
```

I.2 Fact Extraction for Text-to-Video

```
input: A male skateboarder is trying to
   \hookrightarrow pull off a trick on the ramp.
output: 1 | entity - whole
    \hookrightarrow (skateboarder)
2 | entity - whole (ramp)
3 | attribute - type (skateboarder,
    \hookrightarrow male)
4 | action - (male skateboarder, pull
   \hookrightarrow off a trick)
5 | relation - spatial (male
    \hookrightarrow skateboarder, ramp, on)
6 | event - ambigity (skateboarder,
    \hookrightarrow male, pull off a trick)
7 | event - ambiguity (male
   → skateboarder, ramp, on)
8 | event - ambiguity (skateboarder,
    \hookrightarrow pull off a trick, ramp, on)
input: A car playing soccer, digital
   \hookrightarrow art.
output: 1 | entity - whole (car)
2 | global - (digital art)
3 | action - (car, soccer, play)
input: A set of 2x2 emoji icons with
    ↔ happy, angry, surprised and
    \hookrightarrow sobbing faces. The emoji icons
    \hookrightarrow look like pigs. All of the pigs
    \hookrightarrow are wearing crowns.
output: 1 | entity - whole (emoji icons)
2 | other - count (emoji icons, ==4)
3 | attribute - state (emoji icons, 2x2
    \hookrightarrow grid)
4 | attribute - type (emoji icons, pig)
5 | attribute - state (emoji_1, happy)
6 | attribute - state (emoji_2, angry)
7 | attribute - state (emoji_3,
   \hookrightarrow surprised)
8 | attribute - state (emoji_4, sobbing
   \hookrightarrow face)
9 | entity - part (pig's crown)
input: a photo of bear and dining
    \hookrightarrow table; dining table is below bear
output: 1 | global - (photo)
2 | entity - whole (bear)
3 | entity - whole (dining table)
4 | relation - spatial (dining table,
    \hookrightarrow bear, below)
input: A group of children sitting in
    \hookrightarrow the grass with two of them
    \hookrightarrow holding a Frisbee .
output: 1 | entity - whole (children)
2 | entity - whole (grass)
3 | entity - whole (frisbee)
4 | attribute - state (children, sit)
5 \mid relation - spatial (a group of
    \hookrightarrow children, grass, sitting in)
6 | entity - part (two of the children)
7 | action - (two of the children,
    \hookrightarrow frisbee, hold)
input: the word 'START' written in
  \hookrightarrow chalk on a sidewalk
output: 1 | entity - whole (word)
2 | entity - whole (sidewalk)
3 | other - text rendering (word,
```

```
→ "START")
4 | attribute - texture (word, chalk)
5 | relation - spatial (word 'START',
    \hookrightarrow sidewalk, on)
input: A pear, orange, and two bananas
   \hookrightarrow in a wooden bowl.
output: 1 | entity - whole (pear)
2 | entity - whole (orange)
3 | entity - whole (bananas)
4 | other - count (bananas, ==2)
5 | entity - whole (bowl)
6 | attribute - material (bowl, wood)
7 | relation - spatial (pear, bowl, in)
8 | relation - spatial (orange, bowl,
   → in)
9 | relation - spatial (bananas, bowl,
   \rightarrow in)
10 | relation - spatial (bananas, bowl,
    \rightarrow in)
11 | event - ambiguity (pear, orange,

→ bananas, ==2, bowl, in)

input: Closeup picture of the front of
   \hookrightarrow a clean motorcycle.
output: 1 | entity - whole (motorcycle)
2 | global - (closeup)
3 | global - (picture)
4 | attribute - state (motorcycle,
   \hookrightarrow clean)
5 | entity - part (front of the clean
   ↔ motorcycle)
input: a sad man with green hair
output: 1 | entity - whole (man)
2 | entity - part (man's hair)
3 | attribute - state (man, sad)
4 | attribute - color (man's hair,
   \hookrightarrow green)
5 | event - ambiguity (man, sad, man's
    \hookrightarrow hair, green)
input: A commercial airplane with
    \hookrightarrow propellers flying through the air.
output: 1 | entity - whole (airplane)
2 | entity - part (airplane's
   → propellers)
3 | action - (airplane, air, fly
   \rightarrow through)
4 | event - ambiguity (airplane, with

→ propellers, air, fly through)

input: A little boy grips a soccer ball
    \hookrightarrow in his arms surrounded by other
    \hookrightarrow youth soccer players.
output: 1 | entity - whole (boy)
2 | entity - whole (ball)
3 | entity - whole (soccer players)
4 | entity - part (boy's arms)
5 | entity - scale (boy, little)
6 | attribute - type (ball, soccer)
7 | attribute - state (soccer players,
   ↔ youth)
8 | relation - spatial (little boy,
   \hookrightarrow ball, grip in his arms)
9 | relation - spatial (little boy
    \hookrightarrow gripping the ball in his arms,
    \hookrightarrow soccer players, surrounded by)
10 | event - ambiguity (boy's arm,
    \hookrightarrow little, ball, soccer, grip in his
```

 \rightarrow arms)

- 11 | event ambiguity (boy, little, \hookrightarrow soccer players, youth, surrounded ↔ by)
- input: A traffic light and a signpost \hookrightarrow at a crossroads intersection near \hookrightarrow a waterway.
- output: 1 | entity whole (traffic \hookrightarrow light)
- 2 | entity whole (signpost) 3 | entity whole (crossroads
- \hookrightarrow intersection)
- 4 | entity whole (waterway)
- 5 | relation spatial (traffic light, \hookrightarrow crossroads intersection, at)
- 6 | relation spatial (signpost, ↔ crossroads intersection, at)
- 7 | relation spatial (traffic light, \hookrightarrow waterway, near)
- 8 | relation spatial (signpost, \hookrightarrow waterway, near)
- 9 | relation spatial (crossroads ↔ intersection, waterway, near)
- 10 | event ambiguity (traffic light, ← signpost, crossroads \hookrightarrow intersection, at)
- 11 | event ambiguity (traffic light, ↔ crossroads intersection, at, \hookrightarrow waterway, near)
- 12 | event spatial (signpost, ↔ crossroads intersection, at, → waterway, near)
- input: a photo of dining table and ← traffic light; traffic light is \hookrightarrow below dining table
- output: 1 | global (photo)
- 2 | entity whole (dining table)
- 3 | entity whole (traffic light)
- 4 | relation spatial (traffic light, \hookrightarrow dining table, below)
- input: A realistic photo of a \hookrightarrow Pomeranian dressed up like a \hookrightarrow 1980s professional wrestler with \hookrightarrow neon green and neon orange face \hookrightarrow paint and bright green wrestling \hookrightarrow tights with bright orange boots. output: 1 | global - (photo)
- 2 | entity whole (Pomeranian)
 3 | global (realistic)
- 4 | entity part (Pomeranian's costume)
- 5 | attribute type (Pomeranian's ↔ costume, 1980s professional \hookrightarrow wrestler)
- 6 | entity part (Pomeranian's \hookrightarrow costume's wrestling tights)
- 7 | entity part (Pomeranian's \hookrightarrow costume's wrestling tights' boots)
- 8 | entity part (Pomeranian's \hookrightarrow facepaint)
- 9 | attribute color (Pomeranian's \hookrightarrow facepaint, neon green)
- 10 | attribute color (Pomeranian's → facepaint, neon orange)
- 11 | attribute color (Pomeranian's ↔ costume's wrestling tights, \hookrightarrow bright green)
- 12 | attribute color (Pomeranian's

```
→ costume's wrestling tights'

    \hookrightarrow boots, bright orange)
input: a four-piece band on a stage in
   \hookrightarrow front of a small crowd
output: 1 | entity - whole (band)
2 | entity - whole (stage)
3 | entity - whole (crowd)
4 | other - count (band members, ==4)
5 | attribute - shape (crowd, small)
6 | relation - spatial (four-piece
   \hookrightarrow band, stage, on)
7 | relation - spatial (four-piece
   \hookrightarrow band, crowd, in front of)
8 | relation - spatial (stage, crowd,
   \hookrightarrow in front of)
9 | event - ambiguity (band, ==4
   \hookrightarrow picece, stage, on)
10 | event - ambiguity (band, ==4
    → picece, crowd, small, in front of)
11 | event - ambiguity (stage, crowd,
    \hookrightarrow small, in front off)
input: two laptops, a mouse cord, and a
   → monitor
output: 1 | entity - whole (laptops)
2 | other - count (laptops, ==2)
3 | entity - whole (mouse coord)
4 | entity - whole (monitor)
input: A red motorcycle parked by paint
   \hookrightarrow chipped doors.
output: 1 | entity - whole (motorcycle)
2 | entity - whole (doors)
3 | attribute - color (motorcycle, red)
4 | attribute - state (door, paint
    \hookrightarrow chipped)
5 | relation - spatial (red motorcycle,
    \hookrightarrow paint chipped door, next to)
6 | attribute - state (motorcycle,
    \hookrightarrow parked)
7 | event- ambiguity (motorcycle, red,
   \hookrightarrow door, paint chipped, next to)
8 | event- ambiguity (motorcycle, red,
    \hookrightarrow parked)
input: A cube made of denim. A cube
   \hookrightarrow with the texture of denim.
output: 1 | entity - whole (cube)
2 | attribute - material (cube, denim)
3 | attribute - texture (cube, denim)
input: an espresso machine that makes
  \hookrightarrow coffee from human souls
output: 1 | entity - whole (espresso
    \hookrightarrow machine)
2 | entity - whole (coffee)
3 | entity - whole (human souls)
4 | action - (espresso machine, coffee,
   → make)
5 | attribute - material (coffee, human
   \rightarrow souls)
6 | event - ambiguity (espresso
    ← machine, coffee, make, human
    \hookrightarrow souls)
input: Three people standing next to an
   \hookrightarrow elephant along a river.
output: 1 | entity - whole (people)
2 | other - count (people, ==3)
```

| 3 entity - | whole (| (elephant) |
|--------------|---------|------------|
|--------------|---------|------------|

- 4 | entity whole (river)
- 5 | attribute state (people, stand)
- 6 | relation spatial (three people, \hookrightarrow elephant, next to)
- 7 | relation spatial (people, river, \hookrightarrow next to)
- 8 | relation spatial (elephant, \hookrightarrow river, next to)
- 9 | event ambiguity (people, ==3, \hookrightarrow stand)
- 10 | event ambiguity (people, ==3, \hookrightarrow elephant, next to)
- 11 | event ambiguity (people, ==3,
- \hookrightarrow elephant, next to)
- 13 | event ambiguity (people, stand, \hookrightarrow river, next to)
- 14 | event ambiguity (people, \hookrightarrow elephant, next to, river, next to)
- input: Aerial view of downtown ← Manhattan, but with Millennium \hookrightarrow Wheel next to the Statue of \hookrightarrow Liberty. The Great Pyramid is on \hookrightarrow a sandy island near the buildings. output: 1 | entity - (downtown \hookrightarrow Manhattan) 2 | entity - (Millennium Wheel)
- 3 | entity (the Statue of the Liberty)
- 4 | entity (the Great Pyramid)
- 5 | entity (island)
- 6 | entity (buildings)
- 7 | global (aerial view)
- 8 | attribute texture (island, sandy)
- 9 | relation spatial (Millennium → Wheel, the Statue of Liberty,
- \rightarrow next to)
- 10 | relation spatial (the Great → Pyramid, island, on)
- 11 | relation spatial (the Great ← Pyramid, buildings, near)
- 12 | event ambiguity (the Great \hookrightarrow Pyramid, island, on, buildings, \hookrightarrow near)
- input: A laptop with external keyboard, \hookrightarrow mouse, phone and photo on a desk.
- output: 1 | entity whole (laptop) 2 | entity whole (keyboard) 3 | entity whole (mouse)

- 4 | entity whole (phone)
- 5 | entity whole (photo) 6 | entity - whole (desk)
- 7 | attribute type (keyboard, \hookrightarrow external)
- 8 | relation spatial (laptop, desk, \rightarrow on)
- 9 | relation spatial (keyboard, desk, \rightarrow on)
- 10 | relation spatial (mouse, desk, ↔ on)
- 11 | relation spatial (phone, desk, \rightarrow on)
- 12 | relation spatial (photo, desk, ↔ on)
- 13 | event ambiguity (laptop, ↔ external keyboard, mouse, phone, \hookrightarrow photo, desk, on)

```
input: A white slope covers the
    \hookrightarrow background, while the foreground
    \hookrightarrow features a grassy slope with
    \hookrightarrow several rams grazing and one
    \hookrightarrow measly and underdeveloped
    \hookrightarrow evergreen in the foreground.
output: 1 | entity - whole (slopes)
2 | other - count (slopes, ==2)
3 | entity - whole (rams)
4 | entity - whole (evergreen)
5 | attribute - color (slope_1, white)
6 | attribute - texture (slope_2,
    ↔ grassy)
7 | attribute - state (evergreen,
    \hookrightarrow measly and underdeveloped)
8 | relation - spatial (slope_1,
    ↔ background, in)
9 | relation - spatial (slope_2,
    \hookrightarrow foreground, in)
10 | relation - spatial (several, rams,
    \hookrightarrow grassy slope_2, on)
11 | attribute - state (several rams,
    \hookrightarrow graze)
12 | event - ambiguity (slope_1, white,
    \hookrightarrow background, in)
13 | event - ambiguity (slope_2,
    → grassy, foreground, in)
14 | event - ambiguity (several, rams,
    \hookrightarrow slope_2, grassy, on)
input: A man walks into a room and sits
    \hookrightarrow on a chair. A dog follows him.
output: 1 | entity - whole (man)
2 | entity - whole (room)
3 | entity - whole (chair)
4 | entity - whole (dog)
5 | action - (man, walk, room)
6 | action - (man, sit on, chair)
7 | action - (dog, follow, man)
8 | relation - temporal (man, sit,
    \hookrightarrow before, walk)
9 | relation - temporal (dog, follows,
    \hookrightarrow after, man, sit)
10 | event - temporal (man, walks into
     \hookrightarrow a room and sits on a chair, dog
    \hookrightarrow follows him)
input: A car is parked by the roadside.
    \hookrightarrow Later, it starts moving and
    \hookrightarrow drives away.
output: 1 | entity - whole (car)
2 | entity - whole (roadside)
3 | relation - spatial (car, roadside,
    → park)
4 | action - (car, move)
5 | action - (car, drives away)
6 | relation - temporal (car, starts,
    \hookrightarrow after, parked)
7 | relation - temporal (car, drive
    \hookrightarrow away, after, parked)
8 | event - temporal (car, move,
    \hookrightarrow roadside, park, after)
9 | event - temporal (car, drive away,
    → roadside, park, after)
10 | event - temporal (car, starts,
    \hookrightarrow parked, move, drive away)
```

```
input: A man is running across a street
    \hookrightarrow while carrying a large bag. This
```

 \hookrightarrow is unusual because people

 \hookrightarrow typically do not carry large bags

 \hookrightarrow while running across streets.

output: 1 | entity - whole (man)

- 2 | entity whole (street) 3 | entity - whole (bag)
- 4 | relation spatial (man, run, \hookrightarrow street)
- 5 | entity scale (large bag)
- 6 | relation spatial (man, carry, \hookrightarrow large bag)
- 7 | relation temporal (man, carry, ↔ while, running)
- 8 | event ambiguity (man, large bag, \hookrightarrow carry)
- 9 | event temporal (man, run, street, \hookrightarrow while, carry, large bag)

I.3 Question Generation

input: A male skateboarder is trying to \hookrightarrow pull off a trick on the ramp. 1 | entity - whole (skateboarder)

- 2 | entity whole (ramp)
- 3 | attribute type (skateboarder,
- \rightarrow male)
- 4 | action (male skateboarder, pull \hookrightarrow off a trick)
- 5 | relation spatial (male → skateboarder, ramp, on)
- 6 | event ambigity (skateboarder, \hookrightarrow male, pull off a trick)
- 7 | event ambiguity (male → skateboarder, ramp, on)
- 8 | event ambiguity (skateboarder, \hookrightarrow pull off a trick, ramp, on)
- output: 1 | Is there a skateboarder?
- 2 | Is there a ramp?
- 3 | Is the skateboarder male?
- 4 | Is the skateboarder pulling off a \hookrightarrow trick?
- 5 | Is the skateboarder on the ramp?
- 6 | Is the male skateboarder on the \hookrightarrow ramp?
- 7 | Is the male skateboarder on the \rightarrow ramp?
- 8 | Is the skateboarder pulling off a \hookrightarrow trick on the ramp?
- input: A car playing soccer, digital \hookrightarrow art.
- 1 | entity whole (car)
- 2 | global (digital art)
- 3 | action (car, soccer, play)
- output: 1 | Is there a car?
- 2 | Is this digital art?
- 3 | Is the car playing soccer?
- input: A set of 2x2 emoji icons with \hookrightarrow happy, angry, surprised and ↔ sobbing faces. The emoji icons \hookrightarrow look like pigs. All of the pigs \hookrightarrow are wearing crowns.
- 1 | entity whole (emoji icons)
 2 | other count (emoji icons, ==4)
- 3 | attribute state (emoji icons, 2x2 \hookrightarrow grid)
- 4 | attribute type (emoji icons, pig)
- 5 | attribute state (emoji_1, happy)

```
6 | attribute - state (emoji_2, angry)
7 | attribute - state (emoji_3,
    \hookrightarrow surprised)
8 | attribute - state (emoji_4, sobbing
   \hookrightarrow face)
9 | entity - part (pig's crown)
output: 1 | nan
2 | Is there a total of four emoji
    \hookrightarrow icons?
3 | Were the emojis in a 2x2 grid?
4 | Did emojis look like pigs?
5 | Did one emoji look happy?
6 | Did one emoji look angry?
7 | Did one emoji look surprised?
8 | Did the emoji have a sobbing face?
9 | Are all the emoji wearing crowns?
input: a photo of bear and dining
    \hookrightarrow table; dining table is below bear
1 | global - (photo)
2 | entity - whole (bear)
3 | entity - whole (dining table)
4 | relation - spatial (dining table,

→ bear, below)
output: 1 | Is this a photo?
2 | Is there a bear?
3 | Is there a dining table?
4 | Is the dining table below the bear?
input: A group of children sitting in
    \hookrightarrow the grass with two of them
    \hookrightarrow holding a Frisbee .
1 | entity - whole (children)
2 | entity - whole (grass)
3 | entity - whole (frisbee)
4 | attribute - state (children, sit)
5 | relation - spatial (a group of
   \hookrightarrow children, grass, sitting in)
6 | entity - part (two of the children)
7 | action - (two of the children,
    \hookrightarrow frisbee, hold)
output: 1 | Are there a group of
   \hookrightarrow children?
2 | Is there grass?
3 | Is there a frisbee?
4 | Are the children sitting?
5 | Are a group of children sitting in
    \hookrightarrow the grass?
6 | Are there two of the children?
7 | Are two of the children holding a
    \rightarrow frisbee?
input: the word 'START' written in
   \hookrightarrow chalk on a sidewalk
1 | entity - whole (word)
2 | entity - whole (sidewalk)
3 | other - text rendering (word,
   \hookrightarrow "START")
4 | attribute - texture (word, chalk)
5 | relation - spatial (word 'START',
    \hookrightarrow sidewalk, on)
output: 1 | Is there a word?
2 | Is there a sidewalk?
3 | Does the word say "START"?
4 | Is the word written in chalk?
5 | Is the word 'START' on the sidewalk?
input: A pear, orange, and two bananas
    \hookrightarrow in a wooden bowl.
1 | entity - whole (pear)
```

- 2 | entity whole (orange)
- 3 | entity whole (bananas)
 4 | other count (bananas, ==2)
- 5 | entity whole (bowl)
- 6 | attribute material (bowl, wood)
- 7 | relation spatial (pear, bowl, in)
 8 | relation spatial (orange, bowl,
- \rightarrow in)
- 9 | relation spatial (bananas, bowl, → in)
- 10 | relation spatial (bananas, bowl, ⇔ in)
- 11 | event ambiguity (pear, orange, \hookrightarrow bananas, ==2, bowl, in)
- output: 1 | Is there a pear?
- 2 | Is there an orange?
- 3 | Are there bananas?
- 4 | Are there two bananas?
- 5 | Is there a bowl?
- 6 | Is the bowl made of wood?
- 7 | Is the pear in the wooden bowl?
- 8 | Is the orange in the wooden bowl?
- 9 | Are bananas in the wooden bowl?
- 10 | Are bananas in the wooden bowl?
- 11 | Are the pear, the orange and two \hookrightarrow bananas bananas in the same \hookrightarrow wooden bowl?
- input: Closeup picture of the front of \hookrightarrow a clean motorcycle.
- 1 | entity whole (motorcycle)
- 2 | global (closeup)
- 3 | global (picture)
- 4 | attribute state (motorcycle, \hookrightarrow clean)
- 5 \mid entity part (front of the clean → motorcycle)
- output: 1 | Is there a motorcycle?
- 2 | Is this a closeup image?
- 3 | Is this a picture?
- 4 | Is the motorcycle clean?
- 5 | Is the closeup picture in the front \hookrightarrow of the clean motorcycle?

input: a sad man with green hair

- 1 | entity whole (man)
 2 | entity part (man's hair)
- 3 | attribute state (man, sad)
- 4 | attribute color (man's hair,
- ↔ green)
- 5 | event ambiguity (man, sad, man's ↔ hair, green)
- output: 1 | Is there a man?
- 2 | Is there hair?
- 3 | Was the man sad?
- 4 | Is the hair green?
- 5 | Is the sad man with hair green?

input: A commercial airplane with \hookrightarrow propellers flying through the air.

- 1 | entity whole (airplane)
- 2 | entity part (airplane's → propellers)
- 3 | action (airplane, air, fly \hookrightarrow through)
- 4 | event ambiguity (airplane, with → propellers, air, fly through)
- output: 1 | Is there an airplane?
- 2 | Does the airplane have propellers?
- 3 | Is the airplane flying through the

```
\hookrightarrow air?
4 | Is the airplane with propellers
    \hookrightarrow flying through the air?
input: A little boy grips a soccer ball
    \hookrightarrow in his arms surrounded by other
    \hookrightarrow youth soccer players.
1 | entity - whole (boy)
2 | entity - whole (ball)
3 | entity - whole (soccer players)
4 | entity - part (boy's arms)
5 | entity - scale (boy, little)
6 | attribute - type (ball, soccer)
7 | attribute - state (soccer players,
    \hookrightarrow youth)
8 | relation - spatial (little boy,
    \hookrightarrow ball, grip in his arms)
9 | relation - spatial (little boy
    \hookrightarrow gripping the ball in his arms,
    \hookrightarrow soccer players, surrounded by)
10 | event - ambiguity (boy's arm,
    \hookrightarrow little, ball, soccer, grip in his
    \hookrightarrow arms)
11 | event - ambiguity (boy, little,
    \hookrightarrow soccer players, youth, surrounded
    ↔ by)
output: 1 | Is there a boy?
2 | Is there a ball?
3 | Are there other soccer players?
4 | Does the boy have arms?
5 | Is the boy little?
6 | Is the ball a soccer ball?
7 | Are the other soccer players young?
8 | Is the boy gripping the ball in his
    \rightarrow arms?
9 | Is the little boy surrounded by the
    \hookrightarrow other soccer players?
10 | Is the little boy gripping the
    \hookrightarrow soccer ball in his arms?
11 | Is the little boy surrounded by
    \hookrightarrow the other youth soccer players?
input: A traffic light and a signpost
    \hookrightarrow at a crossroads intersection near
    \hookrightarrow a waterway.
1 | entity - whole (traffic light)
2 | entity - whole (signpost)
3 | entity - whole (crossroads
    \hookrightarrow intersection)
4 | entity - whole (waterway)
5 | relation - spatial (traffic light,

→ crossroads intersection, at)

6 | relation - spatial (signpost,
    ↔ crossroads intersection, at)
7 | relation - spatial (traffic light,
    \hookrightarrow waterway, near)
8 | relation - spatial (signpost,
    \hookrightarrow waterway, near)
9 | relation - spatial (crossroads
    ↔ intersection, waterway, near)
10 | event - ambiguity (traffic light,
    → signpost, crossroads
    \hookrightarrow intersection, at)
11 | event - ambiguity (traffic light,
    \hookrightarrow crossroads intersection, at,
    \hookrightarrow waterway, near)
12 | event - spatial (signpost,

→ crossroads intersection, at,

    \hookrightarrow waterway, near)
output: 1 | Is there a light?
```

- 2 | Is there a signpost?
- 3 | Is there an intersection?
- 4 | Is there a waterway?
- 5 | Is the light a traffic light?
- 6 | Is the intersection a crossroads \hookrightarrow intersection?
- 7 | Is the traffic light at the \hookrightarrow crossroads intersection?
- 8 | Is the signpost at the crossroads \hookrightarrow intersection?
- 9 | Is the intersection near the \hookrightarrow waterway?
- 10 | Are the traffic light and signpost \hookrightarrow at a crossrodas intersection?
- 11 | Is the traffic light at a \hookrightarrow crossrodas intersection near \hookrightarrow waterway?
- 12 | Is the signpost at a crossrodas \hookrightarrow intersection near waterway?
- input: a photo of dining table and \hookrightarrow traffic light; traffic light is \hookrightarrow below dining table
- 1 | global (photo)
 2 | entity whole (dining table)
- 3 | entity whole (traffic light)
- 4 | relation spatial (traffic light, \hookrightarrow dining table, below)
- output: 1 | Is this a photo?
- 2 | Is there a dining table?
- 3 | Is there a traffic light?
- 4 | Is the traffice light below the \hookrightarrow dining table?
- input: A realistic photo of a \hookrightarrow Pomeranian dressed up like a \hookrightarrow 1980s professional wrestler with \hookrightarrow neon green and neon orange face
 - \hookrightarrow paint and bright green wrestling
 - \hookrightarrow tights with bright orange boots.
- 1 | global (photo)
 2 | entity whole (Pomeranian)
 3 | global (realistic)
- 4 | entity part (Pomeranian's costume)
- 5 | attribute type (Pomeranian's \hookrightarrow costume, 1980s professional \hookrightarrow wrestler)
- 6 | entity part (Pomeranian's ↔ costume's wrestling tights)
- 7 | entity part (Pomeranian's \hookrightarrow costume's wrestling tights' boots)
- 8 | entity part (Pomeranian's \hookrightarrow facepaint)
- 9 | attribute color (Pomeranian's → facepaint, neon green)
- 10 | attribute color (Pomeranian's → facepaint, neon orange)
- 11 | attribute color (Pomeranian's ↔ costume's wrestling tights, \hookrightarrow bright green)
- 12 | attribute color (Pomeranian's → costume's wrestling tights' \hookrightarrow boots, bright orange)
- output: 1 | Is this a photo?
- 2 | Is there a Pomeranian?
- 3 | Is the photo realistic?
- 4 | Is the Pomeranian dressed up?
- 5 | Is the costume of a 1980s ↔ professional wrestler?
- 6 | Are wrestling tights included in

```
\rightarrow the costume?
7 | Did the costume come with boots?
8 | Does the Pomeranian has a facepaint?
9 | Is the facepaint neon green?
10 | Is the facepaint neon orange?
11 | Are the wrestling tights bright
    \hookrightarrow green?
12 | Are the boots bright orange?
input: a four-piece band on a stage in
    \hookrightarrow front of a small crowd
1 | entity - whole (band)
2 | entity - whole (stage)
3 | entity - whole (crowd)
4 | other - count (band members, ==4)
5 | attribute - shape (crowd, small)
6 | relation - spatial (four-piece
   \hookrightarrow band, stage, on)
7 | relation - spatial (four-piece
    \hookrightarrow band, crowd, in front of)
8 | relation - spatial (stage, crowd,
    \hookrightarrow in front of)
9 | event - ambiguity (band, ==4
    \hookrightarrow picece, stage, on)
10 | event - ambiguity (band, ==4
    ← picece, crowd, small, in front of)
11 | event - ambiguity (stage, crowd,
    \hookrightarrow small, in front off)
output: 1 | Is there a band?
2 | Is there a stage?
3 | Is there a crowd?
4 | Is the band a fourpiece band?
5 | Is the crowd small?
6 | Is the band on the stage?
7 | Is the band in front of the crowd?
8 | Is the stage in front of the crowd?
9 | Are the four-piece band on the
   \hookrightarrow stage?
10 | Is the four-piece band in front of
    \hookrightarrow the small crowd?
11 | Is the stage in front of the small
    \hookrightarrow crowd?
input: two laptops, a mouse cord, and a
   \hookrightarrow monitor
1 | entity - whole (laptops)
2 | other - count (laptops, ==2)
3 | entity - whole (mouse coord)
4 | entity - whole (monitor)
output: 1 | Are there laptops?
2 | Are there two laptops?
3 | Is there a cord?
4 | Is there a monitor?
input: A red motorcycle parked by paint
   \hookrightarrow chipped doors.
1 | entity - whole (motorcycle)
2 | entity - whole (doors)
3 | attribute - color (motorcycle, red)
4 | attribute - state (door, paint
    \hookrightarrow chipped)
5 | relation - spatial (red motorcycle,
    \hookrightarrow paint chipped door, next to)
6 | attribute - state (motorcycle,
    \rightarrow parked)
7 | event- ambiguity (motorcycle, red,
    \hookrightarrow door, paint chipped, next to)
8 | event- ambiguity (motorcycle, red,
   → parked)
output: 1 | Is there a motorcycle?
```

4 | Is the paint chipped? 5 | Is the motorcycle next to doors? 6 | Is the motorcycle parked? 7 | Is the red motorcycle next to paint \hookrightarrow chipped doors? 8 | Is the red motorcycle parked? input: A cube made of denim. A cube \hookrightarrow with the texture of denim. 1 | entity - whole (cube) 2 | attribute - material (cube, denim) 3 | attribute - texture (cube, denim) output: 1 | Is there a cube? 2 | Is the cube made of denim? 3 | Does the cube have texture of denim? input: an espresso machine that makes \hookrightarrow coffee from human souls 1 | entity - whole (espresso machine) 2 | entity - whole (coffee) 3 | entity - whole (human souls) 4 | action - (espresso machine, coffee, → make) 5 | attribute - material (coffee, human \hookrightarrow souls) 6 | event - ambiguity (espresso → machine, coffee, make, human \hookrightarrow souls) output: 1 | Do we have an espresso ← machine? 2 | Do we have coffee? 3 | Do human beings have souls? 4 | Is the espresso machine making ↔ coffee? 5 | Is the expersso made of human souls? 6 | Is the expersso machine making \hookrightarrow coffe with human souls? input: Three people standing next to an \hookrightarrow elephant along a river. 1 | entity - whole (people) 2 | other - count (people, ==3) 3 | entity - whole (elephant) 4 | entity - whole (river) 5 | attribute - state (people, stand) 6 | relation - spatial (three people, \hookrightarrow elephant, next to) 7 | relation - spatial (people, river, \hookrightarrow next to) 8 | relation - spatial (elephant, \hookrightarrow river, next to) 9 | event - ambiguity (people, ==3, \hookrightarrow stand) 10 | event - ambiguity (people, ==3, \hookrightarrow elephant, next to) 11 | event - ambiguity (people, ==3, → river, next to)
12 | event - ambiguity (people, stand, \hookrightarrow elephant, next to) 13 | event - ambiguity (people, stand, \hookrightarrow river, next to) 14 | event - ambiguity (people, \hookrightarrow elephant, next to, river, next to) output: 1 | Are there people? 2 | Are there three people? 3 | Is there an elephant?

2 | Are there any doors?

3 | Are the doors painted?

- 4 | Is there a river?
- 5 | Are people standing?

```
6 | Are people next to the elephant?
7 | Are people next to the river?
8 | Is the elephant next to the river?
9 | Are the three people standing?
10 | Are the three people next to the
    \hookrightarrow elephant?
11 | Are the three people next to the
    \hookrightarrow river?
12 | Are people stadning next to an
    \hookrightarrow elephant?
13 | Are people standing next to the
    \hookrightarrow river?
14 | Are people next to the river and
    \hookrightarrow an elephant?
input: Aerial view of downtown
    ↔ Manhattan, but with Millennium
    \hookrightarrow Wheel next to the Statue of
    \hookrightarrow Liberty. The Great Pyramid is on
    \hookrightarrow a sandy island near the buildings.
1 | entity - (downtown Manhattan)
2 | entity - (Millennium Wheel)
3 | entity - (the Statue of the Liberty)
4 | entity - (the Great Pyramid)
5 | entity - (island)
6 | entity - (buildings)
7 | global - (aerial view)
8 | attribute - texture (island, sandy)
9 | relation - spatial (Millennium
    \hookrightarrow Wheel, the Statue of Liberty,
    \hookrightarrow next to)
10 | relation - spatial (the Great
    \hookrightarrow Pyramid, island, on)
11 | relation - spatial (the Great
    \hookrightarrow Pyramid, buildings, near)
12 | event - ambiguity (the Great

→ Pyramid, island, on, buildings,

    \hookrightarrow near)
output: 1 | Is downtown Manhattan there?
2 | Is Millennium Wheel there?
3 | Is the Statue of Liberty there?
4 | Is the Great Pyramid there?
5 | Is there an island?
6 | Are there buildings?
7 | Is this an aerial view?
8 | Is there the island sandy?
9 | Is the Millennium Wheel next to the
    \hookrightarrow Statue of Liberty?
10 | Is the Great Pyramid on the sandy
    \hookrightarrow island?
11 | Is the Great Pyramid near the
    \hookrightarrow buildings?
12 | Is the Great Pyramid on a sady
    \hookrightarrow island near the buildings?
input: A laptop with external keyboard,
    \hookrightarrow mouse, phone and photo on a desk.
1 | entity - whole (laptop)
2 | entity - whole (keyboard)
3 | entity - whole (mouse)
4 | entity - whole (phone)
5 | entity - whole (photo)
6 | entity - whole (desk)
7 | attribute - type (keyboard,
    \hookrightarrow external)
8 | relation - spatial (laptop, desk,
    ↔ on)
9 | relation - spatial (keyboard, desk,
    → on)
```

↔ on) 11 | relation - spatial (phone, desk, \rightarrow on)

- 12 | relation spatial (photo, desk,
- 🔶 on) 13 | event - ambiguity (laptop,
- ↔ external keyboard, mouse, phone, \hookrightarrow photo, desk, on)
- output: 1 | Is there a laptop?
- 2 | Is there a keyboard?
- 3 | Is there a mouse?
- 4 | Is there a phone?
- 5 | Is there a photo?
- 6 | Is there a desk?
- 7 | Is the keyboard external?
- 8 | Is the laptop on the desk?
- 9 | Is the keyboard on the desk?
- 10 | Is the mouse on the desk? 11 | Is the phone on the desk?
- 12 | Is the photo on the desk?
- 13 | Is all laptop, external keyboard, \hookrightarrow mouse, phone, photo on the same \hookrightarrow desk?
- input: A white slope covers the → background, while the foreground \hookrightarrow features a grassy slope with ← several rams grazing and one \hookrightarrow measly and underdeveloped \hookrightarrow every reen in the foreground.
- 1 | entity whole (slopes)
- 2 | other count (slopes, ==2)
- 3 | entity whole (rams)
 4 | entity whole (evergreen)
- 5 | attribute color (slope_1, white)
- 6 | attribute texture (slope_2, ↔ grassy)
- 7 | attribute state (evergreen, \hookrightarrow measly and underdeveloped)
- 8 | relation spatial (slope_1, \hookrightarrow background, in)
- 9 | relation spatial (slope_2, \hookrightarrow foreground, in)
- 10 | relation spatial (several, rams, \hookrightarrow grassy slope_2, on)
- 11 | attribute state (several rams, → graze)
- 12 | event ambiguity (slope_1, white, \hookrightarrow background, in)
- 13 | event ambiguity (slope_2, \hookrightarrow grassy, foreground, in)
- 14 | event ambiguity (several, rams, \hookrightarrow slope_2, grassy, on)
- output: 1 | Are there slopes?
- 2 | Are there two slopes?
- 3 | Are there rams?
- 4 | Is there everyreen?
- 5 | Is one slope white?
- 6 | Is one slope grassy?
- 7 | Is the evergreen measly and \hookrightarrow underdeveloped?
- 8 | Is the slope in the background?
- 9 | Is the slope in the foreground?
- 10 | Are the several rams on the slope?
- 11 | Are the several rams grazing on \hookrightarrow grass?
- 12 | Is the white slope in the \hookrightarrow background?
- 13 | Is the grassy slope in the \hookrightarrow foreground?

^{10 |} relation - spatial (mouse, desk,

14 | Are the several rams on the grassy → slope? input: A man walks into a room and sits \hookrightarrow on a chair. A dog follows him. 1 | entity - whole (man) 2 | entity - whole (room) 3 | entity - whole (chair) 4 | entity - whole (dog) 5 | action - (man, walk, room) 6 | action - (man, sit on, chair) 7 | action - (dog, follow, man) 8 | relation - temporal (man, sit, \hookrightarrow before, walk) 9 | relation - temporal (dog, follows, \hookrightarrow after, man, sit) 10 | event - temporal (man, walks into \hookrightarrow a room and sits on a chair, dog \hookrightarrow follows him) output: 1 | Is there a man? 2 | Is there a room? 3 | Is there a chair? $4 \mid$ Is there a dog? 5 | Does the man walk into the room? 6 | Does the man sit on the chair? 7 | Does the dog follow the man? 8 | Does the man sit before walking? 9 | Does the dog follow after the man \rightarrow sat? 10 | Does the dog follow after the man \hookrightarrow who walked into a room and sits \hookrightarrow on a chair? input: A car is parked by the roadside. ← Later, it starts moving and \hookrightarrow drives away. 1 | entity - whole (car) 2 | entity - whole (roadside) 3 | relation - spatial (car, roadside, ↔ park) 4 | action - (car, move) 5 | action - (car, drives away) 6 | relation - temporal (car, starts, \hookrightarrow after, parked) 7 | relation - temporal (car, drive \hookrightarrow away, after, parked) 8 | event - temporal (car, move, → roadside, park, after) 9 | event - temporal (car, drive away, → roadside, park, after)
10 | event - temporal (car, starts, \hookrightarrow parked, move, drive away) output: 1 | Is there a car? 2 | Is there a roadside? 3 | Does the car park near the roadside? 4 | Des the car move? 5 | Does the car drive away? 6 | Does the car move after being \rightarrow parked? 7 | Does the car drive away after being \rightarrow parked? 8 | Does the car move after being \hookrightarrow parked near roadside? 9 | Does the car drive away after being \hookrightarrow parked near roadside? 10 | Is that a same car which parked by \hookrightarrow the roadsid and then starts \hookrightarrow moving and drives away? input: A man is running across a street

 \hookrightarrow while carrying a large bag. This \hookrightarrow is unusual because people \hookrightarrow typically do not carry large bags \hookrightarrow while running across streets.

- 1 | entity whole (man)
- 2 | entity whole (street) 3 | entity whole (bag)
- 4 | relation spatial (man, run,
- \hookrightarrow street)
- 5 | entity scale (large bag)
- 6 | relation spatial (man, carry, \hookrightarrow large bag)
- 7 | relation temporal (man, carry, \rightarrow while, running)
- 8 | event ambiguity (man, large bag, ↔ carry)
- 9 | event temporal (man, run, street, \hookrightarrow while, carry, large bag)
- output: 1 | Is there a man?
- 2 | Is there a street?
- 3 | Is there a bag?
- 4 | Is the man running across the \hookrightarrow street?
- 5 | Is a bag large?
- 6 | Is the man carrying a bag?
- 7 | Is the man carrying a bag while \rightarrow running?
- 8 | Is the man carrying a large bag?
- 9 | Is the man carrying a big bag while \hookrightarrow running across a street?

I.4 Dependency Generation

input: A male skateboarder is trying to \hookrightarrow pull off a trick on the ramp. 1 | entity - whole (skateboarder) 2 | entity - whole (ramp) 3 | attribute - type (skateboarder, \rightarrow male) 4 | action - (male skateboarder, pull \hookrightarrow off a trick) 5 | relation - spatial (male → skateboarder, ramp, on) 6 | event - ambigity (skateboarder, → male, pull off a trick) 7 | event - ambiguity (male → skateboarder, ramp, on) 8 | event - ambiguity (skateboarder, \hookrightarrow pull off a trick, ramp, on) output: 1 | 0 2 | 0 3 | 1 4 | 1 5 | 1,3 6 | 3,4 7 | 3,5 8 | 4,5 input: A car playing soccer, digital \hookrightarrow art. 1 | entity - whole (car) 2 | global - (digital art) 3 | action - (car, soccer, play) output: 1 | 0 2 | 0 3 | 1 input: A set of 2x2 emoji icons with → happy, angry, surprised and

```
\hookrightarrow sobbing faces. The emoji icons
    \hookrightarrow look like pigs. All of the pigs
    \hookrightarrow are wearing crowns.
1 | entity - whole (emoji icons)
2 | other - count (emoji icons, ==4)
3 | attribute - state (emoji icons, 2x2
    \rightarrow grid)
4 | attribute - type (emoji icons, pig)
5 | attribute - state (emoji_1, happy)
6 | attribute - state (emoji_2, angry)
7 | attribute - state (emoji_3,
    \hookrightarrow surprised)
8 | attribute - state (emoji_4, sobbing
    \hookrightarrow face)
9 | entity - part (pig's crown)
output: 1 | 0
2 | 0
3 | 1
4 | 1
5 | 1
6 | 1
7 | 1
8 | 1
9 | 1,4
input: a photo of bear and dining
    \hookrightarrow table; dining table is below bear
1 | global - (photo)
2 | entity - whole (bear)
3 | entity - whole (dining table)
4 | relation - spatial (dining table,
    → bear, below)
output: 1 | 0
2 | 0
3 | 0
4 | 2,3
input: A group of children sitting in
    \hookrightarrow the grass with two of them
    \hookrightarrow holding a Frisbee .
1 | entity - whole (children)
2 | entity - whole (grass)
3 | entity - whole (frisbee)
4 | attribute - state (children, sit)
5 | relation - spatial (a group of
    \hookrightarrow children, grass, sitting in)
6 | entity - part (two of the children)
7 | action - (two of the children,
    \rightarrow frisbee, hold)
output: 1 | 0
2 | 0
3 | 0
4 | 1
5 | 1,2
6 | 1
7 | 3,6
input: the word 'START' written in
    \hookrightarrow chalk on a sidewalk
1 | entity - whole (word)
2 | entity - whole (sidewalk)
3 | other - text rendering (word,
    \hookrightarrow "START")
4 | attribute - texture (word, chalk)
5 | relation - spatial (word 'START',
   → sidewalk, on)
output: 1 | 0
2 | 0
3 | 1
4 | 1
```

```
5 | 2,3
```

```
input: A pear, orange, and two bananas
    \hookrightarrow in a wooden bowl.
1 | entity - whole (pear)
2 | entity - whole (orange)
3 | entity - whole (bananas)
4 | other - count (bananas, ==2)
5 | entity - whole (bowl)
6 | attribute - material (bowl, wood)
7 | relation - spatial (pear, bowl, in)
8 | relation - spatial (orange, bowl,
    → in)
9 | relation - spatial (bananas, bowl,
    → in)
10 | relation - spatial (bananas, bowl,
    → in)
11 | event - ambiguity (pear, orange,
    \hookrightarrow bananas, ==2, bowl, in)
output: 1 | 0
2 | 0
3 | 0
4 | 0
5 | 0
6 1 0
7 | 1,5
8 | 2,5
9 | 3,5
10 | 4,9
11 | 7,8,10
input: Closeup picture of the front of
    \hookrightarrow a clean motorcycle.
1 | entity - whole (motorcycle)
2 | global - (closeup)
3 | global - (picture)
4 | attribute - state (motorcycle,
   \hookrightarrow clean)
5 | entity - part (front of the clean
    \rightarrow motorcycle)
output: 1 | 0
2 | 0
3 | 0
4 | 0
5 | 1
input: a sad man with green hair
1 | entity - whole (man)
2 | entity - part (man's hair)
3 | attribute - state (man, sad)
4 | attribute - color (man's hair,
   → areen)
5 | event - ambiguity (man, sad, man's
   → hair, green)
output: 1 | 0
2 | 1
3 | 1
4 | 2
5 | 3,4
input: A commercial airplane with
    \hookrightarrow propellers flying through the air.
1 | entity - whole (airplane)
2 | entity - part (airplane's
    \rightarrow propellers)
3 | action - (airplane, air, fly
    \hookrightarrow through)
4 | event - ambiguity (airplane, with

→ propellers, air, fly through)

output: 1 | 0
```

```
2 | 0
3 | 1
4 | 2,3
input: A little boy grips a soccer ball
     \hookrightarrow in his arms surrounded by other
    \hookrightarrow youth soccer players.
1 | entity - whole (boy)
2 | entity - whole (ball)
3 | entity - whole (soccer players)
4 | entity - part (boy's arms)
5 | entity - scale (boy, little)
6 | attribute - type (ball, soccer)
7 | attribute - state (soccer players,
    \rightarrow youth)
8 | relation - spatial (little boy,
    \hookrightarrow ball, grip in his arms)
9 | relation - spatial (little boy
    \hookrightarrow gripping the ball in his arms,
    \hookrightarrow soccer players, surrounded by)
10 | event - ambiguity (boy's arm,
    \hookrightarrow little, ball, soccer, grip in his
    \hookrightarrow arms)
11 | event - ambiguity (boy, little,
    \hookrightarrow soccer players, youth, surrounded
    ⇔ by)
output: 1 | 0
2 | 0
3 1 0
4 | 0
5 | 1
6 | 1
7 | 3
8 | 2,4
9 | 1,3
10 | 4,5,6,8
11 | 5,7,9
input: A traffic light and a signpost
    \hookrightarrow at a crossroads intersection near
    \hookrightarrow a waterway.
1 | entity - whole (traffic light)
2 | entity - whole (signpost)
3 | entity - whole (crossroads
    \hookrightarrow intersection)
4 | entity - whole (waterway)
5 | relation - spatial (traffic light,
    \hookrightarrow crossroads intersection, at)
6 | relation - spatial (signpost,

→ crossroads intersection, at)

7 | relation - spatial (traffic light,
    \hookrightarrow waterway, near)
8 | relation - spatial (signpost,
    ↔ waterway, near)
9 | relation - spatial (crossroads
    \hookrightarrow intersection, waterway, near)
10 | event - ambiguity (traffic light,
    \hookrightarrow signpost, crossroads
    \hookrightarrow intersection, at)
11 | event - ambiguity (traffic light,

→ crossroads intersection, at,

    \hookrightarrow waterway, near)
12 | event - spatial (signpost,

→ crossroads intersection, at,

    \hookrightarrow waterway, near)
output: 1 | 0
2 | 0
3 | 0
4 | 0
5 | 1,3
```

7 | 1,4 8 | 2,4 9 | 3,4 10 | 5,6 11 | 5,7 12 | 6,8 input: a photo of dining table and \hookrightarrow traffic light; traffic light is \hookrightarrow below dining table 1 | global - (photo) 2 | entity - whole (dining table) 3 | entity - whole (traffic light) 4 | relation - spatial (traffic light, \hookrightarrow dining table, below) output: 1 | 0 2 | 0 3 | 0 4 | 2,3 input: A realistic photo of a \hookrightarrow Pomeranian dressed up like a \hookrightarrow 1980s professional wrestler with \hookrightarrow neon green and neon orange face \hookrightarrow paint and bright green wrestling \hookrightarrow tights with bright orange boots. 1 | global - (photo) 2 | entity - whole (Pomeranian) 3 | global - (realistic) 4 | entity - part (Pomeranian's costume) 5 | attribute - type (Pomeranian's → costume, 1980s professional \hookrightarrow wrestler) 6 | entity - part (Pomeranian's ↔ costume's wrestling tights) 7 | entity - part (Pomeranian's ↔ costume's wrestling tights' boots) 8 | entity - part (Pomeranian's \hookrightarrow facepaint) 9 | attribute - color (Pomeranian's → facepaint, neon green) 10 | attribute - color (Pomeranian's ← facepaint, neon orange) 11 | attribute - color (Pomeranian's → costume's wrestling tights, \rightarrow bright green) 12 | attribute - color (Pomeranian's ↔ costume's wrestling tights' \hookrightarrow boots, bright orange) output: 1 | 0 2 | 0 3 | 0 4 | 2 5 | 4 6 | 4 7 | 4 8 | 2 9 | 8 10 | 8 11 | 6 12 | 7 input: a four-piece band on a stage in \hookrightarrow front of a small crowd 1 | entity - whole (band) 2 | entity - whole (stage) 3 | entity - whole (crowd) 4 | other - count (band members, ==4)

6 | 2,3

- 5 | attribute shape (crowd, small)

```
6 | relation - spatial (four-piece
    \hookrightarrow band, stage, on)
7 | relation - spatial (four-piece
    \hookrightarrow band, crowd, in front of)
8 | relation - spatial (stage, crowd,
    \hookrightarrow in front of)
9 | event - ambiguity (band, ==4
    \hookrightarrow picece, stage, on)
10 | event - ambiguity (band, ==4
    \hookrightarrow picece, crowd, small, in front of)
11 | event - ambiguity (stage, crowd, \hookrightarrow small, in front off)
output: 1 | 0
2 | 0
3 | 0
4 | 1
5 | 3
6 | 2,4
7 | 3,4
8 | 2,3
9 | 2,4
10 | 4,5,7
11 | 2,5,8
input: two laptops, a mouse cord, and a
    → monitor
1 | entity - whole (laptops)
2 | other - count (laptops, ==2)
3 | entity - whole (mouse coord)
4 | entity - whole (monitor)
output: 1 | 0
2 | 0
3 | 0
4 | 0
input: A red motorcycle parked by paint
    \hookrightarrow chipped doors.
1 | entity - whole (motorcycle)
2 | entity - whole (doors)
3 | attribute - color (motorcycle, red)
4 | attribute - state (door, paint
    \hookrightarrow chipped)
5 | relation - spatial (red motorcycle,
    \hookrightarrow paint chipped door, next to)
6 | attribute - state (motorcycle,
    \hookrightarrow parked)
7 | event- ambiguity (motorcycle, red,
    \hookrightarrow door, paint chipped, next to)
8 | event- ambiguity (motorcycle, red,
    \hookrightarrow parked)
output: 1 | 0
2 | 0
3 | 0
4 | 1
5 | 2
6 | 2,3
7 | 3,4,5
8 | 3,6
input: A cube made of denim. A cube
   \hookrightarrow with the texture of denim.
1 | entity - whole (cube)
2 | attribute - material (cube, denim)
3 | attribute - texture (cube, denim)
output: 1 | 0
2 | 1
3 | 1
input: an espresso machine that makes
```

 \hookrightarrow coffee from human souls

2 | entity - whole (coffee) 3 | entity - whole (human souls) 4 | action - (espresso machine, coffee, → make) 5 | attribute - material (coffee, human → souls) 6 | event - ambiguity (espresso \hookrightarrow machine, coffee, make, human \hookrightarrow souls) output: 1 | 0 $2 \mid 0$ 3 | 0 4 | 1,2 5 | 2,3 6 | 4,5 input: Three people standing next to an \hookrightarrow elephant along a river. 1 | entity - whole (people) 2 | other - count (people, ==3) 3 | entity - whole (elephant) 4 | entity - whole (river) 5 | attribute - state (people, stand) 6 | relation - spatial (three people, \hookrightarrow elephant, next to) 7 | relation - spatial (people, river, \rightarrow next to) 8 | relation - spatial (elephant, \hookrightarrow river, next to) 9 | event - ambiguity (people, ==3, \hookrightarrow stand) 10 | event - ambiguity (people, ==3, \hookrightarrow elephant, next to) 11 | event - ambiguity (people, ==3, \hookrightarrow river, next to) 12 | event - ambiguity (people, stand, \hookrightarrow elephant, next to) 13 | event - ambiguity (people, stand, \hookrightarrow river, next to) 14 | event - ambiguity (people, \hookrightarrow elephant, next to, river, next to) output: 1 | 0 2 | 1 3 | 0 4 | 0 5 | 16 | 1,3 7 | 1,4 8 | 2,4 9 | 2,5 10 | 2,6 11 | 2,7 12 | 5,6 13 | 5,7 14 | 6,7 input: Aerial view of downtown \hookrightarrow Manhattan, but with Millennium \hookrightarrow Wheel next to the Statue of \hookrightarrow Liberty. The Great Pyramid is on \hookrightarrow a sandy island near the buildings. 1 | entity - (downtown Manhattan) 2 | entity - (Millennium Wheel) 3 | entity - (the Statue of the Liberty) 4 | entity - (the Great Pyramid) 5 | entity - (island) 6 | entity - (buildings) 7 | global - (aerial view)

8 | attribute - texture (island, sandy)

1 | entity - whole (espresso machine)

```
9 | relation - spatial (Millennium
    \hookrightarrow Wheel, the Statue of Liberty,
    \hookrightarrow next to)
10 | relation - spatial (the Great
    \hookrightarrow Pyramid, island, on)
11 | relation - spatial (the Great

→ Pyramid, buildings, near)
12 | event - ambiguity (the Great
    → Pyramid, island, on, buildings,
    \hookrightarrow near)
output: 1 | 0
2 | 0
3 | 0
4 | 0
5 | 0
6 | 0
7 | 0
8 | 5
9 | 2,3
10 | 4,5
11 | 4,6
12 | 10,11
input: A laptop with external keyboard,
   \hookrightarrow mouse, phone and photo on a desk.
1 | entity - whole (laptop)
2 | entity - whole (keyboard)
3 | entity - whole (mouse)
4 | entity - whole (phone)
5 | entity - whole (photo)
6 | entity - whole (desk)
7 | attribute - type (keyboard,
    \hookrightarrow external)
8 | relation - spatial (laptop, desk,
    \rightarrow on)
9 | relation - spatial (keyboard, desk,
    ↔ on)
10 | relation - spatial (mouse, desk,
    → on)
11 | relation - spatial (phone, desk,
    \rightarrow on)
12 | relation - spatial (photo, desk,
    ↔ on)
13 | event - ambiguity (laptop,
    \hookrightarrow external keyboard, mouse, phone,
    \hookrightarrow photo, desk, on)
output: 1 | 0
2 | 0
3 | 0
4 | 0
5 | 0
6 | 0
7 | 0
8 | 1,6
9 | 2,6
10 | 3,6
11 | 4,6
12 | 5,6
13 | 8,9,10,11,12
input: A white slope covers the
    \hookrightarrow background, while the foreground
    \hookrightarrow features a grassy slope with
    ← several rams grazing and one
    \hookrightarrow measly and underdeveloped
    \hookrightarrow evergreen in the foreground.
1 | entity - whole (slopes)
2 | other - count (slopes, ==2)
3 | entity - whole (rams)
4 | entity - whole (evergreen)
```

5 | attribute - color (slope_1, white) 6 | attribute - texture (slope_2, ↔ grassy) 7 | attribute - state (evergreen, \hookrightarrow measly and underdeveloped) 8 | relation - spatial (slope_1, \hookrightarrow background, in) 9 | relation - spatial (slope_2, \hookrightarrow foreground, in) 10 | relation - spatial (several, rams, \hookrightarrow grassy slope_2, on) 11 | attribute - state (several rams, \hookrightarrow graze) 12 | event - ambiguity (slope_1, white, → background, in) 13 | event - ambiguity (slope_2, \hookrightarrow grassy, foreground, in) 14 | event - ambiguity (several, rams, → slope_2, grassy, on) output: 1 | 0 2 | 1 3 | 0 4 | 0 5 | 1 6 | 1 7 | 4 8 | 5 9 | 1 10 | 1 11 | 1,3 12 | 5,8 13 | 6,9 14 | 6,10 input: A man walks into a room and sits \hookrightarrow on a chair. A dog follows him. 1 | entity - whole (man)
2 | entity - whole (room) 3 | entity - whole (chair) 4 | entity - whole (dog) 5 | action - (man, walk, room) 6 | action - (man, sit on, chair) 7 | action - (dog, follow, man) 8 | relation - temporal (man, sit, \hookrightarrow before, walk) 9 | relation - temporal (dog, follows, → after, man, sit) 10 | event - temporal (man, walks into \hookrightarrow a room and sits on a chair, dog \hookrightarrow follows him) output: 1 | 0 2 | 0 3 | 0 4 | 0 5 | 1,2 6 | 1,3 7 | 1,4 8 | 5,7 9 | 6,7 10 | 8,9 input: A car is parked by the roadside. \hookrightarrow Later, it starts moving and \hookrightarrow drives away. 1 | entity - whole (car) 2 | entity - whole (roadside) 3 | relation - spatial (car, roadside,

 \hookrightarrow park)

- 4 | action (car, move)
- 5 | action (car, drives away)

```
6 | relation - temporal (car, starts,
     → after, parked)
7 | relation - temporal (car, drive
    \hookrightarrow away, after, parked)
8 | event - temporal (car, move,
→ roadside, park, after)
9 | event - temporal (car, drive away,

→ roadside, park, after)

10 | event - temporal (car, starts,
    \hookrightarrow parked, move, drive away)
output: 1 | 0
2 | 0
3 | 1,2
4 | 1
5 | 1
6 | 1,4
7 | 1, 5
8 | 3,6
9 | 3,7
10 | 6,7
input: A man is running across a street
    \hookrightarrow while carrying a large bag. This
    \hookrightarrow is unusual because people
    \hookrightarrow typically do not carry large bags
    \hookrightarrow while running across streets.
1 | entity - whole (man)
2 | entity - whole (street)
3 | entity - whole (bag)
4 | relation - spatial (man, run,
    \hookrightarrow street)
5 | entity - scale (large bag)
6 | relation - spatial (man, carry,
    \hookrightarrow large bag)
7 | relation - temporal (man, carry,
    \hookrightarrow while, running)
8 | event - ambiguity (man, large bag,
    ↔ carry)
9 | event - temporal (man, run, street,
    → while, carry, large bag)
output: 1 | 0
2 | 0
3 | 0
4 | 1, 2
5 | 3
6 | 1, 5
7 | 4, 7
8 | 5,6
9 | 4, 7
```

J Annotation Details

We show UI for all human evaluation tasks in Figure 5, Figure 6, Figure 7, Figure 8, and Figure 9.

Please score the faithfulness for the video-text pair.

Question:

Generate a short caption of the video.

Text:

A man in a black shirt and camouflage pants is shooting a bow and arrow at a target.

Video



Please rate the faithfulness (1 to 5):

- \bigcirc 1 Completely Hallucinated
- \bigcirc 2 Mostly Unfaithful
- \bigcirc 3 Partially Faithful
- \bigcirc 4 Mostly Faithful
- \bigcirc 5 Fully Faithful

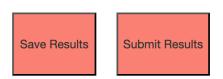


Figure 5: UI for faithfulness evaluation of human annotation.

Task 2: Matched Tuple-Question Pairs Annotation

You are provided with a list of tuples and a list of questions. Your task is to identify and annotate which questions semantically match which tuples.

Please input pairs of matching tuple/question indices. Each pair should indicate that the tuple and question express the same meaning or describe the same concept.

Example: Tuple: 7 | action - (humans, feed, hamsters) Question: 7 | Are humans feeding the hamsters? This pair is semantically consistent and should be included.

Non-matching pairs should not be included in your annotation.

Use the "Add Pair" button to input multiple matching pairs.

Please ensure the tuple and question indices are within valid ranges and avoid duplicates.

Elapsed Time: 0:0:8

Tuples annotated by human:

1 | entity - whole (woman) 2 | entity - whole (product) 3 | action - (woman, talk about, product)



- I Is there a woman?
 I Is there a product?
 I Is the woman talking about a product?

Semantic Match Pairs

| 1 | 1 | Delete |
|----------|---|--------|
| 2 | 2 | Delete |
| 3 | 3 | Delete |
| Add Pair | | |

Matched Pair Count: 3




Figure 6: UI for question quality evaluation of human annotation.

Task 3: Dependency Verification

You are given a list of tuples extracted from a textual description, as well as a list of dependencies between them. Each dependency is written in the format a | b, indicating that Tuple a is semantically dependent on Tuple b.

For example, 6 | 3,4 means Tuple 6 depends on Tuples 3 and 4 to be meaningful or accurate

- Your task is to verify whether each listed dependency is logically valid based on the content and relationships among the tuples.
 - Select "Valid" if the dependency makes logical sense (i.e., a truly requires b to be understood or supported).
 Select "Invalid" if the dependency is not necessary or does not reflect a real relationship.

Example:

| Tuples: 3 attribute - state (woman, emotionally distressed) 4 action - (woman, cry) 6 event - ambiguity (woman, cry, emotionally distressed) |
|---|
| Dependency: 6 3,4 \rightarrow This means Tuple 6 (the event) depends on both Tuples 3 and 4. |
| ✓ This dependency is Valid, because Tuple 6 combines the action ("cry") and the state ("emotionally distressed") described separately in Tuples 3 and 4. |

Please review all tuples and dependencies carefully before making your judgment.

Elapsed Time: 0:0:12

Text:

First, we see a woman standing in front of a table with a bag on it. Next, we see a young woman holding a bag and talking to another woman. Then, a woman is seen holding a purse in front of a table with a bag on it. After that, we see a woman standing in front of a table with a bag on it and talking to another woman. Next, we see a woman holding a purse in front of a table with a bag on it. Then, a woman is seen standing in front of a table with a bag on it and talking to another woman. Next, we see a woman holding a purse in front of a table with a bag on it. Then, a woman is seen standing in front of a table with a bag on it and talking to another woman. Next, we see a woman holding a purse in front of a table with a bag on it. Then, a woman is seen standing in front of a table with a bag on it and talking to another woman. Following that, we see a woman holding a purse in front of a table with a bag on it. Finally, we see a woman standing in front of a table with a bag on it and talking to another woman. Throughout the video, we see various objects such as bags, purses, tables, and chairs. We also see a woman wearing a red shirt and a young girl with a back backpack.

Tuples:

| 1 | entity - whole (woman) |
|----|--|
| 2 | entity - whole (table) |
| 3 | entity - whole (bag) |
| 4 | entity – whole (young woman) |
| 5 | entity - whole (purse) |
| 6 | entity - whole (chair) |
| 7 | entity - whole (shirt) |
| 8 | entity - whole (backpack) |
| 9 | attribute - color (shirt, red) |
| 10 | attribute - color (backpack, black) |
| 11 | relation - spatial (woman, stand, in front of, table) |
| 12 | relation – spatial (bag, table, on) |
| 13 | action – (young woman, hold, bag) |
| 14 | action - (woman, talk, another woman) |
| 15 | action – (woman, hold, purse) |
| 16 | relation - spatial (purse, in front of, table) |
| 17 | event – temporal (woman, stand, in front of, table, bag, on) |
| 18 | event – temporal (young woman, hold, bag, talk, another woman) |
| 19 | event – temporal (woman, hold, purse, in front of, table, bag, on) |
| 20 | event - temporal (woman, stand, in front of, table, bag, on, talk, another woman |
| 21 | event - temporal (woman, hold, purse, in front of, table, bag, on) |
| 22 | event - temporal (woman, stand, in front of, table, bag, on, talk, another woman |
| 23 | event - temporal (woman, hold, purse, in front of, table, bag, on) |
| 24 | event - temporal (woman, stand, in front of, table, bag, on, talk, another woman |

| Dependency Validation: | (|
|--|---|
| Tuple 1 dependes on Tuple 0? Valid Invalid | |
| Tuple 2 dependes on Tuple 0? Valid Invalid | |
| Tuple 3 dependes on Tuple 0? Valid Invalid | |
| Tuple 4 dependes on Tuple 0? Valid Invalid | |
| Tuple 5 dependes on Tuple 0? Valid Invalid | |
| Tuple 6 dependes on Tuple 0? • Valid Invalid | |
| Tuple 7 dependes on Tuple 0? Valid Invalid | |
| Tuple 8 dependes on Tuple 0? Valid Invalid | |
| Tuple 9 dependes on Tuple 7? Valid Invalid | |
| Tuple 10 dependes on Tuple 87 Valid Invalid | |
| Tuple 11 dependes on Tuple 1, 2? Valid Invalid | |
| Tuple 12 dependes on Tuple 2, 3? Valid Invalid | |
| Tuple 13 dependes on Tuple 4, 3? Valid Invalid | |
| Tuple 14 dependes on Tuple 1? Valid Invalid | |
| Tuple 15 dependes on Tuple 1, 5? Valid Invalid | |
| Tuple 16 dependes on Tuple 5, 2? Valid Invalid | |
| Tuple 17 dependes on Tuple 11, 12? Valid Invalid | |
| Tuple 18 dependes on Tuple 13, 147 Valid Invalid | |
| Tuple 19 dependes on Tuple 15, 16? Valid Invalid | |
| Tuple 20 dependes on Tuple 11, 12, 14? Valid Invalid | |
| Tuple 21 dependes on Tuple 15, 16? Valid Invalid | |
| Tuple 22 dependes on Tuple 11, 12, 14? Valid Invalid | |
| Tuple 23 dependes on Tuple 15, 16? Valid Invalid | |
| Tuple 24 dependes on Tuple 11, 12, 14? Valid Invalid | |



Figure 7: UI for dependency verification of human annotation.

Task 4: Tuple to Question

You are provided with a list of tuples, which represent structured facts extracted from a longer passage of text. For each tuple, an automatically generated yes/no question is provided.

Your task is to evaluate whether the question accurately captures the meaning of the tuple and is a well-formed yes/no question.

Please go through each pair of (tuple, question) and decide if the question is valid.

At the end, enter the total number of valid questions.

This number must be between 0 and the total number of tuples.
 A valid question should be:
 Semantically faithful to the original tuple.
 Grammatically correct and clear.
 Well-formed as a yes/no question.

Submit Results

Elapsed Time: 0:0:8

Tuples:

16

Save Results

| 1 entity – whole (hockey player) | 1 Is there a hockey player? |
|--|---|
| 2 attribute - color (hockey player's jersey, blue and white) | 2 Is the hockey player's jersey blue and white? |
| 3 entity - whole (gym) | 3 Is there a gym? |
| 4 action - (hockey player, play, game) | 4 Is the hockey player playing a game? |
| 5 relation - spatial (hockey player, gym, in) | 5 Is the hockey player in the gym? |
| 6 entity - whole (ice) | 6 Is there ice? |
| 7 action - (hockey player, skate, ice) | 7 Is the hockey player skating on the ice? |
| 8 entity – whole (basketball hoop) | 8 Is there a basketball hoop? |
| 9 entity – whole (red and white ball) | 9 Is there a red and white ball? |
| 10 entity - whole (white and red ball) | 10 Is there a white and red ball? |
| <pre>11 event - temporal (hockey player, play, game, gym, first)</pre> | 11 Does the hockey player play a game in the gym first? |
| <pre>12 event - temporal (hockey player, skate, ice, next)</pre> | 12 Does the hockey player skate on the ice next? |
| 13 event - temporal (another hockey player, skate, ice, then) | 13 Does another hockey player skate on the ice then? |
| 14 event – temporal (hockey player, play, game, gym, after that) | 14 Does the hockey player play a game in the gym after that |
| 15 event - temporal (another hockey player, skate, ice, then) | 15 Does another hockey player skate on the ice then? |
| 16 event - temporal (hockey player, play, game, gym, finally) | 16 Does the hockey player play a game in the gym finally? |

Questions:

Figure 8: UI for the fact-to-question task of human evaluation.

Task 5: Video Question Answering

You are given a list of tuples and a set of Yes/No questions automatically generated from them. Your task is to watch the video and evaluate whether each question is grounded in the video content.

Please choose

Yes: The question is clearly supported by what is shown in the video.
No: The video clearly contradicts the question.
Invalid: The question depends on something that is not true (e.g., it is based on another question whose answer is "No").

Examples

Assume the video shows a dog running in a sunny garden.

- Q1: Is there a dog? → Yes
 Q2: Is the dog running? → Yes (Valid because Q1 = Yes)
 Q3: Is there a cat? → No

Submit Results

Save Results

- Q3: Is there a cat? → No
 Q4: Is the cat sleeping? → Invalid (depends on Q3 = No)
 Q5: Is it sunny? → Yes
 Q6: Is the dog enjoying the sun? → Yes (Valid because Q1 + Q5 = Yes)
 Q7: Is there a bird? → No
 Q8: Is the bird flying? → Invalid (depends on hallucinated bird)

Elapsed Time: 0:0:10

Query:

Generate a short caption of the video.

Answer:

First, we see a bowl of noodles with shrimp and vegetables on a red tablecloth. Next, we see the same bowl of noodles with shrimp and vegetables on a red tablecloth, but this time with a green leaf in the bowl. Then, we see a bowl of noodles with shrimp and vegetables on a red tablecloth, but this time with a green leaf in the bowl. In the following scene, we see the same bowl of noodles with shrimp and vegetables on a red tablecloth, but this time with a green leaf in the bowl. Then, we see a bowl of noodles with shrimp and vegetables on a red tablecloth, but this time with a green leaf in the background. Next, we see the same bowl of noodles with shrimp and vegetables on a red tablecloth, but this time with a green leaf in the background. Then, we see the same bowl of noodles with shrimp and vegetables on a red tablecloth, but this time with a green leaf in the background. Thun, we see the same bowl of noodles with shrimp and vegetables on a red tablecloth, but this time with a green leaf in the background. Throughout the video, we see shrimp and vegetables in the bowl and a green leaf in the background. Throughout the video, we see shrimp and vegetables in the bowl and a green leaf in the background. Throughout the video, we see shrimp and vegetables in the bowl and a green leaf in the background. Throughout the video, we see shrimp and vegetables in the bowl and a green leaf in the background. Throughout the video, we see shrimp and vegetables in the bowl and a green leaf in the background. Throughout the video, we see shrimp and vegetables in the bowl and a green leaf in the background. Throughout the video, we see shrimp and vegetables in the bowl and a green leaf in the background. Throughout the video, we see shrimp and vegetables in the bowl and a green leaf in the background. Throughout the video, we see shrimp and vegetables to the background. Throughout the video, we see shrimp and vegetables in the bowl and a green leaf in the background. In 1 | leation - spatial (bowl of noodles, tablecloth, und)

Questions:

| 1 Is there a bowl of noodles? | Yes | NoO |
|--|-------|-----|
| Invalid Question | | |
| 2 Is there shrimp? | Yes | NoO |
| Invalid Question | | |
| 3 Are there vegetables? | Yes | NoO |
| Invalid Question | | |
| 4 Is there a tablecloth? | Yes | NoO |
| Invalid Question | | |
| 5 Is there a green leaf? | Yes O | NoO |
| Invalid Question | | |
| 6 Is the tablecloth red? | Yes | NoO |
| Invalid Question | | |
| 7 Is the bowl of noodles on the tablecloth? | Yes | NoO |
| Invalid Question | | |
| 8 Is the shrimp in the bowl of noodles? | Yes O | NoO |
| Invalid Question | | |
| θ Are the vegetables in the bowl of noodles? | Yes | NoO |
| Invalid Question | | |
| 10 Is the green leaf in the bowl of noodles? | Yes | NoO |
| Invalid Question | | |
| 11 Is the green leaf in the background? | Yes | NoO |
| Invalid Question | | |
| 12 Is the bowl of noodles with shrimp and vegetables on a red tablecloth? | Yes | NoO |
| Invalid Question | | |
| 13 Is the bowl of noodles with shrimp, vegetables, and a green leaf in it? | Yes | NoO |
| Invalid Question | | |
| 14 Is the bowl of noodles with shrimp, vegetables, and a green leaf in it on a red tablecloth? | Yes | NoO |
| Invalid Question | | |
| 15 Is the bowl of noodles with shrimp, vegetables, and a green leaf in it with a green leaf in the background? | Yes | NoO |
| Invalid Question | | |
| | | |





Figure 9: UI for Video Question Answering of human annotation.