# arXiv:2507.03311v1 [cs.CL] 4 Jul 2025

## **GRAFT:** A Graph-based Flow-aware Agentic Framework for Document-level Machine Translation

Himanshu Dutta<sup>1</sup>, Sunny Manchanda<sup>2</sup>,

Prakhar Bapat<sup>2</sup> Meva Ram Gurjar<sup>2</sup>, Pushpak Bhattacharyya<sup>1</sup> <sup>1</sup>Indian Institute of Technology Bombay, India <sup>2</sup>DYSL-AI, DRDO, India {himanshud, pb}@cse.iitb.ac.in manchanda.sunny@gmail.com

#### Abstract

Document-level Machine Translation (DocMT) approaches often struggle with effectively capturing discourse-level phenomena. Existing approaches rely on heuristic rules to segment documents into discourse units, which rarely align with the true discourse structure required for accurate translation. Otherwise, they fail to maintain consistency throughout the document during translation. To address these challenges, we propose Graph-Augmented Agentic Framework for Document-Level Translation (GRAFT), a novel graphbased DocMT system that leverages Large Language Model (LLM) agents for document translation. Our approach integrates segmentation, directed acyclic graph (DAG) based dependency modelling, and discourse-aware translation into a cohesive framework. Experiments conducted across eight translation directions and six diverse domains demonstrate that GRAFT achieves significant performance gains over state-of-the-art DocMT systems. Specifically, GRAFT delivers an average improvement of 2.8 d-BLEU on the TED test sets from IWSLT2017 over strong baselines and 2.3 d-BLEU for domain-specific translation from English to Chinese. Moreover, our analyses highlight the consistent ability of GRAFT to address discourse-level phenomena, yielding coherent and contextually accurate translations.<sup>1</sup>

#### 1 Introduction

Document-level Machine Translation (DocMT) seeks to generate translations that not only preserve the meaning of individual sentences but also maintain coherence, cohesion, and consistency across an entire document (Bawden et al., 2018). While sentence-level MT has seen remarkable progress, translating longer texts remains challenging due to discourse phenomena that span multiple sentences or paragraphs (Maruf et al., 2021a).

Discourse phenomena in MT can be classified into *intra-discoursal* and *inter-discoursal* phenomena. Intra-discoursal phenomena, such as pronoun resolution, tense and aspect consistency, ellipsis recovery, and idiomatic expression translation-arise within a coherent segment of text. Inter-discoursal phenomena, such as entity co-reference, lexical cohesion (repetition of terminology), discourse connectives, and thematic progression-link separate segments to produce a fluent and coherent document (Hu and Wan, 2023).<sup>2</sup>

Prior work on document-level MT may be grouped into several strands. Early methods extended sentence models with context from adjacent sentences via multi-encoder or concatenation strategies (Jean et al., 2017; Wang et al., 2017a). Hierarchical attention networks condition translation on both word- and sentence-level encodings to capture structured context (Miculicich et al., 2018). Cachebased approaches store recently translated words or topical words in dynamic and topic caches to model coherence (Kuang et al., 2017; Tong et al., 2020). Continuous cache methods leverage a light-weight history memory to adapt translations on the fly (Tu et al., 2018). More recently, unified context models explicitly encode both local sentence context and global document context in Transformer architectures (Ohtani et al., 2019). Large-scale surveys have summarized these approaches and highlighted persistent gaps in modelling and evaluation (Maruf et al., 2021b).

Wang et al. (2025) focuses on treating documentlevel MT as a sequential translation task. They translate each sentence individually in a sequence, while maintaining a persistent memory, which is updated after the translation of each sentence. Similarly, Hu and Wan (2023) explore the inherent discourse structure present in documents by utiliz-

<sup>&</sup>lt;sup>1</sup>We release our anonymised codebase and data at https: //anonymous.4open.science/r/graft-docmt/.

<sup>&</sup>lt;sup>2</sup>We discuss various discourse-level phenomena prominent for the translation task in Appendix A.

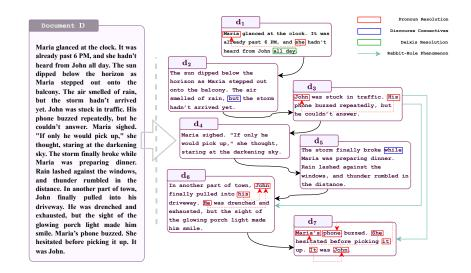


Figure 1: An example illustrating a document **D** segmented into discourse units  $(d_i)$ , represented as nodes in a directed acyclic graph. The structure highlights discourse-level phenomena, including **sequential connections between discourses, pronoun resolution, discourse connectives, deixis resolution,** and **the rabbit-hole phenomenon**. This representation demonstrates how a document's internal relationships and cohesive elements can be systematically analyzed. These phenomena are invisible to the existing approaches, with varying degrees of effects.

ing the paragraph as the discourse boundary. Both these approaches use heuristic rules to decide discourse boundaries, which are difficult to align with the idea of discourse segmentation for the task of translation.

Ideally, a discourse segmentation strategy should ensure that each discourse unit is self-contained for handling intra-discourse phenomena, such as pronoun resolution and verb tense consistency, utilizing its own context. Simultaneously, it should facilitate the handling of inter-discourse phenomena, like entity co-reference and lexical cohesion, by leveraging context from related discourse units. Further, most memory or cache-based documentlevel MT systems discussed above treat context as a flat or heuristic aggregation of preceding sentences, failing to model fine-grained dependencies between discourse units (Bawden et al., 2018; Voita et al., 2018, 2019). Figure 1 shows an example document segmented into discourses, annotated with various discourse phenomena.

These observations reveal three key gaps: (1) Lack of principled discourse segmentation aligned to translation, (2) Absence of structured dependency modelling between discourse units, and (3) Insufficient mechanisms to propagate rich, structured context during translation. To bridge these gaps, we propose **Graph-Augmented Translation Framework (GRAFT)**, an agent-based system for DocMT task that transforms a *source document D* into a directed-acyclic-graph (DAG) structure

of the discourses. We introduce four specialized agents: *Discourse Agent*: segments the document into self-contained discourse units via LLM-based algorithm, each discourse is a node in the DAG structure; *Edge Agent*: establishes directed edges between any pair of discourses whose translations require information-sharing; *Memory Agent*: extracts structured "local memory" (for translation) from each translated discourse; *Translation Agent*: combines each discourse with its incident memories (prioritizing the earliest dependencies) and invokes an LLM to produce contextually informed translations.

Our contributions are:

- Discourse-Graph Dependency Modelling (Subsection 3.1): We introduce a novel approach to represent the source document for translation as a Directed Acyclic Graph (DAG) to model dependencies between discourse segments effectively. This structural transformation leads to an average performance gain of 2.0 d-BLEU scores across eight translation directions when compared to translations performed without utilizing the DAG structure (Table 5 and Table 6).
- **GRAFT** (Section 3): We propose a novel LLM agent-based document-level machine translation system, which segments, connects, and translates discourse units by utilizing an intermediate DAG representation. GRAFT achieves an average performance gain of 6.4 d-BLEU scores

compared to a commercial translation system (Google Translate<sup>3</sup>), and **3.4** d-BLEU scores compared to similar LLM-based approaches across eight translation directions (Table 1). GRAFT achieves comparable performance with large closed-source models (OpenAI GPT models<sup>4</sup>) while showing qualitative improvements (Table 1 and Table 2).

Evaluation and Analysis (Section 4 and Section 5): We evaluate GRAFT on diverse language pairs (English (en) ↔ German (de), French (fr), Japanese (ja), Chinese (zh)) and domains (Fiction, News, Social, TED, and Novel). Our analysis highlights the importance of context propagation through the document for translation coherence, with our memory strategies yielding the best results, and reveals that translation consistency based on DAG-based representation aligns better with translation quality.

#### 2 Related Work

Document-Level MT Approaches: Document-to-Sentence (Doc2Sent) methods (Wang et al., 2017b; Miculicich et al., 2018; Guo and Nguyen, 2020) incorporate contextual signals from neighboring sentences to enhance translation quality but often treat sentences as isolated units during generation. This results in fragmented discourse and missed targetside cues, as highlighted by Mino et al. (2020); Jin et al. (2023). On the other hand, Document-to-Document (Doc2Doc) approaches (Wu et al., 2023; Wang et al., 2023a; Pang et al., 2025) jointly model multiple sentences, capturing long-range dependencies and improving discourse coherence. However, these approaches often face challenges with ultralong documents, such as content omissions and scalability limitations. Recent advances leverage large language models (LLMs) for document-level MT, as demonstrated by Wang et al. (2023a); Wu et al. (2024); Li et al. (2025). These models process long contexts to generate more coherent translations and address discourse-level phenomena.

Agentic Frameworks with LLMs: Agentic systems utilize autonomous LLMs to decompose complex tasks into specialized subtasks. Multiagent architectures, such as ExpeL (Zhao et al., 2024) and DELTA (Wang et al., 2025), employ

mechanisms like retrieval, iterative refinement, and multi-level memory to enhance task performance and ensure consistency. Related work (Park et al., 2023; Zhang et al., 2024; Qian et al., 2025; Madaan et al., 2023; Koneru et al., 2024; Guo et al., 2024) explores agentic paradigms for maintaining longcontext memory, refining outputs, and addressing discourse-level challenges. These frameworks often draw upon discourse theories Grosz and Sidner (1986); Mann and Thompson (1988) for segmenting and maintaining text coherence.

#### **3** Graph-Augmented Agentic Framework for Document-Level Translation

We define a *source document* D as a sequence of n sentences,  $D = \{s_1, s_2, \ldots, s_n\}$ . The goal of DocMT is to generate a *target document*  $\hat{D} = \{\hat{t}_1, \hat{t}_2, \ldots, \hat{t}_m\}$  that is both fluent and faithful to D, preserving intra- and inter-discourse phenomena (e.g. coreference, discourse connectives, terminology consistency). We hypothesize that if we segment D into coherent *discourses*, translate each discourse with its own context augmented by relevant context from related discourses, and then stitch the segment translations together, we can effectively address document-level challenges.

Formally, let  $V = \{d_1, d_2, \dots, d_K\}$  be a partition of the sentence indices  $\{1, \dots, n\}$  into K contiguous segments (discourses), where

$$d_i = \{s_{\ell_i}, s_{\ell_i+1}, \dots, s_{u_i}\}, \quad 1 \le \ell_i \le u_i \le n.$$

Each discourse  $d_i$  is translated into a target segment  $\tau_i$ , and the final document  $\hat{D}$  is  $\hat{D} = [\tau_1, \tau_2, \ldots, \tau_K]$ . By explicitly modelling both intra- and inter-discourse phenomena at the segment level, we can leverage local cohesion while propagating global context.

We provide the task description and prompt templates for the decision function,  $f_{\rm LLM}$ , the relevance function,  $\mathcal{L}_{\rm edge}$ , the memory extraction function,  $\mathcal{L}_{\rm mem}$ , and the translation agent,  $\mathcal{L}_{\rm trans}$  in Appendix I.

# 3.1 Source Document → Directed Acyclic Graph

The first step of our GRAFT pipeline transforms the *source document* D into a DAG of the discourses. This is achieved by the *Discourse Agent* first segmenting D into a contiguous sequence of segments, S, and then *Edge Agent* adding directed edges between those segments. We describe the two agents in this section.

<sup>&</sup>lt;sup>3</sup>https://translate.google.com/

<sup>&</sup>lt;sup>4</sup>https://platform.openai.com/docs/models/
gpt-4o-mini

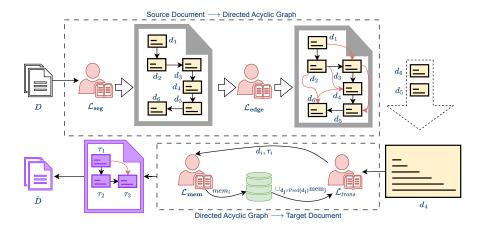


Figure 2: **GRAFT** pipeline: illustrating the document-level translation pipeline involving four agents: the Discourse Agent, Edge Agent, Translation Agent, and Memory Agent. The process begins with a document D as input, which is segmented into discourse segments/nodes  $(d_i)$  by the Discourse Agent ( $\mathcal{L}_{seg}$ ). These segments are then structured into a directed acyclic graph (DAG) with nodes and directed edges, representing dependency relationships, by the Edge Agent ( $\mathcal{L}_{edge}$ ). The Translation Agent and Memory Agent iteratively process the nodes, where the Translation Agent ( $\mathcal{L}_{trans}$ ) generates translations for discourse segments using context provided by the Memory Agent ( $\mathcal{L}_{mem}$ ), which maintains and updates local memory (mem<sub>i</sub>) based on source and translated discourses. This iterative loop ensures context-aware and cohesive translations, enabling effective handling of intra-discourse phenomena.

#### 3.1.1 Discourse Agent (Segmentation)

The first sub-problem is to segment D into discourse units that are internally coherent (handling word-sense disambiguation, idioms, terminology) and amenable to translation in isolation. We implement an LLM-based Discourse Agent  $S = \mathcal{L}_{seg}(D)$  which yields  $S = \{d_1, \ldots, d_K\}$  via an iterative decision function. Let  $d_{curr}$  be the current segment under construction, and  $s_i$  be the current sentence under consideration, then the decision function  $f_{LLM}(d_{curr}, s_i)$  returns *true* if  $s_i$  should be included in  $d_{curr}$ , otherwise it returns *false*.

For the decision function,  $f_{LLM}(d_{curr}, s_i)$ , we utilize a few-shot prompting strategy. We compare this LLM-based segmentation to (i) random segmentation and (ii) semantic-similarity segmentation based on embedding cosine similarity (Section 4.1). The detailed working of the Discourse Agent is provided in Appendix B.

#### **3.1.2** Edge Agent (Dependency Modelling)

The second sub-problem is to identify which prior discourses each discourse depends on, capturing inter-discourse phenomena (pronoun antecedents, discourse relations). We construct a directed graph G = (V, E), V = S, with adjacency matrix

$$E = \{ (d_j \rightarrow d_i) \mid j < i, \text{ if } \mathcal{L}_{\text{edge}}(d_j, d_i) \}$$
$$\cup \{ (d_j \rightarrow d_i) \mid j < i, \text{ if } j + 1 = i \}, \quad (1)$$

where  $\mathcal{L}_{edge}(d_j, d_i)$  is an LLM-based relevance

function, which either returns *true* if the edge should exist, otherwise *false*. We adopt a fewshot prompting strategy for the relevance function. The LLM is asked to assess whether context (see Section 3.2.1) is required from the translation process (performed by *Translation Agent* and *Memory Agent*) of  $d_j$  for the translation of  $d_i$ . We add dependency from  $d_{i-1}$  to  $d_i$  in the adjacency matrix as  $d_{i-1}$  has the immediate predecessor relation with  $d_i$ , which allows us to maintain the flow of the document while translating it.

We compare our approach with the following strategies: (i) *chain graph* ( $d_i$  depends only on  $d_{i-1}$ ) and (ii) *TF-IDF graph* with edges for high TF-IDF cosine similarity (Section 4.1).

#### 3.2 Directed Acyclic Graph → Target Document

The second step of our GRAFT pipeline transforms the DAG into *target document*  $\hat{D}$ . This is achieved by the *Memory Agent* extracting local memory, mem<sub>i</sub> for each discourse  $d_i$ . The translation agent uses the context from the discourse  $d_i$ , along with the combined context, mem<sub>i</sub><sup>inc</sup> from all related discourses. We detail these two agents in this section.

#### **3.2.1** Memory Agent (Context Extraction)

For each source discourse  $d_i$  and its corresponding translated discourse  $\tau_i$ , the Memory Agent con-

structs a structured local memory, denoted as:

$$\operatorname{mem}_{i} = \left( M_{i}^{\operatorname{np}}, M_{i}^{\operatorname{ent}}, M_{i}^{\operatorname{phr}}, C_{i}, S_{i} \right), \quad (2)$$

where  $M_i^{\text{np}}$  represents mappings of nouns to pronouns in the target language, and  $M_i^{\text{ent}}$  denotes mappings of entities from the source language to the target language. Similarly,  $M_i^{\text{phr}}$  captures phrase-to-phrase mappings between the source and target languages, while  $C_i$  contains the translations of discourse connectives in the target language. Lastly,  $S_i$  provides a concise one-line summary of the discourse context in the target language. Each of these components is extracted using an LLMbased function,  $\mathcal{L}_{\text{mem}}(d_i, \tau_i)$ , ensuring precise and contextually aware memory construction.

# 3.2.2 Translation Agent (Context-Aware Translation)

The final task is to translate each discourse  $d_i$  by leveraging both its content and the context from related discourses. Let  $\operatorname{Pred}(d_i) = \{d_j \mid (d_j \to d_i) \in E\}$  denote the set of predecessor discourses. The incident memory, defined as  $\operatorname{mem}_i^{\operatorname{inc}} = \bigcup_{d_j \in \operatorname{Pred}(d_i)} \operatorname{mem}_j$ , aggregates memory from these predecessors, giving priority to earlier discourses.

The translation for  $d_i$  is then computed as  $\tau_i = \mathcal{L}_{\text{trans}}(d_i, \text{mem}_i^{\text{inc}})$ , where  $\mathcal{L}_{\text{trans}}$  is the LLMbased translation agent. Once  $\tau_i$  is generated, the local memory mem<sub>i</sub> is updated as described in Eq. (2), ensuring that subsequent translations incorporate the latest contextual information.

## 3.3 GRAFT Pipeline

Algorithm 1 summarizes the full GRAFT pipeline. Figure 2 provides an overview of the GRAFT pipeline.

GRAFT comprises four LLM-based agents—Discourse, Edge, Memory, and Translation—organized into a graph-augmented pipeline that explicitly models and propagates intra- and inter-discourse context, yielding more coherent and consistent document translations.

#### 4 Experiments and Results

This section details our experiments and their respective results.

The details of the data sets, the implementation details of GRAFT, the evaluation methodology for our experiments and the descriptions of the baseline systems are provided in Appendix C. We present Algorithm 1 GRAFT Pipeline for Document-Level Translation

- 1: **Input:** Document  $D = \{s_1, ..., s_n\}$
- 2: **Output:** Translated document  $\hat{D}$
- 3:  $S \leftarrow \text{DiscourseAgent}(D)$  {Algorithm 2}
- 4:  $E \leftarrow \text{BuildGraph}(S)$  {see Eq. (1)}
- 5:  $\hat{D} \leftarrow []$ 6: **for** i = 1 to |S| **do** 7: Pred  $\leftarrow \{d_j : (d_j \rightarrow d_i) \in E\}$ 8: mem\_i^{inc}  $\leftarrow \bigcup_{d_j \in \text{Pred mem}_j}$ 9:  $\tau_i \leftarrow \mathcal{L}_{\text{trans}}(d_i, \text{mem}_i^{\text{inc}})$
- 10:  $\operatorname{mem}_i \leftarrow \mathcal{L}_{\operatorname{mem}}(d_i, \tau_i)$
- 11: Append  $\tau_i$  to  $\hat{D}$
- 12: **end for**
- 13: **Return**  $\hat{D}$

the result of human evaluation of GRAFT in Appendix G.

# 4.1 Analyzing Source Document → Directed Acyclic Graph

We adapt LLM-based approaches for the *Discourse Agent*,  $\mathcal{L}_{seg}$ , and *Edge Agent*,  $\mathcal{L}_{edge}$ . This subsection studies the effect of alternative segmentation and edge-detection strategies in the GRAFT pipeline, conducted with the Llama-3.1-8B-Instruct as the backbone LLM on the TED tst2017 dataset from the IWSLT2017 translation task (Cettolo et al., 2012). Experiments were performed on eight translation directions: En  $\Rightarrow$  Zh, En  $\Rightarrow$  De, En  $\Rightarrow$  Fr, En  $\Rightarrow$  Ja, Zh  $\Rightarrow$  En, De  $\Rightarrow$  En, Fr  $\Rightarrow$  En, and Ja  $\Rightarrow$  En.

**Discourse Segmentation.** We compare our LLMbased segmentation approach,  $\mathcal{L}_{seg}$ , with two alternative strategies: (i) random segmentation (RS) and (ii) semantic similarity segmentation (SC). RS involves generating K segment boundaries (where K is chosen randomly between 0 and  $\frac{n}{3}$ , with n being the number of sentences in the document D). The segment boundaries,  $S = \{d_1, d_2, \dots, d_K\}$ , divide D into random segments. The SC approach employs the semantic chunking strategy proposed by Chase (2023)<sup>5</sup>.

Our experiments indicate that  $\mathcal{L}_{seg}$  consistently outperforms RS and SC, achieving average performance gains of **11.3** and **3.6** d-BLEU scores, respectively, across all translation directions. The results are detailed in Appendix D.1.

<sup>&</sup>lt;sup>5</sup>https://python.langchain.com/docs/how\_to/ semantic-chunker/

#	System		$\mathbf{En} \Rightarrow \mathbf{Xx}$			$\mathbf{X}\mathbf{x} \Rightarrow \mathbf{E}\mathbf{n}$			
	5,500	$\mathbf{En} \Rightarrow \mathbf{Zh}$	$\mathbf{En} \Rightarrow \mathbf{De}$	$En \Rightarrow Fr$	$En \Rightarrow Ja$	$\mathbf{Zh} \Rightarrow \mathbf{En}$	$\mathbf{De} \Rightarrow \mathbf{En}$	$Fr \Rightarrow En$	$Ja \Rightarrow En$
1	Commercial System (Google)	30.5	22.3	40.8	16.2	27.5	22.7	27.4	21.0
2	Sentence Level (NLLB-3.3B)	30.8	24.3	34.7	13.7	26.4	33.1	42.8	16.6
3	G-Trans (BART)	34.5	30.0	43.1	16.5	24.9	29.0	38.0	13.9
4	GPT-3.5-Turbo	36.3	30.7	44.1	18.0	26.4	34.6	43.3	19.6
5	GPT-4o-mini	35.7	30.3	43.2	18.6	26.6	34.6	43.1	19.6
6	DELTA (Qwen2-7B-Instruct)	33.2	21.7	32.5	14.0	24.4	30.0	38.1	16.1
7	DELTA (Qwen2-72B-Instruct)	35.6	28.9	41.1	16.5	29.8	33.9	43.6	20.5
8	GRAFT (Qwen2.5-7B-Instruct)	25.5	25.0	31.8	9.6	21.3	28.1	38.0	12.6
9	GRAFT (Llama-3.1-8B-Instruct)	26.6	26.1	35.8	7.2	24.6	31.5	41.0	14.5
10	GRAFT (Qwen2.5-72B-instruct)	36.3	28.5	<b>44.8</b>	16.1	30.1	34.3	43.1	17.9
11	GRAFT (Llama-3.3-70B-Instruct)	35.3	29.0	41.6	16.9	29.4	35.4	44.4	18.3
12	GRAFT (Llama-3.1-70B-Instruct)	36.4	31.9	43.1	17.6	30.8	35.9	45.0	18.5

Table 1: Performance comparison across multiple translation systems for  $En \leftrightarrow Xx$  translation directions. The text color indicates relative performance: **blue** denotes the best-performing system for a given translation direction, while **red** highlights the lowest-performing system. Results are presented in terms of d-BLEU scores.

**Dependency Modelling.** Dependency modelling approaches are compared as follows: (i) chain graph (CG), (ii) TF-IDF graph (TF-IDF), and (iii) our LLM-based approach,  $\mathcal{L}_{edge}$ . The CG strategy models adjacency through a strict sequential structure  $E = \{ (d_i \to d_i) \mid j < i, j + 1 = i \}$ . TF-IDF relies on cosine similarity (cs) between segments  $d_i$  and  $d_i$ , computed using the TfidfVectorizer from Pedregosa et al. (2011).<sup>6</sup> Edges are created if  $cs(d_i, d_i) > \tau$ , where  $\tau$  is an empirically determined threshold:  $E = \{(d_j \rightarrow d_i) \mid j <$  $i, \mathsf{cs}(\mathrm{TfidfVectorizer}(d_i, d_i)) > \tau \} \cup \{(d_i \rightarrow d_i) > \tau \} \cup \{($  $d_i$  | j < i, j + 1 = i}. Our LLM-based  $\mathcal{L}_{edge}$ surpasses both CG and TF-IDF, with average performance gains of 2.0 d-BLEU scores (over both alternate approaches) across translation directions. For  $Zh \Rightarrow En$ , the CG strategy shows better performance, but  $\mathcal{L}_{edge}$  outperforms it in other directions. Detailed results are presented in Appendix D.2.

These analyses underscore the critical role of modelling the source document as a DAG in the DocMT task. As our LLM-based approaches outperform all baselines, we use them for subsequent experiments.

# 4.2 Effects of Local Memory (mem<sub>i</sub>) components

We examine the role of memory components  $(M_i^{np}, M_i^{ent}, M_i^{phr}, C_i, S_i)$  in the GRAFT pipeline. Ablation studies remove one component at a time. We also include experiments conducted under full memory (FM) and no memory (NM) conditions. We conduct these experiments using Llama-3.1-8B-Instruct. Results on TED tst2017 show a 5.7 d-BLEU gap between FM and NM. Removing  $M_i^{\text{phr}}$  results in the largest performance drop, followed by  $M_i^{\text{ent}}$ ,  $C_i$ ,  $S_i$ , and  $M_i^{\text{np}}$ . Even the least impactful component,  $M_i^{\text{np}}$ , improves performance by 4.9 d-BLEU for De  $\Rightarrow$  En (Appendix D.3).

#### 4.3 System Comparison

We evaluate GRAFT against several baseline approaches (described in Appendix C.4) using various LLM backbones, including Llama-3.1-70B-Instruct, Llama-3.3-70B-Instruct, Qwen2.5-72B-Instruct, Llama-3.1-8B-Instruct, and Qwen2.5-7B-Instruct, on the TED tst2017 dataset (Cettolo et al., 2012).

GRAFT consistently outperforms baselines across language pairs in both **English**  $\Rightarrow$  **Xx** and  $\mathbf{X}\mathbf{x} \Rightarrow \mathbf{English}$  directions, except for  $\mathbf{Ja} \Rightarrow \mathbf{En}$ at 70B scale. The observed performance gains include 1.0 d-BLEU over GPT-4o-mini and 1.1 d-BLEU over DELTA (Qwen2.5-72B-Instruct). Notably, GRAFT demonstrates competitive performance using smaller LLM backbones, such as Llama-3.1-70B-Instruct, compared to larger models like GPT, highlighting the efficacy of GRAFT's segmentation and dependency strategies.<sup>7</sup> Additionally, our analysis Qwen2.5-72B-Instruct reveals that and Llama-3.1-70B-Instruct outperform their 7B counterparts, showcasing the impact of scaling LLM backbones. Full results are presented in Table 1, with latency and cost analyses discussed

<sup>&</sup>lt;sup>6</sup>https://scikit-learn.org/stable/modules/ generated/sklearn.feature\_extraction.text. TfidfVectorizer.html

<sup>&</sup>lt;sup>7</sup>Our results align with the findings of Neubig and He (2023). These findings motivate our decision to exclude GPT-based backbones due to cost considerations.

System	Automatic (d-BLEU/cTT/aZPT)						
System	News	Social	Fiction	Q&A			
Commercial System (Google)	29.7/0.23/0.19	34.4/0.31/0.25	18.8/0.31/0.35	19.0/0.36/0.41			
GPT-3.5	24.8/0.28/0.11	22.3/0.51/0.23	13.7/0.42/0.32	16.3/0.34/0.42			
GPT-4o-mini	29.1/0.32/0.21	35.5/0.45/0.42	17.4/0.38/0.46	17.4/0.36/0.39			
GRAFT (Llama-3.1-70B-Instruct)	30.1/0.39/0.32	<b>36.2</b> /0.48/ <b>0.4</b> 4	19.4/0.52/0.48	21.6/0.41/0.48			

Table 2: Domain-specific translation performance for Chinese-to-English across four domains: News, Social, Fiction, and Q&A. Results are reported using three metrics: **d-BLEU** (overall translation quality), **cTT** (terminology consistency), and **aZPT** (zero pronoun translation accuracy). The cell color indicates the best performance for each metric in a given domain.

<b>C</b>	70B S	Scale	7B Scale		
System	Fiction	Q&A	Fiction	Q&A	
TA only	19.2	16.6	16.9	9.4	
TA + DA	20.3	17.4	17.2	9.1	
TA + DA + MA	21.2	18.0	17.5	10.0	
GRAFT	24.6	19.2	19.6	12.1	

Table 3: Results of ablation experiments comparing the performance of different system configurations on Fiction and Q&A tasks at two scales (70B and 7B). "TA only" includes only the Translation Agent, "TA + DA" includes Translation and Discourse Agent, "TA + DA + MA" incorporates the additional Memory Agents, and "GRAFT" represents the complete system. Performance improvements are highlighted in **blue**.

in Appendix H. GRAFT achieves a performance gain of 2.1 d-BLEU score compared to Hu and Wan (2023) in the En  $\Rightarrow$  De direction.

#### 4.4 Domain-specific Translation

Domain-specific DocMT presents unique challenges due to the higher frequency of domainspecific terminology, complex co-reference patterns, and the need for resolving longer contexts. To evaluate the efficacy of GRAFT in handling such complexities, we conduct experiments using Llama-3.1-70B-Instruct as the backbone LLM on the mZPRT (Xu et al., 2022) and WMT2022 (Kocmi et al., 2022) datasets for the  $Zh \Rightarrow En$  translation direction. In addition to d-BLEU scores for overall translation quality, we utilize two targeted metrics, cTT and aZPT (detailed in Appendix C.3), to assess terminology translation consistency and pronoun resolution accuracy in translating from a pronoun-dropping language (Chinese) to a nonpronoun-dropping language (English).

Table 2 summarizes the results across News, Social, Fiction, and Q&A domains. GRAFT (Llama-3.1-70B-Instruct) consistently outperforms all baselines, with an average improvement of 2.0 d-BLEU over GPT-40-mini and 7.5 d-BLEU over GPT-3.5. This demonstrates that GRAFT delivers superior domain-specific translations of documents even with a comparatively smaller LLM backbone. For cTT, GRAFT achieves an average gain of 6.0% over GPT-40-mini and 7.0% over GPT-3.5, reflecting its superior handling of terminology consistency. Similarly, for aZPT, GRAFT achieves 6.0% and 7.0% gains over GPT-40-mini and GPT-3.5, respectively, highlighting its ability to manage pronoun translation effectively. We further present the results of the human evaluation of each system in Appendix G.3.

#### 4.5 Ablations

We ablate GRAFT's components by removing  $\mathcal{L}_{seg}$ ,  $\mathcal{L}_{edge}$ , or  $\mathcal{L}_{mem}$ . At both 70B and 7B scales, excluding  $\mathcal{L}_{edge}$  results in average degradation of 2.4 and 2.1 d-BLEU, respectively. Removing the entire agentic pipeline causes degradation of 4.0 and 2.7 d-BLEU (Table 3). Without  $\mathcal{L}_{mem}$  we see a performance degradation of 3.0 and 2.7 d-BLEU scores. These results underline the significance of all components in the GRAFT pipeline.

#### 5 Analysis

In the following section, we analyze the effect of GRAFT on the qualitative aspects of document translation, along with analyzing whether GRAFT is able to maintain consistency over the document. The supporting plots for each analysis have been presented in Appendix E.

**Source Document**  $\longrightarrow$  **Directed Acyclic Graph.** We analyze the behavior of the *Discourse Agent* ( $\mathcal{L}_{seg}$ ) and the *Edge Agent* ( $\mathcal{L}_{edge}$ ) to understand how GRAFT effectively represents the source document as a Directed Acyclic Graph (DAG). Figure 3 shows the distribution of the number of discourse segments per document, as well as the distribution of the number of sentences grouped within a discourse. Similarly, Figure 4 illustrates the distribution of the count of edges per document and the trend of count of edges as a function of count of discourse segments in a document. The analysis reveals that  $\mathcal{L}_{seg}$  groups three to forty sentences into a single discourse for 63.4% of documents, suggesting its ability to balance granularity and cohesion. Meanwhile,  $\mathcal{L}_{edge}$  adds three to twenty indirect edges for 69.4% of documents, highlighting its role in capturing interdependencies between segments.

A qualitative examination shows that the discourse segments generated by  $\mathcal{L}_{seg}$  often align with logical or thematic units. In our analysis, we found that discourses rarely cross paragraph boundaries. This alignment indicates the effectiveness of the agent in identifying coherent translation units. Additionally, the edges created by  $\mathcal{L}_{edge}$  frequently correspond to cross-references, causal relationships, or transitions between these units, underscoring its importance in preserving document-wide coherence.

**Consistency Analysis.** Consistency is a critical aspect of document-level machine translation, as it ensures terminological and stylistic uniformity while maintaining logical progression across the document. Our analysis evaluates how well translations align with the underlying DAG structure. We find that 97.1% of the paths in the DAG are of length 2 to 5, which indicates that while most dependencies are local, longer paths exist and play a pivotal role in maintaining overall coherence. The consistency ratio of P is defined as CR(P) = CL(P)/k, where CL(P) is defined as the number of nodes in the path P (starting from first node) up to which consistency is maintained, and k is the path length. We observe that most paths show a consistency ratio greater than 0.6, suggesting that paths encompassing more significant dependencies often result in more uniform translations. These findings highlight the ability of the DAG representation to enforce consistency across both local and global document contexts, especially by enabling the LLM backbone to propagate consistency effectively across interdependent segments. This capability is particularly valuable for translating structured or technical documents where maintaining coherence is paramount. Figure 5 shows the distribution of the path lengths and the consistency ratio.

Handling Long-Range Dependencies in Ultralong Documents. To assess GRAFT's capacity to handle long-range dependencies, we conduct experiments on the Web Novel dataset from the Guofeng V1 TEST\_2 dataset (Wang et al., 2023b, 2024), which contains 16.9K source sentences. We compare two approaches: translating the novel chapter by chapter versus translating the entire novel as a single document. Using the Llama-3.1-70B-Instruct LLM backbone, we observe that translating the entire novel as a single document yields a 28.7 d-BLEU score, significantly higher than the 24.4 d-BLEU score achieved with the chapter-by-chapter approach for the En  $\Rightarrow$ Zh direction. This demonstrates that GRAFT's representation, by leveraging the DAG structure, is highly effective in maintaining coherence and consistency over extensive text spans. These results underscore its suitability for translating lengthy and complex documents, such as novels, research articles, and technical manuals, where long-range dependencies are crucial for overall quality.

#### 6 Conclusion

In this work, we introduce GRAFT, a novel agentic framework for document-level machine translation that leverages large language models to address discourse-level challenges. Our approach, grounded in directed-acyclic-graph (DAG) representations of documents, achieves significant improvements over state-of-the-art DocMT methods across multiple language directions and domains.

We demonstrated that GRAFT effectively handles discourse phenomena such as coherence, consistency, and terminology translation, outperforming baselines with gains of up to **7.5** d-BLEU in domain-specific scenarios. Furthermore, GRAFT achieves these advancements with a smaller LLM backbone, showcasing its efficiency. Through extensive evaluations and analysis, we highlighted the importance of agentic architectures in preserving discourse integrity and improving translation quality. These contributions advance the field of DocMT by establishing a new standard for integrating LLMs with principled discourse modelling, making GRAFT a compelling solution for both general and domain-specific translation tasks.

#### 7 Limitations

GRAFT's multi-agent design introduces computational overhead compared to monolithic systems. Second, performance is sensitive to hyperparameters like memory size, which require domainspecific tuning. Lastly, while the system demonstrates robustness on evaluated benchmarks, its effectiveness on low-resource domains remains to be explored. Future work could address these challenges to further enhance its applicability and scalability.

#### References

- Guangsheng Bao, Yue Zhang, Zhiyang Teng, Boxing Chen, and Weihua Luo. 2021. G-transformer for document-level machine translation. In Proceedings of the 59th Annual Meeting of the Association for Computational Linguistics and the 11th International Joint Conference on Natural Language Processing (Volume 1: Long Papers), pages 3442–3455, Online. Association for Computational Linguistics.
- Rachel Bawden, Rico Sennrich, Alexandra Birch, and Barry Haddow. 2018. Evaluating discourse phenomena in neural machine translation. In Proceedings of the 2018 Conference of the North American Chapter of the Association for Computational Linguistics: Human Language Technologies, Volume 1 (Long Papers), pages 1304–1313, New Orleans, Louisiana. Association for Computational Linguistics.
- Mauro Cettolo, Christian Girardi, and Marcello Federico. 2012. WIT3: Web inventory of transcribed and translated talks. In *Proceedings of the 16th Annual Conference of the European Association for Machine Translation*, pages 261–268, Trento, Italy. European Association for Machine Translation.
- Harrison Chase. 2023. Langchain: A framework for developing applications powered by language models. Version as of 2023.
- Marta R Costa-Jussà, James Cross, Onur Çelebi, Maha Elbayad, Kenneth Heafield, Kevin Heffernan, Elahe Kalbassi, Janice Lam, Daniel Licht, Jean Maillard, et al. 2022. No language left behind: Scaling human-centered machine translation. *arXiv preprint arXiv:2207.04672*.
- Cade Daniel, Zihang Dai, Yiming Yang, Quanquan Gu, Cho-Jui Hsieh, Denny Zhou, and Cho-Jui Hsieh. 2023. vLLM: A high-throughput and memory-efficient inference and serving engine for large language models. https://github.com/ vllm-project/vllm. Accessed: 2025-05-14.
- Barbara J Grosz and Candace L Sidner. 1986. Attention, intentions, and the structure of discourse. In *Computational Models of Discourse*, pages 31–51. MIT Press.
- Taicheng Guo, Xiuying Chen, Yaqi Wang, Ruidi Chang, Shichao Pei, Nitesh V. Chawla, Olaf Wiest, and Xiangliang Zhang. 2024. Large language model

based multi-agents: A survey of progress and challenges. In *Proceedings of the Thirty-Third International Joint Conference on Artificial Intelligence, IJCAI-24*, pages 8048–8057. International Joint Conferences on Artificial Intelligence Organization. Survey Track.

- Zhiyu Guo and Minh Le Nguyen. 2020. Documentlevel neural machine translation using BERT as context encoder. In Proceedings of the 1st Conference of the Asia-Pacific Chapter of the Association for Computational Linguistics and the 10th International Joint Conference on Natural Language Processing: Student Research Workshop, pages 101–107, Suzhou, China. Association for Computational Linguistics.
- Xinyu Hu and Xiaojun Wan. 2023. Exploring discourse structure in document-level machine translation. In Proceedings of the 2023 Conference on Empirical Methods in Natural Language Processing, pages 13889–13902, Singapore. Association for Computational Linguistics.
- Sebastien Jean, Stanislas Lauly, Orhan Firat, and Kyunghyun Cho. 2017. Does neural machine translation benefit from larger context? *arXiv preprint arXiv:1704.05135*.
- Linghao Jin, Jacqueline He, Jonathan May, and Xuezhe Ma. 2023. Challenges in context-aware neural machine translation. In *Proceedings of the 2023 Conference on Empirical Methods in Natural Language Processing*, pages 15246–15263, Singapore. Association for Computational Linguistics.
- Tom Kocmi, Rachel Bawden, Ondřej Bojar, Anton Dvorkovich, Christian Federmann, Mark Fishel, Thamme Gowda, Yvette Graham, Roman Grundkiewicz, Barry Haddow, Rebecca Knowles, Philipp Koehn, Christof Monz, Makoto Morishita, Masaaki Nagata, Toshiaki Nakazawa, Michal Novák, Martin Popel, and Maja Popović. 2022. Findings of the 2022 conference on machine translation (WMT22). In Proceedings of the Seventh Conference on Machine Translation (WMT), pages 1–45, Abu Dhabi, United Arab Emirates (Hybrid). Association for Computational Linguistics.
- Sai Koneru, Miriam Exel, Matthias Huck, and Jan Niehues. 2024. Contextual refinement of translations: Large language models for sentence and documentlevel post-editing. In Proceedings of the 2024 Conference of the North American Chapter of the Association for Computational Linguistics: Human Language Technologies (Volume 1: Long Papers), pages 2711–2725, Mexico City, Mexico. Association for Computational Linguistics.
- Shaohui Kuang, Deyi Xiong, Weihua Luo, and Guodong Zhou. 2017. Cache-based document-level neural machine translation. *ArXiv*, abs/1711.11221.
- Zongyao Li, Zhiqiang Rao, Hengchao Shang, Jiaxin Guo, Shaojun Li, Daimeng Wei, and Hao Yang. 2025. Enhancing large language models for document-level

translation post-editing using monolingual data. In *Proceedings of the 31st International Conference on Computational Linguistics*, pages 8830–8840, Abu Dhabi, UAE. Association for Computational Linguistics.

- Yinhan Liu, Jiatao Gu, Naman Goyal, Xian Li, Sergey Edunov, Marjan Ghazvininejad, Mike Lewis, and Luke Zettlemoyer. 2020. Multilingual denoising pretraining for neural machine translation. *Transactions of the Association for Computational Linguistics*, 8:726–742.
- Aman Madaan, Niket Tandon, Prakhar Gupta, Skyler Hallinan, Luyu Gao, Sarah Wiegreffe, Uri Alon, Nouha Dziri, Shrimai Prabhumoye, Yiming Yang, et al. 2023. Self-refine: Iterative refinement with self-feedback. *Advances in Neural Information Processing Systems*, 36:46534–46594.
- William Mann and Sandra Thompson. 1988. Rethorical structure theory: Toward a functional theory of text organization. *Text*, 8:243–281.
- Sameen Maruf, Fahimeh Saleh, and Gholamreza Haffari. 2021a. A survey on document-level neural machine translation: Methods and evaluation. *ACM Comput. Surv.*, 54(2).
- Sameen Maruf, Fahimeh Saleh, and Gholamreza Haffari. 2021b. A survey on document-level neural machine translation: Methods and evaluation. *ACM Comput. Surv.*, 54(2).
- Lesly Miculicich, Dhananjay Ram, Nikolaos Pappas, and James Henderson. 2018. Document-level neural machine translation with hierarchical attention networks. In *Proceedings of the 2018 Conference on Empirical Methods in Natural Language Processing*, pages 2947–2954, Brussels, Belgium. Association for Computational Linguistics.
- Hideya Mino, Hitoshi Ito, Isao Goto, Ichiro Yamada, and Takenobu Tokunaga. 2020. Effective use of target-side context for neural machine translation. In *Proceedings of the 28th International Conference* on Computational Linguistics, pages 4483–4494, Barcelona, Spain (Online). International Committee on Computational Linguistics.
- Graham Neubig and Zhiwei He. 2023. Zeno gpt machine translation report. https: //hub.zenoml.com/report/1/GPT%20MT% 20Benchmark%20Report. Accessed: 2025-05-14.
- Takumi Ohtani, Hidetaka Kamigaito, Masaaki Nagata, and Manabu Okumura. 2019. Context-aware neural machine translation with coreference information. In *Proceedings of the Fourth Workshop on Discourse in Machine Translation (DiscoMT 2019)*, pages 45–50, Hong Kong, China. Association for Computational Linguistics.
- Jianhui Pang, Fanghua Ye, Derek Fai Wong, Dian Yu, Shuming Shi, Zhaopeng Tu, and Longyue Wang.

2025. Salute the classic: Revisiting challenges of machine translation in the age of large language models. *Transactions of the Association for Computational Linguistics*, 13:73–95.

- Joon Sung Park, Joseph O'Brien, Carrie Jun Cai, Meredith Ringel Morris, Percy Liang, and Michael S Bernstein. 2023. Generative agents: Interactive simulacra of human behavior. In *Proceedings of the 36th annual acm symposium on user interface software and technology*, pages 1–22.
- F. Pedregosa, G. Varoquaux, A. Gramfort, V. Michel, B. Thirion, O. Grisel, M. Blondel, P. Prettenhofer, R. Weiss, V. Dubourg, J. Vanderplas, A. Passos, D. Cournapeau, M. Brucher, M. Perrot, and E. Duchesnay. 2011. Scikit-learn: Machine learning in Python. *Journal of Machine Learning Research*, 12:2825–2830.
- Hongjin Qian, Zheng Liu, Peitian Zhang, Kelong Mao, Defu Lian, Zhicheng Dou, and Tiejun Huang. 2025.
  Memorag: Boosting long context processing with global memory-enhanced retrieval augmentation. In *Proceedings of the ACM on Web Conference 2025*, WWW '25, page 2366–2377, New York, NY, USA. Association for Computing Machinery.
- Yiqi Tong, Jiangbin Zheng, Hongkang Zhu, Yidong Chen, and Xiaodong Shi. 2020. A document-level neural machine translation model with dynamic caching guided by theme-rheme information. In *Proceedings of the 28th International Conference* on Computational Linguistics, pages 4385–4395, Barcelona, Spain (Online). International Committee on Computational Linguistics.
- Zhaopeng Tu, Yang Liu, Shuming Shi, and Tong Zhang. 2018. Learning to remember translation history with a continuous cache. *Transactions of the Association for Computational Linguistics*, 6:407–420.
- Elena Voita, Rico Sennrich, and Ivan Titov. 2019. When a good translation is wrong in context: Context-aware machine translation improves on deixis, ellipsis, and lexical cohesion. In *Proceedings of the 57th Annual Meeting of the Association for Computational Linguistics*, pages 1198–1212, Florence, Italy. Association for Computational Linguistics.
- Elena Voita, Pavel Serdyukov, Rico Sennrich, and Ivan Titov. 2018. Context-aware neural machine translation learns anaphora resolution. In *Proceedings* of the 56th Annual Meeting of the Association for Computational Linguistics (Volume 1: Long Papers), pages 1264–1274, Melbourne, Australia. Association for Computational Linguistics.
- Longyue Wang, Siyou Liu, Chenyang Lyu, Wenxiang Jiao, Xing Wang, Jiahao Xu, Zhaopeng Tu, Yan Gu, Weiyu Chen, Minghao Wu, Liting Zhou, Philipp Koehn, Andy Way, and Yulin Yuan. 2024. Findings of the WMT 2024 shared task on discourse-level

literary translation. In *Proceedings of the Ninth Conference on Machine Translation*, pages 699–700, Miami, Florida, USA. Association for Computational Linguistics.

- Longyue Wang, Chenyang Lyu, Tianbo Ji, Zhirui Zhang, Dian Yu, Shuming Shi, and Zhaopeng Tu. 2023a. Document-level machine translation with large language models. In *Proceedings of the 2023 Conference on Empirical Methods in Natural Language Processing*, pages 16646–16661, Singapore. Association for Computational Linguistics.
- Longyue Wang, Zhaopeng Tu, Yan Gu, Siyou Liu, Dian Yu, Qingsong Ma, Chenyang Lyu, Liting Zhou, Chao-Hong Liu, Yufeng Ma, Weiyu Chen, Yvette Graham, Bonnie Webber, Philipp Koehn, Andy Way, Yulin Yuan, and Shuming Shi. 2023b. Findings of the WMT 2023 shared task on discourse-level literary translation: A fresh orb in the cosmos of LLMs. In *Proceedings of the Eighth Conference on Machine Translation*, pages 55–67, Singapore. Association for Computational Linguistics.
- Longyue Wang, Zhaopeng Tu, Andy Way, and Qun Liu. 2017a. Exploiting cross-sentence context for neural machine translation. In *Proceedings of the 2017 Conference on Empirical Methods in Natural Language Processing*, pages 2826–2831, Copenhagen, Denmark. Association for Computational Linguistics.
- Longyue Wang, Zhaopeng Tu, Andy Way, and Qun Liu. 2017b. Exploiting cross-sentence context for neural machine translation. In *Proceedings of the 2017 Conference on Empirical Methods in Natural Language Processing*, pages 2826–2831, Copenhagen, Denmark. Association for Computational Linguistics.
- Yutong Wang, Jiali Zeng, Xuebo Liu, Derek F. Wong, Fandong Meng, Jie Zhou, and Min Zhang. 2025. DelTA: An online document-level translation agent based on multi-level memory. In *The Thirteenth International Conference on Learning Representations*.
- Minghao Wu, George Foster, Lizhen Qu, and Gholamreza Haffari. 2023. Document flattening: Beyond concatenating context for document-level neural machine translation. In *Proceedings of the 17th Conference of the European Chapter of the Association for Computational Linguistics*, pages 448–462, Dubrovnik, Croatia. Association for Computational Linguistics.
- Minghao Wu, Thuy-Trang Vu, Lizhen Qu, George Foster, and Gholamreza Haffari. 2024. Adapting large language models for document-level machine translation. *arXiv preprint arXiv:2401.06468*.
- Mingzhou Xu, Longyue Wang, Derek F. Wong, Hongye Liu, Linfeng Song, Lidia S. Chao, Shuming Shi, and Zhaopeng Tu. 2022. GuoFeng: A benchmark for zero pronoun recovery and translation. In Proceedings of the 2022 Conference on Empirical Methods in

*Natural Language Processing*, pages 11266–11278, Abu Dhabi, United Arab Emirates. Association for Computational Linguistics.

- Yusen Zhang, Ruoxi Sun, Yanfei Chen, Tomas Pfister, Rui Zhang, and Sercan Arik. 2024. Chain of agents: Large language models collaborating on long-context tasks. *Advances in Neural Information Processing Systems*, 37:132208–132237.
- Andrew Zhao, Daniel Huang, Quentin Xu, Matthieu Lin, Yong-Jin Liu, and Gao Huang. 2024. Expel: Llm agents are experiential learners. In Proceedings of the Thirty-Eighth AAAI Conference on Artificial Intelligence and Thirty-Sixth Conference on Innovative Applications of Artificial Intelligence and Fourteenth Symposium on Educational Advances in Artificial Intelligence, AAAI'24/IAAI'24/EAAI'24. AAAI Press.

#### A Discourse Phenomena

Discourse-level phenomena are critical in ensuring the quality and coherence of document-level machine translation. These phenomena can be broadly categorized into inter-discourse and intra-discourse phenomena, each representing unique challenges and requirements for accurate translation. Below, we detail the various phenomena under these categories.

#### A.1 Intra-Discourse Phenomena

Intra-discourse phenomena pertain to elements that occur within a single discourse or document. These include:

- **Pronoun Resolution:** The accurate translation of pronouns by identifying their antecedents within the same discourse, ensuring grammatical and semantic coherence.
- Lexical Cohesion: Maintaining consistent terminology and word choices throughout the document to avoid ambiguity and preserve meaning.
- Ellipsis Handling: Correctly inferring and translating omitted elements that are understood from the context.
- **Tense and Aspect Consistency:** Preserving temporal relationships between events by maintaining consistent verb tense and aspect.
- **Coreference Resolution:** Ensuring that all mentions of a particular entity are translated consistently and coherently within the document.

#### A.2 Inter-Discourse Phenomena

Inter-discourse phenomena involve elements that span across multiple discourses or documents. These include:

- Anaphora and Cataphora: Resolving forward and backwards references across different discourses, ensuring correct linkage between entities or events.
- **Inter-Document Consistency:** Maintaining uniformity in terminology, style, and tone across related documents or sections.
- Global Contextual Coherence: Ensuring that translated content aligns with the broader context provided by external or previous discourses.
- **Topic Continuity:** Tracking and preserving the thematic progression of topics across multiple discourses or sections.
- **Cross-Document Reference Handling:** Resolving references to entities or events described in other related documents.

#### **B** Discourse Agent Algorithm

The complete working of the Discourse Agent,  $\mathcal{L}_{seg}(D)$  has been shown in Algorithm 2 (as discussed in Section 3.1.1).

Algorithm 2 Discourse Segmentation (Discourse Agent)

```
1: Input: Document D = \{s_1, ..., s_n\}
 2: Output: Discourses S = \{d_1, \ldots, d_K\}
 3: S \leftarrow \emptyset,
                  d_{\text{curr}} \leftarrow \emptyset
 4: for i = 1 to n do
        if f_{\text{LLM}}(d_{\text{curr}}, s_i) then
 5:
            Append s_i to d_{curr}
 6:
 7:
         else
            Append d_{\text{curr}} to S
 8:
 9:
            d_{\text{curr}} \leftarrow \emptyset
10:
        end if
11: end for
12: Return S
```

#### **C** Experimental Setup

Here we present the detailed experimental setup for our experiments (Section 4).

#### C.1 Datasets

We conduct experiments on eight language German-English, English-German, pairs: French-English, English-French, Japanese-English, English-Japanese, Chinese-English, and English-Chinese, covering diverse linguistic and domain-specific challenges. The mZPRT dataset (Xu et al., 2022) provides a parallel corpus for Chinese-English translation, focusing on fiction and Q&A domains. The WMT2022 dataset (Kocmi et al., 2022) features a Chinese-English parallel corpus in news and social domains. For high-quality, discourse-level parallel corpora, we use the Guofeng V1 TEST\_2 dataset (Wang et al., 2023b, 2024), which targets web fiction for Chinese-English. Additionally, the TED tst2017 dataset from the IWSLT2017 translation task (Cettolo et al., 2012) offers two-way parallel corpora for English-Chinese, English-French, English-German, and English-Japanese. Dataset statistics are summarized in Table 4.

#### C.2 Implementation Details

The GRAFT system is implemented using various LLM backbones, including Llama-3.1-70B-Instruct<sup>8</sup>, Llama-3.3-70B-Instruct<sup>9</sup>, Qwen2.5-72B-Instruct<sup>10</sup>, Llama-3.1-8B-Instruct<sup>11</sup>, and Qwen2.5-7B-Instruct<sup>12</sup>. We use all the pre-trained chat/instruct variants of the LLMs without additional fine-tuning. We utilize a few-shot prompting strategy, with three in-context examples provided for each task. The inference is conducted on two to four NVIDIA A100 GPUs, depending on the backbone model size. To optimize latency, we use vLLM (Daniel et al., 2023) for serving the models and the OpenAI API<sup>13</sup> for making calls to external backbones. The average inference time per document ranged between 20-30 seconds. We adopted default decoding strategies specific to each LLM backbone. For the Llama-3.1-70B-Instruct model, we utilize the standard decoding strategy with temperature values ranging from 0.1 to 0.3.

<sup>8</sup>https://huggingface.co/meta-llama/Llama-3. 1-70B-Instruct

```
1-70B-Instruct
```

```
<sup>9</sup>https://huggingface.co/meta-llama/Llama-3.
3-70B-Instruct
```

<sup>10</sup>https://huggingface.co/Qwen/Qwen2.

```
5-72B-Instruct
```

<sup>12</sup>https://huggingface.co/Qwen/Qwen2. 5-7B-Instruct

<sup>13</sup>https://platform.openai.com/docs/ api-reference/introduction

<sup>&</sup>lt;sup>11</sup>https://huggingface.co/meta-llama/Llama-3. 1-8B-Instruct

Domain	Source	Language Pair	D	<b> S </b>	IWI	W / D
News	WMT2022	$Zh \Leftrightarrow En$	38	462	18.5K/27.7K	489/731
Social	W IVI I 2022	ZII ⇔ EII	25	512	14.3K/22.7K	572/910
Fiction	mZPRT	 7h ↔ En	$\overline{12}$		16.9K/26.7K	1409/2230
Q&A	IIIZPKI	$Zh \Leftrightarrow En$	182	1801	18.1K/25.2K	99/138
Novel	Guofeng V1 TEST_2	$Zh \Leftrightarrow En$	12	860	26.9K/16.9K	2243/1415
	TED IWSLT2017	$Zh \Leftrightarrow En$	$\overline{12}$	1448	23.9K/43.7K	1996/3645
TED		$De \Leftrightarrow En$	10	1113	18.2K/16.3K	1826/1632
IED		$Fr \Leftrightarrow En$	12	1449	24.0K/23.7K	2001/1975
		$Ja \Leftrightarrow En$	12	1445	23.9K/59.1K	1993/4929

Table 4: Statistics of the datasets we use in our experiments. Here |D| represents the number of documents in the dataset, |S| represents the total number of sentences in the dataset, |W| represents the number of words in the source (on the left in Language Pair) and the target (on the right in Language Pair) languages.

The best performance is observed at a temperature of 0.1. The maximum output length is constrained to one token for the discourse and edge agents, as they produce binary outputs (e.g., 'yes' or 'no'), while the memory and translation agents are configured for up to 4096 tokens. All source documents are normalized and segmented into sentences using regex-based preprocessing. Standard postprocessing steps are applied to the translation outputs, including detokenization and normalization to align with human-readable text. Due to budget constraints, experiments did not include GPT models as backbones. However, models in the 70B parameter range demonstrated comparable or superior performance, validating the feasibility of cost-effective alternatives.

#### C.3 Evaluation Methodology

We evaluate translation quality using both automatic metrics and human judgments. Automatic evaluation is conducted using d-BLEU (Liu et al., 2020), which measures accuracy, fluency, and adequacy. Human evaluation focuses on two aspects: discourse awareness, which assesses the system's ability to maintain coherence and appropriately handle inter-discourse phenomena, and general translation quality, which evaluates fluency and fidelity to the source text. The guidelines for human evaluation are provided in Appendix F.

To address discourse-specific phenomena, we employ two targeted metrics. The Consistent Terminology Translation (cTT) metric (Wang et al., 2023a) measures the consistency of terminology translation throughout a document. For a terminology word w with possible translations  $\{t_1, t_2, \ldots, t_k\}$ , the CTT score is computed as:

$$CTT(w) = \frac{\sum_{t \in TT} \frac{\sum_{i=1}^{k} \sum_{j=i+1}^{k} \mathbf{1}(t_i = t_j)}{C_k^2}}{TT},$$

where TT represents the set of terminology words,  $1(t_i = t_j)$  is an indicator function that returns 1 if  $t_i = t_j$  and 0 otherwise, and  $C_k^2$  is the binomial coefficient. A higher CTT score reflects greater consistency in terminology translation.

The Accurate Zero Pronoun Translation (aZPT) metric (Wang et al., 2023a) evaluates the accuracy of translating zero pronouns (ZPs), which are frequently omitted in source languages such as Chinese and Japanese. Given ZP, the set of zero pronouns in the source text, and  $t_z$ , the translation of  $z \in ZP$ , the aZPT score is calculated as:

$$aZPT = \frac{1}{|ZP|} \sum_{z \in ZP} A(t_z \mid z),$$

where  $A(t_z \mid z)$  is a binary function that returns 1 if  $t_z$  accurately translates z and 0 otherwise. A higher aZPT score indicates the system's effectiveness in recovering omitted pronouns, thereby enhancing discourse coherence.

#### C.4 Baselines

We compare the proposed GRAFT framework with a diverse set of baselines, ranging from commercial translation systems to advanced document-level machine translation models. Below, we describe each baseline and its corresponding setup:

**Commercial Translation System: Google Translate API** We use the Google Translate API for document translation.<sup>14</sup> The entire document is

<sup>&</sup>lt;sup>14</sup>https://py-googletrans.readthedocs.io/en/ latest/

translated in a single request, leveraging Google's production-grade translation system.

**Sentence-Level Baseline: NLLB** The NLLB-200 3.3B model (Costa-Jussà et al., 2022) serves as our sentence-level baseline.<sup>15</sup> We use the pre-trained checkpoint to translate each document sentence by sentence, without considering intersentential context. This setup provides insight into the impact of ignoring document-level context on translation quality.

**G-Trans (BART)** We include the G-Trans model (Bao et al., 2021), which utilizes a BART-based architecture for document-level machine translation. The G-Trans approach employs a hierarchical attention mechanism to model inter-sentential dependencies, processing the document as a sequence of sentence representations. We adapt their training setup and evaluation protocols for our experiments.

**GPT Models** We evaluate two GPT-based models, GPT-3.5-Turbo<sup>16</sup> and GPT-40-mini,<sup>17</sup> as baselines. These models are prompted to translate the entire document from the source to the target language in one go. This setup assesses the capability of general-purpose large language models to perform document-level translation.

**DelTA** We include DelTA (Wang et al., 2025), a document-level translation agent based on multi-level memory. The model employs Qwen2-7B-Instruct and Qwen2-72B-Instruct backbones. For evaluation, we directly adopt their methodology and utilize their reported results on the TED tst2017 dataset from the IWSLT2017 translation task (Cettolo et al., 2012). The multi-level memory mechanism in DelTA provides a strong baseline for maintaining document coherence and consistency.

#### **D** Results: Design Choices for GRAFT

We present the results of comparing different strategies for each of the  $\mathcal{L}_{seg}$ ,  $\mathcal{L}_{edge}$ , and  $\mathcal{L}_{mem}$  as discussed in Section 4.1.

## D.1 Comparison of discourse segmentation strategies

Table 5 shows the performance of different discourse segmentation strategies we experimented with.

Language Pair	RS	SC	DA (Ours)			
$\mathbf{English} \Rightarrow \mathbf{X}\mathbf{x}$						
$En \Rightarrow Zh$	25.7	21.8	26.6			
$En \Rightarrow De$	11.6	24.9	<b>26.1</b>			
$En \Rightarrow Fr$	21.3	33.3	35.8			
$En \Rightarrow Ja$	6.1	6.4	7.2			
X	$\mathbf{x} \Rightarrow \mathbf{En}$	glish				
$Zh \Rightarrow En$	11.4	23.4	24.6			
$De \Rightarrow En$	18.5	27.9	31.5			
$Fr \Rightarrow En$	12.9	31.3	41.0			
$Ja \Rightarrow En$	8.7	9.5	14.5			
Ave.	14.5	22.3	25.9			

Table 5: d-BLEU scores comparing various **discourse segmentation** strategies: Random Segmentation (RS), Semantic Similarity-based segmentation (SC), and Discourse Agent (DA).

# D.2 Comparison of dependency modelling strategies

Table 6 shows the performance of different dependency modelling strategies we experimented with.

Language Pair	CG	<b>TF-IDF</b>	EA (Ours)				
$\mathbf{English} \Rightarrow \mathbf{X}\mathbf{x}$							
$En \Rightarrow Zh$	24.3	25.4	26.6				
$En \Rightarrow De$	25.2	23.0	<b>26.1</b>				
$En \Rightarrow Fr$	35.7	31.2	35.8				
$En \Rightarrow Ja$	4.7	5.9	7.2				
	$\mathbf{X}\mathbf{x} \Rightarrow \mathbf{F}$	English					
$Zh \Rightarrow En$	24.8	23.1	24.6				
$De \Rightarrow En$	27.9	28.8	31.5				
$Fr \Rightarrow En$	37.0	39.8	41.0				
$Ja \Rightarrow En$	11.2	13.3	14.5				
Ave.	23.9	23.8	25.9				

Table 6: d-BLEU scores comparing various **edge construction** strategies: Chain Graph (CG), TF-IDF based edge construction (TF-IDF), and Edge Agent (EA).

# **D.3 Effects of Local Memory** (mem<sub>i</sub>) components

Table 7 shows the performance of GRAFT by ablating each memory component.

<sup>&</sup>lt;sup>15</sup>https://huggingface.co/facebook/nllb-200-3. 3B 16

<sup>&</sup>lt;sup>16</sup>https://platform.openai.com/docs/models/ gpt-3.5-turbo

<sup>&</sup>lt;sup>17</sup>https://platform.openai.com/docs/models/ gpt-4o-mini

Language Pair	NM	w/o $M_i^{\mathrm{np}}$	w/o $M_i^{ m ent}$	<b>w/o</b> <i>C</i> <sub><i>i</i></sub>	w/o $M_i^{ m phr}$	w/o $S_i$	FM		
$\mathbf{English} \Rightarrow \mathbf{X}\mathbf{x}$									
$En \Rightarrow Zh$	21.5	26.2	23.3	24.6	23.6	25.9	26.6		
$En \Rightarrow De$	23.5	25.4	22.8	25.9	21.4	24.1	<b>26.1</b>		
$En \Rightarrow Fr$	27.9	35.1	24.1	34.6	28.6	34.5	35.8		
$En \Rightarrow Ja$	3.8	5.6	5.9	6.0	5.4	6.5	7.2		
		2	$\mathbf{X}\mathbf{x} \Rightarrow \mathbf{Englis}$	sh					
$Zh \Rightarrow En$	16.3	24.9	23.2	23.7	25.2	23.8	24.6		
$De \Rightarrow En$	23.2	26.6	30.7	29.0	30.5	29.8	31.5		
$Fr \Rightarrow En$	35.3	40.6	37.7	36.0	31.7	40.0	<b>41.0</b>		
$Ja \Rightarrow En$	9.8	14.0	13.1	9.6	12.8	12.6	14.5		
Ave.	20.2	24.8	22.6	23.7	22.4	24.6	25.9		

Table 7: Ablation on the components of **memory**, with NM denoting no use of memory, and FM denoting use of all the memory components.

#### E Analysis: Plots

The plots for discussion in Section 5. Figure 3 shows the distribution of the number of discourse segments per document, as well as the number of sentences grouped within a discourse. Similarly, Figure 4 illustrates the distribution of the count of edges per document and the trend of edge counts as a function of discourse segments. Figure 5 shows the distribution of the path lengths and the consistency ratio.

# F Human Evaluation: Annotator Details and Guidelines

The evaluation process was conducted by human annotators with an average age of 24 years. All annotators hold a Bachelor of Arts and Master of Arts degree in Chinese Language and Literature. Each annotator received a compensation of \$200 for their participation. The evaluation process spanned 3 to 4 days, during which each annotator performed the evaluation independently. For all human evaluations conducted, we report the average performance based on their assessments. The guidelines for human evaluation have been provided in Table 8.

## **G** Human Evaluation of GRAFT

To evaluate the performance of our GRAFT system, we conducted a comprehensive human evaluation (as referred in Section 4) consisting of two primary analyses: (1) Discourse Agent analysis and (2) Edge Agent analysis. These evaluations involved human annotators assessing the quality of discourse segmentation and inter-discourse dependencies, respectively, with respect to translation

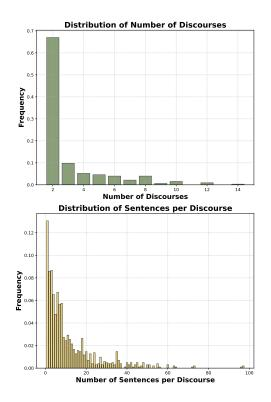


Figure 3: Analysis of the Discourse Agent with distribution of frequency of number of discourses (per document) and distribution of sentences in each discourse.

quality.

#### G.1 Discourse Agent Analysis

The Discourse Agent segments documents into meaningful units (discourses) intended to provide sufficient context for intra-discourse phenomena during translation. Evaluators analyzed the effectiveness of this segmentation across several phenomena, including pronoun resolution, discourse coherence, and consistency in tense and aspect.

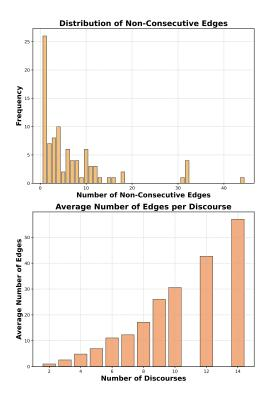


Figure 4: Evaluation of the Edge Agent with distribution of non-consecutive edges over documents, and distribution of number of edges over discourses.

The results indicate that 70.4% of pronouns were resolved correctly within the segmented discourse, demonstrating that the context provided by the Discourse Agent is effective in handling referential relationships. Additionally, the translated discourses exhibit a coherence score of 90.2% and consistency in tense and aspect at 88.6%. These findings highlight the robustness of the Discourse Agent in preserving local linguistic phenomena and ensuring high-quality translations at the discourse level.

#### G.2 Edge Agent Analysis

The Edge Agent identifies dependencies between non-contiguous discourses, crucial for capturing inter-discourse phenomena. Annotators evaluated whether the edges correctly indicated dependencies and whether the memory agent successfully handled terminology consistency.

The evaluation reveals that 76.3% of edges are accurately identified, affirming the Edge Agent's capability to model contextual dependencies effectively. Furthermore, the integration of the memory agent allowed GRAFT to maintain terminology consistency in 84.5% of cases, a significant improvement over baseline systems lacking such

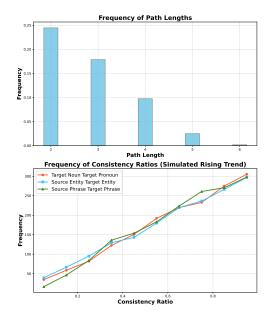


Figure 5: Assessment of system consistency through two measures: intra-document coherence and interdocument fidelity. Results demonstrate the effectiveness of system-level enhancements in ensuring stable outputs.

contextual memory mechanisms.

## G.3 Domain-specific Translation: Human Evaluation

Here we present the human evaluation results for our Domain-specific Translation experiment (Section 4.4). Table 9 presents the results of human evaluation of various systems across the four domains: News, Social, Fiction and Q&A in Zh  $\Rightarrow$  En direction. The guidelines for the human evaluation are provided in Appendix F.

#### G.4 Implications and Observations

These results demonstrate that the GRAFT pipeline successfully balances intra- and inter-discourse phenomena, offering robust support for documentlevel machine translation. The high coherence and consistency scores in the Discourse Agent analysis indicate that discourse segmentation effectively captures localized linguistic phenomena. Similarly, the accurate identification of edges and terminology consistency underscores the Edge Agent's ability to model and leverage cross-discourse dependencies.

Overall, the evaluation results validate the design of GRAFT, highlighting its potential for improving translation quality by systematically addressing discourse-level challenges. Future work may focus on further enhancing dependency modelling and exploring additional applications of memory mechanisms to strengthen cross-discourse coherence.

#### H Latency and Cost Analysis of GRAFT

In this section, we analyze the latency and monetary cost of GRAFT (as referred to in Section 4), comparing it to large-scale models like GPT-4omini and GPT-3.5-Turbo, which exhibit similar performance levels. While GRAFT delivers superior handling of intra- and inter-discourse phenomena, its agentic design leads to higher latency and cost due to the need for multiple LLM calls during the translation process.

GRAFT demonstrates substantial performance gains, with improvements of 2.0 d-BLEU over GPT-40-mini and 3.2 d-BLEU over GPT-3.5-Turbo. However, this performance comes at the cost of increased translation time. On average, GRAFT takes approximately three times longer to translate a document compared to GPT-40-mini, as its workflow involves sequential calls for discourse segmentation, edge construction, and contextual refinement. The reliance on inter-agent communication and repeated querying of LLMs makes the system inherently slower than monolithic models.

The monetary cost of GRAFT also reflects its resource-intensive nature. For a typical 1,000-word document, the estimated cost of using GRAFT is \$0.12, compared to \$0.08 for GPT-40-mini and \$0.05 for GPT-3.5-Turbo. These estimates are based on API pricing for LLM usage and account for the increased number of calls made by GRAFT. The additional cost is attributed to the multi-agent structure, which requires separate LLM invocations for tasks such as discourse segmentation, dependency modelling, and translation generation.

Despite these trade-offs, GRAFT's improvements in translation quality make it a compelling choice for applications where high precision and contextual accuracy are critical. For cost- or latency-sensitive scenarios, optimizing GRAFT's architecture could help strike a balance. Potential solutions include reducing the number of LLM calls through caching mechanisms, using smaller LLMs for certain agents, or fine-tuning specific components to reduce reliance on external APIs.

Overall, this analysis highlights the trade-offs between quality, latency, and cost in GRAFT. While it excels in translation accuracy and contextual coherence, its higher operational overhead underscores the need for targeted optimizations to improve its practicality in broader use cases.

#### I Task Description and Few-shot Prompt Template

We show the prompts for  $En \Rightarrow De$  language direction.

#### I.1 $f_{\rm LLM}$

The task description and prompt used for  $f_{\rm LLM}$  are shown in Figure 6.

#### I.2 $\mathcal{L}_{edge}$

The task description and prompt used for  $\mathcal{L}_{edge}$  is shown in Figure 7.

## I.3 $\mathcal{L}_{mem}$

The task description and prompt used to extract various components of the memory are shown in Figure 8, Figure 9, Figure 10, Figure 11, and Figure 12.

### I.4 $\mathcal{L}_{\mathrm{trans}}$

The task description and prompt used for  $\mathcal{L}_{trans}$  is shown in Figure 13.

## Decision Function $f_{\rm LLM}$

```
You are a linguistic expert tasked with segmenting a document into coherent discourses. A
discourse is a contiguous segment of sentences that form a logical or thematic unit. For each
new sentence, decide if it belongs to the current discourse ("yes") or if it should start a
new discourse ("no"). Use the following examples to guide your decisions:
Example 1:
Current discourse: John went to the store. He bought some milk.
Next sentence: Later, he visited his friend.
Decision: yes
Example 2:
Current discourse: The company reported a significant profit increase this quarter.
Next sentence: However, the CEO announced upcoming layoffs.
Decision: yes
Example 3:
Current discourse: Alice loves painting. She often paints landscapes.
Next sentence: Meanwhile, Bob enjoys playing guitar.
Decision: no
___
Now process the following text:
Current discourse: {{ discourse }}
Next sentence: {{ next_sentence }}
Decision:
```

Figure 6: Task description and prompt: Decision function ( $f_{\rm LLM}$ ) of the Discourse Agent.

Edge Agent $\mathcal{L}_{ ext{edge}}$
You are a linguistic expert tasked with determining if two discourses in a document should be connected for translation purposes. Two discourses should be connected if inter-discourse information needs to be maintained between them to ensure fluent, adequate, coherent, and cohesive translation of the second discourse. For each pair of discourses, decide if they should be connected ("yes") or not ("no"). Use the
following examples to guide your decisions:
Example 1: Discourse 1: John went to the store. He bought some milk.
Discourse 2: Later, he visited his friend.
Decision: yes
Example 2:
Discourse 1: Alice loves painting. She often paints landscapes.
Discourse 2: Bob enjoys playing guitar in his free time.
Decision: no
Example 3:
Discourse 1: The company reported a significant profit increase this quarter.
Discourse 2: However, the CEO announced upcoming layoffs.
Decision: yes
Now process the following discourses:
Discourse 1: {{ discourse_1 }}
Discourse 2: {{ discourse_2 }}
Decision:

Figure 7: Task description and prompt: Edge Agent ( $\mathcal{L}_{edge}$ ).

Score	General Quality	Discourse Awareness
5	Translation passes quality control; the over-	No inconsistency relating to key terms such
	all translation is excellent. Translation is	as names, organization, etc. Linking words
	very fluent with no grammatical errors and	or expressions between sentences keeps the
	has been localized to fit the target language.	logic and language of the passage clear
	Word choice is accurate with no mistrans-	and fluent. Context and tone are consis-
	lations. The translation is 100% true to the	tent throughout. The style conforms to the
	source text.	culture and habits of the target language.
4	Translation passes quality control; the over-	Logical and language is clear and fluent.
	all translation is very good. Translation is	Some sentences lack transitions but do not
	fluent. Any errors that may be present do	affect contextual comprehension. The topic
	not affect the meaning or comprehension	is consistent. Tone and word choice may
	of the text. Most word choices are accurate,	be inconsistent, but comprehension is not
	but some may cause ambiguity. Key terms	affected. Translation conforms to the cul-
	are consistent. Inconsistency is limited to	ture and habits.
	non-key terms.	
3	Translation passes quality control; the over-	Some key terms may be inconsistent. Most
	all translation is ok. Translation is mostly	sentences translate smoothly and logically,
	fluent, but there are many sections that	but some sentences may seem abrupt due
	require rereading due to language usage.	to a lack of linkage. The topic is consistent.
	Some word choices are inaccurate or con-	Tone and word choice are inconsistent, no-
	tain errors, but the meaning of the sentence	ticeably affecting the accuracy of reading
	can be inferred from context.	comprehension.
2	Translation does not pass quality control;	Many key terms are inconsistent, needing
	the overall translation is poor. Meaning is	multiple rereading to understand the con-
	unclear or disjointed. Even with multiple	text of the passage. Some linkages are
	rereading, the passage may still be incom-	present, but overall, the passage lacks flu-
	prehensible. Translation is not accurate to	ency and clarity, causing trouble with com-
	the source text or is missing in large quanti-	prehension. The topic or tone is different
	ties, causing the translation to deviate from	from other passages, affecting reading com-
	the source text.	prehension.
1	Translation does not pass quality control;	Key terms are inconsistent, causing great
	the overall translation is very poor. More	trouble with comprehension. Some link-
	than half of the translation is mistranslated	ages are present, but overall, the passage
	or missing.	lacks fluency and clarity, heavily interfer-
		ing with comprehension. The topic or tone
		is different from other passages, heavily in-
		terfering with comprehension.
0	Translation output is unrelated to the source	The output is unrelated to the previous or
	text.	following sections.

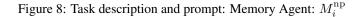
Table 8: Quality and Discourse Awareness Scoring Guidelines

System	Hun				
System	News	Social	Fiction	Q&A	Ave.
Commercial System (Google)	1.9/2.0	1.2/1.3	2.1/2.4	1.5/1.5	1.7/1.7
GPT-3.5	$\bar{2}.\bar{8}/\bar{2}.\bar{8}$	2.5/2.7	2.8/2.9	2.9/2.9	2.8/2.8
GPT-4o-mini	3.3/3.4	2.9/2.9	2.6/2.8	3.1/3.2	3.0/3.1
GRAFT	<b>4.</b> 3/ <b>4.</b> 5	<b>3.</b> 9/3.9	3.9/3.9	<b>4.</b> 3/ <b>4.</b> 6	4.1/4.2

Table 9: Domain-specific performance (Human Evaluation) for  $Zh \Rightarrow En$  translation direction across four domains.

## Memory Agent $\mathcal{L}_{ ext{mem}}^{M_i^{ ext{np}}}$

```
You are a translation memory assistant.
Given the German translation below, list every full noun and its pronoun on its own line,
separated by :. If none, respond with (no 
eq).
Example 1:
Source discourse (EN):
John saw the man and the woman.
Target discourse (DE):
John sah den Mann und die Frau. Er grüßte sie.
Output:
der Mann:er
die Frau:sie
Example 2:
Source discourse (EN):
The dog chased the ball.
Target discourse (DE):
Der Hund jagte den Ball. Er fing ihn schnell.
Output:
der Hund:er
der Ball:ihn
___
Now process:
Source discourse (EN):
{{ source_discourse }}
Target discourse (DE):
{{ target_discourse }}
Output: Do not output anything except the desired result.
```



Memory Agent $\mathcal{L}_{ ext{mem}}^{M_i^{ ext{ent}}}$
You are a translation memory assistant.
List each named entity in the English source and its German translation on its own line,
Separated by : If none, respond with $(no \neq)$ .
Example 1:
Source (EN):
I flew from London to the United States.
Target (DE):
Ich flog von London in die Vereinigten Staaten.
Output:
London:London
United States:Vereinigte Staaten
Example 2:
Source (EN):
Marie Curie was born in Warsaw.
Target (DE):
Marie Curie wurde in Warschau geboren.
Output: Marie Curie:Marie Curie
Marie Curie:Marie Curie Warsaw:Warschau
Maisonau Maisonau
Now process:
Source discourse (EN):
{{ source discourse }}
Target discourse (DE):
{{ target discourse }}
Output: Do not output anything except the desired result.

Figure 9: Task description and prompt: Memory Agent:  $M_i^{\text{ent}}$ 

Memory Agent $\mathcal{L}_{ ext{me}}^{M_{i}^{l}}$	ph

You are a translation memory assistant. Extract each multi-word phrase ( $\geq$ 2 words) from the English source and its German counterpart, one per line, separated by :. If none, respond with (no 
eq). Example 1: Source (EN): The company reported a significant profit this quarter. Target (DE): Das Unternehmen meldete in diesem Quartal einen deutlichen Gewinn. Output: significant profit:deutlichen Gewinn this quarter: in diesem Quartal Example 2: Source (EN): She completed her work on time. Target (DE): Sie erledigte ihre Arbeit pünktlich. Output: on time:pünktlich completed her work:erledigte ihre Arbeit \_\_\_ Now process: Source discourse (EN): {{ source\_discourse }} Target discourse (DE): {{ target discourse }} Output: Do not output anything except the desired result.

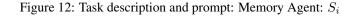
Figure 10: Prompt: Memory Agent:  $M_i^{\text{phr}}$ 

Memory Agent $\mathcal{L}_{ ext{mem}}^{C_i}$			
You are a translation memory assistant.	-		
-		1 - 1	lile Nebery
Does this German discourse end with a connectiv	re	3 TIKE	3 like "aber",
output it; otherwise output $(no  eq)$ .			
Example 1:			
Target discourse (DE):			
Er war müde. Dennoch arbeitete er weiter.			
Output:			
dennoch			
Example 2:			
Target discourse (DE):			
Sie ging nach Hause.			
Output:			
(none)			
Now process:			
Target discourse (DE):			
{{ target discourse }}			
Output: Do not output anything except the desi:	:e	d res	d result.

Figure 11: Task description and prompt: Memory Agent:  $C_i$ 

## Memory Agent $\mathcal{L}^{S_i}_{ ext{mem}}$

```
You are a translation memory assistant.
Write a one-sentence summary of any special decisions you made (pronouns, connectives, word
order) during translation from English to German. If none, respond with (no 
eq).
Example 1:
Source (EN):
He wanted to go, but he stayed.
Target (DE):
Er wollte gehen, aber er blieb.
Output:
Chose "aber" to preserve contrast.
Example 2:
Source (EN):
The girl and the boy waved.
Target (DE):
Das Mädchen und der Junge winkten.
Output:
(none)
Now process:
Source discourse (EN):
{{ source_discourse }}
Target discourse (DE):
{{ target discourse }}
Output: Do not output anything except the desired result.
```



#### Translation Agent $\mathcal{L}_{trans}$ You are a professional translator from English into German. Use the combined memory below to maintain consistency, fluency, cohesion, and coherence with previously translated discourses. Example 1 Memory: Target noun-pronoun mappings: - the minister $\rightarrow$ he Source entity → target entity mappings: - Berlin - Berlin European Union → Europäische Union Discourse connectives: - außerdem Source phrase $\rightarrow$ target phrase mappings: - policy framework $\rightarrow$ Politikrahmen Combined summary: Chose "außerdem" to add additive link; preserved "erneuerbare Energien." Source discourse (EN): The minister announced a new policy framework yesterday. Renewable energy targets will be updated. He said these changes will benefit all member states. Output (DE): Der Minister kündigte gestern einen neuen Politikrahmen an. Die Ziele für erneuerbare Energien werden aktualisiert. Er sagte, dass diese Änderungen allen Mitgliedstaaten zugutekommen werden. . . . \_\_\_ Now translate using your own memory: Combined memory: {{ incident\_memory }} Source discourse (EN): {{ source discourse }} Output (DE): Do not output anything except the translation.

Figure 13: Task description and prompt: Translation Agent ( $\mathcal{L}_{trans}$ )