The Urn of Hill, Lane and Sudderth

Simone Franchini*

Abstract

We review some facts, properties and applications of the urn of Hill, Lane and Sudderth, a paradigmatic model of stochastic process with memory, where the urn evolution is as follows: consider an urn of given capacity, at each step a new ball, black or white, is added to the urn with probability that is function (urn function) of the fraction of black balls. The process runs until capacity is reached.

keywords: urn models, increasing returns, stochastic approximation, lattice field theory

^{*}Correspondence: simone.franchini@yahoo.it

[†]Sapienza Università di Roma, Piazza Aldo Moro 1, 00185 Roma, Italy

Contents

| 1 | Intr | roduction | 3 |
|---|---|--|----|
| | 1.1 | Relation with other models | 3 |
| | 1.2 | Urn history | 3 |
| | 1.3 | Urn share | 5 |
| | 1.4 | Urn function and the HLS process | 6 |
| | 1.5 | Strong convergence | 6 |
| 2 | The | rmodynamic limit | 7 |
| | 2.1 | Continuous embedding | 7 |
| | 2.2 | Urn saturation and scaling limit | 8 |
| | 2.3 | Zero-cost trajectories | 8 |
| | 2.4 | Urn function from the trajectory | 10 |
| | 2.5 | Entropy density and moment-generating function | 16 |
| 3 | Large Deviations and Statistical Field Theory | | 17 |
| | 3.1 | Events | 17 |
| | 3.2 | Scaling limit of the entropy density | 18 |
| | 3.3 | Path integral formulation | 18 |
| | 3.4 | Change of measure | 19 |
| | 3.5 | Scaling of the action | 20 |
| | 3.6 | Varadhan lemma | 20 |
| | 3.7 | Mogulskii theorem | 21 |

1 Introduction

The urn model of Hill Lane and Sudderth (HLS model) was independently descovered by Hill, Lane and Sudderth [1], Blum and Brennan in 1980 [2] and by Arthur, Ermoliev and Kaniovskii in 1983 [3]. The model is as follows: consider an urn with total capacity of *T*, i.e., that could contain up to *T* balls. The balls can be of two colors: say black and white. At each step *n* a new ball is added to the urn, whose color is decided depending on the fraction of black balls, that hereafter we call **urn share** and indicate with the ψ_n symbol. More precisely, the steps are controlled by the urn function [4, 5, 6]

$$\pi: [0,1] \to [0,1] \tag{1}$$

that is identified with the probability of adding a black ball. If ψ_n is the urn share at the step *n*, then, at the next step n + 1 a black ball will be added with a probability $\pi(\psi_n)$ and a white ball with a probability $1 - \pi(\psi_n)$: [7, 8, 9]. A detailed Sample–Path (SP) Large Deviation Principle (LDP) [10] for the HLS urn has been developed in [4] (see also: [11, 12, 13, 14, 15, 16, 17]).

1.1 Relation with other models

The HLS is a kind of reinforced model [6], and can be identified with a binary stochastic approximator, [6]. This model embeds many important models, from the Mathematical, Social, Physical and Biological sciences: for example, models that can be reduced to linear urns are: the Friedman model [18], the Bagchi-Pal model [18, 19], and the Elephant Random Walk [5, 20, 21, 22, 23, 24, 25, 26]. Models that could be reduced to the HLS model with non-linear urn function [4, 5] include: the celebrated Arthur's Increasing Returns Theory (IRT), [3, 5, 27, 28, 29, 30, 31, 32, 33, 34, 35, 36, 37, 38, 39, 40, 41], that we will introduce later, attachment models [14], the KKGW model [42, 43, 44, 45], even a model for neuron polarity [46], and many others. Interestingly, it can also embed highly nontrivial models, like the Random Walk's Range Problem on the lattice for any lattice dimensionality [16, 17, 47, 48, 49, 50] (related to the Self–Avoiding Walk and the Wiener Sausage [51]), the Rosenstock trapping model [17, 49], the Stanley model [17, 47, 49], etc.

1.2 Urn history

In this introductory section we will formally set the necessary mathematical apparatus to discuss the problem, in particular, we will present our notation and the basic concepts

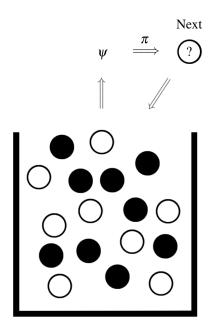


Figure 1: Scheme for the step of the HLS model. The urn evolution is as follows: for each step a new ball is added, whose color depends on of the fraction of black balls ψ according to the functional order parameter π (urn function).

of urn function, urn history and urn share. Let n be the index that charts the sequence of the extractions, hereafter we denote by T the total capacity of the urn and by

$$S := \{1 \le n \le T\} \tag{2}$$

the span of the index. Also, we indicate the binary support with the symbol

$$\Omega := \{0, 1\} \tag{3}$$

Then, the full urn history is registered in the binary vector that records the outcome of each individual extraction from first to last

$$\boldsymbol{\sigma} := \{\boldsymbol{\sigma}_n \in \boldsymbol{\Omega} : n \in S\} \in \boldsymbol{\Omega}^S \tag{4}$$

Notice that the support of σ is written in a non standard notation where the power of Ω is a set and not a number, i.e., we assume that

$$\Omega^{S} = \prod_{n \in S} \Omega^{\{n\}}$$
⁽⁵⁾

where the n-th term of the product above is exactly the support of the n-th spin

$$\sigma_n \in \Omega^{\{n\}} \tag{6}$$

This is to emphasize that we want to keep track also of the order in which the individual extractions happen in the process.

1.3 Urn share

We denote the (normalized) total number of black balls up to n with

$$\varphi := \{ \varphi_n \in [0,1] : n \in S \}, \quad \varphi_n := \frac{1}{T} \sum_{n' \le n} \sigma_{n'}$$
(7)

and the average density of black balls up to n, or "urn share", with

$$\psi := \{\psi_n \in [0,1] : n \in S\}, \quad \psi_n := \frac{1}{n} \sum_{n' \le n} \sigma_{n'}$$
(8)

These, together with σ itself, are alternative ways in which we could encode our process history, the most convenient depending on the form of the associated Lagrangian.

Notice, that we could Taylor–expand the action in each of this fields and get consistent perturbation theories by equating the coefficients with equal power. A common habit is to work in the variable φ but this is not the only possibility, for example in Bardella et al. 2024 [52, 53, 54] the Taylor expansion is done respect to the spins σ directly. In the HLS model we consider an Hamiltonian that is dependent on ψ , that like φ is continuously supported in the thermodynamic limit, but is also coupled to its past by introducing an explicit time dependence in the Lagrangian.

1.4 Urn function and the HLS process

We will call "urn function" the map

$$\pi: [0,1] \to [0,1] \tag{9}$$

hereafter we formally denote it as follows

$$\pi := \{\pi(x) \in [0,1] : x \in [0,1]\}$$
(10)

and assume it is Holder–continuous at least. Then, the HLS process associated to this urn function is defined from its transition matrix

$$\mathbb{P}(\sigma_{n+1} = k | \psi_n) := \pi(\psi_n) \mathbb{I}(k=1) + (1 - \pi(\psi_n)) \mathbb{I}(k=0)$$
(11)

This will be our formal definition and starting point.

1.5 Strong convergence

We deduce the martingale equation for ψ . Start from

$$\mathbb{E}\left(\sigma_{n+1}|\psi_{n}\right) = \pi\left(\psi_{n}\right) \tag{12}$$

from definitions follows the identity

$$\sigma_{n+1} = \psi_n + (n+1)\left(\psi_{n+1} - \psi_n\right) \tag{13}$$

Substituting we find the stochastic approximation equation

$$\mathbb{E}(\psi_{n+1} - \psi_n | \psi_n) = \frac{\pi(\psi_n) - \psi_n}{n+1}$$
(14)

From this we deduce, for example, that the process converges inside the set

$$C := \{ x \in [0,1] : \pi(x) = x \}$$
(15)

The urn function is assumed to be such that this is a finite set of isolated points. But notice, this is not sufficient to identify the convergence points. In fact, the stationary points are stable only when π crossing the diagonal from top to bottom (downcrossings). When π crosses from bottom to top (upcrossings) the stationary point is unstable, and actually a repulsor. See references [5, 4, 6] for further details.

2 Thermodynamic limit

Here we review the main properties for the HLS model in the limit of infinite capacity, that we identify with the analogue thermodynamic limit. In particular we will describe how find the most probable trajectories of the process for any initial urn configuration, and their scaling in that limit. Then, we eventually recall the properties of the moment generating function and its Legendre transform.

2.1 Continuous embedding

To precisely define this process up to the thermodynamic limit we first need to embed the history of the urn in a continuous functional space. We notice that the trajectories can be interpolated with 1-Lipschitz functions [5, 4]

$$Q := \{ \boldsymbol{\varphi} \in \mathscr{C}\left([0,1]\right) : \partial_{\boldsymbol{\alpha}} \boldsymbol{\varphi}\left(\boldsymbol{\alpha}\right) \in [0,1], \, \boldsymbol{\varphi}\left(0\right) = 0 \}$$

$$(16)$$

where \mathscr{C} is the set of absolutely continuous functions on [0, 1], i.e., functions for which the derivative exists for almost every τ . The embedding is provided by the map

$$\boldsymbol{\varphi}(\boldsymbol{\sigma}) := \{ \boldsymbol{\varphi}(\boldsymbol{\alpha} | \boldsymbol{\sigma}) \in [0, 1] : \boldsymbol{\alpha} \in [0, 1] \}$$
(17)

the actual interpolating function is

$$T\varphi(\alpha|\sigma) := T\varphi_{\lfloor \alpha T \rfloor/T} + (\alpha T - \lfloor \alpha T \rfloor)\sigma_{\lfloor \alpha T \rfloor/T} =$$

= $\lfloor \alpha T \rfloor \psi_{|\alpha T|/T} + (\alpha T - \lfloor \alpha T \rfloor)\sigma_{|\alpha T|/T}$ (18)

where $\lfloor \alpha T \rfloor$ ("floor function") is the integer part of αT . The derivative of this function respect to α is by construction the outcome of σ at step $\lfloor \alpha T \rfloor$.

2.2 Urn saturation and scaling limit

We will call "urn saturation" the ratio between the number of balls extracted up to that point and the total capacity of the urn,

$$\tau_n := n/T \tag{19}$$

for reasons that will be clear in short we will sometimes refer to it as the analogue time of the scaled process. This is a fundamental quantity for us, as in what follows we will be mostly interested in the so-called "scaling limit", the limit of infinite capacity under the additional constraint that the saturation stays finite,

$$\lim_{T \to \infty} \tau_n =: \tau \in [0, 1] \tag{20}$$

Hereafter this will be our limit of interest. From it we can define the scaling limits of the other scaling functions that depends on it, such as the normalized number of black balls φ , informally referred as the "urn trajectory", and of the urn share ψ

$$\lim_{T \to \infty} \varphi_n =: \varphi(\tau), \quad \lim_{T \to \infty} \psi_n =: \psi(\tau)$$
(21)

These two function are related as follows

$$\varphi(\tau) = \tau \psi(\tau), \quad \partial_{\tau} \varphi(\tau) = \psi(\tau) + \tau \partial_{\tau} \psi(\tau)$$
 (22)

Finally, from Eq. (18) the scaling limit of the spin variable will be

$$\lim_{T \to \infty} \mathbb{E}\left(\sigma_{n+1} | \psi_n\right) = \partial_\tau \varphi(\tau) \tag{23}$$

These will be our fundamental quantities of interest.

2.3 Zero-cost trajectories

We now sketch how these scaling concepts allows to find the actual trajectory followed by the process. Substituting the scaling limits

$$\mathbb{E}\left(\sigma_{n+1}|\psi_n\right) \to \partial_{\tau}\varphi\left(\tau\right), \quad \pi\left(\psi_n\right) \to \pi\left(\psi\left(\tau\right)\right) \tag{24}$$

into Eq 12 we find the Homogeneous differential equation [5, 4]

$$\partial_{\tau} \varphi(\tau) = \pi(\psi(\tau)) \tag{25}$$

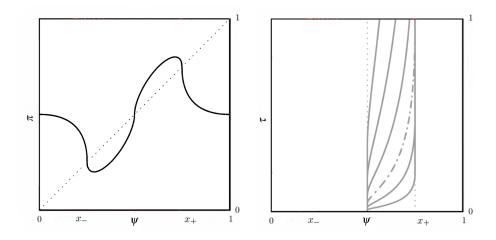


Figure 2: On the left: example of urn function, from Franchini 2017 [4]. On the right: examples of zero–cost trajectories for the same urn function.

casting everything in ψ and adding the initial condition we obtain the Cauchy problem

$$\partial_{\tau}\psi(\tau) = \frac{\pi(\psi(\tau)) - \psi(\tau)}{\tau}, \quad \psi(\tau_0) = \psi_0 \tag{26}$$

Introducing the "transformed" urn function

$$\Pi(\alpha) := \int \frac{d\alpha}{\pi(\alpha) - \alpha}$$
(27)

the solution to the Cauchy problem is readily found to be

$$\boldsymbol{\psi}(\boldsymbol{\tau}) = \boldsymbol{\Pi}^{-1} \left(\boldsymbol{\Pi}(\boldsymbol{\psi}_0) + \log\left(\boldsymbol{\tau}\right) \right) \tag{28}$$

this formula identify the trajectory that will be actually followed by the process. From this formula we can find also the terminal point

$$\psi(1) = \Pi^{-1} \left(\Pi(\psi_0) - \log(\tau_0) \right)$$
(29)

as function initial conditions. Remarkably, these considerations imply that the scaling limit of the trajectory followed by the urn process will be non–degenerate for any initial condition with $\tau_0 > 0$, i.e., for any process starting at finite saturation.

2.4 Urn function from the trajectory

From Eq. (26), the fundamental equation for the trajectory is

$$\Pi(\psi(\tau)) - \Pi(\psi_0) = \log(\tau/\tau_0) \tag{30}$$

We can merge the initial conditions into a single constant

$$\Pi(\psi) - \Pi_0^* = \log \tau(\psi), \quad \Pi_0^* := \Pi(\psi_0) - \log \tau_0$$
(31)

So given the scaling limit of the trajectory before

$$\lim_{N \to \infty} \{\tau_n, \psi_n\} = \{\tau, \psi(\tau)\}$$
(32)

from previous considerations also holds

$$\lim_{N \to \infty} \{\psi_n, \log \tau_n\} = \{\psi, \log \tau(\psi)\} = \{\psi, \Pi(\psi) - \Pi_0^*\}$$
(33)

So we can find the transformed urn function apart from a constant offset by plotting the logarithm of the saturation versus the trajectory of the share. From this we can recover the derivative of the transformed function in some way and then from

$$\pi(\psi) = \psi + \left(\frac{d\Pi(\psi)}{d\psi}\right)^{-1}$$
(34)

we can finally get an estimate of the urn function in terms of the transformed function. Notice that by the fundamental equation before we can rewrite the derivative

$$\frac{d\Pi(\psi)}{d\psi} = \frac{d\log\tau(\psi)}{d\psi} = \frac{1}{\tau(\psi)} \left(\frac{d\tau(\psi)}{d\psi}\right)$$
(35)

Substituting this expression in the previous formula

$$\pi(\psi) = \psi + \tau(\psi) \left(\frac{d\tau(\psi)}{d\psi}\right)^{-1}$$
(36)

we get the estimate purely in terms of the (inverse) trajectory and its derivative

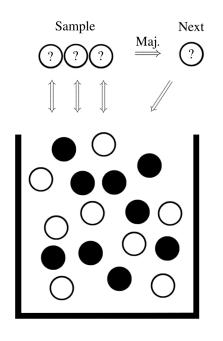


Figure 3: An influential theory for Increasing Returns was proposed by W. B. Arthur to explain the lock–in phenomenon [3, 5, 27]. In the most simplified situation two competing products gain customers according to a majority mechanism: each new customer asks which product was chosen by a certain (odd) number of previous customers, then buy the most shared product within this sample (at least three). It is known that one of these two products reaches monopoly almost surely in the limit of infinite customers. In figure: Scheme for the step of the IRT model.

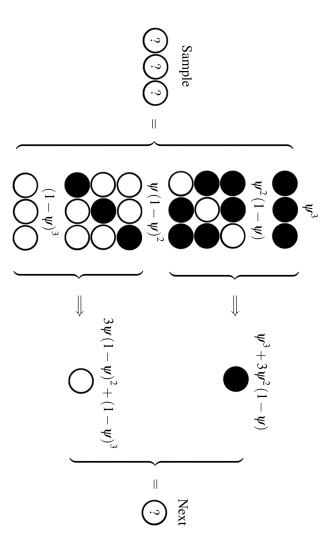


Figure 4: From IRT to HLS.

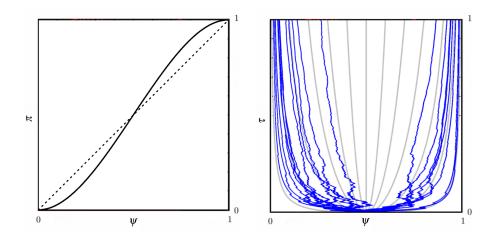


Figure 5: Urn function and optimal trajectories for the IRT model. In blue some simulated trajectories from Dosi et al. 2018 [55]

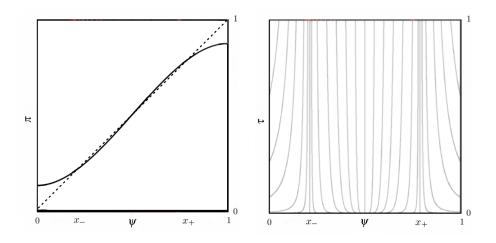


Figure 6: Urn function and optimal trajectories of the DEK model. From Franchini & Balzan 2023 [5]. Sample trajectories are in Figure 7.

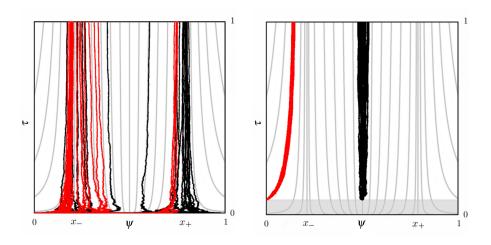


Figure 7: Effect of initial conditions on the DEK model. Start at a microscopic (left) vs macroscopic (right) saturation: the late start removes the degeneracy of the trajectories. From Franchini & Balzan 2023 [5]

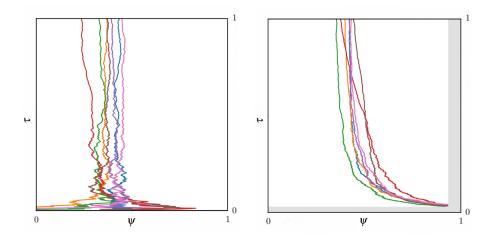


Figure 8: Same phenomenon of Figure 7, but in an actual experiment. The figure shows the proportion of A answers as function of the urn saturation τ for the seven questions in the van de Rijt (2019) experiments [40]. On the left: experiment with 530 participants in which both options counts start from 0 answers, and participants see the true answer counts. On the right: experiment with 3500 participants, in which option A starts with an artificial advantage of approximately 110 vs. 10 ($\psi_0 \simeq 91.5\%$, $\tau_0 \simeq 3.4\%$). Figures and caption provided by Alexandros Gelastopoulos (IAS Toulouse).

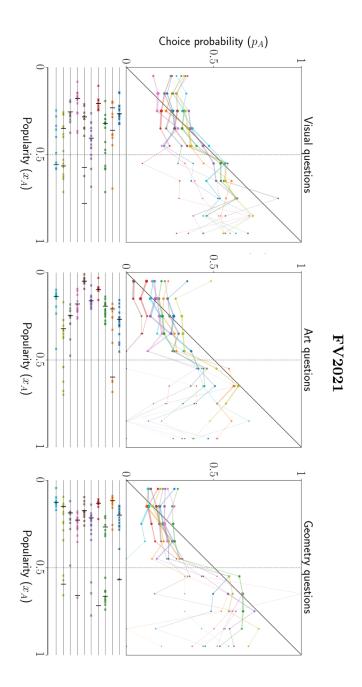


Figure 9: Examples of urn functions from actual experiments, figure from Gelastopoulos et al. 2024 [41]

2.5 Entropy density and moment–generating function

The moment-generating function is defined as

$$\zeta(\beta) := \lim_{T \to \infty} \frac{1}{T} \log \mathbb{E} \left(\exp \left(\beta T \psi_T \right) \right)$$
(37)

and is equivalent to the Helmholtz free energy. It is possible to show that the moment generating function of the HLS model satisfies the following non–linear equation [5, 4]

$$\pi \left(\partial_{\beta} \zeta \left(\beta \right) \right) = \frac{\exp\left(\zeta \left(\beta \right) \right) - 1}{\exp\left(\beta \right) - 1}$$
(38)

This equation can be studied exactly in the linear case. It is an interesting open problem to integrate this equation exactly for more general urn functions. For now, we can only rely on perturbations theory and numerical methods. To better understand its meaning we may look at the closely related "entropy density" of the convergence point x

$$\phi(x) := \lim_{T \to \infty} \frac{1}{T} \log \mathbb{P}(\psi_T = \lfloor xT \rfloor / T)$$
(39)

that is the scaling of the logarithm of the probability that the urn process ends with a fraction x of black balls. This quantity is equal to the Frenchel–Legendre transform of the moment generating function

$$\phi(x) = \inf_{\beta \in [0,\infty)} \left\{ x\beta - \zeta(\beta) \right\}$$
(40)

therefore, by applying the substitutions

$$\partial_{\beta}\zeta(\beta) \to x, \quad \zeta(\beta) \to x\partial_{x}\phi(x) - \phi(x)$$
 (41)

in the formula for the generating function we find [4, 17]

$$\pi(x) = \frac{\exp\left(x\partial_x\phi\left(x\right) - \phi\left(x\right)\right) - 1}{\exp\left(x\right) - 1} \tag{42}$$

That is a non–linear differential equation for the entropy density. The general approach to this equation is by perturbation's theory and numerical integration as before. From the analytic point of view, this problem seems even harder than computing the moment–generating function, but it could be useful in the inverse problem of computing an urn function with given entropy profile. [5, 4]

3 Large Deviations and Statistical Field Theory

In this section we will describe the full derivation of the sample–path LDP of the HLS urn from definitions, the Mogulskii theorem and the Varadhan lemma [10].

3.1 Events

For future convenience we introduce the probabilistic interpretation of an "event", that technically can be defined as any Borel subset of the embedding space, and in practice can be assumed to be any reasonable collection of urn histories

$$E \subseteq \Omega^S \tag{43}$$

For example we can consider the following:

$$E = \{ \psi_T \in [x, y] \} \tag{44}$$

This is the set of urn histories ending between *x* and *y*, with x < y, or, the event that the final points of the urn history register a fraction of black balls falling in that interval. Given any event we can compute its image on the 1–Lipschitz embedding space

$$Q(E) := \{ \varphi(\sigma) \in Q : \sigma \in E \}$$
(45)

In general, the full algebra can be embedded in the 1-Lipschitz function space

$$Q(E) \subseteq Q\left(\Omega^{S}\right) \subseteq Q, \quad \forall E \subseteq \Omega^{S}$$

$$\tag{46}$$

This will be crucial when we take the scaling limit. Finally, hereafter we denote with a star on top the scaling limit for the generic event

$$E^* := \lim_{T \to \infty} E \tag{47}$$

that for technical reasons here is assumed to be a set with non-empty internal part. As concrete example we may consider

$$E := \{ \psi_T \in [x, y] \}, \quad E^* := \{ \psi(1) \in [x, y] \}$$
(48)

Although it is possible to deal also with the more tricky situation in which $x \rightarrow y$ and the interior of the set actually becomes empty, for simplicity hereafter we consider only

events that are compatible with the contraction principle.

3.2 Scaling limit of the entropy density

Suppose we are interested in computing the entropy density of a given event

$$\phi(E^*) := \lim_{T \to \infty} \frac{1}{T} \log \mathbb{P}(\sigma \in E)$$
(49)

where E^* is a suitable scaling limit for the event *E*. Then, we will show that such limit can be found by solving the variational problem

$$\phi(E^{*}) = \inf_{\varphi \in Q(E^{*})} \{ \Phi(\varphi) - \Phi_{0}^{*}(\varphi) \}$$
(50)

where the first functional is the scaled action associated to the specific urn process, that actually contains the dependence on the urn function

$$\Phi(\varphi) := \int_0^1 d\tau \, L(\partial_\tau \varphi(\tau), \pi(\psi(\tau))) \tag{51}$$

and the second is the Mogulskii action of the corresponding i.i.d. trajectory

$$\Phi_0^*(\varphi) := \int_0^1 d\tau \, L(\partial_\tau \varphi(\tau), \partial_\tau \varphi(\tau)) \tag{52}$$

The scale invariant function in the above expressions is defined as follows:

$$L(\alpha, \beta) := \alpha \log \beta + (1 - \alpha) \log (1 - \beta)$$
(53)

A way to prove this result is to perform a change of measure, followed by a continuous embedding, then compute the candidate action by the scaling rules before and, finally, apply the Varadhan lemma and the Mogulskii theorem.

3.3 Path integral formulation

As preparation we will recast the HLS process in the language of Statistical Field Theory (LFT). In particular, we can show that the ensemble average of any function of the process history can be found applying the following softmax average

$$\mathbb{E}\left(\mathscr{O}\left(\sigma\right)\right) := \sum_{\sigma \in \Omega^{S}} \mathscr{O}\left(\sigma\right) \, \frac{\exp\left(\mathscr{A}\left(\sigma\right)\right)}{\sum_{\sigma' \in \Omega^{S}} \exp\left(\mathscr{A}\left(\sigma'\right)\right)} \tag{54}$$

that is equivalent to a free energy principle applied to the action, i.e., principle of least action (although here we will take the maximum due to different sign convention). The action function is defined from its Lagrangian

$$\mathscr{A}(\boldsymbol{\sigma}) := \sum_{n \in S} \mathscr{L}(\boldsymbol{\sigma}_n, \boldsymbol{\psi}_n)$$
(55)

from the transition matrix of the HLS process given in the Eq. (11) we can deduce that the probability of the event *E* is provided by the formula

$$\mathbb{P}(\boldsymbol{\sigma} \in E) = \sum_{\boldsymbol{\sigma} \in E} \prod_{n \in S} \pi(\boldsymbol{\psi}_n)^{\boldsymbol{\sigma}_n} \left(1 - \pi(\boldsymbol{\psi}_n)\right)^{1 - \boldsymbol{\sigma}_n}$$
(56)

Therefore, we could actually interpret the logarithms of the weights of the individual steps as the analogue Lagrangian for the process, and the logarithm of the full weight as the analogue action. For the HLS model the Lagrangian is

$$\mathscr{L}(\sigma_n, \psi_n) = \sigma_n \log \pi(\psi_n) + (1 - \sigma_n) \log (1 - \pi(\psi_n))$$
(57)

Notice however that σ_n and ψ_n are not exactly canonical conjugates: as we will show later, the scaling limit of the Lagrangian will depend explicitly on the analogue time τ due to the fact that ψ_n is the average and not the sum of the σ_n components.

3.4 Change of measure

The first step is to perform a change of measure [5, 4]

$$\mathbb{P}(\boldsymbol{\sigma} \in E) = \sum_{\boldsymbol{\sigma} \in E} \exp\left(\mathscr{A}(\boldsymbol{\sigma})\right) =$$
$$= \sum_{\boldsymbol{\sigma} \in \Omega^{S}} \exp\left(\mathscr{A}(\boldsymbol{\sigma})\right) \mathbb{I}(\boldsymbol{\sigma} \in E) = 2^{N} \mathbb{E}_{0}\left(\exp\left(\mathscr{A}(\boldsymbol{\sigma})\right) \mathbb{I}(\boldsymbol{\sigma} \in E)\right) \quad (58)$$

where the last average is defined as

$$\mathbb{E}_{0}(\mathscr{O}(\sigma)) := \frac{1}{2^{N}} \sum_{\sigma \in \Omega^{S}} \mathscr{O}(\sigma)$$
(59)

and is taken according to i.i.d. steps distributed as follows:

$$\mathbb{P}_0\left(\sigma_n=1\right) := 1/2, \quad \forall n \in S \tag{60}$$

We will see in short how to find the scaling limit of this simple stochastic process with i.i.d. steps using the fundamental Mogulskii theorem.

3.5 Scaling of the action

The candidate scaling limit is found by substituting

$$\sigma_n \to \partial_\tau \varphi(\tau), \quad \psi_n \to \psi(\tau)$$
 (61)

in the previous definition of the Lagrangian and by changing the sum into an integral

$$\frac{1}{T}\sum_{n\in S} \to \int_0^1 d\tau \tag{62}$$

The action rescaled by the expected total number of extractions, that we call "scaled" action, is expected to converge to Eq. (51). In the limit of infinite extractions

$$\mathscr{A}(\boldsymbol{\sigma})/T \to \Phi(\boldsymbol{\varphi})$$
 (63)

and the same holds for the scaled Lagrangian

$$\mathscr{L}(\sigma_n, \psi_n) / T \to L(\partial_\tau \varphi(\tau), \pi(\psi(\tau)))$$
(64)

where the scale invariant function is that of Eq. (53).

3.6 Varadhan lemma

We arrived at the central argument, the celebrated Varadhan Integral Lemma, or simply Varadhan lemma. Suppose that we are interested in the limit of Eq. (49),

$$\phi(E^*) := \lim_{T \to \infty} \frac{1}{T} \log \mathbb{P}(\sigma \in E)$$
(65)

If the scaled action actually converges to the limit given before

$$\lim_{T \to \infty} |\mathscr{A}(\psi) / T - \Phi(\varphi(\psi))| = 0$$
(66)

and such limit is continuous in total variation, i.e., for any sample–path $\varphi \in Q$ holds

$$\left|\Phi(\varphi) - \Phi(\varphi')\right| \le \delta(\varepsilon), \quad \forall \left\|\varphi - \varphi'\right\| \le \varepsilon$$
 (67)

where ε is small positive number, δ is a continuous function vanishing in zero and

$$\left\|\boldsymbol{\varphi} - \boldsymbol{\varphi}'\right\| := \sup_{\tau \in [0,1]} \left|\boldsymbol{\varphi}\left(\tau\right) - \boldsymbol{\varphi}'\left(\tau\right)\right| \tag{68}$$

then the Varadhan lemma [10] proves the following remarkable relation:

$$\phi\left(E^{*}\right) = \log 2 + \inf_{\varphi \in \mathcal{Q}(E^{*})} \left\{\Phi\left(\varphi\right) - \Phi_{0}\left(\varphi\right)\right\}$$
(69)

where the function Φ_0 correspond to the scaled action of the uncorrelated process (i.e., with only i.i.d. steps) and is found by Mogulskii Theorem [10].

3.7 Mogulskii theorem

The Mogulskii theorem [10] states that the action of any process where the increments form an i.i.d. sequence can be expressed in the form

$$\Phi_0(\boldsymbol{\varphi}) := \int_0^1 d\tau \, L_0\left(\partial_\tau \boldsymbol{\varphi}(\tau)\right) \tag{70}$$

where L_0 is the Mogulskii Lagrangian, defined as the Legendre transform

$$L_{0}(\alpha) := \inf_{\beta \in [0,\infty)} \{ \alpha \beta - \zeta_{0}(\beta) \}$$
(71)

of the moment generating function of the increment

$$\zeta_0(\beta) := \log\left(\mathbb{E}_0\left(\exp\left(\beta\sigma_1\right)\right)\right) \tag{72}$$

In the binary case the Lagrangian can be computed and is

$$L_0(\alpha) = \log 2 + \alpha \log \alpha + (1 - \alpha) \log (1 - \alpha)$$
(73)

This is the last real step to obtain the sample–path LDP. Notice the log 2 constant due to considering the moment–generating function instead of the Helmholtz free–energy in the Legendre transform of before. By simplifying with the same term appearing in Eq. (69) we finally arrive to the expression [5, 4]

$$L_0^*(\alpha) = L(\alpha, \alpha) = \alpha \log \alpha + (1 - \alpha) \log (1 - \alpha)$$
(74)

that is the scaling of the Mogulskii Lagrangian as presented in the Eq. (50). Notice, the last manipulation is just for notation convenience and has no effect on the averages.

Acknowledgments

We thank Alexandros Gelastopoulos (IAS Toulouse) and Pantelis Analytis (University of Southern Denmark) for stimulating discussions, and for bringing to my attention the reference [2]. I am especially grateful to A. G. for providing the Figure 8.

References

- A strong law for some generalized urn processes
 Hill, B. M., Lane, D., Sudderth, W., Ann. Prob. 8 (1980).
- [2] On the strong law of large numbers for dependent random variables Blum, J. R., Brennan, M., Israel J. Math. 37 (1980).
- [3] *A generalized urn problem and its applications* Arthur, W. B., Ermoliev, Y., Kaniovski, M., Kibernetika 1 (1983).
- [4] Large deviations for generalized Polya urns with arbitrary urn function, Franchini, S., Stoch. Proc. Appl., 127 (10), 3372-3411 (2017).
- [5] Large-deviation theory of increasing returns
 Franchini, S., Balzan, R., Phys. Rev. E 107 (2023).
- [6] A survey of random processes with reinforcement Pemantle, R., Probability Surveys 4 (2007).
- [7] When are Touchpoints Limits for Generalized Polya Urns?
 R. Pemantle, Proceedings of the American Mathematical Society 113, 235–243 (1991).
- [8] Martingale Functional Central Limit Theorems for a Generalized Polya Urn R. Gouet, The Annals of Probability 21, 1624–1639 (1993).
- [9] Universal function of the nonequilibrium phase transition of a nonlinear Pólya urn

K. Nakayama, S. Mori, Phys. Rev. E 104, 014109 (2021).

- [10] Large Deviations Techniques and Applications, Dembo, A., Zeitouni, O., Springer Berlin, 1-399 (1998).
- [11] Analytic UrnsP. Flajolet, J. Gabarro, H. Pekari, Ann. Probab. 33, 1200–1233 (2005).
- [12] Analytic combinatorics at OK CorralP. Flajolet and V. Puyhaubert, Technical memorandum, unpublished (2005).
- [13] Some exactly solvable models of urn process theory
 P. Flajolet, P. Dumas, V. Puyhaubert, Fourth Colloquium on Mathematics and Computer Science, DMTCS proc. AG, 59–118 (2006).
- [14] Large deviations for the Leaves in some Random Trees
 W. Bryc, D. Minda, S. Sethuraman, Advances in Applied Probability 41, 845–873 (2009).
- [15] Exactly solvable balanced tenable urns with random entries via the analytic methodology
 B. Morcrette, H. Mahmoud, Discrete Mathematics and Theoretical Computer Science, proc. AQ, 219–232 (2012).
- [16] Large deviations for Generalized Polya Urns with general urn function Franchini, S., PhD thesis, Università degli Studi Roma Tre (2015). https://arcadia.sba.uniroma3.it/handle/2307/5212
- [17] Catene Ideali con numero fissato di auto-intersezioni Franchini S., MS thesis Sapienza Università di Roma arXiv:2412.10485 (2011).
- [18] Polya Urn ModelsH .M . Mahmoud, Taylor & Francis (2008).
- [19] Asymptotic Normality in the Generalized Polya–Eggenberger Urn Model, with an Application to Computer Data Structures A. Bagchi, A. K. Pal, SIAM Journal on Algebraic and Discrete Methods 6, 394–405 (1983).
- [20] Elephants can always remember: Exact long-range memory effects in a non-Markovian random walk
 G. Schütz, S. Trimper, Phys. Rev. E 70, 045101(R) (2004).
- [21] Elephant random walks and their connection to Pólya-type urnsE. Baur, J. Bertoin, Phys. Rev. E 94, 052134 (2016).

- [22] Variations of the elephant random walkGut, A., Stadtmuller, U., Journal of Applied Probability 58 (3), 805–829 (2021).
- [23] On the center of mass of the elephant random walk Bercu, B., Laulin, L., Stochastic Process. Appl. 133, 111–128 (2021).
- [24] Asymptotic Properties of Generalized Elephant Random WalksK. Maulik, P. Roy, T. Sadhukhan, arXiv:2406.19383 (2024).
- [25] Giant leaps and long excursions: Fluctuation mechanisms in systems with long-range memory, Ergodicity and large deviations in physical systems with stochastic dynamics
 R. Jack, R. Harris, Phys. Rev. E 102, 012154 (2020).
- [26] *Elephant Random Walk with multiple extractions*, Franchini, S., arXiv:2210.12585v1 (2022).
- [27] Foundations of complexity economics Arthur, W. B., Nat. Rev. Phys. **3** (2021).
- [28] Asymptotics of generalized Pólya urns with non-linear feedback Gottfried, T., Grosskinsky, S., Electron. J. Probab. 29, 1–56 (2024).
- [29] Path dependent processes and the emergence of macro-structure Arthur, W. B., Ermoliev, Y., Kaniovsky, M., European Journal of Operational Research 30, 294–303 (1987).
- [30] Competing Technologies, Increasing Returns, and Lock-In by Historical Events Arthur, W. B., Econ. J. **99**, 116–131 (1989).
- [31] Strong laws for a class of path-dependent stochastic processes with applications Arthur, W. B., Ermoliev, Y., Kaniovsky, M., Stochastic Optimization Lecture Notes in Control and Information Sciences 81, 287–300 (1986).
- [32] Limit Theorems for Proportions of Balls in a Generalized Urn Scheme Arthur, W. B., Ermoliev, Y., Kaniovsky, M., IIASA Working Paper WP-87-111 (1987).
- [33] Non-Linear Urn Processes: Asymptotic Behavior and Applications Arthur, W. B., Ermoliev, Y., Kaniovsky, M., IIASA Working Paper WP-87-085 (1987).

- [34] Increasing Returns and Path Dependence in the Economy,W. B. Arthur, Univ. Michigan Press, Ann Arbor (1994).
- [35] Generalized urn schemes and technological dynamics,
 G. Dosi, Y. Ermoliev, Y. Kaniovsky, Journal of Mathematical Economics 23,1–19 (1994).
- [36] The statistical properties of the threshold model and the feedback leadership condition
 Espinosa, A. M., Horna, L., Journal of Applied Statistics 47 (5), 844–864 (2018).
- [37] Fixation of leadership in non-Markovian growth processes
 T. Iyer, arXiv:2408.11516 (2024).
 https://www.wias-berlin.de/preprint/3137/wias_preprints_3137.pdf
- [38] Wages and Capital returns in a generalized Pólya urn Gottfried, T., Grosskinsky, S., J. Econ. Interact. Coord. (2024).
- [39] Theory and application of a Pólya urn with non-linear feedback
 Gottfried, T., PhD thesis, University of Augsburg (2024).
 https://opus.bibliothek.uni-augsburg.de/opus4/frontdoor/deliver/index/docId/116236/file/Gottfried_Diss.pdf
- [40] *Self–correcting dynamics in social influence processes* van de Rijt, A., American J. Soc. **124** (2019).
- [41] The marginal majority effect: when social influence produces lock-in Gelastopoulos, A., Analytis, P. P., Le Mens, G., van de Rijt, A., arXiv:2408.03952 (2024).
- [42] Large deviations in models of growing clusters with symmetry-breaking transitions
 R. Jack, Phys. Rev. E 100, 012140 (2019).
- [43] Ergodicity and large deviations in physical systems with stochastic dynamics R. Jack, Eur. Phys. J. B 93, 74 (2020).
- [44] Similarity of ensembles of trajectories of reversible and irreversible growth processes
 K. Klymko, J. P. Garrahan, S. Whitelam, Phys. Rev. E 96, 042126 (2017).
- [45] Rare behavior of growth processes via umbrella sampling of trajectories
 K. Klymko, P. L. Geissler, J. P. Garrahan, S. Whitelam, Phys. Rev. E 97, 032123 (2018).

- [46] A probabilistic model for establishment of neuron polarityK. Khanin, R. Khanin. Journal of Mathematical Biology 42, 26–40 (2001).
- [47] Random Polymers and Generalized Urn ProcessesFranchini, S., Balzan, R., Physical Review E 98, 042502 (2018).
- [48] Ideal chains with fixed self-intersection rateS. Franchini, Phys. Rev. E 84, 051104 (2011).
- [49] *Random Walks and Random Environments Vol. 1*B. D. Hughes, Clarendon Press, Oxford (1995).
- [50] *Energy of the interacting self-avoiding walk at the* θ *point,* S. Franchini, R. Balzan, Phys. Rev. E **102**, 032143 (2020).
- [51] Moderate deviations for the volume of the Wiener sausage
 M. van den Berg, E. Bolthausen, F. Den Hollander, Ann. Math. 153, 355–406 (2001).
- [52] *Replica Symmetry Breaking without replicas*S. Franchini, Ann. Phys. **450**, 169220 (2023).
- [53] Lattice physics approaches for neural networksBardella, G., Franchini, S., Pani, P., Ferraina, S., iScience 27 (2024).
- [54] Neural Activity in Quarks Language: Lattice Field Theory for a Network of Real Neurons
 Bardella, G., Franchini, S., Pan, L., Balzan, R., Ramawat, S., Brunamonti, E., Pani, P., Ferraina, S., Entropy 26 (2024).
- [55] Dynamic increasing returns and innovation diffusion: bringing Polya Urn processes to the empirical data
 Dosi, G., Moneta, A., Stepanova, E., Ind. Innov. 26 (2018).