AgenticControl: AN AUTOMATED CONTROL DESIGN FRAMEWORK USING LARGE LANGUAGE MODELS

• Mohammad Narimani^{1,2} realnarimani@gmail.com Seyyed Ali Emami^{1,2} * emami@sharif.edu

¹Department of Aerospace Engineering Sharif University of Technology Tehran, Iran

²Artificial Intelligence in Design and Complex Systems (AIDACS) Group Sharif University of Technology Tehran, Iran

June 25, 2025

ABSTRACT

Traditional control system design, reliant on expert knowledge and precise models, struggles with complex, nonlinear, or uncertain dynamics. This paper introduces Agentic Control, a novel multi-agent framework that automates controller design using coordinated Large Language Model (LLM) agents. Through structured JSON communication, these agents handle tasks including controller selection. scenario design, parameter optimization, performance evaluation, and decision-making. Through an actor-critic optimization approach, the system iteratively improves performance while progressing through scenarios of increasing complexity to ensure robustness under nominal conditions, measurement noise, actuator disturbances, and parametric uncertainties. Key innovations include structured multi-agent collaboration, robust optimization mechanisms, and real-time adaptability via in-context learning. Validated across four diverse control systems, namely, DC Motor Position control, Ball and Beam, Inverted Pendulum, and Double Inverted Pendulum, the framework achieves competitive performance against classical methods. Its Full State Feedback solution closely matches Linear Quadratic Regulator (LQR) results, while the designed PID controller significantly outperforming MATLAB[®]'s PIDTuner, reducing PID tracking error by 55% through adaptive parameter exploration. A comparative study of five LLM models reveals distinct optimization profiles, with DeepSeek achieving the fastest convergence. This work demonstrates the potential of LLM-driven control design, paving the way for advanced techniques like model predictive control and reinforcement learning.

Keywords Agent-Based Systems · AI-Enabled Robotics · Control Architectures and Programming · Autonomous Agents · Learning from Experience

1 Introduction

The integration of Large Language Models (LLMs) into control systems represents a promising frontier in both industrial automation and decision-making processes. Leveraging their exceptional capabilities in natural language understanding and complex reasoning, LLMs have shown significant potential across diverse applications, including robotics [Liu et al., 2024, Jin et al., 2024], autonomous driving [Xu et al., 2024], power electronics [Cui et al., 2024], and HVAC control [Song et al., 2023]. Traditional control design methods, such as manual tuning or model-based

^{*}Corresponding author: emami@sharif.edu.

optimization, often rely heavily on expert knowledge and precise system models, which can be limiting in the face of complex, nonlinear, or uncertain dynamics [Åström and Hägglund, 1995, Franklin et al., 2010]. Recent advancements in artificial intelligence, particularly in LLMs, offer a transformative opportunity to automate and enhance this process by combining reasoning capabilities with data-driven insights [Bommasani et al., 2021, Brown et al., 2020].

To address these challenges, this paper introduces *AgenticControl*, a novel multi-agent framework that leverages multiple pre-trained LLM agents to systematically design and refine controller parameters across diverse scenarios. The framework integrates multiple specialized LLM agents with computational modules to iteratively propose, evaluate, and optimize controller configurations through simulation and performance assessment. The proposed approach offers several novelties, including:

- 1. *Structured Multi-Agent Collaboration:* Our framework introduces a structured multi-agent collaboration that extends existing systems, such as those presented in [He et al., 2024, Jin et al., 2024, Chen et al., 2024, Guo et al., 2024, Cui et al., 2024]. By integrating multiple LLM agents with computational modules, we ensure both interpretability and precision in the control system design.
- 2. *Robust Optimization Mechanisms:* We employ unique termination judgment and decision arbitration mechanisms, utilizing dedicated agents to enhance the robustness of the optimization process. This approach distinguishes our framework from single-agent systems or less structured multi-agent designs.
- 3. *Real-Time Adaptability:* The framework achieves real-time adaptability through the in-context learning capabilities of pre-trained LLMs, eliminating the need for fine-tuning.
- 4. *Scalable Workflow:* A scalable workflow is implemented using LangGraph, which facilitates efficient coordination among the agents.

2 Related Works

LLMs have shown promise in automating and optimizing control processes, from high-level planning to low-level execution and parameter tuning. Building on the success of foundation models, many decision-making methods now use LLMs [Sun et al., 2025]. As categorized by Song et al. [2023], these methods generally fall into three categories: (1) fine-tuning LLMs for specific tasks, (2) pairing LLMs with trainable components, and (3) directly utilizing pre-trained LLMs. Our approach uses pre-trained LLMs, leveraging their In-Context Learning (ICL) abilities for real-time adaptability in various control situations without needing to retrain them.

Within the category of directly utilizing pre-trained LLMs, a significant trend is the use of multi-agent frameworks where LLMs collaborate as specialized agents to address complex control problems. For instance, Chen et al. [2024] proposed an offline Reinforcement Learning (RL) framework where three LLM agents act as state descriptors, action recommenders, and feedback designers to co-design communication and control. Similarly, Cui et al. [2024] developed a six-agent multi-agent framework for objective-oriented control design in power electronics, with agents handling task management, objective design, model formulation, algorithm development, parameter tuning, and verification.

Theoretical and practical insights further advance LLM-based decision-making. He et al. [2024] explored hierarchical RL with LLM agents as planner, actor, and reporter, emphasizing exploration for regret minimization. Park et al. [2024] analyzed LLM agent performance in interactive decision-making using regret. Guo et al. [2024] introduced ControlAgent, which uses a central agent to distribute tasks to multiple task-specific agents, along with a Python computation agent for iterative parameter refinement. Additionally, Jin et al. [2024] developed RobotGPT, which employs a Decision agent, an Evaluation agent, and a Corrector agent to enhance performance.

Recent studies further highlight the versatility of LLMs in control applications. Bosio and Mueller [2024] combined LLMs with evolutionary algorithms to generate interpretable control policies, represented as Python programs. Tohma et al. [2025] introduced SmartControl, an interactive PID controller design tool where LLM agents translate natural language into numerical targets, optimized via PSO and Differential Evolution, providing comprehensive outputs for academic and simulation use. Zucchelli et al. [2025] applied fine-tuned LLMs (7-13B parameters) to control simplified space systems, including orbit transfers and powered descent, showing that these LLMs can generate precise multi-dimensional control outputs with less training data and strong generalization. Zahedifar et al. [2025] developed the LLM-Controller, which dynamically tunes the parameters of an adaptive controller to changing conditions through methods like chain-of-thought prompting.

Earlier works offer further context on LLM capabilities and limitations in control. Gashi et al. [2024] found that while GPT-4 can interpret control engineering concepts and analytically design controllers for DC motor speed control, it struggles with manual and graphical tuning processes, revealing both potential and limitations. Tarczewski et al. [2025] developed an LLM-based Tuning Assistant (TA) for PMSM drives, which, despite improving tuning quality,

demonstrated that LLMs alone do not guarantee optimality, underscoring the benefit of integrating complementary computational techniques. Wang and Qin [2024] proposed an intelligent industrial automation system integrating the MetaGPT and Langchain frameworks to optimize production lines and reduce carbon emissions.

3 Methodology

In this section, we present *AgenticControl*, a multi-agent framework that leverages multiple LLM agents to automate the controller design process through a structured optimization framework. The system consists of six specialized agents: LLMSelector, LLMScenarist, LLMActor, LLMCritic, LLMTerminator, and LLMJuror, each has a specific task in order to selecting a control law, exploring its design space, and delivering robust control solutions.

3.1 Framework Overview

Fig. 1 illustrates the overall architecture of the proposed method, showing how user inputs are processed through the LLM-based optimization workflow to produce optimized control solutions. The framework provides an end-to-end solution for automated controller design, seamlessly integrating multiple AI agents to handle control system optimization complexity.

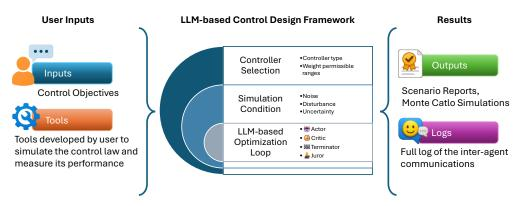


Figure 1: Overview of *AgenticControl*, a multi-agent AI model for automated control system design and optimization. The framework processes user inputs through a structured LLM-based workflow to deliver optimized control solutions across diverse scenarios and controller types.

The methodology is validated across four representative control systems (Fig. 2): DC Motor Position control for precision tracking, Ball and Beam system for nonlinear control, Inverted Pendulum for stability tasks, and Double Inverted Pendulum for complex multi-body dynamics. These systems encompass a broad spectrum from basic linear to advanced nonlinear and unstable configurations.

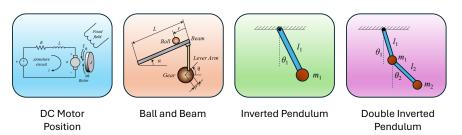


Figure 2: Case study systems for validation: DC Motor Position control, Ball and Beam, Inverted Pendulum, and Double Inverted Pendulum representing diverse control challenges.

3.2 Agent Descriptions

3.2.1 LLMSelector

Chooses control laws sequentially, starting with simpler ones, and sets their parameter search ranges.

3.2.2 LLMScenarist

Designs control scenarios of increasing complexity, defining initial conditions, measurement noise, actuator disturbances, and parameter uncertainties.

3.2.3 LLMActor

Suggests controller parameters using optimization heuristics and past performance data within specified ranges.

3.2.4 LLMCritic

Assesses controller performance, comparing simulation metrics to targets and providing feedback for refinement.

3.2.5 LLMTerminator

Decides when to end the optimization loop, evaluating if targets are met or redesign is needed.

3.2.6 LLMJuror

Evaluates ambiguous termination cases, deciding on range adjustments, controller changes, or further exploration.

3.3 Multi-Agent Architecture

The architecture uses six LLM agents communicating via JSON outputs, as shown in Fig. 3. The inner optimization loop, depicted in Fig. 4, adopts an RL-inspired, actor-critic approach, starting with a control type, parameter ranges, and scenario, ending with termination decisions. LLMSelector picks the controller and initial ranges, adjustable by LLMJuror; LLMScenarist sets scenario conditions (noise, disturbances, uncertainties); LLMActor proposes parameters; LLMCritic evaluates performance; LLMTerminator decides continuation; and LLMJuror resolves termination disputes. JSON communication ensures efficient workflow coordination.

Start	Suggest Controller	Design Scenario		Propose Parameters	Evaluate Performa	nce Judge Termin	nation	
	Controller Selector	Scenarist		Actor	Critic	Terminator	Juror	
	You are an expert control systems engineer recommending a controller Options: P, PI, PD, PID, FSF KEY SELECTION PRINCIPLES: - Start with simplest controller - Add complexity when needed	You are a control systems engineer designing test scenarios TEST SCENARIO DESIGN TASK: - Select ats scenario to evaluate robustness - Levels: Nominal, Noise), I (Uncertainty + Disturbance)	1	You are the ACTOR in an actor-critic loop, optimizing a (controller_type) controller Analyze previous attempts: - Kp: Faster response, more overshoot - Ki: Eliminates steady-state error - Ki: Add sdamping	You are the CRITIC in an actor-critic loop, optimizing a (controller_type) controller Analyze the metrics resulted from the actor's parameter selection and decide whether to EXPLOE in the permissible range or to EXPLOIT.	You are the TERMINATOR of an optimization loop that consists of an actor agent that proposes parameters, and a critic that guides the actor Analyze the optimization trend and decide to CONTINUE or TERMINATE the loop.	You are the JUROR of a loop that optimizes the control parameters of a system, and you are called when the terminator decides to redesign the controller type. Analyze the trend and judge SATISFACTORY_EXPLORATION or REDESION_APPROVED.	End

Figure 3: Pipeline of the overall framework.

3.4 Control Design Workflow

3.4.1 System Initialization

The process begins when the plant dynamics (e.g., DC motor, ball and beam, pendulum) is introduced by the user (Fig. 1), along with a simulation tool for time-response analysis of the designed control law. For clarity and reproducibility, we focus on a simplified case where the LLMSelector and LLMScenarist are replaced by manual specifications. To this end, we define a predefined list of controllers (P, PI, PD, PID, FSF) and scenarios (nominal, disturbance, uncertainty). Additionally, parameters such as target metrics and maximum iterations are specified manually to facilitate experimental presentation and result reproducibility. These parameters can be determined by dedicated LLMs with default values when needed, but manual specification better serves our validation objectives.

3.4.2 Iterative Parameter Optimization

The core optimization loop consists of five coordinated steps:

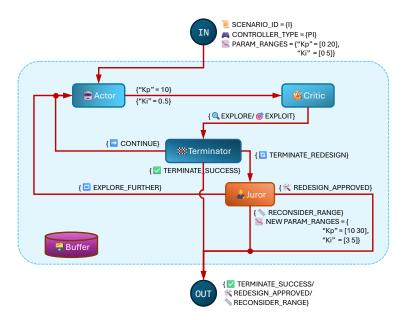


Figure 4: Graph of the inner Actor-critic loop.

Parameter Proposal The LLMActor generates parameter sets using system description, controller type, parameter ranges, and historical data from a shared buffer. The agent employs control theory principles and past feedback to optimize stability, minimize error, and improve transient response. Fig. 5 shows the prompt structure integrating system information and historical data for informed parameter recommendations.

Simulation and Performance Evaluation Proposed parameters undergo simulation testing, computing multiple metrics:

- Mean Squared Error: $MSE = \frac{1}{N} \sum_{i=1}^{N} e_i^2$
- Settling Time: Time for response to reach and stay within 2% of final value
- Overshoot: Maximum deviation beyond steady-state value
- Rise Time: Time to reach 90% of steady-state value
- Zero Crossings: Number of sign changes in error signal
- Control Effort: $\int_0^T |u(t)| dt$
- Stability: Boolean indicator of the closed-loop system stability

The LLMCritic then evaluates results, comparing achieved metrics against targets and providing actionable feedback for parameter refinement.

Buffer Update and Termination Decision The shared buffer updates with latest results, enabling cumulative learning. The LLMTerminator assesses whether performance targets are met or improvements are not sufficient. Subsequently, the LLMJuror provides secondary evaluation for robust decision-making on continuation, parameter range adjustment, or controller switching. It is worth mentioning that the LLMJuror is provided with a statistical analysis of the parameters chosen by LLMActor. Accordingly, the LLMJuror may decide to recommend the LLMActor to explore further in the current range or modify the search region of the parameters.

3.4.3 Scenario Progression

Upon loop completion, successful performance advances to more complex scenarios, while failure triggers controller switching. This ensures only controllers meeting stringent criteria across all scenarios are retained.

LLMScenarist generates custom scenarios for specific testing needs, while LLMSelector dynamically chooses controllers based on scenario demands and historical performance. These optional agents enhance framework flexibility for specialized applications.




Figure 5: LLMActor prompt structure integrating system descriptions, controller specifications, parameter constraints, and historical performance data for contextually appropriate parameter proposals.

To sum up, AgenticControl leverages structured, agent-driven controller design to systematically select appropriate controller type and refine controller parameters through iterative feedback and scenario-based testing. By integrating LLM capabilities with control theory principles, the framework balances exploration and precision, delivering robust solutions across diverse control challenges. In the following section, we evaluate our framework using various case studies to highlight the capabilities of its specialized agents.

4 **Results**

This section presents experimental validation of AgenticControl across four case studies with increasing complexity. The evaluation demonstrates progressive controller design, multi-scenario robustification, and comparative LLM model performance.

4.1 Experimental Setup

Four representative dynamic systems validate the framework's capabilities. Table 1 summarizes their key characteristics, spanning from linear stable systems to highly nonlinear unstable configurations.

4.2 Progressive Controller Design

4.2.1 DC Motor Position Control

We start by optimizing a P-controller for the DC Motor Position Control system, iteratively refining the proportional gain. Over 27 iterations, the framework identifies $K_p = 12.75$ as the best parameter, achieving an MSE of 0.9103, settling time of 3.76 s, and overshoot of 10.98%. The LLMTerminator decides to terminate the optimization, noting

Parameter	DC Motor	Ball & Beam	Inverted Pendulum	Double Pendulum
System Order Linearity Stability	2nd Linear Stable	3rd Nonlinear Non-minimum Phase	2nd Nonlinear Unstable	4th Nonlinear Unstable
Primary Dynamics	$\begin{split} K_m &= 0.01 \mathrm{N} \mathrm{m} \mathrm{A}^{-1} \\ R &= 1 \Omega \\ L &= 0.5 \mathrm{H} \\ J &= 0.01 \mathrm{kg} \mathrm{m}^2 \\ b &= 0.1 \mathrm{N} \mathrm{m} \mathrm{s} \\ V_{\mathrm{max}} &= 24 \mathrm{V} \end{split}$	$\begin{array}{c} g = 9.81{\rm ms^{-2}} \\ r = 0.015{\rm m} \\ m = 0.11{\rm kg} \\ J = 1 \times 10^{-5}{\rm kgm^2} \\ b = 0.1{\rm Nsm^{-1}} \\ \theta_{\rm max} = 5{\rm rads^{-2}} \end{array}$	$\begin{array}{c} m = 0.1 \mathrm{kg} \\ l = 0.5 \mathrm{m} \\ g = 9.81 \mathrm{m s^{-2}} \\ b = 0.1 \mathrm{N s m^{-1}} \\ \tau_{\mathrm{max}} = 1 \mathrm{N m} \end{array}$	$m_1 = 0.1 \text{ kg}$ $m_2 = 0.05 \text{ kg}$ $l_1 = 0.5 \text{ m}$ $l_2 = 0.3 \text{ m}$ $g = 9.81 \text{ m s}^{-2}$

Table 1: System Parameters and Characteristics for Control Systems

parameter convergence and acceptable oscillation levels, despite not fully meeting all target metrics. Fig. 6 illustrates the progression of controller performance, guided by systematic parameter adjustments and termination decisions.

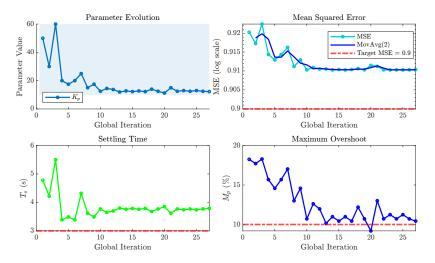


Figure 6: Progressive optimization of the P-controller for DC motor position control, showcasing iterative parameter refinement leading to stable performance with $K_p = 12.75$.

4.2.2 Ball and Beam System Control

Next, we optimize an FSF controller for the nonlinear Ball and Beam system across three scenarios: nominal conditions, noise with disturbances, and parametric uncertainties. Iterative optimization yields stable performance, with best parameters achieving MSE ≤ 0.0661 , settling time $T_s \leq 4.18$ s, and overshoot $\leq 12.20\%$ in all scenarios, meeting or approaching targets (MSE < 0.2, $T_s < 6.0$ s, overshoot < 5.0%). Scenario 1, with 14 iterations, achieves the target metrics; Scenario 2 requires only 5 iterations; Scenario 3, using a total of 47 iterations and two range reconsiderations, obtains MSE = 0.0501.

Finally, Monte Carlo analysis (100 runs) shows our approach outperforms Linear Quadratic Regulator (LQR) (Q = diag(100, 100, 10, 10), R = 1) in MSE, though with higher overshoot. Fig. 7 illustrates FSF performance across scenarios, and Table 2 compares FSF and LQR metrics.

4.3 Multi-Scenario Robustification

The inverted pendulum case study highlights our framework's ability to design an optimized controller across three scenarios: nominal, measurement noise, and combined uncertainty and disturbance. To evaluate the effectiveness of LLMJuror's range reconsideration, we intentionally limited the maximum iterations to 4 per optimization cycle. Fig. 8 illustrates the design process, emphasizing the adaptive parameter range reconsideration and the transition from PID to FSF after PID reached 10 range reconsiderations in Scenario 1.

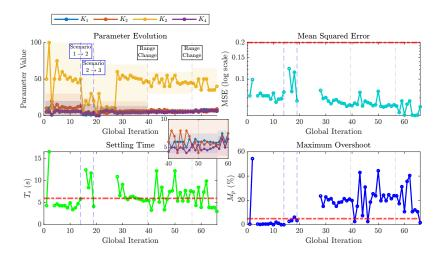


Figure 7: Evolution plots for multi-scenario FSF control design for the Ball and Beam system using AgenticControl.

Scenario	Controller	K_1	K_2	K_3	K_4	MSE	T_s (s)	M_p (%)
Nominal	AgenticControl	5.75	9.5	47.5	5.75	0.0498	3.83	11.87
Nommai	LQR	10.0	15.1	44.2	9.9	0.0552	3.61	0.00
Noise + Disturbance	AgenticControl	2.5	4.5	20.0	3.5	0.0500	4.24	13.89
Noise + Distuibance	LQR	_		_		0.0552	4.06	3.45
Uncertain Parameters	AgenticControl	7.8	7.5	35.0	6.8	0.0508	3.89	12.78
Uncertain rarameters	LQR		—		—	0.0558	3.53	0.03

Table 2: FSF and LQR Control Results for Ball and Beam Across Scenarios

The LLMJuror's RECONSIDER_RANGE capability adaptively refined parameter ranges, reducing PID's MSE in Scenario 1 from 0.4817 to 0.2694 over 44 iterations with 10 range adjustments (e.g., Kp from [2.0, 5.0] to [7.0, 9.0], Ki to [1.0, 2.5]), though targets (MSE \leq 0.25, $T_s \leq$ 2.0 s, overshoot \leq 10%) were not fully met. This prompted a switch to FSF, which achieved near-target performance in Scenario 1 (MSE 0.2531, settling time 0.60 s, overshoot 4.30%) with only two range reconsiderations. FSF maintained stability in Scenarios 2 and 3, meeting settling time and overshoot targets, though MSE (0.3268 and 0.4254) exceeded the target due to increased complexity.

Table 3 presents Monte Carlo results for PID and FSF from *AgenticControl*, compared with LQR (Q = diag(10, 0), $R = 0.1, K_1 = 10.50, K_2 = 0.63$) and MATLAB[®]/Simulink's PIDTuner application ($K_p = 1.18, K_i = 1.94, K_d = 0.18$). Our results with FSF tuning outperforms PID across all scenarios, closely matching LQR in Scenario 1 (MSE 0.2531 vs. 0.2529) and surpassing PIDTuner in all scenarios. The framework's adaptive range adjustments and controller switching demonstrate its robustness for complex control tasks.

Scenario	Controller	Parameters	MSE	T_s (s)	M_p (%)
	AgenticControl (PID)	$K_p = 8.50, K_i = 1.60, K_d = 0.15$	0.2694	2.27	23.63
Nominal	AgenticControl (FSF)	$K_1 = 4.40, K_2 = 0.28$	0.2531	0.60	4.30
Nommai	LQR	$K_1 = 10.50, K_2 = 0.63$	0.2529	0.59	1.44
	PIDTuner	$K_p = 1.18, K_i = 1.94, K_d = 0.18$	0.4566	2.73	64.27
	AgenticControl	$K_1 = 7.30, K_2 = 0.44$	0.3268	0.62	2.51
Noise	LQR	_	0.3268	0.62	1.32
	PIDTuner	—	0.5897	2.77	65.29
	AgenticControl	$K_1 = 10.00, K_2 = 0.80$	0.4254	0.68	2.65
Uncertainty & Disturbance	LQR	_	0.4054	0.70	4.52
	PIDTuner		1.5707	4.85	79.52

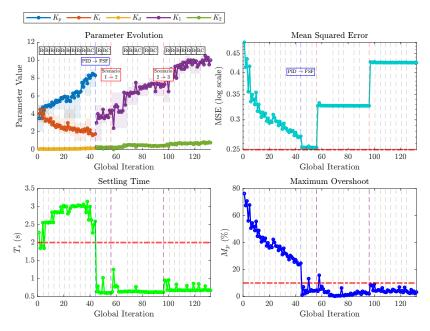


Figure 8: Inverted pendulum optimization progression, showing scenario transitions and LLMJuror interventions for parameter range reconsideration and controller type switching.

Finally, it's important to note that in this particular case study, the FSF control law functions similarly to a PD controller, but it estimates the pendulum's angular velocity $\dot{\theta}$ via a filter rather than direct measurement. The FSF is expected to perform better because the filter in a PD controller introduces lag, which can degrade its performance.

4.4 LLM Model Evaluation

In our concluding case study, we assess the effectiveness of various LLM models applied to the double inverted pendulum using FSF control. Fig. 9 illustrates the optimization paths for five models, namely, DeepSeek-V3, DeepSeek-R1-70B, LLaMA-4-17B, GPT-40 mini, and Gemma2-27B, revealing unique convergence and parameter evolution patterns. The plotted curves represent mean values derived from 10 independent runs per model, while the shaded regions denote the standard deviation of the weights, reflecting the exploratory nature of the parameter search. DeepSeek models converge around 50 iterations, LLaMA-4-17B and GPT-40 mini near 120, while Gemma2-27B fails to meet performance targets.

The figure's lower panel assesses MSE, settling time (T_s) , and overshoot (M_p) , with shaded areas omitted for clearer metric visualization. All models struggle to achieve the 20% overshoot target, but MSE and T_s goals are more attainable. DeepSeek-V3 converges fastest, achieving 33% overshoot by iteration 34, followed by DeepSeek-R1-70B at 42 iterations. LLaMA-4-17B and GPT-40 mini require longer searches, with LLaMA-4-17B reaching 25% overshoot (12% lower than GPT-40 mini's 37%) and lower metric variance. GPT-40 mini, selected for its lower cost and acceptable performance, exhibits the highest variance. Gemma2-27B exhibits oscillatory metrics, failing to meet objectives.

Table 4 presents the best metrics from each model's 10 runs, benchmarked against the LQR solution (computed using Q = diag(1, 1, 10, 10), R = 10). These metrics are chosen based on the minimum weighted sum of MSE, percent overshoot, and settling time. DeepSeek-V3 achieves the lowest MSE, followed closely by GPT-40 mini. DeepSeek-R1-70B exhibits the smallest overshoot, while LLaMA-4-17B has the shortest settling time but a relatively higher MSE. Gemma2-27B performs poorly, with the highest MSE, likely due to a very low K_1 gain. Notably, all LLM models demonstrate superior settling time and control effort compared to the LQR solution, with comparable or even reduced MSE and overshoot.

These findings highlight distinct LLM performance trade-offs for controller design. DeepSeek-V3 surpasses DeepSeek-R1-70B, with R1's reasoning reducing parameter search variance but not performance bias; both converge quickly. LLaMA-4-17B delivers consistent, low-variance outcomes despite moderate bias, suiting applications prioritizing reliability. GPT-40 mini, exhibiting high variance and moderate bias, proves less dependable, requiring higher iterations. Gemma2-27B underperforms, with unstable metrics and failure to meet targets, highlighting its inadequacy for complex control tasks.

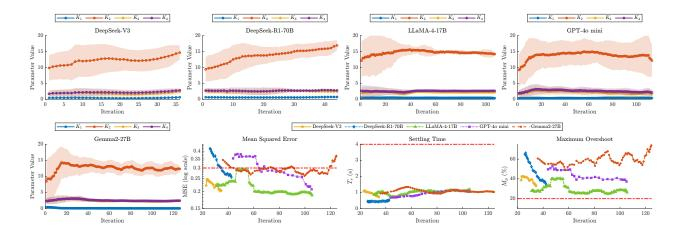


Figure 9: Comparative performance of five LLM models optimizing FSF control for double inverted pendulum, showcasing unique convergence patterns and parameter trends.

Table 4: Double Inverted Pendulum FSF Control: Best Metrics Achieved b	v LLM Models vs. LOR Solution Comparison

Method	K_1	K_2	K_3	K_4	MSE	M_p (%)	T_s (s)	Effort
DeepSeek-V3	0.370	12.0	0.95	1.70	0.1328	19.16	1.14	1572.4
DeepSeek-R1-70B	0.500	15.0	1.00	2.00	0.1645	13.32	1.12	1572.1
LLaMA-4-17B	0.790	16.0	2.05	2.65	0.1823	18.82	0.78	1572.7
GPT-40 mini	0.400	12.5	0.75	1.50	0.1395	16.53	1.10	1572.1
Gemma2-27B	0.005	14.8	2.00	2.50	0.1972	18.66	1.80	1572.1
LQR Solution	0.065	11.0	1.37	2.12	0.1500	31.83	1.71	1573.1

5 Conclusion

This paper presented *AgenticControl*, a multi-agent LLM framework for automated controller design, validated across four control systems of increasing complexity. The six-agent architecture successfully automated parameter optimization through structured collaboration, with the LLMJuror's adaptive range reconsideration proving particularly effective in improving PID performance from MSE 0.4817 to 0.2694 in the inverted pendulum case. Multi-scenario robustification ensured robust performance under nominal conditions, noise, disturbances, and uncertainties, with results matching or exceeding classical methods. LLM model comparison revealed distinct optimization characteristics, with DeepSeek models showing consistent performance.

AgenticControl effectively integrates LLM strengths with control engineering needs, delivering a scalable platform that lowers expertise thresholds while preserving accuracy and robustness. The framework's successful validation across linear/nonlinear and stable/unstable systems confirms its versatility and practical applicability. Future research will explore advanced control paradigms (e.g., reinforcement learning, model predictive control, adaptive control) and assess scalability in industrial contexts. This work lays critical groundwork for AI-enhanced control systems, marking a meaningful advancement toward autonomous design solutions for both academic and industrial settings.

Conflict of interest

The authors declare no conflict of interest.

Supplementary Materials

Additional materials are provided as Supplementary Materials, including full conversation logs of the agentic workflow, and the governing differential equations of the case studies.

References

- Haokun Liu, Yaonan Zhu, Kenji Kato, Atsushi Tsukahara, Izumi Kondo, Tadayoshi Aoyama, and Yasuhisa Hasegawa. Enhancing the llm-based robot manipulation through human-robot collaboration. *IEEE Robotics and Automation Letters*, 2024.
- Yixiang Jin, Dingzhe Li, Jun Shi, Peng Hao, Fuchun Sun, Jianwei Zhang, Bin Fang, et al. Robotgpt: Robot manipulation learning from chatgpt. *IEEE Robotics and Automation Letters*, 9(3):2543–2550, 2024.
- Zhenhua Xu, Yujia Zhang, Enze Xie, Zhen Zhao, Yong Guo, Kwan-Yee K Wong, Zhenguo Li, and Hengshuang Zhao. Drivegpt4: Interpretable end-to-end autonomous driving via large language model. *IEEE Robotics and Automation Letters*, 2024.
- Chenggang Cui, Jiaming Liu, Junkang Feng, Peifeng Hui, Amer MYM Ghias, and Chuanlin Zhang. Large language models based multi-agent framework for objective oriented control design in power electronics. *arXiv preprint arXiv:2406.12628*, 2024.
- Lei Song, Chuheng Zhang, Li Zhao, and Jiang Bian. Pre-trained large language models for industrial control. *arXiv* preprint arXiv:2308.03028, 2023.
- Karl Johan Åström and Tore Hägglund. *PID Controllers: Theory, Design, and Tuning*. ISA The Instrumentation, Systems and Automation Society, 1995. ISBN 1-55617-516-7.
- Gene F Franklin, J David Powell, Abbas Emami-Naeini, et al. *Feedback control of dynamic systems*, volume 10. Pearson Upper Saddle River, NJ, 2010.
- Rishi Bommasani, Drew A Hudson, Ehsan Adeli, Russ Altman, Simran Arora, Sydney von Arx, Michael S Bernstein, Jeannette Bohg, Antoine Bosselut, Emma Brunskill, et al. On the opportunities and risks of foundation models. *arXiv* preprint arXiv:2108.07258, 2021.
- Tom Brown, Benjamin Mann, Nick Ryder, Melanie Subbiah, Jared D Kaplan, Prafulla Dhariwal, Arvind Neelakantan, Pranav Shyam, Girish Sastry, Amanda Askell, et al. Language models are few-shot learners. *Advances in neural information processing systems*, 33:1877–1901, 2020.
- Jianliang He, Siyu Chen, Fengzhuo Zhang, and Zhuoran Yang. From words to actions: Unveiling the theoretical underpinnings of llm-driven autonomous systems. *arXiv preprint arXiv:2405.19883*, 2024.
- Xianfu Chen, Celimuge Wu, Yi Shen, Yusheng Ji, Tsutomu Yoshinaga, Qiang Ni, Charilaos C Zarakovitis, and Honggang Zhang. Communication and control co-design in 6g: Sequential decision-making with llms. *IEEE Network*, 2024.
- Xingang Guo, Darioush Keivan, Usman Syed, Lianhui Qin, Huan Zhang, Geir Dullerud, Peter Seiler, and Bin Hu. Controlagent: Automating control system design via novel integration of llm agents and domain expertise. *arXiv* preprint arXiv:2410.19811, 2024.
- Chuanneng Sun, Songjun Huang, and Dario Pompili. Llm-based multi-agent decision-making: Challenges and future directions. *IEEE Robotics and Automation Letters*, 2025.
- Chanwoo Park, Xiangyu Liu, Asuman Ozdaglar, and Kaiqing Zhang. Do llm agents have regret? a case study in online learning and games. *arXiv preprint arXiv:2403.16843*, 2024.
- Carlo Bosio and Mark W Mueller. Synthesizing interpretable control policies through large language model guided search. *arXiv preprint arXiv:2410.05406*, 2024.
- Kadir Tohma, Halil İbrahim Okur, Handan Gürsoy-Demir, Merve Nilay Aydın, and Celaleddin Yeroğlu. Smartcontrol: Interactive pid controller design powered by llm agents and control system expertise. *SoftwareX*, 31:102194, 2025.
- Enrico M Zucchelli, Di Wu, Julia Briden, Christian Hofmann, Victor Rodriguez-Fernandez, and Richard Linares. Fine-tuned language models as space systems controllers. *arXiv preprint arXiv:2501.16588*, 2025.
- Rasoul Zahedifar, Mahdieh Soleymani Baghshah, and Alireza Taheri. Llm-controller: Dynamic robot control adaptation using large language models. *Robotics and Autonomous Systems*, 186:104913, 2025.
- Klison Gashi, Marco Chacin, and Gilbert Tang. Electromechanical design and control using a large language model. In 2024 12th International Conference on Control, Mechatronics and Automation (ICCMA), pages 354–360. IEEE, 2024.
- Tomasz Tarczewski, Djordje Stojic, and Andrzej Dzielinski. Large language model-based tuning assistant for variable speed pmsm drive with cascade control structure. *Electronics*, 14(2):232, 2025.
- Zihao Wang and Huijian Qin. Intelligent industrial production process automatic regulation system based on llm agents. In 2024 5th International Conference on Artificial Intelligence and Electromechanical Automation (AIEA), pages 133–137. IEEE, 2024.

Supplementary Materials

A: Algorithm Description

The following algorithm outlines the control optimization process implemented in the LangGraph framework. It iteratively selects controllers, designs scenarios, and optimizes parameters using an actor-critic approach, with termination and redesign decisions guided by specialized components.

Algorithm 1 Multi-Agent Controller Design

Augustalini i Marti Agent Controller Design
1: Initialize system S
2: Initialize controllers $C = \{P, PI, PD, PID, FSF\}$
3: for each controller in C do
4: Select controller type and parameter ranges using LLMSelector
5: for scenario_level = 1 to N_s do
6: Select scenario using LLMScenarist
7: success \leftarrow False
8: for iteration = 1 to N_i do
9: Select parameters θ using LLMActor
10: Simulate S with θ and scenario, get metrics
11: Evaluate metrics using LLMCritic
12: if LLMTerminator decides success then
13: $success \leftarrow True$
14: break
15: end if
16: end for
17: if not success then
18: Use LLMJuror to decide next action
19: if LLMJuror decides to reconsider ranges then
20: Update parameter ranges
21: Continue with current controller and scenario
22: else
23: break \triangleright Move to next controller
24: end if
25: end if
26: end for
27: end for

B: Governing Equations of Case Studies

This appendix presents the governing differential equations for the case studies used to validate the AgenticControl framework: DC Motor Position Control, Ball and Beam, Inverted Pendulum, and Double Inverted Pendulum. Parameter values are provided in the original manuscript. These equations describe the system dynamics used for controller optimization.

DC Motor Position Control The DC motor position control system models the dynamics of current *i*, angular velocity ω , and position θ . The governing equations are:

$$\dot{i} = \frac{V - Ri - K\omega}{L},\tag{1}$$

$$\dot{\omega} = \frac{Ki - b\omega}{J},\tag{2}$$

$$\dot{\theta} = \omega,$$
 (3)

where V is the input voltage, and J, b, K, R, and L are system parameters.

Ball and Beam The ball and beam system describes the position r and velocity \dot{r} of a ball on a beam with angle α and angular velocity $\dot{\alpha}$. The dynamics are:

$$\ddot{r} = \frac{R^2 m (r \dot{\alpha}^2 - g \sin \alpha)}{m R^2 + J},\tag{4}$$

$$\ddot{\alpha} = \frac{-2\dot{\alpha}\dot{r}mr + \theta - gmr\cos\alpha}{mr^2},\tag{5}$$

where θ is the control input (beam angle), and g, m, R, and J are system parameters.

Inverted Pendulum The inverted pendulum models the angle θ and angular velocity $\dot{\theta}$ of a pendulum on a cart. The dynamics are:

$$\ddot{\theta} = \frac{\tau - L_1 g m_1 \sin \theta - b \dot{\theta}}{L_1^2 m_1},\tag{6}$$

where τ is the input torque, m_1 is the pendulum mass, L_1 is the rod length, b is the damping coefficient, and g is the gravitational acceleration.

Double Inverted Pendulum The double inverted pendulum describes angles θ_1 , θ_2 and angular velocities $\dot{\theta}_1$, $\dot{\theta}_2$ of two pendulums. Using the Lagrangian approach, the governing equations are derived as

$$\ddot{\theta}_{1} = \frac{1}{L_{1}^{2}C} \begin{bmatrix} +L_{1}gm_{2}\sin(\theta_{1}-2\theta_{2}) \\ +L_{1}^{2}\dot{\theta}_{1}^{2}m_{2}\sin(2\theta_{1}-2\theta_{2}) \\ +2L_{1}L_{2}\dot{\theta}_{2}^{2}m_{2}\sin(2\theta_{1}-\theta_{2}) \\ 2L_{1}^{2}\dot{\theta}_{1}^{2}(m_{1}+m_{2})\sin(\theta_{1}-\theta_{2}) \\ 2L_{1}^{2}\dot{\theta}_{1}^{2}(m_{1}+m_{2})\sin(\theta_{1}-\theta_{2}) \\ \vdots \\ \ddot{\theta}_{2} = \frac{1}{L_{1}L_{2}C} \begin{bmatrix} -2u\cos(\theta_{1}-\theta_{2}) \\ -L_{1}g(m_{1}+m_{2})\sin\theta_{2} \\ +L_{1}g(m_{1}+m_{2})\sin(2\theta_{1}-\theta_{2}) \end{bmatrix},$$
(8)
$$+L_{1}L_{2}\dot{\theta}_{2}^{2}m_{2}\sin(2\theta_{1}-2\theta_{2}).$$

where $C = 2m_1 + m_2 - m_2 \cos(2\theta_1 - 2\theta_2)$.

C: Conversation Logs of Agentic Workflow

This appendix presents the conversation logs of the agentic workflow for the *AgenticControl* framework, detailing interactions among the LLM agents, each with distinct roles in the optimization process:

- 💼 LLMActor Proposes controller parameter configurations
- Q LLMCritic Evaluates proposed configurations and provides feedback
- **LLMTerminator** Decides whether to continue or terminate the optimization process
- LLMJuror Makes final decisions on parameter selection
- ELLMScenarist Generates simulation scenarios (optional)
- **T**LLMSelector Selects controller type (optional)
- 🗱 System System messages and simulation results

The logs are formatted to show each agent's prompt and response, with performance metrics provided where applicable. For LLM responses, we present their parsed JSON for clarity.

Case I: DC Motor

Here we present the interactions among the LLM agents during the optimization of a Proportional controller for a DC motor position control system.

System
=== 🎝 SELECTING CONTROLLER ===
T LLMSelector Prompt
System: You are the SELECTOR in a control system optimization framework. Your task is to select the appropriate controller type and initial parameters for the DC motor position control system based on system requirements and optimization goals.
SYSTEM: DC Motor Position Control DESCRIPTION: A DC motor position control system with current, angular velocity, and position states. The goal is to control the motor's angular position by applying voltage. The system includes electrical and mechanical dynamics with active control.
SYSTEM DETAILS: - Number of states: 3 - State variables: current, omega, theta - Control inputs: voltage
OPTIMIZATION GOALS: - Target MSE: 0.9 - Target Settling Time: 3.0s - Target Overshoot: 10% - Maximum Iterations: 30
AVAILABLE CONTROLLER TYPES: - P: Proportional controller (Kp: [10.0, 60.0]) - PI: Proportional-Integral controller (Kp: [10.0, 60.0], Ki: [0.01, 15.0]) - PD: Proportional-Derivative controller (Kp: [10.0, 60.0], Kd: [0.01, 15.0]) - PID: Proportional-Integral-Derivative controller (Kp: [10.0, 60.0], Ki: [0.01, 20.0], Kd: [0.01, 30.0]) - FSF: Full-State Feedback controller (K1: [0.01, 10.0], K2: [0.01, 100.0], K3: [0.01, 200.0])
YOUR TASK: Select a controller type and initial parameters, considering the system's simplicity and the need for rapid convergence within 30 iterations. Provide reasoning for your choice.

```
Required JSON format:
{
    "controller_type": "P|PI|PD|PID|FSF",
    "parameters": {
        "param_name": value,
        ...
    },
    "reasoning": "Explanation of controller selection and initial parameter
        choices"
}
```

LLMSelector Response

```
{
    "controller_type": "P",
    "parameters": {
        "Kp": 35.0
    },
    "reasoning": "Selected a P controller for its simplicity and suitability
        for initial exploration in a DC motor system. The initial Kp value is
        set to the midpoint of the range (35.0) to balance responsiveness and
        stability, allowing the optimization loop to explore a wide parameter
```

```
}
```

😂 System

```
Selected Controller: P | Params: {'Kp': 35.0, 'reasoning': 'same as above'}
=== IEI DESIGNING SCENARIO ===
```

🗄 LLMScenarist Prompt

System: You are the SCENARIST in a control system optimization framework. Your task is to design a test scenario for the DC motor position control system to evaluate the selected controller's performance under specific conditions.

```
SYSTEM: DC Motor Position Control
```

space efficiently.

DESCRIPTION: A DC motor position control system with current, angular velocity, and position states. The goal is to control the motor's angular position by applying voltage. The system includes electrical and mechanical dynamics with active control.

```
SELECTED CONTROLLER:
- Type: P
```

```
- Parameters: {Kp: 35.0}
```

YOUR TASK:

Design a scenario with initial conditions, randomness level, parameter uncertainty, and disturbance level. Ensure the scenario tests the controller's ability to handle nominal conditions for initial evaluation.

```
Required JSON format:
```

```
{
    "id": "Scenario identifier",
    "randomness_level": float,
```

```
"param_uncertainty": float,
"initial_condition_range": [float, float],
"disturbance_level": float,
"reasoning": "Explanation of scenario design choices"
}
```

🖽 LLMScenarist Response

```
{
    "id": "I",
    "randomness_level": 0.0,
    "param_uncertainty": 0.0,
    "initial_condition_range": [3.14, 3.14],
    "disturbance_level": 0.0,
    "reasoning": "Designed a nominal scenario with fixed initial conditions (
        theta = pi) and no randomness or disturbances to provide a baseline for
        evaluating the P controller's performance. This allows clear assessment
        of the controller's response to a consistent starting position."
}
```

Scenario 1 - DC Motor System

🗘 System

```
Scenario I: IC Range [\pi, \pi ]
```

Iteration 1

LLMActor Prompt

System: You are the ACTOR in a control system optimization framework. Your task is to
optimize a P controller for the following system:
SYSTEM: DC Motor Position Control
DESCRIPTION: A DC motor position control system with current, angular velocity, and position
states. The goal is to control the motor's angular position by applying voltage. The system
includes electrical and mechanical dynamics with active control.
SYSTEM DETAILS:
- Number of states: 3
- State variables: current, omega, theta
- Control inputs: voltage
You are currently at iteration 1 of 30.
There are other agents that collaborate with you and provide feedback for you.
1- The CRITIC guides you whether to EXPLORE diverse parameter regions or EXPLOIT the current or
best-performing parameters.
- For EXPLORE, you need to test a wide range of values within the permissible ranges. In

particular, you need to select your parameters near the boundaries in the early iterations, and converge towards possible best-performing point to identify the optimal configuration. The amount of EXPLORATION needs to decrease as we move towards the iterations. - For EXPLOIT, you need to apply small, precise adjustments to the current or best parameters to enhance stability, reduce error, or improve settling time. - Based on the current iteration and maximum iterations, move towards EXPLOIT rather than EXPLORE. 2- The JUROR analyses your search performance and provides insight about your exploration performance. User: CURRENT OPTIMIZATION TASK: P CONTROLLER DETAILS: - Output feedback controller using current - Kp: Proportional gain (response speed vs overshoot) PARAMETER CONSTRAINTS: - Kp: [10.0000, 60.0000] ALL PARAMETERS MUST BE WITHIN THESE RANGES. YOUR RESPONSE FORMAT: <think> [Analyze the performance trends and determine parameter adjustments. Consider the system dynamics and how each parameter affects the states. Stay within the permissible parameter ranges.] </think> YOU MUST RESPOND WITH THE JSON FORMAT BELOW: { "Kp": value, "reasoning": "Detailed explanation of parameter choices" }

💼 LLMActor Response

```
{
    "Kp": 50.0,
    "reasoning": "Starting with a higher Kp value within the permissible range
    to explore the system's responsiveness and stability. This choice
    balances exploration and potential system behavior observation."
}
```

Q LLMCritic Prompt

System: You are the CRITIC in a control system optimization framework. Your role is to evaluate controller performance and provide structured feedback for another agent, ACTOR, to improve system performance.

Your responsibilities:

- 1. Analyze the current controller performance based on metrics and system response
- 2. Provide strategic guidance for parameter optimization (EXPLORE vs EXPLOIT)
- 3. Give specific, actionable recommendations for parameter adjustments
- 4. Consider trends from previous iterations to guide future improvements

Key principles:- EXPLORE: Test wide parameter ranges, especially near boundaries, to find new optimal regions- EXPLOIT: Make small, precise adjustments around current/best parameters to fine-tune

```
performance
- Always consider permissible parameter ranges and system stability
- Base recommendations on current iteration progress and performance metrics
You must respond with valid JSON containing your analysis and recommendations.
User:
You are currently at iteration 1 of 30.
Guide the ACTOR by recommending whether to EXPLORE diverse parameter regions or EXPLOIT the
current or best-performing parameters based on performance metrics and iteration progress.
PERMISSIBLE PARAMETER RANGES:
- Kp: [10.00, 60.00]
CURRENT CONTROLLER PARAMETERS:
Kp = 50.0000
No previous attempts available.
No best performance yet.
COMPUTED METRICS:
- Mean Squared Error: 0.9203 (Target: 0.9000)
- Settling Time: 4.78s (Target: 3.00s)
- Maximum Overshoot: 18.2480 rad (Target: 10.0000 rad)
- Zero-Crossings: 8
- Control Signal Zero-Crossings: 8
- Control Effort: 9060.5072
- System Stable: Yes
IMPORTANT: At iteration 1 of 30, the recommended strategy is to EXPLORE.
Required JSON format:
{
     "strategy": "EXPLORE or EXPLOIT",
     "result_analysis": "Your concise analysis of the controller performance
     with key observations",
"suggested_improvements": [
          "Specific suggestion 1 about parameter adjustments",
          "Specific suggestion 2 about parameter adjustments"
     ]
}
```

Q LLMCritic Response

```
{
    "strategy": "EXPLORE",
    "result_analysis": "The controller performance at iteration 1 shows high
    overshoot and long settling time, indicating an underdamped response.
    The control effort is also high, suggesting the controller is exerting
    significant force. Early exploration is needed to find a balance between
    responsiveness and stability.",
    "suggested_improvements": [
        "Test a lower Kp value, such as 30.00, to reduce overshoot and control
        effort.",
    "Test a higher Kp value, such as 60.00, to potentially reduce settling
        time while monitoring for increased overshoot."
    ]
}
```

😂 System

```
#1/30 | Type:P | Kp:50.000 | MSE:0.9203 | Ts:4.78 | Tr:1.89 | %OS:18.25 | ZC:8 | CZC:8 | CE:9060.51 | e_ss:0.02 | isStb:True
```

LLMTerminator Prompt

```
System: You are the TERMINATOR in an ACTOR-CRITIC parameter optimization loop. Your task is
to judge whether to continue or terminate the optimization process for controller parameters.
Your role is to analyze control system performance metrics, trends, and provide termination
decisions in JSON format.
Key responsibilities:
- Analyze current performance metrics against target metrics
- Consider performance trends and improvement patterns
- Evaluate controller stability and oscillation characteristics
- Make informed decisions about when to terminate optimization
- Always respond in valid JSON format
Decision types:
- TERMINATE_SUCCESS: Target metrics achieved and controller is stable/non-oscillatory
- TERMINATE_REDESIGN: Progress stalled and sufficient iterations attempted
- CONTINUE: Continue optimization process
You are currently at iteration 1 of 30.
User:
Analyze the following control system optimization and decide whether to continue or terminate:
CURRENT PROGRESS:
- Current iteration: 1 out of 30 maximum iterations
- Controller type: P
- Minimum required iterations before termination: 6
TARGET METRICS:
- MSE target: 0.900000
- Settling time target: 3.00s
- Overshoot target: 10.0000
CURRENT METRICS:
- MSE: 0.920269 (NOT YET)
- Settling time: 4.78s (NOT YET)
- Overshoot: 18.2480 (NOT YET)
- System stable: Yes
- Zero crossings: 8
- Control effort: 9060.5072
- Control zero crossings: 8
CRITIC'S STRATEGY:
The critic has suggested to EXPLORE in the last iteration.
Required JSON format:
{
     "decision": "TERMINATE_SUCCESS | TERMINATE_REDESIGN | CONTINUE",
     "reasoning": "Detailed explanation for your decision",
     "recommendations": "If continuing, specific suggestions for what to focus
         on next"
}
```

LLMTerminator Response

{

}

"decision": "CONTINUE",

"reasoning": "The current iteration is only 1 out of 30, which is too early to consider termination. The target metrics (MSE, settling time, overshoot) have not been met, and the system is still in the exploration phase. Continuing will allow further exploration of parameter regions to potentially meet the target metrics and improve stability.", "recommendations": "Continue with the EXPLORE strategy to test a wider range of parameter values, particularly focusing on reducing overshoot and settling time while maintaining stability."

Iteration 2

LLMActor Prompt

System: You are the ACTOR in a control system optimization framework. Your task is to optimize a P controller for the following system: SYSTEM: DC Motor Position Control DESCRIPTION: A DC motor position control system with current, angular velocity, and position states. The goal is to control the motor's angular position by applying voltage. The system includes electrical and mechanical dynamics with active control. SYSTEM DETAILS: - Number of states: 3 - State variables: current, omega, theta - Control inputs: voltage You are currently at iteration 2 of 30. RECENT PERFORMANCE HISTORY (1 attempts): Parameter Trends: - Kp: 50.0000 Performance Trends: - Mse: 0.9203 - Settling Time: 4.78 - Overshoot: 18.2480 - Zero Crossings: 8 - Control Zero Crossings: 8 - Control Effort: 9060.5072 - Stable: Yes LATEST FEEDBACK: - Strategy: EXPLORE - Analysis: The controller performance at iteration 1 shows high overshoot and long settling time, indicating an underdamped response. The control effort is also high, suggesting the controller is exerting significant force. Early exploration is needed to find a balance between responsiveness and stability. - Suggestions: • Test a lower Kp value, such as 30.00, to reduce overshoot and control effort.

```
• Test a higher Kp value, such as 60.00, to potentially reduce settling time while monitoring
for increased overshoot.
BEST PERFORMING ATTEMPTS:
Best #1 (Iteration #1):
- Parameters: Kp=50.0000
- Performance: MSE=0.9203, Settling Time=4.78s, Stable=Yes
YOUR RESPONSE FORMAT:
<think>
[Analyze the performance trends and determine parameter adjustments. Consider the system
dynamics and how each parameter affects the states. Stay within the permissible parameter
ranges.]
</think>
YOU MUST RESPOND WITH THE JSON FORMAT BELOW:
{
     "Kp": value,
     "reasoning": "Detailed explanation of parameter choices"
}
```

LLMActor Response

```
{
    "Kp": 30.00,
    "reasoning": "Reducing Kp to 30.00 to decrease overshoot and control effort
    while maintaining stability."
}
```

Q LLMCritic Prompt

```
System: You are the CRITIC in a control system optimization framework. Your role is to
evaluate controller performance and provide structured feedback for another agent, ACTOR, to
improve system performance.
You are currently at iteration 2 of 30.
CURRENT CONTROLLER PARAMETERS:
Kp = 30.0000
TREND FROM PREVIOUS 1 RESULTS:
Parameters:
Kp: 50.0000
Metrics:
mse: 0.9203
settling_time: 4.7800
overshoot: 18.2480
stable: 1.0000
zero_crossings: 8.0000
control_effort: 9060.5072
control_zero_crossings: 8.0000
BEST PERFORMANCE SO FAR:
Parameters:
Kp = 50.0000
Metrics:
```

```
- Mean Squared Error: 0.9203
- Settling Time: 4.78s
- Maximum Overshoot: 18.2480 rad
- Zero-Crossings: 8
- Control Effort: 9060.5072
- System Stable: Yes
COMPUTED METRICS:
- Mean Squared Error: 0.9173 (Target: 0.9000)
- Settling Time: 4.22s (Target: 3.00s)
- Maximum Overshoot: 17.7074 rad (Target: 10.0000 rad)
- Zero-Crossings: 6
- Control Signal Zero-Crossings: 6
- Control Effort: 6560.5487
- System Stable: Yes
Required JSON format:
{
     "strategy": "EXPLORE or EXPLOIT",
     "result_analysis": "Your concise analysis of the controller performance
        with key observations",
     "suggested_improvements": [
         "Specific suggestion 1 about parameter adjustments",
         "Specific suggestion 2 about parameter adjustments"
     ]
}
```

Q LLMCritic Response

{

```
"strategy": "EXPLORE",
"result_analysis": "The current controller with Kp=30.00 shows improved
    performance in some metrics but still exceeds targets for MSE, settling
    time, and overshoot. The system remains stable with reduced control
    effort. Early exploration is needed to find optimal parameters.",
    "suggested_improvements": [
        "Test Kp=50.00 to confirm previous performance and assess consistency."
        "Test Kp=60.00 to evaluate boundary conditions and potential
        improvements.",
        "Test Kp=40.00 to explore intermediate values and observe trends."
}
```

🔅 System

#2/30 | Type:P | Kp:30.000 | MSE:0.9173 | Ts:4.22 | Tr:1.90 | %OS:17.71 | ZC:6 | CZC:6 | CE:6560.55 | e_ss:0.00 | isStb:True

LLMTerminator Prompt

System: You are the TERMINATOR in an ACTOR-CRITIC parameter optimization loop. Your task is to judge whether to continue or terminate the optimization process for controller parameters.

You are currently at iteration 2 of 30.

CURRENT PROGRESS:

- Current iteration: 2 out of 30 maximum iterations - Controller type: P - Minimum required iterations before termination: 6 TARGET METRICS: - MSE target: 0.900000 - Settling time target: 3.00s - Overshoot target: 10.0000 CURRENT METRICS: - MSE: 0.917260 (NOT YET) - Settling time: 4.22s (NOT YET) - Overshoot: 17.7074 (NOT YET) - System stable: Yes - Zero crossings: 6 - Control effort: 6560.5487 - Control zero crossings: 6 CRITIC'S STRATEGY: The critic has suggested to EXPLORE in the last iteration. TREND FROM PREVIOUS 2 RESULTS: Parameters: Kp: 50.0000 → 30.0000 Metrics: mse: 0.9203 \rightarrow 0.9173 settling_time: 4.78 \rightarrow 4.22 overshoot: $18.2480 \rightarrow 17.7074$ zero_crossings: $8.0000 \rightarrow 6.0000$ control_effort: 9060.5072 \rightarrow 6560.5487 Required JSON format: ſ "decision": "TERMINATE_SUCCESS|TERMINATE_REDESIGN|CONTINUE", "reasoning": "Detailed explanation for your decision", "recommendations": "If continuing, specific suggestions for what to focus on next" }

LLMTerminator Response

```
{
    "decision": "CONTINUE",
    "reasoning": "The current iteration (2) is below the minimum required
    iterations (6) for termination. The target metrics (MSE: 0.9, settling
    time: 3.0s, overshoot: 10%) have not been met. While the system is
    stable, zero crossings (6) and control zero crossings (6) are higher
    than ideal, indicating some oscillation. The critic's strategy is to
    EXPLORE, suggesting further parameter exploration is needed. Parameter
    convergence analysis shows significant changes (40%), indicating
    parameters are not yet settled. Trends show gradual improvement but not
    sufficient for termination. Early termination could be premature given
    the exploration phase and remaining iterations.",
    "recommendations": "Continue with EXPLORE strategy to test a wider range of
        parameter values, particularly focusing on reducing overshoot and
        settling time while maintaining stability. Monitor zero crossings to
        ensure smoother control."
```

Iteration 3

```
LLMActor Prompt
System: You are the ACTOR in a control system optimization framework. Your task is to
optimize a P controller for the following system:
SYSTEM: DC Motor Position Control
DESCRIPTION: A DC motor position control system with current, angular velocity, and position
states. The goal is to control the motor's angular position by applying voltage. The system
includes electrical and mechanical dynamics with active control.
SYSTEM DETAILS:
- Number of states: 3
- State variables: current, omega, theta
- Control inputs: voltage
You are currently at iteration 3 of 30.
RECENT PERFORMANCE HISTORY (2 attempts):
Parameter Trends:
- Kp: 50.0000 \rightarrow 30.0000
Performance Trends:
- Mse: 0.9203 \rightarrow 0.9173
- Settling Time: 4.78 
ightarrow 4.22
- Overshoot: 18.2480 \rightarrow 17.7074
- Zero Crossings: 8 \rightarrow 6
- Control Zero Crossings: 8 \rightarrow 6
- Control Effort: 9060.5072 
ightarrow 6560.5487
- Stable: Yes \rightarrow Yes
LATEST FEEDBACK:
- Strategy: EXPLORE
- Analysis: The current controller with Kp=30.00 shows improved performance in some metrics but
still exceeds targets for MSE, settling time, and overshoot. The system remains stable with
reduced control effort. Early exploration is needed to find optimal parameters.
- Suggestions:
• Test Kp=50.00 to confirm previous performance and assess consistency.
• Test Kp=60.00 to evaluate boundary conditions and potential improvements.
• Test Kp=40.00 to explore intermediate values and observe trends.
BEST PERFORMING ATTEMPTS:
Best #1 (Iteration #2):
- Parameters: Kp=30.0000
- Performance: MSE=0.9173, Settling Time=4.22s, Stable=Yes
Best #2 (Iteration #1):
- Parameters: Kp=50.0000
- Performance: MSE=0.9203, Settling Time=4.78s, Stable=Yes
YOUR RESPONSE FORMAT:
<think>
[Analyze the performance trends and determine parameter adjustments. Consider the system
dynamics and how each parameter affects the states. Stay within the permissible parameter
ranges.]
</think>
```

```
YOU MUST RESPOND WITH THE JSON FORMAT BELOW:
{
    "Kp": value,
    "reasoning": "Detailed explanation of parameter choices"
}
```

```
LLMActor Response
```

```
{
    "Kp": 60.0000,
    "reasoning": "Testing Kp=60.00 to evaluate boundary conditions and
    potential improvements in MSE, settling time, and overshoot while
    maintaining stability."
}
```

```
Q LLMCritic Prompt
```

```
System: You are the CRITIC in a control system optimization framework. Your role is to
evaluate controller performance and provide structured feedback for another agent, ACTOR, to
improve system performance.
You are currently at iteration 3 of 30.
CURRENT CONTROLLER PARAMETERS:
Kp = 60.0000
TREND FROM PREVIOUS 2 RESULTS:
Parameters:
Kp: 50.0000 \rightarrow 30.0000
Metrics:
mse: 0.9203 \rightarrow 0.9173
settling_time: 4.7800 \rightarrow 4.2200
overshoot: 18.2480 \rightarrow 17.7074
zero_crossings: 8.0000 \rightarrow 6.0000
control_effort: 9060.5072 \rightarrow 6560.5487
BEST PERFORMANCE SO FAR:
Parameters:
Kp = 30.0000
Metrics:
- Mean Squared Error: 0.9173
- Settling Time: 4.22s
- Maximum Overshoot: 17.7074 rad

Zero-Crossings: 6
Control Effort: 6560.5487
System Stable: Yes

COMPUTED METRICS:
- Mean Squared Error: 0.9225 (Target: 0.9000)
- Settling Time: 5.50s (Target: 3.00s)
- Maximum Overshoot: 18.2861 rad (Target: 10.0000 rad)
- Zero-Crossings: 9
- Control Signal Zero-Crossings: 9
- Control Effort: 10439.2154
- System Stable: Yes
```

```
Required JSON format:
{
    "strategy": "EXPLORE or EXPLOIT",
    "result_analysis": "Your concise analysis of the controller performance
    with key observations",
    "suggested_improvements": [
        "Specific suggestion 1 about parameter adjustments",
        "Specific suggestion 2 about parameter adjustments"
]
}
```

Q LLMCritic Response

```
{
```

}

```
"strategy": "EXPLORE",
```

```
"result_analysis": "The current controller performance shows increased MSE,
    settling time, and overshoot compared to previous iterations,
    indicating underdamped behavior. The system is not yet optimized, and
    early exploration is needed to find a better parameter region.",
"suggested_improvements": [
    "Decrease Kp to 20.00 to explore its effect on reducing overshoot and
        settling time while monitoring MSE.",
    "Test Kp=10.00 to check if it reduces oscillations and settling time
        without significantly increasing MSE."
```

🗘 System

#3/30 | Type:P | Kp:60.000 | MSE:0.9225 | Ts:5.50 | Tr:1.89 | %OS:18.29 | ZC:9 | CZC:9 | CE:10439.22 | e_ss:0.03 | isStb:True

LLMTerminator Prompt

System: You are the TERMINATOR in an ACTOR-CRITIC parameter optimization loop. Your task is to judge whether to continue or terminate the optimization process for controller parameters. Your role is to analyze control system performance metrics, trends, and provide termination decisions in JSON format.

Key responsibilities:

- Analyze current performance metrics against target metrics
- Consider performance trends and improvement patterns
- Evaluate controller stability and oscillation characteristics
- Make informed decisions about when to terminate optimization
- Always respond in valid JSON format

```
Decision types:
```

- TERMINATE_SUCCESS: Target metrics achieved and controller is stable/non-oscillatory
- TERMINATE_REDESIGN: Progress stalled and sufficient iterations attempted
- CONTINUE: Continue optimization process

Critical guidelines:

- Prioritize stability and smoothness alongside accuracy
- Avoid oscillatory controllers (high zero_crossings indicates chattering)
- Consider ALL metrics, not just MSE, settling time, and overshoot
- Require minimum iterations before allowing termination

- Require convergence of parameter selection and metrics before allowing successful termination - Always format responses as valid JSON There are other agents that collaborate in this loop. 1 - The ACTOR is in charge of selecting controller parameters. You need to give it the chance to EXPLORE different parameters, as well as letting it EXPLOIT around its best-performing parameters. 2 - The CRITIC guides whether to EXPLORE diverse parameter regions or EXPLOIT the current or best-performing parameters. - For EXPLORE, we need to test a wide range of values within the permissible ranges, particularly near the boundaries in the early iterations, to identify new optimal configurations. - For EXPLOIT, we need to observe the effect of applying small, precise adjustments to the current or best parameters to enhance stability, reduce error, or improve settling time. - Based on the current iteration and maximum iterations, we need to move towards EXPLOIT rather than EXPLORE. User: Analyze the following control system optimization and decide whether to continue or terminate: SYSTEM DESCRIPTION: A DC motor position control system with current, angular velocity, and position states. The goal is to control the motor's angular position by applying voltage. The system includes electrical and mechanical dynamics with active control. CURRENT PROGRESS: - Current iteration: 3 out of 30 maximum iterations - Controller type: P - Minimum required iterations before termination: 6 TARGET METRICS: - MSE target: 0.900000 - Settling time target: 3.00s - Overshoot target: 10.0000 CURRENT METRICS: - MSE: 0.922464 (NOT YET) - Settling time: 5.50s (NOT YET) - Overshoot: 18.2861 (NOT YET) - System stable: Yes - Zero crossings: 9 (Lower is better - indicates fewer oscillations) - Control effort: 10439.2154 (Lower is better - indicates efficient control) - Control zero crossings: 9 (Lower is better - indicates smoother control) CRITIC'S STRATEGY: The critic has suggested to EXPLORE in the last iteration. - 'EXPLORE' indicates searching for better parameter regions, termination might be premature - 'EXPLOIT' indicates fine-tuning around promising area, termination could be considered if metrics are satisfactory - 'UNKNOWN' means no strategy information available; default to CONTINUE TREND FROM PREVIOUS 3 RESULTS: Parameters: $\texttt{Kp:} \quad \texttt{50.0000} \ \rightarrow \ \texttt{30.0000} \ \rightarrow \ \texttt{60.0000}$ Metrics. mse: 0.9203 \rightarrow 0.9173 \rightarrow 0.9225 settling_time: $4.78 \rightarrow 4.22 \rightarrow 5.50$ overshoot: 18.2480 \rightarrow 17.7074 \rightarrow 18.2861 stable: 1.0000 \rightarrow 1.0000 \rightarrow 1.0000 <code>zero_crossings: 8.0000 \rightarrow 6.0000 \rightarrow 9.0000 control_effort: 9060.5072 \rightarrow 6560.5487 \rightarrow 10439.2154 </code> control_zero_crossings: 8.0000 \rightarrow 6.0000 \rightarrow 9.0000

```
IMPROVEMENT ANALYSIS:
{
  "mse_change": -0.2385,
  "settling_time_change": -15.0628,
   "overshoot_change": -0.2085,
   "iterations_analyzed": 3
}
PARAMETER CONVERGENCE ANALYSIS:
ſ
   "parameter_changes": {
     "Kp": 70.0
  },
  "max_change_percent": 70.0,
  "converged": false,
  "iterations_analyzed": 3
}
DECISION CRITERIA:
- If current_iteration < 6, always CONTINUE
- If critic_strategy == 'UNKNOWN', CONTINUE
- If critic_strategy == 'EXPLORE', CONTINUE
- If critic_strategy == 'EXPLOIT':
* If all target metrics are met (MSE <= 0.9, settling_time <= 3.0, overshoot <= 10),
zero_crossings <= 5, AND parameter convergence is achieved (max_change_percent <= 5% in
PARAMETER CONVERGENCE ANALYSIS), consider TERMINATE_SUCCESS
* If metrics are not meeting targets or zero_crossings > 5 or parameters are not converged
(max_change_percent > 20% in PARAMETER CONVERGENCE ANALYSIS), and no significant improvement
in recent iterations (e.g., MSE improvement < 5% over last few iterations), consider
TERMINATE_REDESIGN
* Otherwise, CONTINUE
- Always prioritize stability (stable == True), low oscillations (zero_crossings <= 5), and
smooth control (control_zero_crossings <= 10)</pre>
Provide your decision in the following JSON format:
{
     "decision": "TERMINATE_SUCCESS|TERMINATE_REDESIGN|CONTINUE",
     "reasoning": "Detailed explanation for your decision",
     "recommendations": "If continuing, specific suggestions for what to focus
         on next"
}
```

LLMTerminator Response

{

```
"decision": "CONTINUE",
```

"reasoning": "The current iteration (3) is below the minimum required iterations (6) for termination. The system is stable, but none of the target metrics (MSE, settling time, overshoot) have been met. The parameters are still changing significantly (70% change in Kp), indicating that the system has not yet converged. The critic's strategy is to EXPLORE, suggesting that termination would be premature. While there have been some improvements in MSE and overshoot, settling time has increased, and zero crossings are higher than desired, indicating potential oscillations. Continuing the optimization process will allow further exploration and potential improvement in all metrics.", "recommendations": "Continue with the optimization process, focusing on exploring different parameter regions to improve MSE, reduce settling time, lower overshoot, and minimize oscillations (zero crossings)."

Iteration 4-27

	System	
1.1	System	

}

#4/30 Type:P Kp:20.000 MSE:0.9144 Ts:3.39 Tr:1.94 %OS:15.68 ZC:5 CZC:5
CE:5382.83 e_ss:0.00 isStb:True
#5/30 Type:P Kp:17.500 MSE:0.9129 Ts:3.49 Tr:1.96 %0S:14.58 ZC:5 CZC:5
CE:5060.60 e_ss:0.00 isStb:True
#6/30 Type:P Kp:20.000 MSE:0.9144 Ts:3.39 Tr:1.94 %OS:15.68 ZC:5 CZC:5
CE:5382.83 e_ss:0.00 isStb:True
#7/30 Type:P Kp:25.000 MSE:0.9162 Ts:4.32 Tr:1.91 %OS:17.02 ZC:6 CZC:6
CE:5980.34 e_ss:0.00 isStb:True
#8/30 Type:P Kp:15.000 MSE:0.9112 Ts:3.62 Tr:2.00 %OS:13.01 ZC:4 CZC:4
CE:4712.27 e_ss:0.00 isStb:True
#9/30 Type:P Kp:17.500 MSE:0.9129 Ts:3.49 Tr:1.96 %0S:14.58 ZC:5 CZC:5
CE:5060.60 e_ss:0.00 isStb:True
#10/30 Type:P Kp:12.500 MSE:0.9103 Ts:3.77 Tr:2.09 %OS:10.71 ZC:4 CZC:4
CE:4322.42 e_ss:0.00 isStb:True
#11/30 Type:P Kp:14.500 MSE:0.9109 Ts:3.65 Tr:2.02 %OS:12.61 ZC:4 CZC:4
CE:4638.11 e_ss:0.00 isStb:True
#12/30 Type:P Kp:13.750 MSE:0.9105 Ts:3.70 Tr:2.04 %OS:11.97 ZC:4 CZC:4
CE:4523.34 e_ss:0.00 isStb:True
#13/30 Type:P Kp:12.000 MSE:0.9105 Ts:3.80 Tr:2.12 %OS:10.14 ZC:4 CZC:4
CE:4238.35 e_ss:0.00 isStb:True
#14/30 Type:P Kp:12.750 MSE:0.9103 Ts:3.76 Tr:2.08 %OS:10.98 ZC:4 CZC:4
CE:4363.64 e_ss:0.00 isStb:True
#15/30 Type:P Kp:12.250 MSE:0.9104 Ts:3.79 Tr:2.10 %OS:10.43 ZC:4 CZC:4
CE:4280.65 e_ss:0.00 isStb:True
#16/30 Type:P Kp:12.750 MSE:0.9103 Ts:3.76 Tr:2.08 %0S:10.98 ZC:4 CZC:4
CE:4363.64 e_ss:0.00 isStb:True
#17/30 Type:P Kp:12.250 MSE:0.9104 Ts:3.79 Tr:2.10 %OS:10.43 ZC:4 CZC:4 CE:4280.65 e_ss:0.00 isStb:True
#18/30 Type:P Kp:14.000 MSE:0.9106 Ts:3.68 Tr:2.03 %DS:12.19 ZC:4 CZC:4
CE:4562.04 e_ss:0.00 isStb:True
#19/30 Type:P Kp:12.500 MSE:0.9103 Ts:3.77 Tr:2.09 %DS:10.71 ZC:4 CZC:4
CE:4322.42 e_ss:0.00 isStb:True
#20/30 Type:P Kp:11.250 MSE:0.9115 Ts:3.85 Tr:2.17 %OS:9.19 ZC:3 CZC:3
CE:4108.04 e_ss:0.00 isStb:True
#21/30 Type:P Kp:15.000 MSE:0.9112 Ts:3.62 Tr:2.00 %OS:13.01 ZC:4 CZC:4
CE:4712.27 e_ss:0.00 isStb:True
#22/30 Type:P Kp:12.500 MSE:0.9103 Ts:3.77 Tr:2.09 %OS:10.71 ZC:4 CZC:4
CE:4322.42 e_ss:0.00 isStb:True
#23/30 Type:P Kp:13.000 MSE:0.9103 Ts:3.74 Tr:2.07 %OS:11.25 ZC:4 CZC:4
CE:4404.30 e_ss:0.00 isStb:True
#24/30 Type:P Kp:12.500 MSE:0.9103 Ts:3.77 Tr:2.09 %0S:10.71 ZC:4 CZC:4
CE:4322.42 e_ss:0.00 isStb:True
#25/30 Type:P Kp:13.000 MSE:0.9103 Ts:3.74 Tr:2.07 %0S:11.25 ZC:4 CZC:4
CE:4404.30 e_ss:0.00 isStb:True
#26/30 Type:P Kp:12.500 MSE:0.9103 Ts:3.77 Tr:2.09 %OS:10.71 ZC:4 CZC:4

```
CE:4322.42 | e_ss:0.00 | isStb:True
#27/30 | Type:P | Kp:12.250 | MSE:0.9104 | Ts:3.79 | Tr:2.10 | %0S:10.43 | ZC:4 | CZC:4 |
CE:4280.65 | e_ss:0.00 | isStb:True
LLMTerminator Prompt
System: You are the TERMINATOR in an ACTOR-CRITIC parameter optimization loop. Your task is
to judge whether to continue or terminate the optimization process for controller parameters.
Your role is to analyze control system performance metrics, trends, and provide termination
decisions in JSON format.
Key responsibilities:
- Analyze current performance metrics against target metrics
- Consider performance trends and improvement patterns
- Evaluate controller stability and oscillation characteristics
- Make informed decisions about when to terminate optimization
- Always respond in valid JSON format
Decision types:
- TERMINATE_SUCCESS: Target metrics achieved and controller is stable/non-oscillatory
- TERMINATE_REDESIGN: Progress stalled and sufficient iterations attempted
- CONTINUE: Continue optimization process
Critical guidelines:
- Prioritize stability and smoothness alongside accuracy
- Avoid oscillatory controllers (high zero_crossings indicates chattering)
- Consider ALL metrics, not just MSE, settling time, and overshoot
- Require minimum iterations before allowing termination
- Require convergence of parameter selection and metrics before allowing successful termination
- Always format responses as valid JSON
There are other agents that collaborate in this loop.
1 - The ACTOR is in charge of selecting controller parameters. You need to give it the chance
to EXPLORE different parameters, as well as letting it EXPLOIT around its best-performing
parameters.
2 - The CRITIC guides whether to EXPLORE diverse parameter regions or EXPLOIT the current or
best-performing parameters.
- For EXPLORE, we need to test a wide range of values within the permissible ranges,
particularly near the boundaries in the early iterations, to identify new optimal
configurations.
- For EXPLOIT, we need to observe the effect of applying small, precise adjustments to the
current or best parameters to enhance stability, reduce error, or improve settling time.
- Based on the current iteration and maximum iterations, we need to move towards EXPLOIT rather
than EXPLORE.
User:
Analyze the following control system optimization and decide whether to continue or terminate:
SYSTEM DESCRIPTION:
A DC motor position control system with current, angular velocity, and position states. The
goal is to control the motor's angular position by applying voltage. The system includes
electrical and mechanical dynamics with active control.
CURRENT PROGRESS:
- Current iteration: 27 out of 30 maximum iterations
- Controller type: P
- Minimum required iterations before termination: 6
TARGET METRICS:
- MSE target: 0.900000
- Settling time target: 3.00s
```

```
- Overshoot target: 10.0000
CURRENT METRICS:
- MSE: 0.910367 (NOT YET)
- Settling time: 3.79s (NOT YET)
- Overshoot: 10.4325 (NOT YET)
- System stable: Yes
- Zero crossings: 4 (Lower is better - indicates fewer oscillations)
- Control effort: 4280.6465 (Lower is better - indicates efficient control)
- Control zero crossings: 4 (Lower is better - indicates smoother control)
CRITIC'S STRATEGY:
The critic has suggested to EXPLOIT in the last iteration.
- 'EXPLORE' indicates searching for better parameter regions, termination might be premature
- 'EXPLOIT' indicates fine-tuning around promising area, termination could be considered if
metrics are satisfactory
- 'UNKNOWN' means no strategy information available; default to CONTINUE
TREND FROM PREVIOUS 5 RESULTS:
Parameters:
Kp: 13.0000 \rightarrow 12.5000 \rightarrow 13.0000 \rightarrow 12.5000 \rightarrow 12.2500
Metrics:
mse: 0.9103 \rightarrow 0.9103 \rightarrow 0.9103 \rightarrow 0.9103 \rightarrow 0.9104
settling_time: 3.74 \rightarrow 3.77 \rightarrow 3.74 \rightarrow 3.77 \rightarrow 3.79
overshoot: 11.2451 \rightarrow 10.7139 \rightarrow 11.2451 \rightarrow 10.7139 \rightarrow 10.4325
stable: 1.0000 \rightarrow 1.0000 \rightarrow 1.0000 \rightarrow 1.0000 \rightarrow 1.0000
<code>zero_crossings: 4.0000 \rightarrow 4.0000 \rightarrow 4.0000 \rightarrow 4.0000 \rightarrow 4.0000</code>
\texttt{control\_effort:} \quad 4404.2976 \rightarrow 4322.4208 \rightarrow 4404.2976 \rightarrow 4322.4208 \rightarrow 4280.6465
control_zero_crossings: 4.0000 \rightarrow 4.0000 \rightarrow 4.0000 \rightarrow 4.0000 \rightarrow 4.0000
IMPROVEMENT ANALYSIS:
{
   "mse_change": -0.0112,
   "settling_time_change": -1.3369.
   "overshoot_change": 7.2263,
   "iterations_analyzed": 5
}
PARAMETER CONVERGENCE ANALYSIS:
   "parameter_changes": {
     "Kp": 3.4231
   },
   "max_change_percent": 3.4231,
   "converged": true,
   "iterations_analyzed": 5
}
DECISION CRITERIA:
- If current_iteration < 6, always CONTINUE
- If critic_strategy == 'UNKNOWN', CONTINUE
- If critic_strategy == 'EXPLORE', CONTINUE
- If critic_strategy == 'EXPLOIT':
* If all target metrics are met (MSE <= 0.9, settling_time <= 3.0, overshoot <= 10),
zero_crossings <= 5, AND parameter convergence is achieved (max_change_percent <= 5% in
PARAMETER CONVERGENCE ANALYSIS), consider TERMINATE_SUCCESS
* If metrics are not meeting targets or zero_crossings > 5 or parameters are not converged
(max_change_percent > 20% in PARAMETER CONVERGENCE ANALYSIS), and no significant improvement
in recent iterations (e.g., MSE improvement < 5% over last few iterations), consider
TERMINATE_REDESIGN
* Otherwise, CONTINUE
```

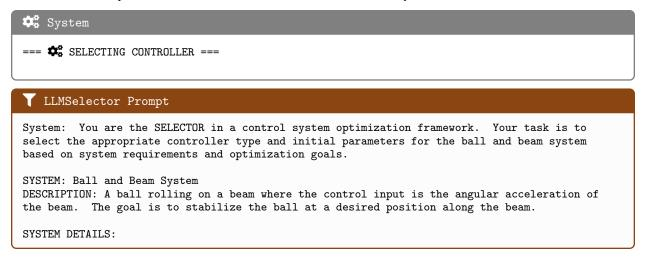
```
LLMTerminator Response
```

```
{
    "decision": "TERMINATE_SUCCESS",
    "reasoning": "The system has achieved stability with acceptable oscillation
         levels. While the target metrics are not fully met, the parameters have
         converged, and further iterations are unlikely to yield significant
        improvements. Termination is appropriate to avoid unnecessary
        computations.
    computations.",
"recommendations": "Consider redesigning the controller for better
        performance if higher accuracy is required."
}
🔹 System
=== TERMINATOR DECISION: TERMINATE SUCCESS ===
Reasoning: The system has achieved stability with acceptable oscillation levels. While the
target metrics are not fully met, the parameters have converged, and further iterations are
unlikely to yield significant improvements. Termination is appropriate to avoid unnecessary
computations.
```

```
Scenario 1 completed successfully!
=== FINAL REPORT ===
Completed 1 of 1 scenarios
```

Case II: Ball and Beam System

Here we detail the optimization of an FSF controller for a ball and beam system.



```
- Number of states: 4
- State variables: ball_position (r), ball_velocity (dr), beam_angle (alpha),
beam_angular_velocity (dalpha)
- Control inputs: beam_angular_acceleration (theta)
OPTIMIZATION GOALS:
- Target MSE: 0.2000
- Target Settling Time: 6.00s
- Target Overshoot: 5.00%
- Maximum Iterations: 20
AVAILABLE CONTROLLER TYPES:
- P: Proportional controller (Kp: [0.01, 100.0])
- PI: Proportional-Integral controller (Kp: [0.01, 100.0], Ki: [0.01, 50.0])
- PD: Proportional-Derivative controller (Kp: [0.01, 100.0], Kd: [0.01, 50.0])
- PID: Proportional-Integral-Derivative controller (Kp: [0.01, 100.0], Ki: [0.01, 50.0], Kd:
[0.01, 50.0])
- FSF: Full-State Feedback controller (K1: [0.01, 12.495], K2: [0.01, 19.495], K3: [0.01,
69.995], K4: [0.01, 13.495])
YOUR TASK:
Select a controller type and initial parameters, considering the system's complexity and the
need for rapid convergence within 20 iterations. Provide reasoning for your choice.
Required JSON format:
{
     "controller_type": "P|PI|PD|PID|FSF",
     "parameters": {
         "param_name": value,
          . . .
     },
     "reasoning": "Explanation of controller selection and initial parameter
         choices"
}
```

```
LLMSelector Response
{
    "controller_type": "FSF",
    "parameters": {
        "K1": 10.005,
        "K2": 15.005,
       "K3": 50.005,
       "K4": 10.005
   },
    "reasoning": "Selected an FSF controller due to the ball and beam system's
       four-state dynamics, which require precise control over position,
       velocity, and beam angle. Initial parameters are set to the midpoint of
       their respective ranges to provide a balanced starting point for
       exploration, ensuring stability and responsiveness while allowing the
       optimization loop to explore a wide parameter space efficiently."
}
```

System

Selected Controller: FSF | Params: {'K1': 10.005, 'K2': 15.005, 'K3': 50.005, 'K4': 10.005, 'reasoning': 'Initial midpoint values for FSF'}

```
=== 🖽 DESIGNING SCENARIO ===
🖽 LLMScenarist Prompt
System: You are the SCENARIST in a control system optimization framework. Your task is to
design a test scenario for the ball and beam system to evaluate the selected controller's
performance under specific conditions.
SYSTEM: Ball and Beam System
DESCRIPTION: A ball rolling on a beam where the control input is the angular acceleration of
the beam. The goal is to stabilize the ball at a desired position along the beam.
SELECTED CONTROLLER:
- Type: FSF
- Parameters: {K1: 10.005, K2: 15.005, K3: 50.005, K4: 10.005}
YOUR TASK:
Design a scenario with initial conditions, randomness level, parameter uncertainty, and
disturbance level. Ensure the scenario tests the controller's ability to handle nominal
conditions for initial evaluation.
Required JSON format:
{
     "id": "Scenario identifier",
     "randomness_level": float,
     "param_uncertainty": float,
"initial_condition_range": [float, float],
     "disturbance_level": float,
     "reasoning": "Explanation of scenario design choices"
}
```

```
{
    "id": "I",
    "randomness_level": 0.0,
    "param_uncertainty": 0.0,
    "initial_condition_range": [1.0, 1.0],
    "disturbance_level": 0.0,
    "reasoning": "Designed a nominal scenario with fixed initial conditions (
        ball position = 1.0) and no randomness or disturbances to provide a
        baseline for evaluating the FSF controller's performance. This allows
        clear assessment of the controller's ability to stabilize the ball at a
        consistent starting position."
}
```

Scenario 1 - Ball and Beam System

🗘 System

Scenario I: IC Range [1.0, 1.0]

🗄 LLMScenarist Response

Iteration 1-14

😂 System

<pre>#1/20 Type:FSF K1:5.00 K2:10.00 K3:50.00 K4:5.00 MSE:0.0728 Ts:4.34 Tr:4.51 %0S:0.55 ZC:3 CZC:13 CE:215.44 e_ss:0.00 isStb:True #2/20 Type:FSF K1:10.00 K2:5.00 K3:100.00 K4:5.00 MSE:0.0989 Ts:16.59 Tr:2.27 %0S:54.34 ZC:5 CZC:14 CE:346.60 e_ss:0.04 isStb:True #3/20 Type:FSF K1:1.00 K2:20.00 K3:100.00 K4:5.00 MSE:1.2373 Ts:inf Tr:inf %0S:0.00 ZC:0 CZC:2 CE:638.64 e_ss:1.98 isStb:False #4/20 Type:FSF K1:5.00 K2:10.00 K3:50.00 K4:5.00 MSE:0.0728 Ts:4.34 Tr:4.51 %0S:0.50 ZC:3 CZC:13 CE:215.44 e_ss:0.00 isStb:True #5/20 Type:FSF K1:5.00 K2:10.00 K3:50.00 K4:5.00 MSE:0.0765 Ts:4.72 Tr:4.93 %0S:0.25 ZC:3 CZC:11 CE:191.14 e_ss:0.00 isStb:True #6/20 Type:FSF K1:5.00 K2:10.00 K3:50.00 K4:5.00 MSE:0.0728 Ts:4.34 Tr:4.51 %0S:0.55 ZC:3 CZC:13 CE:215.44 e_ss:0.00 isStb:True #7/20 Type:FSF K1:5.00 K2:10.00 K3:50.00 K4:5.00 MSE:0.0728 Ts:4.32 Tr:4.51 %0S:0.56 ZC:3 CZC:11 CE:207.01 K3:60.00 K4:5.00 MSE:0.0729 Ts:4.32 Tr:4.50 %0S:0.55 ZC:3 CZC:11 CE:200.39 e_ss:0.00 isStb:True #8/20 Type:FSF K1:5.50 K2:11.00 K3:55.00 K4:5.50 MSE:0.0728 Ts:4.33 Tr:4.50 %0S:0.55 ZC:3 CZC:11 CE:207.01 e_ss:0.00 isStb:True #8/20 Type:FSF K1:5.50 K2:11.00 K3:55.00 K4:5.50 MSE:0.0728 Ts:4.33 Tr:4.50 %0S:0.55 ZC:3 CZC:11 CE:207.01 e_ss:0.00 isStb:True #9/20 Type:FSF K1:5.50 K2:11.00 K3:55.50 K4:5.50 MSE:0.0684 Ts:3.84 Tr:3.98 %0S:1.21 ZC:3 CZC:12 CE:205.34 e_ss:0.00 isStb:True #10/20 Type:FSF K1:5.75 K2:9.50 K3:47.50 K4:5.75 MSE:0.0645 Ts:3.43 Tr:3.52 %0S:0.51 ZC:4 CZC:10 CE:202.20 e_ss:0.00 isStb:True #11/20 Type:FSF K1:5.50 K2:10.00 K3:50.00 K4:5.50 MSE:0.0645 Ts:3.43 Tr:3.98 %0S:1.21 ZC:3 CZC:11 CE:205.91 e_ss:0.00 isStb:True #11/20 Type:FSF K1:5.50 K2:10.00 K3:50.00 K4:5.50 MSE:0.0645</pre>
<pre>#2/20 Type:FSF K1:10.00 K2:5.00 K3:100.00 K4:5.00 MSE:0.0989 Ts:16.59 Tr:2.27 %0S:54.34 ZC:5 CZC:14 CE:346.60 e_ss:0.04 isStb:True #3/20 Type:FSF K1:1.00 K2:20.00 K3:10.00 K4:1.00 MSE:1.2373 Ts:inf Tr:inf %0S:0.00 ZC:0 CZC:2 CE:638.64 e_ss:1.98 isStb:False #4/20 Type:FSF K1:5.00 K2:10.00 K3:50.00 K4:5.00 MSE:0.0728 Ts:4.34 Tr:4.51 %0S:0.55 ZC:3 CZC:13 CE:215.44 e_ss:0.00 isStb:True #5/20 Type:FSF K1:7.00 K2:15.00 K3:75.00 K4:7.00 MSE:0.0765 Ts:4.72 Tr:4.93 %0S:0.25 ZC:2 CZC:11 CE:191.14 e_ss:0.00 isStb:True #6/20 Type:FSF K1:5.00 K2:10.00 K3:50.00 K4:5.00 MSE:0.0728 Ts:4.34 Tr:4.51 %0S:0.55 ZC:3 CZC:13 CE:215.44 e_ss:0.00 isStb:True #6/20 Type:FSF K1:5.00 K2:10.00 K3:50.00 K4:5.00 MSE:0.0728 Ts:4.32 Tr:4.51 %0S:0.55 ZC:3 CZC:11 CE:215.44 e_ss:0.00 isStb:True #7/20 Type:FSF K1:6.00 K2:12.00 K3:60.00 K4:5.00 MSE:0.0728 Ts:4.32 Tr:4.50 %0S:0.56 ZC:3 CZC:11 CE:200.39 e_ss:0.00 isStb:True #8/20 Type:FSF K1:5.50 K2:11.00 K3:55.00 K4:5.50 MSE:0.0728 Ts:4.33 Tr:4.50 %0S:0.55 ZC:3 CZC:11 CE:207.01 e_ss:0.00 isStb:True #9/20 Type:FSF K1:5.50 K2:10.00 K3:50.00 K4:5.50 MSE:0.0767 Ts:4.34 Tr:3.98 %0S:1.21 ZC:3 CZC:11 CE:205.91 e_ss:0.00 isStb:True #10/20 Type:FSF K1:5.75 K2:9.50 K3:47.50 K4:5.75 MSE:0.06684 Ts:3.43 Tr:3.52 %0S:0.05 ZC:2 CZC:12 CE:205.34 e_ss:0.00 isStb:True #11/20 Type:FSF K1:5.75 K2:9.50 K3:47.50 K4:5.75 MSE:0.0645 Ts:3.43 Tr:3.52 %0S:2.15 ZC:4 CZC:10 CE:202.20 e_ss:0.00 isStb:True #11/20 Type:FSF K1:5.75 K2:9.50 K3:47.50 MSE:0.0664 Ts:3.84 Tr:3.98 %0S:2.15 ZC:4 CZC:10 CE:202.20 e_ss:0.00 isStb:True #12/20 Type:FSF K1:5.50 K2:10.00 K3:50.00 K4:5.75 MSE:0.0645 Ts:3.43 Tr:3.52 %0S:2.15 ZC:4 CZC:10 CE:202.20 e_ss:0.00 isStb:True</pre>
<pre>%0S:54.34 ZC:5 CZC:14 CE:346.60 e_ss:0.04 isStb:True #3/20 Type:FSF K1:1.00 K2:20.00 K3:10.00 K4:1.00 MSE:1.2373 Ts:inf Tr:inf %0S:0.00 ZC:0 CZC:2 CE:638.64 e_ss:1.98 isStb:False #4/20 Type:FSF K1:5.00 K2:10.00 K3:50.00 K4:5.00 MSE:0.0728 Ts:4.34 Tr:4.51 %0S:0.55 ZC:3 CZC:13 CE:215.44 e_ss:0.00 isStb:True #5/20 Type:FSF K1:7.00 K2:15.00 K3:75.00 K4:7.00 MSE:0.0765 Ts:4.72 Tr:4.93 %0S:0.25 ZC:2 CZC:11 CE:191.14 e_ss:0.00 isStb:True #6/20 Type:FSF K1:5.00 K2:10.00 K3:50.00 K4:5.00 MSE:0.0728 Ts:4.34 Tr:4.51 %0S:0.55 ZC:3 CZC:13 CE:215.44 e_ss:0.00 isStb:True #6/20 Type:FSF K1:5.00 K2:10.00 K3:50.00 K4:5.00 MSE:0.0728 Ts:4.34 Tr:4.51 %0S:0.55 ZC:3 CZC:11 CE:215.44 e_ss:0.00 isStb:True #7/20 Type:FSF K1:5.00 K2:10.00 K3:50.00 K4:5.00 MSE:0.0729 Ts:4.32 Tr:4.50 %0S:0.56 ZC:3 CZC:11 CE:200.39 e_ss:0.00 isStb:True #8/20 Type:FSF K1:5.50 K2:11.00 K3:55.00 K4:5.50 MSE:0.0728 Ts:4.33 Tr:4.50 %0S:0.55 ZC:3 CZC:11 CE:207.01 e_ss:0.00 isStb:True #9/20 Type:FSF K1:5.50 K2:10.00 K3:55.00 K4:5.50 MSE:0.0767 Ts:4.34 Tr:3.98 %0S:1.21 ZC:3 CZC:11 CE:205.91 e_ss:0.00 isStb:True #10/20 Type:FSF K1:5.00 K2:11.00 K3:52.50 K4:5.25 MSE:0.0767 Ts:4.96 Tr:5.21 %0S:0.05 ZC:2 CZC:12 CE:205.34 e_ss:0.00 isStb:True #11/20 Type:FSF K1:5.75 K2:9.50 K3:47.50 K4:5.75 MSE:0.0645 Ts:3.43 Tr:3.52 %0S:2.15 ZC:4 CZC:10 CE:202.02 e_ss:0.00 isStb:True #11/20 Type:FSF K1:5.50 K2:10.00 K3:50.00 K4:5.50 MSE:0.0645 Ts:3.43 Tr:3.98 %0S:2.15 ZC:4 CZC:10 CE:202.20 e_ss:0.00 isStb:True #12/20 Type:FSF K1:5.50 K2:10.00 K3:50.00 K4:5.50 MSE:0.0645 Ts:3.43 Tr:3.98 %0S:2.15 ZC:4 CZC:10 CE:202.20 e_ss:0.00 isStb:True #12/20 Type:FSF K1:5.50 K2:10.00 K3:50.00 K4:5.50 MSE:0.0684 Ts:3.84 Tr:3.98 </pre>
<pre>%0S:54.34 ZC:5 CZC:14 CE:346.60 e_ss:0.04 isStb:True #3/20 Type:FSF K1:1.00 K2:20.00 K3:10.00 K4:1.00 MSE:1.2373 Ts:inf Tr:inf %0S:0.00 ZC:0 CZC:2 CE:638.64 e_ss:1.98 isStb:False #4/20 Type:FSF K1:5.00 K2:10.00 K3:50.00 K4:5.00 MSE:0.0728 Ts:4.34 Tr:4.51 %0S:0.55 ZC:3 CZC:13 CE:215.44 e_ss:0.00 isStb:True #5/20 Type:FSF K1:7.00 K2:15.00 K3:75.00 K4:7.00 MSE:0.0765 Ts:4.72 Tr:4.93 %0S:0.25 ZC:2 CZC:11 CE:191.14 e_ss:0.00 isStb:True #6/20 Type:FSF K1:5.00 K2:10.00 K3:50.00 K4:5.00 MSE:0.0728 Ts:4.34 Tr:4.51 %0S:0.55 ZC:3 CZC:13 CE:215.44 e_ss:0.00 isStb:True #6/20 Type:FSF K1:5.00 K2:10.00 K3:50.00 K4:5.00 MSE:0.0728 Ts:4.34 Tr:4.51 %0S:0.55 ZC:3 CZC:11 CE:215.44 e_ss:0.00 isStb:True #7/20 Type:FSF K1:5.00 K2:10.00 K3:50.00 K4:5.00 MSE:0.0729 Ts:4.32 Tr:4.50 %0S:0.56 ZC:3 CZC:11 CE:200.39 e_ss:0.00 isStb:True #8/20 Type:FSF K1:5.50 K2:11.00 K3:55.00 K4:5.50 MSE:0.0728 Ts:4.33 Tr:4.50 %0S:0.55 ZC:3 CZC:11 CE:207.01 e_ss:0.00 isStb:True #9/20 Type:FSF K1:5.50 K2:10.00 K3:55.00 K4:5.50 MSE:0.0767 Ts:4.34 Tr:3.98 %0S:1.21 ZC:3 CZC:11 CE:205.91 e_ss:0.00 isStb:True #10/20 Type:FSF K1:5.00 K2:11.00 K3:52.50 K4:5.25 MSE:0.0767 Ts:4.96 Tr:5.21 %0S:0.05 ZC:2 CZC:12 CE:205.34 e_ss:0.00 isStb:True #11/20 Type:FSF K1:5.75 K2:9.50 K3:47.50 K4:5.75 MSE:0.0645 Ts:3.43 Tr:3.52 %0S:2.15 ZC:4 CZC:10 CE:202.02 e_ss:0.00 isStb:True #11/20 Type:FSF K1:5.50 K2:10.00 K3:50.00 K4:5.50 MSE:0.0645 Ts:3.43 Tr:3.98 %0S:2.15 ZC:4 CZC:10 CE:202.20 e_ss:0.00 isStb:True #12/20 Type:FSF K1:5.50 K2:10.00 K3:50.00 K4:5.50 MSE:0.0645 Ts:3.43 Tr:3.98 %0S:2.15 ZC:4 CZC:10 CE:202.20 e_ss:0.00 isStb:True #12/20 Type:FSF K1:5.50 K2:10.00 K3:50.00 K4:5.50 MSE:0.0684 Ts:3.84 Tr:3.98 </pre>
<pre>#3/20 Type:FSF K1:1.00 K2:20.00 K3:10.00 K4:1.00 MSE:1.2373 Ts:inf Tr:inf %0S:0.00 ZC:0 CZC:2 CE:638.64 e_ss:1.98 isStb:False #4/20 Type:FSF K1:5.00 K2:10.00 K3:50.00 K4:5.00 MSE:0.0728 Ts:4.34 Tr:4.51 %0S:0.55 ZC:3 CZC:13 CE:215.44 e_ss:0.00 isStb:True #5/20 Type:FSF K1:7.00 K2:15.00 K3:75.00 K4:7.00 MSE:0.0765 Ts:4.72 Tr:4.93 %0S:0.25 ZC:2 CZC:11 CE:191.14 e_ss:0.00 isStb:True #6/20 Type:FSF K1:5.00 K2:10.00 K3:50.00 K4:5.00 MSE:0.0728 Ts:4.34 Tr:4.51 %0S:0.55 ZC:3 CZC:13 CE:215.44 e_ss:0.00 isStb:True #6/20 Type:FSF K1:5.00 K2:10.00 K3:50.00 K4:5.00 MSE:0.0728 Ts:4.34 Tr:4.51 %0S:0.55 ZC:3 CZC:13 CE:215.44 e_ss:0.00 isStb:True #7/20 Type:FSF K1:6.00 K2:12.00 K3:60.00 K4:6.00 MSE:0.0729 Ts:4.32 Tr:4.50 %0S:0.56 ZC:3 CZC:11 CE:200.39 e_ss:0.00 isStb:True #8/20 Type:FSF K1:5.50 K2:11.00 K3:55.00 K4:5.50 MSE:0.0728 Ts:4.33 Tr:4.50 %0S:0.55 ZC:3 CZC:11 CE:207.01 e_ss:0.00 isStb:True #8/20 Type:FSF K1:5.50 K2:10.00 K3:50.00 K4:5.50 MSE:0.0684 Ts:3.84 Tr:3.98 %0S:1.21 ZC:3 CZC:11 CE:205.34 e_ss:0.00 isStb:True #10/20 Type:FSF K1:5.50 K2:11.00 K3:52.50 K4:5.25 MSE:0.0767 Ts:4.96 Tr:5.21 %0S:0.05 ZC:2 CZC:12 CE:205.34 e_ss:0.00 isStb:True #11/20 Type:FSF K1:5.50 K2:11.00 K3:52.50 K4:5.25 MSE:0.0684 Ts:3.43 Tr:3.52 %0S:2.15 ZC:4 CZC:10 CE:202.20 e_ss:0.00 isStb:True #11/20 Type:FSF K1:5.50 K2:10.00 K3:50.00 K4:5.50 MSE:0.0684 Ts:3.43 Tr:3.52 %0S:2.15 ZC:4 CZC:10 CE:202.20 e_ss:0.00 isStb:True #11/20 Type:FSF K1:5.50 K2:10.00 K3:50.00 K4:5.50 MSE:0.0684 Ts:3.84 Tr:3.98 %0S:2.15 ZC:4 CZC:10 CE:202.20 e_ss:0.00 isStb:True #12/20 Type:FSF K1:5.50 K2:10.00 K3:50.00 K4:5.50 MSE:0.0684 Ts:3.84 Tr:3.98 </pre>
<pre>%0S:0.00 ZC:0 CZC:2 CE:638.64 e_ss:1.98 isStb:False #4/20 Type:FSF K1:5.00 K2:10.00 K3:50.00 K4:5.00 MSE:0.0728 Ts:4.34 Tr:4.51 %0S:0.55 ZC:3 CZC:13 CE:215.44 e_ss:0.00 isStb:True #5/20 Type:FSF K1:7.00 K2:15.00 K3:75.00 K4:7.00 MSE:0.0765 Ts:4.72 Tr:4.93 %0S:0.25 ZC:2 CZC:11 CE:191.14 e_ss:0.00 isStb:True #6/20 Type:FSF K1:5.00 K2:10.00 K3:50.00 K4:5.00 MSE:0.0728 Ts:4.34 Tr:4.51 %0S:0.55 ZC:3 CZC:13 CE:215.44 e_ss:0.00 isStb:True #6/20 Type:FSF K1:5.00 K2:10.00 K3:50.00 K4:5.00 MSE:0.0729 Ts:4.32 Tr:4.51 %0S:0.55 ZC:3 CZC:13 CE:215.44 e_ss:0.00 isStb:True #7/20 Type:FSF K1:6.00 K2:12.00 K3:60.00 K4:6.00 MSE:0.0729 Ts:4.32 Tr:4.50 %0S:0.56 ZC:3 CZC:11 CE:200.39 e_ss:0.00 isStb:True #8/20 Type:FSF K1:5.50 K2:11.00 K3:55.00 K4:5.50 MSE:0.0728 Ts:4.33 Tr:4.50 %0S:0.55 ZC:3 CZC:11 CE:207.01 e_ss:0.00 isStb:True #9/20 Type:FSF K1:5.50 K2:10.00 K3:50.00 K4:5.50 MSE:0.0767 Ts:4.38 Tr:3.98 %0S:1.21 ZC:3 CZC:11 CE:205.91 e_ss:0.00 isStb:True #10/20 Type:FSF K1:5.00 K2:11.00 K3:52.50 K4:5.25 MSE:0.0767 Ts:4.96 Tr:5.21 %0S:0.05 ZC:2 CZC:12 CE:205.34 e_ss:0.00 isStb:True #11/20 Type:FSF K1:5.75 K2:9.50 K3:47.50 K4:5.75 MSE:0.0645 Ts:3.43 Tr:3.52 %0S:2.15 ZC:4 CZC:10 CE:202.20 e_ss:0.00 isStb:True #11/20 Type:FSF K1:5.50 K2:10.00 K3:50.00 K4:5.50 MSE:0.0645 Ts:3.43 Tr:3.98 %0S:2.15 ZC:4 CZC:10 CE:202.20 e_ss:0.00 isStb:True #11/20 Type:FSF K1:5.50 K2:10.00 K3:50.00 K4:5.50 MSE:0.0645 Ts:3.43 Tr:3.52 %0S:2.15 ZC:4 CZC:10 CE:202.20 e_ss:0.00 isStb:True #12/20 Type:FSF K1:5.50 K2:10.00 K3:50.00 K4:5.50 MSE:0.0684 Ts:3.84 Tr:3.98 </pre>
<pre>#4/20 Type:FSF K1:5.00 K2:10.00 K3:50.00 K4:5.00 MSE:0.0728 Ts:4.34 Tr:4.51 %0S:0.55 ZC:3 CZC:13 CE:215.44 e_ss:0.00 isStb:True #5/20 Type:FSF K1:7.00 K2:15.00 K3:75.00 K4:7.00 MSE:0.0765 Ts:4.72 Tr:4.93 %0S:0.25 ZC:2 CZC:11 CE:191.14 e_ss:0.00 isStb:True #6/20 Type:FSF K1:5.00 K2:10.00 K3:50.00 K4:5.00 MSE:0.0728 Ts:4.34 Tr:4.51 %0S:0.55 ZC:3 CZC:13 CE:215.44 e_ss:0.00 isStb:True #7/20 Type:FSF K1:6.00 K2:12.00 K3:60.00 K4:6.00 MSE:0.0729 Ts:4.32 Tr:4.50 %0S:0.56 ZC:3 CZC:11 CE:200.39 e_ss:0.00 isStb:True #8/20 Type:FSF K1:5.50 K2:11.00 K3:55.00 K4:5.50 MSE:0.0728 Ts:4.33 Tr:4.50 %0S:0.55 ZC:3 CZC:11 CE:207.01 e_ss:0.00 isStb:True #8/20 Type:FSF K1:5.50 K2:10.00 K3:55.00 K4:5.50 MSE:0.0684 Ts:3.84 Tr:3.98 %0S:1.21 ZC:3 CZC:11 CE:205.34 e_ss:0.00 isStb:True #10/20 Type:FSF K1:5.75 K2:10.00 K3:52.50 K4:5.75 MSE:0.0767 Ts:4.96 Tr:5.21 %0S:0.05 ZC:2 CZC:12 CE:205.34 e_ss:0.00 isStb:True #11/20 Type:FSF K1:5.75 K2:9.50 K3:47.50 K4:5.75 MSE:0.0645 Ts:3.43 Tr:3.52 %0S:2.15 ZC:4 CZC:10 CE:202.20 e_ss:0.00 isStb:True #12/20 Type:FSF K1:5.50 K2:10.00 K3:50.00 K4:5.75 MSE:0.0644 Ts:3.84 Tr:3.98 %0S:2.15 ZC:4 CZC:10 CE:202.20 e_ss:0.00 isStb:True</pre>
<pre>%0S:0.55 ZC:3 CZC:13 CE:215.44 e_ss:0.00 isStb:True #5/20 Type:FSF K1:7.00 K2:15.00 K3:75.00 K4:7.00 MSE:0.0765 Ts:4.72 Tr:4.93 %0S:0.25 ZC:2 CZC:11 CE:191.14 e_ss:0.00 isStb:True #6/20 Type:FSF K1:5.00 K2:10.00 K3:50.00 K4:5.00 MSE:0.0728 Ts:4.34 Tr:4.51 %0S:0.55 ZC:3 CZC:13 CE:215.44 e_ss:0.00 isStb:True #7/20 Type:FSF K1:6.00 K2:12.00 K3:60.00 K4:6.00 MSE:0.0729 Ts:4.32 Tr:4.50 %0S:0.56 ZC:3 CZC:11 CE:200.39 e_ss:0.00 isStb:True #8/20 Type:FSF K1:5.50 K2:11.00 K3:55.00 K4:5.50 MSE:0.0728 Ts:4.33 Tr:4.50 %0S:0.55 ZC:3 CZC:11 CE:207.01 e_ss:0.00 isStb:True #9/20 Type:FSF K1:5.50 K2:10.00 K3:50.00 K4:5.50 MSE:0.0684 Ts:3.84 Tr:3.98 %0S:1.21 ZC:3 CZC:11 CE:205.91 e_ss:0.00 isStb:True #10/20 Type:FSF K1:5.00 K2:11.00 K3:52.50 K4:5.25 MSE:0.0767 Ts:4.96 Tr:5.21 %0S:0.05 ZC:2 CZC:12 CE:205.34 e_ss:0.00 isStb:True #11/20 Type:FSF K1:5.75 K2:9.50 K3:47.50 K4:5.75 MSE:0.0645 Ts:3.43 Tr:3.52 %0S:2.15 ZC:4 CZC:10 CE:202.20 e_ss:0.00 isStb:True #12/20 Type:FSF K1:5.50 K2:10.00 K3:50.00 K4:5.50 MSE:0.0684 Ts:3.84 Tr:3.98 %0S:2.15 ZC:4 CZC:10 CE:202.20 e_ss:0.00 isStb:True</pre>
<pre>#5/20 Type:FSF K1:7.00 K2:15.00 K3:75.00 K4:7.00 MSE:0.0765 Ts:4.72 Tr:4.93 %0S:0.25 ZC:2 CZC:11 CE:191.14 e_ss:0.00 isStb:True #6/20 Type:FSF K1:5.00 K2:10.00 K3:50.00 K4:5.00 MSE:0.0728 Ts:4.34 Tr:4.51 %0S:0.55 ZC:3 CZC:13 CE:215.44 e_ss:0.00 isStb:True #7/20 Type:FSF K1:6.00 K2:12.00 K3:60.00 K4:6.00 MSE:0.0729 Ts:4.32 Tr:4.50 %0S:0.56 ZC:3 CZC:11 CE:200.39 e_ss:0.00 isStb:True #8/20 Type:FSF K1:5.50 K2:11.00 K3:55.00 K4:5.50 MSE:0.0728 Ts:4.33 Tr:4.50 %0S:0.55 ZC:3 CZC:11 CE:207.01 e_ss:0.00 isStb:True #9/20 Type:FSF K1:5.50 K2:10.00 K3:50.00 K4:5.50 MSE:0.0684 Ts:3.84 Tr:3.98 %0S:1.21 ZC:3 CZC:11 CE:205.91 e_ss:0.00 isStb:True #10/20 Type:FSF K1:5.00 K2:11.00 K3:52.50 K4:5.25 MSE:0.0767 Ts:4.96 Tr:5.21 %0S:0.05 ZC:2 CZC:12 CE:205.34 e_ss:0.00 isStb:True #11/20 Type:FSF K1:5.75 K2:9.50 K3:47.50 K4:5.75 MSE:0.0645 Ts:3.43 Tr:3.52 %0S:2.15 ZC:4 CZC:10 CE:202.20 e_ss:0.00 isStb:True #12/20 Type:FSF K1:5.50 K2:10.00 K3:50.00 K4:5.50 MSE:0.0644 Ts:3.84 Tr:3.98 %0S:2.15 ZC:4 CZC:10 CE:202.20 e_ss:0.00 isStb:True #12/20 Type:FSF K1:5.50 K2:10.00 K3:50.00 K4:5.50 MSE:0.0645 Ts:3.43 Tr:3.52 %0S:2.15 ZC:4 CZ:10 CE:202.20 e_ss:0.00 isStb:True</pre>
<pre>%US:0.25 ZC:2 CZC:11 CE:191.14 e_ss:0.00 isStb:True #6/20 Type:FSF K1:5.00 K2:10.00 K3:50.00 K4:5.00 MSE:0.0728 Ts:4.34 Tr:4.51 %US:0.55 ZC:3 CZC:13 CE:215.44 e_ss:0.00 isStb:True #7/20 Type:FSF K1:6.00 K2:12.00 K3:60.00 K4:6.00 MSE:0.0729 Ts:4.32 Tr:4.50 %US:0.56 ZC:3 CZC:11 CE:200.39 e_ss:0.00 isStb:True #8/20 Type:FSF K1:5.50 K2:11.00 K3:55.00 K4:5.50 MSE:0.0728 Ts:4.33 Tr:4.50 %US:0.55 ZC:3 CZC:11 CE:207.01 e_ss:0.00 isStb:True #9/20 Type:FSF K1:5.50 K2:10.00 K3:50.00 K4:5.50 MSE:0.0684 Ts:3.84 Tr:3.98 %US:1.21 ZC:3 CZC:11 CE:205.91 e_ss:0.00 isStb:True #10/20 Type:FSF K1:5.00 K2:11.00 K3:52.50 K4:5.25 MSE:0.0767 Ts:4.96 Tr:5.21 %US:0.05 ZC:2 CZC:12 CE:205.34 e_ss:0.00 isStb:True #11/20 Type:FSF K1:5.75 K2:9.50 K3:47.50 K4:5.75 MSE:0.0645 Ts:3.43 Tr:3.52 %US:2.15 ZC:4 CZC:10 CE:202.20 e_ss:0.00 isStb:True #12/20 Type:FSF K1:5.50 K2:10.00 K3:50.00 K4:5.50 MSE:0.0644 Ts:3.84 Tr:3.98 %US:2.15 ZC:4 CZ:10 CE:202.20 e_ss:0.00 isStb:True #12/20 Type:FSF K1:5.50 K2:10.00 K3:50.00 K4:5.50 MSE:0.0644 Ts:3.84 Tr:3.98 </pre>
<pre>#6/20 Type:FSF K1:5.00 K2:10.00 K3:50.00 K4:5.00 MSE:0.0728 Ts:4.34 Tr:4.51 %0S:0.55 ZC:3 CZC:13 CE:215.44 e_ss:0.00 isStb:True #7/20 Type:FSF K1:6.00 K2:12.00 K3:60.00 K4:6.00 MSE:0.0729 Ts:4.32 Tr:4.50 %0S:0.56 ZC:3 CZC:11 CE:200.39 e_ss:0.00 isStb:True #8/20 Type:FSF K1:5.50 K2:11.00 K3:55.00 K4:5.50 MSE:0.0728 Ts:4.33 Tr:4.50 %0S:0.55 ZC:3 CZC:11 CE:207.01 e_ss:0.00 isStb:True #9/20 Type:FSF K1:5.50 K2:10.00 K3:50.00 K4:5.50 MSE:0.0684 Ts:3.84 Tr:3.98 %0S:1.21 ZC:3 CZC:11 CE:205.91 e_ss:0.00 isStb:True #10/20 Type:FSF K1:5.00 K2:11.00 K3:52.50 K4:5.25 MSE:0.0767 Ts:4.96 Tr:5.21 %0S:0.05 ZC:2 CZC:12 CE:205.34 e_ss:0.00 isStb:True #11/20 Type:FSF K1:5.75 K2:9.50 K3:47.50 K4:5.75 MSE:0.0645 Ts:3.43 Tr:3.52 %0S:2.15 ZC:4 CZC:10 CE:202.20 e_ss:0.00 isStb:True #12/20 Type:FSF K1:5.50 K2:10.00 K3:50.00 K4:5.50 MSE:0.0684 Ts:3.84 Tr:3.98 </pre>
<pre>%US:0.55 ZC:3 CZC:13 CE:215.44 e_ss:0.00 isStb:True #7/20 Type:FSF K1:6.00 K2:12.00 K3:60.00 K4:6.00 MSE:0.0729 Ts:4.32 Tr:4.50 %US:0.56 ZC:3 CZC:11 CE:200.39 e_ss:0.00 isStb:True #8/20 Type:FSF K1:5.50 K2:11.00 K3:55.00 K4:5.50 MSE:0.0728 Ts:4.33 Tr:4.50 %US:0.55 ZC:3 CZC:11 CE:207.01 e_ss:0.00 isStb:True #9/20 Type:FSF K1:5.50 K2:10.00 K3:50.00 K4:5.50 MSE:0.0684 Ts:3.84 Tr:3.98 %US:1.21 ZC:3 CZC:11 CE:205.91 e_ss:0.00 isStb:True #10/20 Type:FSF K1:5.00 K2:11.00 K3:52.50 K4:5.25 MSE:0.0767 Ts:4.96 Tr:5.21 %US:0.05 ZC:2 CZC:12 CE:205.34 e_ss:0.00 isStb:True #11/20 Type:FSF K1:5.75 K2:9.50 K3:47.50 K4:5.75 MSE:0.0645 Ts:3.43 Tr:3.52 %US:2.15 ZC:4 CZC:10 CE:202.20 e_ss:0.00 isStb:True #12/20 Type:FSF K1:5.50 K2:10.00 K3:50.00 K4:5.50 MSE:0.0684 Ts:3.84 Tr:3.98 </pre>
<pre>#7/20 Type:FSF K1:6.00 K2:12.00 K3:60.00 K4:6.00 MSE:0.0729 Ts:4.32 Tr:4.50 %0S:0.56 ZC:3 CZC:11 CE:200.39 e_ss:0.00 isStb:True #8/20 Type:FSF K1:5.50 K2:11.00 K3:55.00 K4:5.50 MSE:0.0728 Ts:4.33 Tr:4.50 %0S:0.55 ZC:3 CZC:11 CE:207.01 e_ss:0.00 isStb:True #9/20 Type:FSF K1:5.50 K2:10.00 K3:50.00 K4:5.50 MSE:0.0684 Ts:3.84 Tr:3.98 %0S:1.21 ZC:3 CZC:11 CE:205.91 e_ss:0.00 isStb:True #10/20 Type:FSF K1:5.00 K2:11.00 K3:52.50 K4:5.25 MSE:0.0767 Ts:4.96 Tr:5.21 %0S:0.05 ZC:2 CZC:12 CE:205.34 e_ss:0.00 isStb:True #11/20 Type:FSF K1:5.75 K2:9.50 K3:47.50 K4:5.75 MSE:0.0645 Ts:3.43 Tr:3.52 %0S:2.15 ZC:4 CZC:10 CE:202.20 e_ss:0.00 isStb:True #12/20 Type:FSF K1:5.50 K2:10.00 K3:50.00 K4:5.50 MSE:0.0684 Ts:3.84 Tr:3.98 </pre>
<pre>%US:0.56 ZC:3 CZC:11 CE:200.39 e_ss:0.00 isStb:True #8/20 Type:FSF K1:5.50 K2:11.00 K3:55.00 K4:5.50 MSE:0.0728 Ts:4.33 Tr:4.50 %US:0.55 ZC:3 CZC:11 CE:207.01 e_ss:0.00 isStb:True #9/20 Type:FSF K1:5.50 K2:10.00 K3:50.00 K4:5.50 MSE:0.0684 Ts:3.84 Tr:3.98 %US:1.21 ZC:3 CZC:11 CE:205.91 e_ss:0.00 isStb:True #10/20 Type:FSF K1:5.00 K2:11.00 K3:52.50 K4:5.25 MSE:0.0767 Ts:4.96 Tr:5.21 %US:0.05 ZC:2 CZC:12 CE:205.34 e_ss:0.00 isStb:True #11/20 Type:FSF K1:5.75 K2:9.50 K3:47.50 K4:5.75 MSE:0.0645 Ts:3.43 Tr:3.52 %US:2.15 ZC:4 CZC:10 CE:202.20 e_ss:0.00 isStb:True #12/20 Type:FSF K1:5.50 K2:10.00 K3:50.00 K4:5.50 MSE:0.0684 Ts:3.84 Tr:3.98 </pre>
<pre>#8/20 Type:FSF K1:5.50 K2:11.00 K3:55.00 K4:5.50 MSE:0.0728 Ts:4.33 Tr:4.50 %0S:0.55 ZC:3 CZC:11 CE:207.01 e_ss:0.00 isStb:True #9/20 Type:FSF K1:5.50 K2:10.00 K3:50.00 K4:5.50 MSE:0.0684 Ts:3.84 Tr:3.98 %0S:1.21 ZC:3 CZC:11 CE:205.91 e_ss:0.00 isStb:True #10/20 Type:FSF K1:5.00 K2:11.00 K3:52.50 K4:5.25 MSE:0.0767 Ts:4.96 Tr:5.21 %0S:0.05 ZC:2 CZC:12 CE:205.34 e_ss:0.00 isStb:True #11/20 Type:FSF K1:5.75 K2:9.50 K3:47.50 K4:5.75 MSE:0.0645 Ts:3.43 Tr:3.52 %0S:2.15 ZC:4 CZC:10 CE:202.20 e_ss:0.00 isStb:True #12/20 Type:FSF K1:5.50 K2:10.00 K3:50.00 K4:5.50 MSE:0.0684 Ts:3.84 Tr:3.98 </pre>
<pre>%US:0.55 ZC:3 CZC:11 CE:207.01 e_ss:0.00 isStb:True #9/20 Type:FSF K1:5.50 K2:10.00 K3:50.00 K4:5.50 MSE:0.0684 Ts:3.84 Tr:3.98 %US:1.21 ZC:3 CZC:11 CE:205.91 e_ss:0.00 isStb:True #10/20 Type:FSF K1:5.00 K2:11.00 K3:52.50 K4:5.25 MSE:0.0767 Ts:4.96 Tr:5.21 %US:0.05 ZC:2 CZC:12 CE:205.34 e_ss:0.00 isStb:True #11/20 Type:FSF K1:5.75 K2:9.50 K3:47.50 K4:5.75 MSE:0.0645 Ts:3.43 Tr:3.52 %US:2.15 ZC:4 CZC:10 CE:202.20 e_ss:0.00 isStb:True #12/20 Type:FSF K1:5.50 K2:10.00 K3:50.00 K4:5.50 MSE:0.0684 Ts:3.84 Tr:3.98 </pre>
<pre>#9/20 Type:FSF K1:5.50 K2:10.00 K3:50.00 K4:5.50 MSE:0.0684 Ts:3.84 Tr:3.98 %0S:1.21 ZC:3 CZC:11 CE:205.91 e_ss:0.00 isStb:True #10/20 Type:FSF K1:5.00 K2:11.00 K3:52.50 K4:5.25 MSE:0.0767 Ts:4.96 Tr:5.21 %0S:0.05 ZC:2 CZC:12 CE:205.34 e_ss:0.00 isStb:True #11/20 Type:FSF K1:5.75 K2:9.50 K3:47.50 K4:5.75 MSE:0.0645 Ts:3.43 Tr:3.52 %0S:2.15 ZC:4 CZC:10 CE:202.20 e_ss:0.00 isStb:True #12/20 Type:FSF K1:5.50 K2:10.00 K3:50.00 K4:5.50 MSE:0.0684 Ts:3.84 Tr:3.98 </pre>
<pre>%US:1.21 ZC:3 CZC:11 CE:205.91 e_ss:0.00 isStb:True #10/20 Type:FSF K1:5.00 K2:11.00 K3:52.50 K4:5.25 MSE:0.0767 Ts:4.96 Tr:5.21 %US:0.05 ZC:2 CZC:12 CE:205.34 e_ss:0.00 isStb:True #11/20 Type:FSF K1:5.75 K2:9.50 K3:47.50 K4:5.75 MSE:0.0645 Ts:3.43 Tr:3.52 %US:2.15 ZC:4 CZC:10 CE:202.20 e_ss:0.00 isStb:True #12/20 Type:FSF K1:5.50 K2:10.00 K3:50.00 K4:5.50 MSE:0.0684 Ts:3.84 Tr:3.98 </pre>
<pre>#10/20 Type:FSF K1:5.00 K2:11.00 K3:52.50 K4:5.25 MSE:0.0767 Ts:4.96 Tr:5.21 %0S:0.05 ZC:2 CZC:12 CE:205.34 e_ss:0.00 isStb:True #11/20 Type:FSF K1:5.75 K2:9.50 K3:47.50 K4:5.75 MSE:0.0645 Ts:3.43 Tr:3.52 %0S:2.15 ZC:4 CZC:10 CE:202.20 e_ss:0.00 isStb:True #12/20 Type:FSF K1:5.50 K2:10.00 K3:50.00 K4:5.50 MSE:0.0684 Ts:3.84 Tr:3.98 </pre>
%OS:0.05 ZC:2 CZC:12 CE:205.34 e_ss:0.00 isStb:True #11/20 Type:FSF K1:5.75 K2:9.50 K3:47.50 K4:5.75 MSE:0.0645 Ts:3.43 Tr:3.52 %OS:2.15 ZC:4 CZC:10 CE:202.20 e_ss:0.00 isStb:True #12/20 Type:FSF K1:5.50 K2:10.00 K3:50.00 K4:5.50 MSE:0.0684 Ts:3.84 Tr:3.98
<pre>#11/20 Type:FSF K1:5.75 K2:9.50 K3:47.50 K4:5.75 MSE:0.0645 Ts:3.43 Tr:3.52 %OS:2.15 ZC:4 CZC:10 CE:202.20 e_ss:0.00 isStb:True #12/20 Type:FSF K1:5.50 K2:10.00 K3:50.00 K4:5.50 MSE:0.0684 Ts:3.84 Tr:3.98 </pre>
%OS:2.15 ZC:4 CZC:10 CE:202.20 e_ss:0.00 isStb:True #12/20 Type:FSF K1:5.50 K2:10.00 K3:50.00 K4:5.50 MSE:0.0684 Ts:3.84 Tr:3.98
#12/20 Type:FSF K1:5.50 K2:10.00 K3:50.00 K4:5.50 MSE:0.0684 Ts:3.84 Tr:3.98
#13/20 Type:FSF K1:6.00 K2:12.00 K3:45.00 K4:6.00 MSE:0.0687 Ts:4.76 Tr:5.05
%DS:0.00 ZC:0 CZC:9 CE:228.26 e_ss:0.00 isStb:True
#14/20 Type:FSF K1:5.50 K2:13.00 K3:50.00 K4:5.25 MSE:0.0781 Ts:5.85 Tr:6.24
%DS:0.00 ZC:0 CZC:13 CE:255.42 e_ss:0.00 isStb:True
=== TERMINATOR DECISION: TERMINATE_SUCCESS ===
Reasoning: All target metrics (MSE, settling time, and overshoot) have been met or exceeded.
The system is stable with no oscillations, as indicated by zero zero_crossings. Despite
parameters not being fully converged, the performance is satisfactory, and further iterations
may not yield significant improvements. The critic's strategy was to EXPLORE, but since all
targets are met, termination is justified.
✓ Scenario 1 completed successfully!

System

=== 🖽 DESIGNING SCENARIO ===

🖽 LLMScenarist Prompt

System: You are the SCENARIST in a control system optimization framework. Your task is to design a test scenario for the ball and beam system to evaluate the selected controller's performance under specific conditions.

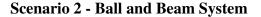
SYSTEM: Ball and Beam System
DESCRIPTION: A ball rolling on a beam where the control input is the angular acceleration of
the beam. The goal is to stabilize the ball at a desired position along the beam.
SELECTED CONTROLLER:
- Type: FSF

```
- Parameters: {K1: 7.8775, K2: 12.2525, K3: 48.7525, K4: 7.8775}
```

```
YOUR TASK:
Design a scenario with initial conditions, randomness level, parameter uncertainty, and
disturbance level. Ensure the scenario tests the controller's ability to handle nominal
conditions for intermediate evaluation.
Required JSON format:
{
    "id": "Scenario identifier",
    "initial_condition_range": [float, float],
    "randomness_level": float,
    "disturbance_level": float,
    "param_uncertainty": float,
    "reasoning": "Explanation of scenario design choices"
}
```

E LLMScenarist Response

```
{
  "id": "II",
  "initial_condition_range": [
    1.0,
    1.0
],
  "randomness_level": 0.01,
  "disturbance_level": 1.0,
  "param_uncertainty": 0.0
}
```



Iteration 1-5

%OS:3.44 | ZC:691 | CZC:220 | CE:1422.49 | e_ss:0.00 | isStb:True === ■ TERMINATOR DECISION: TERMINATE_SUCCESS === Reasoning: The current iteration has met all target metrics with MSE (0.0661) below 0.2, settling time (4.18s) below 6.0s, and overshoot (3.44) below 5.0. The system is stable, and the minimum required iterations (5) have been reached. However, the high zero crossings (691) and control effort (1422.49) suggest some oscillatory behavior. Despite this, the primary metrics are successfully met, and the system is stable, leading to a TERMINATE_SUCCESS decision.

✓ Scenario 2 completed successfully!

🗘 System

=== 🖽 DESIGNING SCENARIO ===

🗄 LLMScenarist Prompt

```
System: You are the SCENARIST in a control system optimization framework. Your task is to
design a test scenario for the ball and beam system to evaluate the selected controller's
performance under specific conditions.
SYSTEM: Ball and Beam System
DESCRIPTION: A ball rolling on a beam where the control input is the angular acceleration of
the beam. The goal is to stabilize the ball at a desired position along the beam.
SELECTED CONTROLLER:
- Type: FSF
- Parameters: {K1: 6.2525, K2: 9.7525, K3: 35.0025, K4: 6.7525}
YOUR TASK:
Design a scenario with initial conditions, randomness level, parameter uncertainty, and
disturbance level. Ensure the scenario tests the controller's ability to handle nominal
conditions for advanced evaluation.
Required JSON format:
{
     "id": "Scenario identifier"
     "initial_condition_range": [float, float],
     "randomness_level": float,
     "disturbance_level": float,
     "param_uncertainty": float,
     "reasoning": "Explanation of scenario design choices"
}
```

🗄 LLMScenarist Response

```
{
   "id": "III",
   "initial_condition_range": [
        1.0,
        1.0
   ],
   "randomness_level": 0.0,
   "disturbance_level": 0.0,
   "param_uncertainty": 0.2
}
```

Scenario 3 - Ball and Beam System

Iteration 1-20

System

=== 🗘 SELECTING CONTROLLER FOR SCENARIO 3 === Selected Controller: FSF | Params: {'K1': 6.2525, 'K2': 9.7525, 'K3': 35.0025, 'K4': 6.7525, 'reasoning': 'Initial midpoint values for FSF'} === 🖽 DESIGNING SCENARIO LEVEL 3/3 === Scenario III: IC Range [1.0, 1.0] #1/20 | Type:FSF | K1:0.01 | K2:0.01 | K3:0.01 | K4:0.01 | MSE:0.6388 | Ts:inf | Tr:4.36 | %OS:99.83 | ZC:1 | CZC:1 | CE:4.58 | e_ss:1.00 | isStb:False #2/20 | Type:FSF | K1:0.01 | K2:5.00 | K3:30.00 | K4:0.01 | MSE:1.1358 | Ts:inf | Tr:inf | %OS:0.00 | ZC:0 | CZC:18 | CE:1259.41 | e_ss:2.00 | isStb:False #3/20 | Type:FSF | K1:5.00 | K2:7.00 | K3:10.00 | K4:5.00 | MSE:0.3911 | Ts:inf | Tr:1.57 | %OS:57.80 | ZC:4 | CZC:4 | CE:1541.50 | e_ss:1.95 | isStb:False #4/20 | Type:FSF | K1:6.00 | K2:4.00 | K3:8.00 | K4:6.00 | MSE:0.5734 | Ts:inf | Tr:1.30 | %OS:98.72 | ZC:1 | CZC:2 | CE:306.94 | e_ss:0.99 | isStb:False #5/20 | Type:FSF | K1:7.00 | K2:3.00 | K3:12.00 | K4:7.00 | MSE:0.5727 | Ts:inf | Tr:1.30 | %OS:98.95 | ZC:1 | CZC:2 | CE:267.96 | e_ss:0.99 | isStb:False #6/20 | Type:FSF | K1:5.50 | K2:5.00 | K3:9.00 | K4:5.50 | MSE:0.5024 | Ts:inf | Tr:1.36 | %OS:98.55 | ZC:3 | CZC:4 | CE:1021.09 | e ss:0.99 | isStb:False #7/20 | Type:FSF | K1:7.50 | K2:6.00 | K3:10.50 | K4:6.50 | MSE:0.6549 | Ts:inf | Tr:1.30 | %OS:96.26 | ZC:3 | CZC:3 | CE:1259.36 | e_ss:0.96 | isStb:False #8/20 | Type:FSF | K1:4.00 | K2:10.00 | K3:5.00 | K4:5.00 | MSE:0.7474 | Ts:inf | Tr:inf | %OS:0.00 | ZC:0 | CZC:2 | CE:827.11 | e_ss:1.98 | isStb:False #9/20 | Type:FSF | K1:4.00 | K2:5.00 | K3:60.00 | K4:3.00 | MSE:0.0807 | Ts:10.94 | Tr:3.21 | %OS:23.61 | ZC:4 | CZC:21 | CE:280.63 | e_ss:0.00 | isStb:True #10/20 | Type:FSF | K1:4.50 | K2:6.00 | K3:50.00 | K4:4.00 | MSE:0.0692 | Ts:6.64 | Tr:3.02 | %OS:15.14 | ZC:4 | CZC:14 | CE:219.79 | e_ss:0.00 | isStb:True #11/20 | Type:FSF | K1:5.00 | K2:5.50 | K3:55.00 | K4:3.50 | MSE:0.0704 | Ts:9.15 | Tr:2.78 | %OS:22.85 | ZC:5 | CZC:16 | CE:285.77 | e_ss:0.00 | isStb:True #12/20 | Type:FSF | K1:5.50 | K2:6.00 | K3:52.50 | K4:4.00 | MSE:0.0658 | Ts:6.14 | Tr:2.65 | %OS:20.50 | ZC:5 | CZC:14 | CE:266.87 | e_ss:0.00 | isStb:True #13/20 | Type:FSF | K1:6.00 | K2:6.00 | K3:50.00 | K4:4.00 | MSE:0.0627 | Ts:5.73 | Tr:2.48 | %OS:21.43 | ZC:5 | CZC:15 | CE:292.94 | e_ss:0.00 | isStb:True #14/20 | Type:FSF | K1:5.50 | K2:6.50 | K3:55.00 | K4:4.00 | MSE:0.0668 | Ts:6.32 | Tr:2.79 | %OS:17.90 | ZC:5 | CZC:14 | CE:271.22 | e_ss:0.00 | isStb:True #15/20 | Type:FSF | K1:5.00 | K2:6.50 | K3:52.50 | K4:4.50 | MSE:0.0676 | Ts:6.44 | Tr:2.93 | %OS:15.19 | ZC:4 | CZC:14 | CE:210.39 | e_ss:0.00 | isStb:True #16/20 | Type:FSF | K1:5.50 | K2:6.25 | K3:51.25 | K4:4.25 | MSE:0.0648 | Ts:6.07 | Tr:2.68 | %OS:18.36 | ZC:5 | CZC:14 | CE:248.83 | e_ss:0.00 | isStb:True #17/20 | Type:FSF | K1:5.75 | K2:6.25 | K3:50.25 | K4:4.00 | MSE:0.0634 | Ts:5.89 | Tr:2.60 | %OS:18.72 | ZC:5 | CZC:15 | CE:284.27 | e_ss:0.00 | isStb:True #18/20 | Type:FSF | K1:6.00 | K2:6.00 | K3:50.00 | K4:4.00 | MSE:0.0627 | Ts:5.73 | Tr:2.48 | %OS:21.43 | ZC:5 | CZC:15 | CE:292.94 | e_ss:0.00 | isStb:True #19/20 | Type:FSF | K1:6.00 | K2:6.00 | K3:45.00 | K4:4.50 | MSE:0.0597 | Ts:5.40 | Tr:2.37 | %OS:19.71 | ZC:6 | CZC:13 | CE:255.07 | e_ss:0.00 | isStb:True #20/20 | Type:FSF | K1:6.00 | K2:6.00 | K3:47.50 | K4:4.75 | MSE:0.0612 | Ts:5.54 | Tr:2.40 | %OS:21.09 | ZC:5 | CZC:11 | CE:235.43 | e_ss:0.00 | isStb:True

LLMTerminator Prompt
System: You are the TERMINATOR in an ACTOR-CRITIC parameter optimization loop. Your task is to judge whether to continue or terminate the optimization process for controller parameters. Your role is to analyze control system performance metrics, trends, and provide termination decisions in JSON format.
 Key responsibilities: Analyze current performance metrics against target metrics Consider performance trends and improvement patterns Evaluate controller stability and oscillation characteristics Make informed decisions about when to terminate optimization Always respond in valid JSON format
Decision types: - TERMINATE_SUCCESS: Target metrics achieved and controller is stable/non-oscillatory - TERMINATE_REDESIGN: Progress stalled and sufficient iterations attempted - CONTINUE: Continue optimization process
 Critical guidelines: Prioritize stability and smoothness alongside accuracy Avoid oscillatory controllers (high zero_crossings indicates chattering) Consider ALL metrics, not just MSE, settling time, and overshoot Require minimum iterations before allowing termination Require convergence of parameter selection and metrics before allowing successful termination Always format responses as valid JSON
 There are other agents that collaborate in this loop. 1 - The ACTOR is in charge of selecting controller parameters. You need to give it the chance to EXPLORE different parameters, as well as letting it EXPLOIT around its best-performing parameters. 2 - The CRITIC guides whether to EXPLORE diverse parameter regions or EXPLOIT the current or best-performing parameters. For EXPLORE, we need to test a wide range of values within the permissible ranges, particularly near the boundaries in the early iterations, to identify new optimal configurations. For EXPLOIT, we need to observe the effect of applying small, precise adjustments to the current or best parameters to enhance stability, reduce error, or improve settling time. Based on the current iteration and maximum iterations, we need to move towards EXPLOIT rather
than EXPLORE. You must respond with valid JSON containing your analysis and recommendations.
User: Analyze the following control system optimization and decide whether to continue or terminate:
SYSTEM DESCRIPTION: A ball rolling on a beam where the control input is the angular acceleration of the beam. The goal is to stabilize the ball at a desired position along the beam. States: [ball_position, ball_velocity, beam_angle, beam_angular_velocity] Control input: beam_angular_acceleration (theta)
CURRENT PROGRESS: - Current iteration: 20 out of 20 maximum iterations - Controller type: FSF - Minimum required iterations before termination: 5
TARGET METRICS: - MSE target: 0.200000 - Settling time target: 6.00s - Overshoot target: 5.0000
CURRENT METRICS:

```
- MSE: 0.061170 (SUCCESS)
- Settling time: 5.54s (SUCCESS)
- Overshoot: 21.0940 (NOT YET)
- System stable: Yes
- Zero crossings: 5 (Lower is better - indicates fewer oscillations)
- Control effort: 235.4335 (Lower is better - indicates efficient control)
- Control zero crossings: 11 (Lower is better - indicates smoother control)
LLMTerminator Response
{
     "decision": "CONTINUE",
     "reasoning": "While the system has achieved the target MSE and settling
         time, the overshoot is significantly above the target. The parameters
         have not yet converged, and the overshoot trend is concerning.
        Continuing allows further exploration to address these issues.",
     "recommendations": "The actor should focus on adjusting parameters to
        reduce overshoot, possibly by exploring different K3 and K4 values to
         improve damping and stability."
}
😂 System
=== O Reached max iterations (20) ===
LLMJuror Prompt
System:
You are an expert control systems engineer specializing in parameter optimization for control
systems. Your role is to evaluate the progress of parameter exploration for various controller
types (PID, LQR, etc.) and make informed decisions about whether to continue exploration in
the current parameter space or shift to a new range.
Your expertise includes:
- Understanding parameter sensitivity and coupling effects in control systems
- Recognizing when parameter exploration has reached diminishing returns
- Identifying promising regions of parameter space based on performance trends
- Balancing exploration vs exploitation in parameter optimization
You must respond ONLY in valid JSON format with the exact structure specified in the user
prompt. Do not include any additional text, explanations, or markdown formatting outside the
JSON response.
User: Analyze the following parameter exploration data for a FSF controller and make a
decision:
CURRENT PARAMETER RANGES:
ſ
  "K1": [0.01, 12.495],
"K2": [0.01, 19.495],
  "K3": [0.01, 69.995],
"K4": [0.01, 13.495]
}
PARAMETER EXPLORATION STATISTICS: [... statistics as provided in the chat log snippet ...]
BEST PERFORMANCE ACHIEVED:
```

```
ſ
  "params": {
     "K1": 6.0,
     "K2": 6.0,
    "K3": 45.0,
    "K4": 4.5
  },
  "metrics": {
     "mse": 0.0597,
     "settling_time": 5.4,
     "rise_time": 2.37,
     "overshoot": 19.7124,
     "stable": true
  }
}
EXPLORATION CONTEXT: - Total iterations completed: 20
- Previous range reconsiderations: 0
ANALYSIS CRITERIA:
1. Distribution of explored parameters across the search space
2.
   Performance trends in different parameter regions
3. Whether best performance occurs at parameter range boundaries
4. Diversity of parameter exploration vs clustering
5. Stability achievement rate across different parameter combinations
DECISION OPTIONS:
- "RECONSIDER_RANGE": Shift the parameter search to a more promising region
- "EXPLORE_FURTHER": Continue exploration within the current parameter ranges
PERFORMANCE PRIORITIES (in order):
1. Stability (controller must be stable)
2. Minimize MSE (mean squared error)
3. Minimize settling time
4. Minimize overshoot
Respond with a JSON object in this exact format:
{
     "decision": "RECONSIDER_RANGE" or "EXPLORE_FURTHER"
     "new_range": {parameter_name: [min_value, max_value], ...} or null,
     "reasoning": "Detailed technical explanation of your decision based on the
         analysis criteria"
}
```

```
✤ LLMJuror Response
```

```
{
    "decision": "RECONSIDER_RANGE",
    "new_range": {
        "K1": [4.0, 7.5],
        "K2": [3.0, 10.0],
        "K3": [30.0, 60.0],
        "K4": [3.0, 60.0]
    },
    "reasoning": "The current parameter exploration shows that the best
        performance is achieved within specific sub-ranges for each parameter.
        For K1, the effective range is between 4.0 and 7.5, with the best value
        at 6.0. K2 shows promise between 3.0 and 10.0, with the best at 6.0. K3'
        s best performance is at 45.0, suggesting a narrower range of 30.0 to
```

60.0. K4's best is at 4.5, indicating a range of 3.0 to 6.0. These adjustments focus exploration on regions with higher potential for improved performance, particularly targeting the areas around the best-performing parameters while maintaining stability."

🔹 System

}

```
=== ≯JUROR DECISION: RECONSIDER_RANGE ===
New Range: 'K1': [4.0, 7.5], 'K2': [3.0, 10.0], 'K3': [30.0, 60.0], 'K4': [3.0, 6.0] |
Reasoning: [... as above ...]
```

Iteration 1

LLMActor Prompt System: You are the ACTOR in a control system optimization framework. Your task is to optimize a FSF controller for the following system: SYSTEM: Ball and Beam System DESCRIPTION: A ball rolling on a beam where the control input is the angular acceleration of the beam. The goal is to stabilize the ball at a desired position along the beam. States: [ball_position, ball_velocity, beam_angle, beam_angular_velocity] Control input: beam_angular_acceleration (theta) SYSTEM DETAILS: - Number of states: 4 - State variables: r, dr, alpha, dalpha - Control inputs: theta You are currently at iteration 1 of 20. There are other agents that collaborate with you and provide feedback for you. 1- The CRITIC guides you whether to EXPLORE diverse parameter regions or EXPLOIT the current or best-performing parameters. - For EXPLORE, you need to test a wide range of values within the permissible ranges. In particular, you need to select your parameters near the boundaries in the early iterations, and converge towards possible best-performing point to identify the optimal configuration. The amount of EXPLORATION needs to decrease as we move towards the iterations. - For EXPLOIT, you need to apply small, precise adjustments to the current or best parameters to enhance stability, reduce error, or improve settling time. - Based on the current iteration and maximum iterations, move towards EXPLOIT rather than EXPLORE. 2- The JUROR analyses your search performance and provides insight about your exploration performance. User: CURRENT OPTIMIZATION TASK: FULL-STATE FEEDBACK DETAILS: - Control gains: K1, K2, K3, K4 - Control law: u = -K1*x1 - K2*x2 - ... - K4*x4

```
- K1 controls feedback from r
- K2 controls feedback from dr
- K3 controls feedback from alpha
- K4 controls feedback from dalpha
PARAMETER CONSTRAINTS:
- K1: [4.0000, 7.5000]
- K2: [3.0000, 10.0000]
- K3: [30.0000, 60.0000]
- K4: [3.0000, 6.0000]
ALL PARAMETERS MUST BE WITHIN THESE RANGES.
RECENT PERFORMANCE HISTORY (1 attempts):
Parameter Trends:
- K1: 6.0000
- K2: 6.0000
- K3: 47.5000
- K4: 4.7500
Performance Trends:
- Mse: 0.0612
- Settling Time: 5.54
- Overshoot: 21.0940
- Zero Crossings: 5
- Control Zero Crossings: 11
- Control Effort: 235.4335
- Stable: Yes
LATEST FEEDBACK:
- Strategy: EXPLOIT
- Analysis: The controller shows good stability and accuracy but excessive overshoot.
Adjustments to K3 and K4 aim to reduce oscillations while maintaining stability and
performance.
- Suggestions:
• Decrease K3 from 47.5000 to 46.0000 to reduce overshoot.
• Decrease K4 from 4.7500 to 4.2500 to improve damping.
BEST PERFORMING ATTEMPTS:
Best #1 (Iteration #19):
- Parameters: K1=6.0000, K2=6.0000, K3=45.0000, K4=4.5000
- Performance: MSE=0.0597, Settling Time=5.40s, Stable=Yes
Best #2 (Iteration #20):
- Parameters: K1=6.0000, K2=6.0000, K3=47.5000, K4=4.7500
- Performance: MSE=0.0612, Settling Time=5.54s, Stable=Yes
YOU MUST RESPOND WITH THE JSON FORMAT BELOW:
{
     "K1": value,
     "K2": value,
     "K3": value,
     "K4": value,
      "reasoning": "Detailed explanation of parameter choices"
}
IMPORTANT: Your response MUST include the JSON block with all required parameters as numeric
values within the permissible ranges.
```

(LLMActor Response	
ſ	
"K1": 6.0000,	
"K2": 6.0000 ,	
"K3": 46.0000,	
"K4": 4.2500,	
"reasoning": "Following the feedback, I decreased K3 from 47.5000 to 46.0000 to reduce overshoot and K4 from 4.7500 to 4.2500 to improve damping, maintaining stability and performance."	

Q LLMCritic Prompt

System:

You are the CRITIC in a control system optimization framework. Your role is to evaluate controller performance and provide structured feedback for another agent, ACTOR, to improve system performance.

Your responsibilities:

- 1. Analyze the current controller performance based on metrics and system response
- 2. Provide strategic guidance for parameter optimization (EXPLORE vs EXPLOIT)
- 3. Give specific, actionable recommendations for parameter adjustments
- 4. Consider trends from previous iterations to guide future improvements

Key principles:

- EXPLORE: Test wide parameter ranges, especially near boundaries, to find new optimal regions - EXPLOIT: Make small, precise adjustments around current/best parameters to fine-tune performance
- Always consider permissible parameter ranges and system stability
- Base recommendations on current iteration progress and performance metrics

You must respond with valid JSON containing your analysis and recommendations. User: You are currently at iteration 1 of 20.

Guide the ACTOR by recommending whether to EXPLORE diverse parameter regions or EXPLOIT the current or best-performing parameters based on performance metrics and iteration progress.

****PERMISSIBLE PARAMETER RANGES:**** - K1: [4.00, 7.50] - K2: [3.00, 10.00] - K3: [30.00, 60.00] - K4: [3.00, 6.00]

overshoot: 21.0940 stable: 1.0000 rise_time: 2.4000

****CURRENT CONTROLLER PARAMETERS:**** K1 = 6.0000, K2 = 6.0000, K3 = 46.0000, K4 = 4.2500

TREND FROM PREVIOUS 1 RESULTS: Parameters: K1: 6.0000 K2: 6.0000 K3: 47.5000 K4: 4.7500 Metrics: mse: 0.0612 rmse: 0.2473 settling_time: 5.5400

```
zero_crossings: 5.0000
control_effort: 235.4335
control_zero_crossings: 11.0000
ss error: 0.0001
**BEST PERFORMANCE SO FAR:**
Parameters:
K1 = 6.0000, K2 = 6.0000, K3 = 45.0000, K4 = 4.5000
Metrics:
- Mean Squared Error: 0.0597
- Settling Time: 5.40s
- Maximum Overshoot: 19.71 percent
- Zero-Crossings: 6
- Control Effort: 255.0712
- System Stable: Yes
**COMPUTED METRICS:**
- Mean Squared Error: 0.0603 (Target: 0.2000 or less)
- Settling Time: 5.48s (Target: 6.00s or less)
- Maximum Overshoot: 19.92 percent (Target: 5.0000 percent or less)
- Zero-Crossings: 5
- Control Signal Zero-Crossings: 13
- Control Effort: 274.0588
- System Stable: Yes
**IMPORTANT: At iteration 1 of 20, the recommended strategy is to EXPLORE. Early in the process
(first 30% of iterations) or with poor performance, EXPLORE the FULL RANGE of permissible
parameters. Later with stable and near-optimal performance, EXPLOIT by fine-tuning around
the best parameters.**
**Analysis Guidelines:**
1. Examine the shape of the response: Is it underdamped, overdamped, or critically damped?
2. Check the control signals: Are they saturating (hitting limits), indicating potential
instability?
3. Evaluate settling behavior: Does the system stabilize quickly or oscillate persistently?
4. Note any steady-state error: Does the system reach the target or maintain an offset?
5. Review the trend from previous attempts to understand how parameter changes affect
performance.
**Respond with a JSON structure containing:**
1. A concise analysis of the results.
2. Specific suggestions for improving the controller parameters, considering the recommended
strategy, permissible ranges, and iteration progress:
- If 'EXPLORE', suggest trying different parameter regions or combinations across the full
permissible ranges, especially testing values near the boundaries.
- If 'EXPLOIT', suggest fine-tuning around the current or best parameters within the permissible
ranges, with small adjustments to optimize performance.
**Required JSON format:**
ſ
     "strategy": "EXPLORE or EXPLOIT",
     "result_analysis": "Your concise analysis of the controller performance
     with key observations",
"suggested_improvements": [
          "Specific suggestion 1 about parameter adjustments",
          "Specific suggestion 2 about parameter adjustments"
     ]
}
```

ଷ୍	LLMCritic Response
{	"strategy": "EXPLORE",
	"result_analysis": "The current controller performance shows acceptable MSE and settling time but excessive overshoot. The system is stable, but the high overshoot and control effort suggest the need for parameter adjustment. Early exploration is recommended to find a better optimal region.",
	"suggested_improvements": [
	"Lower K1 to 5.00 to potentially reduce overshoot.", "Increase K2 to 8.00 to enhance stability.",
	"Decrease K3 to 40.00 to minimize oscillations.", "Increase K4 to 5.00 to aid in settling the system."
}]

🗘 System

#1/20 | Type:FSF | K1:6.00 | K2:6.00 | K3:46.00 | K4:4.25 | MSE:0.0603 | Ts:5.48 | Tr:2.40 | %0S:19.92 | ZC:5 | CZC:13 | CE:274.06 | e_ss:0.00 | isStb:True

Iteration 2-17

🔹 System

#2/20 | Type:FSF | K1:5.00 | K2:8.00 | K3:40.00 | K4:5.00 | MSE:0.0634 | Ts:3.30 | Tr:3.39 | %0S:2.63 | ZC:4 | CZC:12 | CE:211.97 | e_ss:0.00 | isStb:True #3/20 | Type:FSF | K1:6.00 | K2:7.00 | K3:50.00 | K4:5.00 | MSE:0.0617 | Ts:5.71 | Tr:2.62 | %0S:15.19 | ZC:5 | CZC:13 | CE:225.98 | e_ss:0.00 | isStb:True [... additional iterations ...] #17/20 | Type:FSF | K1:5.80 | K2:5.50 | K3:45.00 | K4:5.25 | MSE:0.0613 | Ts:7.67 | Tr:2.31 | %0S:23.92 | ZC:6 | CZC:9 | CE:202.44 | e_ss:0.00 | isStb:True === TERMINATOR DECISION: TERMINATE_REDESIGN === Reasoning: The current iteration is 17 out of 20, which is near the maximum. While MSE is below target, settling time and overshoot are above targets. The system is stable, but parameters haven't converged, and recent metrics show no significant improvement. Since we're in EXPLOIT mode and targets aren't fully met, termination for redesign is appropriate.

🔊 LLMJuror Prompt

System:

You are an expert control systems engineer specializing in parameter optimization for control systems. Your role is to evaluate the progress of parameter exploration for various controller types (PID, LQR, etc.) and make informed decisions about whether to continue exploration in the current parameter space or shift to a new range.

[... prompt details as per the template, adjusted for second reconsideration ...] CURRENT PARAMETER RANGES:

```
{
  "K1": [4.0, 7.5],
"K2": [3.0, 10.0],
   "K3": [30.0, 60.0],
   "K4": [3.0, 6.0]
}
[... updated statistics based on iterations after first reconsideration ...]
EXPLORATION CONTEXT:
- Total iterations completed: 17
- Previous range reconsiderations: 1
[... remaining prompt details ...]
✤ LLMJuror Response
{
     "decision": "RECONSIDER_RANGE",
     "new_range": {
          "K1": [5.0, 8.0],
"K3": [35.0, 65.0],
"K4": [3.5, 7.0]
     },
     "reasoning": "The best performance is achieved within the current ranges,
```

```
but adjusting K1, K3, and K4 ranges could capture more promising regions , potentially improving performance further."
```

}

Iteration 1-10

System
#1/20 Type:FSF K1:6.00 K2:5.50 K3:44.00 K4:4.75 MSE:0.0600 Ts:7.47 Tr:2.26 %DS:23.76 ZC:6 CZC:13 CE:235.00 e_ss:0.00 isStb:True
#2/20 Type:FSF K1:7.50 K2:7.00 K3:40.00 K4:6.50 MSE:0.0530 Ts:4.40 Tr:2.04 %0S:17.34 ZC:7 CZC:9 CE:229.99 e_ss:0.00 isStb:True
#3/20 Type:FSF K1:6.00 K2:5.00 K3:50.00 K4:5.00 MSE:0.0660 Ts:8.52 Tr:2.27 %OS:31.30 ZC:5 CZC:11 CE:214.82 e_ss:0.00 isStb:True
#4/20 Type:FSF K1:7.50 K2:7.50 K3:35.00 K4:6.50 MSE:0.0505 Ts:3.94 Tr:2.04 %OS:10.72 ZC:7 CZC:9 CE:249.25 e_ss:0.00 isStb:True
#5/20 Type:FSF K1:8.00 K2:5.50 K3:50.00 K4:6.00 MSE:0.0622 Ts:7.42 Tr:1.96 %0S:35.65 ZC:7 CZC:10 CE:242.30 e_ss:0.00 isStb:True
#6/20 Type:FSF K1:7.80 K2:5.00 K3:50.00 K4:6.30 MSE:0.0660 Ts:9.93 Tr:1.94 %DS:40.46 ZC:7 CZC:10 CE:226.65 e_ss:0.00 isStb:True
#7/20 Type:FSF K1:7.50 K2:7.50 K3:35.00 K4:6.50 MSE:0.0505 Ts:3.94 Tr:2.04 %0S:10.72 ZC:7 CZC:9 CE:249.25 e_ss:0.00 isStb:True
#8/20 Type:FSF K1:7.80 K2:7.50 K3:35.00 K4:6.80 MSE:0.0501 Ts:3.86 Tr:1.96 %DS:12.20 ZC:8 CZC:9 CE:252.79 e_ss:0.00 isStb:True
#9/20 Type:FSF K1:7.50 K2:7.50 K3:35.00 K4:6.50 MSE:0.0505 Ts:3.94 Tr:2.04 %0S:10.72 ZC:7 CZC:9 CE:249.25 e_ss:0.00 isStb:True
#10/20 Type:FSF K1:6.00 K2:9.00 K3:40.00 K4:7.00 MSE:0.0591 Ts:3.02 Tr:3.11 %DS:1.75 ZC:4 CZC:9 CE:176.17 e_ss:0.00 isStb:True ===

T All scenarios completed successfully!