# Tutorial: $\varphi$ -Transductions in OPENFST via the Gallic Semiring

Marco Cognetta Google cognetta@google.com

#### Abstract

OPENFST, a popular finite-state transducer library, supports  $\varphi$ -transitions but, due to an implementation constraint, they cannot be used with transducers in a straightforward way.

In this short tutorial, we describe how one can use other functionality provided by OPENFST (namely, the *Gallic semiring*) to correctly implement  $\varphi$ -transductions and demonstrate it by implementing the MaxMatch (WordPiece) tokenization algorithm (Devlin et al., 2019; Song et al., 2021). Accompanying self-contained code examples are provided.<sup>1</sup>

### **1** Transduction and $\varphi$ -Transitions

Here, we provide a brief example of what we want to accomplish.  $\varphi$ -transitions are used to encode "fallback" transitions at a given state in a transducer. That is, when searching for a matching transition at a state (for example, during finite-state transducer composition), if no matching arc is found (i.e., there is no arc with a given input label), then an arc with the  $\varphi$  label can be traversed.

Consider the automata and transducers in 1, each over the alphabet  $\Sigma = \{a, b, c\}$ . In Figures 1a-1c, we have two automata that get composed together. The left automaton accepts only the language a, while the right automaton accepts the language  $\Sigma$ but implemented using just a  $\varphi$ -transition, which can be traversed by anything in  $\Sigma$ , since they don't have explicitly-defined transitions at the start state. Thus, the expected output of the composition is the language a.

On the other hand, in Figures 1d-1f, we again have an automaton that encodes the language a which we will compose with a transducer that encodes the transduction [a]  $\rightarrow$  [c][b]. This is encoded by the  $\varphi$ : c transition from the start state, which can be traversed if no matching symbol is Cyril Allauzen Google allauzen@google.com

found (and outputs [c]). Then, at state 1, we find a matching a:b transition and traverse that.

However, while the naïve implementation of *automata* composition with  $\varphi$ -transitions works in OPENFST, the *transducer* case fails and outputs an incorrect language. We give an example of code to reproduce these examples in Code Snippet 2 and 3.<sup>2</sup> A brief explanation of the design choices in OPENFST that cause this error is given in Appendix A, but the key reason is that OPENFST's PhiMatcher implementation discards output labels when traversing  $\varphi$ -transitions.

## 2 Transducers and OPENFST

We assume that the reader is generally familiar with finite-state transducers and OPENFST, so we do not provide a complete overview here. Instead, we review the key tools that are used in this tutorial and direct the reader to OPENFST's resources for a more general overview of the library.<sup>3</sup> (Allauzen et al., 2007)

### **2.1** $\varphi$ -transitions and Matchers<sup>4</sup>

 $\varphi$ -transitions are a special *failure* transition. During traversal or composition, an arc with a  $\varphi$  label can only be traversed if no matching arc for the current consuming symbol is found at the current state.  $\varphi$ -transitions are *non-consuming*, similar to  $\varepsilon$ -transitions, except that  $\varepsilon$ -transitions do not have any restrictions on traversal.

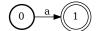
A special PhiMatcher class is provided by OPENFST for matching  $\varphi$ -transitions during traversal or composition.

<sup>&</sup>lt;sup>1</sup>https://www.openfst.org/twiki/pub/Contrib/ FstContrib/phi\_transduction\_tutorial\_code.tgz

 $<sup>^{2}</sup>$ We deliberately do not include it here in the main text so as to not confuse the reader.

<sup>&</sup>lt;sup>3</sup>https://www.openfst.org/

<sup>&</sup>lt;sup>4</sup>https://www.openfst.org/twiki/bin/view/FST/ FstAdvancedUsage#FstMatchers



(a) An automaton encoding a.

(d) An automaton encoding a.



(b) An automaton that accepts a.



(c) The composition of (a) and (b).



(f) The composition of (d) and (e), after projecting to the output labels.

Figure 1: Example inputs and outputs for composition with  $\varphi$ -transitions. Note that the result of composing (d) and (e) using the naïve composition method in Code Snippet 3 incorrectly produces the empty language (but the automaton case, implemented in Code Snippet 2, works as expected).

(e) A transducer for  $[a] \rightarrow [c][b]$ .

$\varphi$ -transitions	Transitions that can only be taken if there is no matching character at the current state.
Gallic Semiring	A product semiring over any semiring and the string semiring.
ArcMap[Fst]	A tool in OPENFST to transform arcs to a new type via a simple mapping.
PhiMatcher	A tool in OPENFST that helps traverse $\varphi$ -transitions.
FactorWeight[Fst]	Similar to an arc mapper but transforms a single arc into a sequence of arcs according to some function.

Table 1: A quick-reference glossary of terms.

## 2.2 Gallic Semiring<sup>5</sup>

Let  $(\mathbb{S}, \oplus_{\mathbb{S}}, \otimes_{\mathbb{S}}, 0_{\mathbb{S}}, 1_{\mathbb{S}})$  and  $(\mathbb{T}, \oplus_{\mathbb{T}}, \otimes_{\mathbb{T}}, 0_{\mathbb{T}}, 1_{\mathbb{T}})$  be semirings. Then, a product semiring  $\mathbb{P}$  is defined as  $(\mathbb{S} \times \mathbb{T}, \oplus_{\mathbb{P}}, \otimes_{\mathbb{P}}, 0_{\mathbb{P}}, 1_{\mathbb{P}})$  where  $(a, b) \oplus_{\mathbb{P}} (c, d) =$  $(a \oplus_{\mathbb{S}} c, b \oplus_{\mathbb{T}} d)$  for  $(a, b), (c, d) \in \mathbb{S} \times \mathbb{T}$ , and likewise for  $\otimes_{\mathbb{P}}$ .  $0_{\mathbb{P}}$  and  $1_{\mathbb{P}}$  are defined as  $(0_{\mathbb{S}}, 0_{\mathbb{T}})$ and  $(1_{\mathbb{S}}, 1_{\mathbb{T}})$ , respectively.

The string semiring is a (left<sup>6</sup>) semiring over an alphabet  $\Sigma^*$ . Here,  $a \oplus b$  is defined as the longest common prefix of a and b and  $a \otimes b$  is defined as ab (concatenation). The zero element is an "infinite" string such that  $a \oplus 0 = 0 \oplus a = a$  (this element exists only to satisfy the constraints of a semiring) and the one element is the empty string.

The *Gallic semiring* is a product semiring where S is the string semiring and T is any semiring. The Gallic semiring is implemented in OPENFST via the GallicWeight and GallicArc types.

### 2.2.1 Commutativity in the Gallic Semiring

Transducer composition is typically required to be over a commutative semiring (Allauzen and Mohri, 2008), but the string semiring, and by extension the Gallic semiring, is not commutative over  $\otimes$  (string concatenation). However, in any semiring, the zero element commutes with all other elements. For the string semiring, the one element is the empty string, and  $1_{\mathbb{S}} \otimes w = \varepsilon w = w \otimes 1_{\mathbb{S}} = w\varepsilon = w$ . Thus, any Gallic weight of the form  $(1_{\mathbb{S}}, x_{\mathbb{T}})$  commutes as long as  $\mathbb{T}$  is a commutative semiring.

# 2.3 Arc Mappers<sup>7,8</sup>

In OPENFST, *arc mappers* are used to apply a transformation on arcs and final weights (despite the name) in a transducer. For example, they can be used to perform a modification of all weights in a transducer or to map to a new semiring. Both

<sup>&</sup>lt;sup>5</sup>https://www.openfst.org/twiki/bin/view/FST/ FstAdvancedUsage#Weights

<sup>&</sup>lt;sup>6</sup>A *left* semiring only distributes on the left side.

<sup>&</sup>lt;sup>7</sup>https://www.openfst.org/twiki/bin/view/FST/ ArcMapDoc

<sup>&</sup>lt;sup>8</sup>https://www.openfst.org/twiki/bin/view/FST/ FstAdvancedUsage#ArcMappers

```
using namespace fst;
typedef ArcMapFst<StdArc, GallicArc<StdArc>, ToGallicMapper<StdArc>> AMF;
typedef PhiMatcher<Matcher<AMF>> PM;
StdVectorFst PhiCompose(const StdVectorFst& pattern,
                        const StdVectorFst& transducer,
                        const SymbolTable& syms) {
     // A transducer that maps v -> <epsilon> for all v in the symbol table.
     // We omit the construction for brevity, but it is a single-state
     // FST with an arc (0, v, <epsilon>, 0) for all v in the symbol table.
     auto eraser = OutputEraser(syms);
     // The input pattern but with outputs erased. This is to allow the output labels
      // to commute in the Gallic semiring (see `impl_opts.allow_noncommute` below).
     auto pattern_erased = ComposeFst<StdArc>(pattern, eraser);
     // Convert the input pattern (after output erasure) and transducer to the
     // Gallic semiring (both of these are lazy operations).
     ArcMapFst pattern_gal(pattern_erased, ToGallicMapper<StdArc>());
     ArcMapFst transducer_gal(transducer, ToGallicMapper<StdArc>());
      // Setting up the composition options (the matchers, etc.).
     ComposeFstImplOptions<Matcher<AMF>, PM> impl_opts;
      // A generic matcher for the left (pattern) side of the composition.
     impl_opts.matcher1 = new Matcher<AMF>(pattern_gal, MATCH_NONE);
     // A phi matcher for the Gallic semiring on the right side (transducer)
      // of the composition.
     impl_opts.matcher2 = new PM(transducer_gal, MATCH_INPUT, syms.Find("<phi>"));
     // Recall that the string semiring (and therefore the Gallic semiring) does
      // not commute, so we have to manually disable the non-commutative check.
     // But, the zero of the string semiring commutes with every element so disabling
      // this check is ok.
     impl_opts.allow_noncommute = true;
      /* The main composition code. The following operations are all lazy (on-the-fly). */
     // Compose the pattern and transducer in the Gallic semiring.
     auto composed_gal = ComposeFst<GallicArc<StdArc>>(pattern_gal, transducer_gal, impl_opts);
     // Recover the factored weights (in this case, the sequence of
      // labels in the Gallic semiring string weight).
     auto factored = FactorWeightFst<GallicArc<StdArc>,
                                      GallicFactor<typename <pre>StdArc::Label,
                                      StdArc::Weight>>(composed_gal);
     // Revert the factored transducer back to the standard semiring from the Gallic
      // semiring (i.e., move the string weight components back to the arc labels).
     auto converted_back = ArcMapFst(factored, FromGallicMapper<StdArc>());
     // Project to the output labels (which hold the output labels from the transducer).
     auto composed_proj = ProjectFst<StdArc>(converted_back, ProjectType::OUTPUT);
      /* Now the output is an automaton (with <epsilons>) that corresponds to the
        maximal-match token sequence of the input. */
     // Remove <epsilons>, this is a lazy operation.
     auto composed_proj_rm_eps = RmEpsilonFst<StdArc>(composed_proj);
      // Determinize the result (this is not a lazy operation).
     StdVectorFst det;
     Determinize(composed_proj_rm_eps, &det);
      // Minimize the result (this is not lazy and is done in-place [destructively]).
     Minimize(&det);
     return det;
    }
```

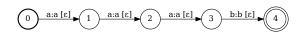
Code Snippet 1: A complete implementation of  $\varphi$ -Transductions via the Gallic semiring. See Figure 2 for a visual example.

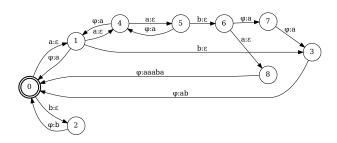
a:ɛ, b:ɛ

(a) The input pattern automaton. (pattern)

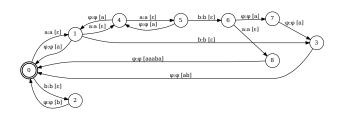
haton. (b) The eraser transducer. (eraser)

(c) The acceptor for aaab after composition with the eraser. (pattern\_erased)



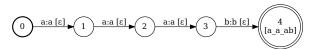


(d) The Aho-Corasick Trie for  $\Gamma = \{a, b, ab, aaaba\}$ . (transducer)



(e) The transducer from (c) mapped to the Gallic semiring. (pattern\_gal)

(f) The Aho-Corasick Trie mapped to the Gallic semiring. (transducer\_gal)



(g) The composition (e) ∘ (f) in the Gallic semiring. (composed\_gal)

a:a [ɛ] b:b [a 4 [ab]

(h) The result of (g) after weight factorization. (factored)

b:ab 0 3

(i) The result of (h), mapped back from the Gallic semiring. (converted\_back)

0 2 3

(j) The result of (i), projected to the output labels. (composed\_proj)

ab

(k) The result of (j) after minimization. (composed\_proj\_rm\_eps and det)

Figure 2: A walk-through of each step of the  $\varphi$ -Transduction from Code Snippet 1. Each subfigure contains a description of the transducer and the corresponding variable name from Code Snippet 1. Input and output symbols are denoted as i:o (and the presence of just one symbol implies the form i:i). Weights (only for the string weight part of the Gallic semiring transducers) are placed in [square brackets]. All omitted weights are assumed to be 1, and states with double-circle have weight 1 (for the Gallic semiring transducers, the double circle signifies the non-string Gallic weight being 1, and the Gallic string weight is listed in brackets if it is not  $\varepsilon$ ).

lazy (ArcMapFst) and non-lazy (ArcMap) arc map implementations are available.

Arc mappers are predicated on a mapping function, several of which are provided by OPEN-FST. In particular, the ToGallicMapper and FromGallicMapper arc mappers, which transform an arc (over semiring  $\mathbb{T}$ ) to/from the Gallic semiring by extracting the string representation of the output label of the arc to form the string semiring weight, and vic4e versa.

# 2.4 Factor Weights<sup>9</sup>

Factor weights are designed to transform a single weight w into a sequence of weights  $w_1 \otimes w_2 \otimes \cdots \otimes w_n = w$  which will be placed on successive arcs. In particular, we use it with the Gallic semiring to factor a string weight representing a sequence of symbols into a sequence of arcs, each with one symbol on it. For example, if the Gallic weight of an arc had string weight ab\_a, it would be factored into two arcs with weights ab and a, respectively.

## **3** The OPENFST Implementation

We now introduce a way to use the Gallic semiring to properly implement  $\varphi$ -transductions in OPEN-FST. The general idea is to exploit the fact that PhiMatchers correctly accumulate *weights* along  $\varphi$ -paths (one or more in a chain). So, by treating the *symbols* as weights (which is what the Gallic semiring does), we can accumulate symbols across  $\varphi$ transitions and then map the weights back to labels (using factor weights), giving the desired result. OPENFST provides functionality for all of this, and all of the operations we need have a *lazy* implementation: they do not fully materialize the transducers, but instead construct them on-the-fly. This allows us to efficiently chain together our transformations and compute the final result.

A complete implementation with notes is given in Code Snippet 1.

#### **3.1** MaxMatch $\varphi$ -Transductions

We demonstrate an end-to-end implementation of  $\varphi$ -transductions with the Gallic Semiring by implementing the MaxMatch (WordPiece) tokenization algorithm that is commonly used in natural language processing (Devlin et al., 2019; Song et al., 2021). Given a vocabulary  $\Gamma$  made up of

<sup>9</sup>https://openfst.org/doxygen/fst/html/ factor-weight\_8h\_source.html words<sup>10</sup> from  $\Sigma^*$  (where  $\Sigma \subseteq \Gamma$ ), we want to convert sequences from  $\Sigma^*$  into sequences from  $\Gamma^*$ , in a *greedy* fashion — at each stage, we pick the longest word in  $\Gamma$  which matches the text and use that as the next token.

A connection between the Aho-Corasick algorithm, MaxMatch tokenization, and finite-state automata was described (but not implemented) by Song et al. (2021), where they show that the a modified Aho-Corasick pattern matching automaton (Aho and Ullman, 1972) can be used to implement MaxMatch tokenization in linear time. The key insight is that the Aho-Corasick automaton contains failure arcs, which can be traversed whenever no suitable transition exists at a state in order to go to a new state which corresponds to the longest proper suffix of the current string that is a prefix of a word in the vocabulary. Additionally, each state includes a *popping* information, which encodes the longest prefix of the currently unmatched string which corresponds to a token in the vocabulary. When processing a string, one walks through the automaton until reaching a state where no suitable transition exists. The popping information tells us which elements of  $\Gamma$  to output and the failure arc tells us which state to transition to in order to continue the traversal without having to backtrack. Combining the popping and failure arcs as  $\varphi$ -transitions, where a failure transition is labeled  $\varphi$ : w if w is the popping information word and the target state is the state described by the failure function, gives a MaxMatch  $\varphi$ -transducer.

The MaxMatch  $\varphi$ -transducer can be used to tokenize strings by first encoding the string as a finitestate automaton and then performing composition. It can also be used to tokenize *languages* (i.e., patterns described by an automaton over  $\Sigma$ ) in the same way. The result is language over  $\Gamma$  where each subword sequence matches the input pattern (after converting back to the character-level representation), and corresponds to the greedy, Max-Match tokenization.

### References

Alfred V. Aho and Jeffrey D. Ullman. 1972. *The Theory* of Parsing, Translation and Compiling, volume 1. Prentice-Hall, Englewood Cliffs, NJ.

<sup>&</sup>lt;sup>10</sup>Typically, we use *subwords*, which are word parts, or word pieces (hence the name of the algorithm). For example, a subword vocabulary might contain bike and s, which can be combined to encode the string bikes as [bike][s].

- Cyril Allauzen and Mehryar Mohri. 2008. 3-way composition of weighted finite-state transducers. In Implementation and Applications of Automata, 13th International Conference, CIAA 2008, San Francisco, California, USA, July 21-24, 2008. Proceedings, volume 5148 of Lecture Notes in Computer Science, pages 262–273. Springer.
- Cyril Allauzen, Michael Riley, Johan Schalkwyk, Wojciech Skut, and Mehryar Mohri. 2007. Openfst: A general and efficient weighted finite-state transducer library. In Implementation and Application of Automata, 12th International Conference, CIAA 2007, Prague, Czech Republic, July 16-18, 2007, Revised Selected Papers, volume 4783 of Lecture Notes in Computer Science, pages 11–23. Springer.
- Jacob Devlin, Ming-Wei Chang, Kenton Lee, and Kristina Toutanova. 2019. BERT: Pre-training of deep bidirectional transformers for language understanding. In Proceedings of the 2019 Conference of the North American Chapter of the Association for Computational Linguistics: Human Language Technologies, Volume 1 (Long and Short Papers), pages 4171–4186, Minneapolis, Minnesota. Association for Computational Linguistics.
- Xinying Song, Alex Salcianu, Yang Song, Dave Dopson, and Denny Zhou. 2021. Fast WordPiece tokenization. In Proceedings of the 2021 Conference on Empirical Methods in Natural Language Processing, pages 2089–2103, Online and Punta Cana, Dominican Republic. Association for Computational Linguistics.

### A The Incorrect Method

Code Snippet 3 gives a minimal (not) working example of trying to transduce using regular PhiMatchers and composition in OPENFST. It creates two transducers, one which accepts the string a and one which should transduce  $[a] \rightarrow [c][b]$ . However, the actual result is the language {[b]} (after projection to the output labels).

Other variants of this (for example, by adding a  $\varphi$  loop at each state of the left-side automaton in order to match the  $\varphi$  on the right-side transducer) generally fail for similar reasons: PhiMatcher ignores the output label on  $\varphi$ -arcs and do not work well with  $\varphi$ -arcs followed by  $\varepsilon$ -arcs. This due to two design decisions in OPENFST: 1) since  $\varepsilon$  is non-consuming, there is always a match for it at any state and 2) PhiMatchers only accumulate weights and not *labels* when traversing  $\varphi$ -transitions. On the other hand, PhiMatchers cannot accumulate labels because it would require outputting multiple labels on a match which is not possible within the Matcher API. This is the inspiration for converting to the Gallic semiring and then accumulating the string weights across  $\varphi$ -transitions.

```
using namespace fst;
StdVectorFst PhiAutomatonCompose() {
  typedef PhiMatcher<Matcher<StdVectorFst>> PM;
  SymbolTable syms;
  syms.AddSymbol("<epsilon>");
  syms.AddSymbol("<phi>");
  syms.AddSymbol("a"); syms.AddSymbol("b"); syms.AddSymbol("c");
  StdVectorFst left;
  left.AddStates(2);
  left.SetStart(0);
  left.SetFinal(1);
  left.AddArc(0, StdArc(syms.Find("a"), syms.Find("a"), 1));
  StdVectorFst right;
  right.AddStates(3);
  right.SetStart(0);
  right.SetFinal(2);
  right.AddArc(0, StdArc(syms.Find("<phi>"), syms.Find("<phi>"), 1));
  right.AddArc(1, StdArc(syms.Find("a"), syms.Find("a"), 2));
  ComposeFstImplOptions<Matcher<StdVectorFst>, PM> impl_opts;
  impl_opts.matcher1 = new Matcher<StdVectorFst>(left, MATCH_NONE);
  impl_opts.matcher2 = new PM(right, MATCH_INPUT, syms.Find("<phi>"));
  auto composed = ComposeFst<StdArc>(left, right, impl_opts);
  StdVectorFst det;
  Determinize(composed, &det);
 Minimize(&det);
  return det;
}
```

Code Snippet 2: An implementation of  $\varphi$ -transitions when composing *automata*. This corresponds to Figures 1a-1c, and correctly outputs the language {[a]}.

```
using namespace fst;
StdVectorFst IncorrectPhiTransducerCompose() {
  typedef PhiMatcher<Matcher<StdVectorFst>> PM;
  SymbolTable syms;
  syms.AddSymbol("<epsilon>");
  syms.AddSymbol("<phi>");
  syms.AddSymbol("a"); syms.AddSymbol("b"); syms.AddSymbol("c");
  StdVectorFst left;
  left.AddStates(2);
  left.SetStart(0);
  left.SetFinal(1);
  left.AddArc(0, StdArc(syms.Find("a"), syms.Find("a"), 1));
  StdVectorFst right;
  right.AddStates(3);
  right.SetStart(0);
  right.SetFinal(2);
  right.AddArc(0, StdArc(syms.Find("<phi>"), syms.Find("c"), 1));
  right.AddArc(1, StdArc(syms.Find("a"), syms.Find("b"), 2));
  ComposeFstImplOptions<Matcher<StdVectorFst>, PM> impl_opts;
  impl_opts.matcher1 = new Matcher<StdVectorFst>(left, MATCH_NONE);
  impl_opts.matcher2 = new PM(right, MATCH_INPUT, syms.Find("<phi>"));
  auto composed = ComposeFst<StdArc>(left, right, impl_opts);
  StdVectorFst det;
  Determinize(composed, &det);
  Minimize(&det);
  return det;
}
```

Code Snippet 3: NB: This code does not work correctly and is only included for reference. The same implementation as Code Snippet 2, but for *transducer* composition with  $\varphi$ -transitions. Despite being intuitive and similar to the automata case, it is incorrect. The expected result is a transducer that encodes [c][b] as the output, but the actual result is the language {[b]}.