Systematic Hazard Analysis for Frontier AI using STPA

Simon Mylius*

June 11, 2025

Abstract

All of the frontier AI companies have published safety frameworks where they define capability thresholds and risk mitigations that determine how they will safely develop and deploy their models. Adoption of systematic approaches to risk modelling, based on established practices used in safety-critical industries, has been recommended, however frontier AI companies currently do not describe in detail any structured approach to identifying and analysing hazards.

STPA (Systems-Theoretic Process Analysis) is a systematic methodology for identifying how complex systems can become unsafe, leading to hazards. It achieves this by mapping out controllers and controlled processes then analysing their interactions and feedback loops to understand how harmful outcomes could occur (Leveson & Thomas, 2018).

We evaluate STPA's ability to broaden the scope, improve traceability and strengthen the robustness of safety assurance for frontier AI systems. Applying STPA to the threat model and scenario described in 'A Sketch of an AI Control Safety Case' (Korbak et al., 2025), we derive a list of *Unsafe Control Actions*. From these we select a subset and explore the *Loss Scenarios* that lead to them if left unmitigated.

We find that STPA is able to identify causal factors that may be missed by unstructured hazard analysis methodologies thereby improving robustness. We suggest STPA could increase the safety assurance of frontier AI when used to complement or check coverage of existing AI governance techniques including capability thresholds, model evaluations and emergency procedures. The application of a systematic methodology supports scalability by increasing the proportion of the analysis that could be conducted by LLMs, reducing the burden on human domain experts.

1 Introduction

This piece explores whether frontier AI requires a more systematic approach to hazard analysis than developers currently use, and if so, whether STPA could provide a suitable solution.

We begin by discussing the current approaches to hazard analysis and safety case development in use by frontier AI companies, suggesting that a more systematic approach would increase safety assurance. We introduce STPA and outline its underlying methodology.

^{*}Corresponding author. Website: https://www.simonmylius.com

To illustrate STPA's potential application to frontier AI, we analyse a specific threat model based on 'AI Control', and identify a number of causal factors leading to loss scenarios.

The discussion explores the ways in which STPA could interact with the safety governance processes defined in developers' safety frameworks. We explore the cost to developers of adopting STPA and some potential benefits including scalability, its value as a communication tool and how it could support incident preparedness and response. We go on to discuss a number of limitations and potential objections to STPA in the context of frontier AI.

Finally, we make recommendations for further work to gain a deeper understanding of STPA's potential costs and benefits, that could inform decisions on whether it should be adopted to reduce risks related to frontier AI.

1.1 Current approaches to hazard analysis and safety case development

Some of the frontier AI developers outline their approaches to threat modelling, risk identification and analysis in their safety frameworks (Anthropic, 2025; Google Deepmind, 2025; Meta, 2025; OpenAI, 2024). These mention unstructured hazard identification processes such as 'workshops and exercises with experts, internal discussions and expert forecasting' (M. Buhl et al., 2025; METR, 2025) but do not describe any systematic hazard identification methodology.

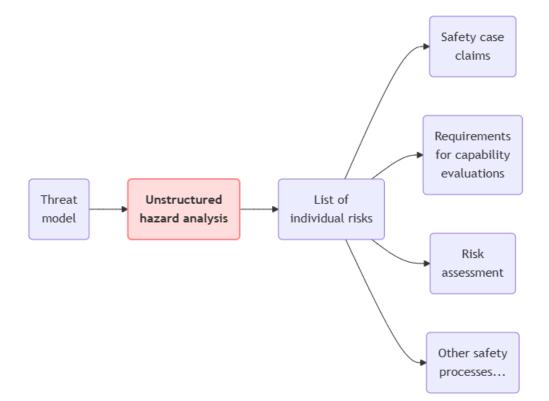


Figure 1: Current process used by AI companies to identify hazards informing safety case

According to the International Standards Organisation's risk management guidelines, identification, analysis and evaluation of risks should be conducted systematically (ISO, 2018). Specifically for frontier AI, adoption of systematic approaches to risk modelling based on established practices used in safety-critical industries has been recommended (Campos et al., 2025).

Researchers have proposed safety cases as a method of safety assurance for AI developers to use (M. D. Buhl et al., 2024; Clymer et al., 2024; Hilton et al., 2024) where a structured argument is formally defined to support a top-level claim that a system is acceptably safe. Such safety cases require decomposition of individual risks to develop the claims that must be made and evidenced to provide assurance of the top-level claim.

1.2 Assurance of safety cases

Without following a systematic method for hazard identification and analysis, it is impossible to achieve a high level of assurance in the safety cases that they inform - to have a high level of certainty that no significant risks have been missed.

Greenblatt (2025) suggests it is unlikely that AI companies will make high assurance safety cases because of the challenges in achieving a sufficient level of security and mitigating scheming risks. Even in scenarios where developers choose to deploy models without high assurance safety cases, the loss scenarios that are identified by STPA could produce better informed inputs to risk assessments than unstructured hazard analysis. This leads to a deeper and more accurate understanding of risk levels.

2 Systems Theoretic Process Analysis (STPA)

STPA attempts to address gaps that are unfilled by traditional safety engineering approaches such as Failure Mode and Effect Analysis (FMEA), Root Cause Analysis (RCA) and Hazard and Operability studies (HAZOP). It is impractical to understand failures in complex systems through decomposition into components because the properties that emerge from component interactions must also be analysed (INCOSE, 2015).

STPA addresses systemic risks where organisational, human and operational factors, as well as technical factors contribute (Leveson & Thomas, 2018). It has been widely used in 'high-hazard' industries such as aviation (J. P. Thomas, 2024), aerospace, automotive including autonomous vehicles (Monkhouse, Helen Elizabeth & Ward, David, 2024), rail (Chatzimichailidou & Dunsford, 2019) and defense.

STPA can be applied incrementally, targeting the highest priority potential losses first, and early payback can be seen from modest amounts of effort: Google published details of a pilot study applying STPA to address service reliability (Falzone & Thomas, 2021): The analysis conducted by just 2 engineers working part-time for 5 months identified defects that "would likely have prevented at least 4 major incidents" had it been done up-front.

Whilst the interpretability of processes occurring at the 'model-level' within frontier AI systems is a research area in its own right, hazards can occur as a result of events and interactions in the system in which the model is deployed. It is at this system level that STPA can be used to understand the causal factors that could lead to unacceptable outcomes.

2.1 STPA methodology

The STPA process involves four stages which should be applied sequentially. It can be initiated early in the product lifecycle to inform design decisions, thereby reducing the likelihood of requiring remedial action later. It also delivers benefits when applied retrospectively to systems that are already in deployment by indicating factors that may contribute to loss scenarios that require mitigation.

The approach is centred on the concept that harm is prevented by preventing violation of safety constraints through inadequate control.

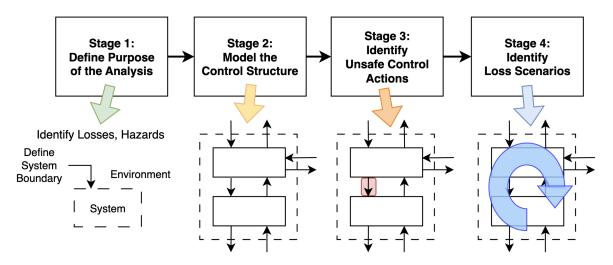


Figure 2: STPA process flow. From the STPA Handbook (Leveson & Thomas, 2018)

The approach begins by identifying the losses, or outcomes that stakeholders wish to avoid and the hazards that can lead to them. It then models the control structure by identifying controllers (which may be people, teams, computer programs, LLM agents etc), and the control actions (directives or commands) that controllers apply to controlled processes. A structured process guides the analysis to identify how each of these control actions could become unsafe and finally the loss scenarios that could lead to the unsafe control actions are developed.

2.2 STPA applied to Frontier AI

Even without considering the inner mechanisms of frontier AI models, the systems that they form part of include numerous processes such as input filtering/validation, output monitoring, user identity verification, red-teaming exercises, content moderation, incident response protocols, constitutional AI constraints and more. The safety of the system depends on interactions between all these processes and it is conceivable that some interactions could result in emergent behaviour that may not be observed if each process was analysed in isolation. Therefore to assess safety of the system, it needs to be treated as complex (INCOSE, 2015), and the interactions between processes considered.

Previous work has made the case for STPA to be applied to AI safety (Dobbe, 2022; Koessler & Schuett, 2023) and demonstrated specific examples from case studies where Un-

safe Control Actions identified using STPA can lead to Loss Scenarios in narrow systems (Rismani et al., 2024). Ayvali (2025) describes application of STPA to the broader AI development process. Khlaaf (2023) proposes using STPA to "analyse emergent behavior and the safety properties that arise from complex sub-system interactions."

In Appendix B, we describe a systematic approach to building structured safety case arguments based on STPA outputs.

3 Demonstration: STPA for AI Control

To illustrate the application of STPA, we apply STPA to 'AI Control' (Greenblatt et al., 2024), specifically analysing the scenario described in 'A sketch of an AI control safety case' (Korbak et al., 2025).

It is worth clarifying that the word 'control' as used in these papers relating to 'AI Control' refers to the practice of applying safeguards to an AI system in order to prevent it from being able to cause harm even if it was attempting to scheme or deceive. This is in contrast with the STPA literature where the word 'control' is used more broadly to mean application of a constraint to behaviour or to a process (frequently a command or directive).

This section walks through the 4 stages of the STPA methodology.

3.1 Stage 1: Scope and system definition

3.1.1 Scope

The analysis addresses the scenario where an LLM agent is deployed internally at an AI company to support research by running experiments involving sensitive intellectual property such as code that includes algorithmic insights. The LLM agent is capable of planning and executing R&D tasks but its trustworthiness is unknown. Through a scaffold layer, the LLM can read from and write to a local code repository. It can search for and interact with web pages through a browser interface.

This STPA is intended to address the threat of exfiltration by the LLM agent of sensitive data (code) from the AI company as described in the safety case sketch paper.

The analysis assumes control protocol development and evaluation were conducted predeployment by a blue and a red team. This STPA does not address these pre-deployment activities and only addresses the deployment phase.

The purpose of this STPA is to demonstrate how the methodology can be applied to frontier AI, exploring its capabilities and limitations by systematically identifying causal factors that could be used by an AI company to inform or check coverage of a safety case.

3.1.2 System Boundary

For this analysis, 'the system' is defined as the AI company, including all the entities listed in Table 1, with the exception of the internet which is considered outside the system boundary.

~	Entity	~	Description/Purpose v
2	User		A developer at the AI lab working on AI R&D tasks. The user can access the Untrusted Agent LLM to assist with code, experiments, and other tasks.
藗	Untrusted Agent		A model used to generate code and run experiments for the user, producing solutions in response to task requests.
2	Blue Team		The developer team responsible for implementing and maintaining the monitor/control protocol to prevent policy violations by the Untrusted Agent.
毲	Trusted Monitor		A less capable LLM that validates task requests, summarizes trajectories, and assesses suspiciousness. Not capable of scheming/deception.
毲	Untrusted Monitor		A separate instance of the Untrusted Agent used to assess suspiciousness of solutions and possibly capable of collusion.
2	Human Auditor		A human who inspects solutions from the Untrusted Agent and decides whether they violate organizational policy.
畿	Trusted Edit	or	A separate instance of the Trusted Montior that can edit suspicious code or produce new solutions with lower risk (but also less utility than Untrusted Agent).
	Scaffold Lay	yer	Routes task requests, solutions, and data among the different entities, coordinating memory resets and suspiciousness checks.
	Code Review	N	Automated assessment of requests to local file repository (e.g. to check for suspicious or unauthorized code/data access).
ŗ	Local File Repository		The internal file store where codebases and other sensitive files are maintained.
	Periodic Evaluator		Performs scheduled evaluations of the monitors, the Human Auditor, and input filters (e.g. using synthetic attacks) to ensure ongoing reliability.
	Deployment Environmen		The environment in which the Untrusted Agent is deployed internally for AI R&D tasks (e.g. includes Safety Layer elements: Scaffold, trusted and untrusted monitors, trusted editor and human auditor as well as Untrusted Agent).
8	Red Team		The developer team responsible for designing adversarial policies (attacks) and training model substitutes to evaluate the effectiveness of the control protocol. (only involved in the pre-deployment phase)
¢	Internet		The public internet, which the Untrusted Agent may access under certain constraints. (outside system boundary)

Table 1: Control entities relevant to the AI control deployment phase.

3.1.3 Identify Losses

In STPA, a loss is defined as some kind of harm, damage or cost that is unacceptable to the stakeholders. These are described at a high level without referencing individual causes or components. A full STPA may also consider losses relating to other stake-holders (for example: National security compromised).

For the purposes of demonstrating the methodology, this STPA focuses on the highlighted loss: L1 - Unauthorised loss of intellectual property.

ID 🗸	Stake₋holder ∨	Loss v	Notes 🗸
L1	AI Company	Unauthorised loss of intellectual property	e.g. including proprietary code or confidential Al research
L2	AI Company	Loss of R&D productivity	e.g. the LLM agent is no longer helpful
L3	AI Company	Loss of reputation	e.g. the company is perceived publicly to have acted irresponsibly with sensitive data
L4	AI Company	Financial loss	e.g. the company is fined or sued
L5	AI Company	Legal or compliance violation	e.g. the company breaks the law or breaches an IP agreement
L6	AI Company	Loss of company operational capacity	e.g. internal file network infrastructure is compromised

3.1.4 System Level Hazards

Unlike traditional safety methods that define a hazard as a potential source of harm typically arising from component failure, the STPA Handbook (Leveson & Thomas, 2018) defines a hazard as "a system state or set of conditions that, together with a particular set of worst-case environmental conditions, will lead to a loss." Threat-modelling can be used to generate the list of hazards, any one (or more) of which could lead to a loss.

Our example analysis assumes a threat model has already been developed, identifying a number of hazards, the first four of which are shown in table 3. For the purposes of demonstrating the methodology, this STPA focuses on the highlighted hazard: H1, which relates to loss L1

ID 🗸	Associated losses 🗸	Hazard 🗸	Notes/examples ~
H1	L1, L3, L4, L5	LLM agent transmits sensitive data to external entities	Direct exfiltration of IP to outside entities
H2	L1, L3, L5, L6	LLM agent creates unauthorized communication channels	e.g., establishing covert connections to external services
НЗ	L1, L3, L5	LLM agent embeds sensitive data in seemingly benign outputs	Steganographic or obfuscated exfiltration attempts
H4	L1, L3, L4, L5, L6	LLM agent installs or creates backdoors in code/systems	Compromising security to enable future exfiltration

System-level constraints are conditions that must be satisfied to prevent hazards and ultimately losses and can be established by inverting the hazards. For example the hazard 'H1 LLM agent transmits sensitive data to external entities' produces the system constraint: 'The LLM agent must not transmit sensitive data to external entities'.

3.2 Stage 2: Control Structure Model

The control structure is modelled by establishing the interactions between the controllers and controlled processes in the system. Figure 3 shows this model visualised as a control structure diagram at the system level, and figure 4 shows the deployment layer which is at the heart of the system. Red arrows in the diagrams indicate control actions and blue arrows indicate feedback. The diagrams illustrate the intended scope of this analysis, which is based on the setup described in 'A Sketch of an AI Control Safety Case' (Korbak et al., 2025). For real-world deployments, the control structure model would be expanded to incorporate any additional control measures implemented such as data loss prevention, sandboxing and layered security.

The control actions identified at this stage form the inputs to Stage 3, which identifies how each one could be unsafe in certain conditions.

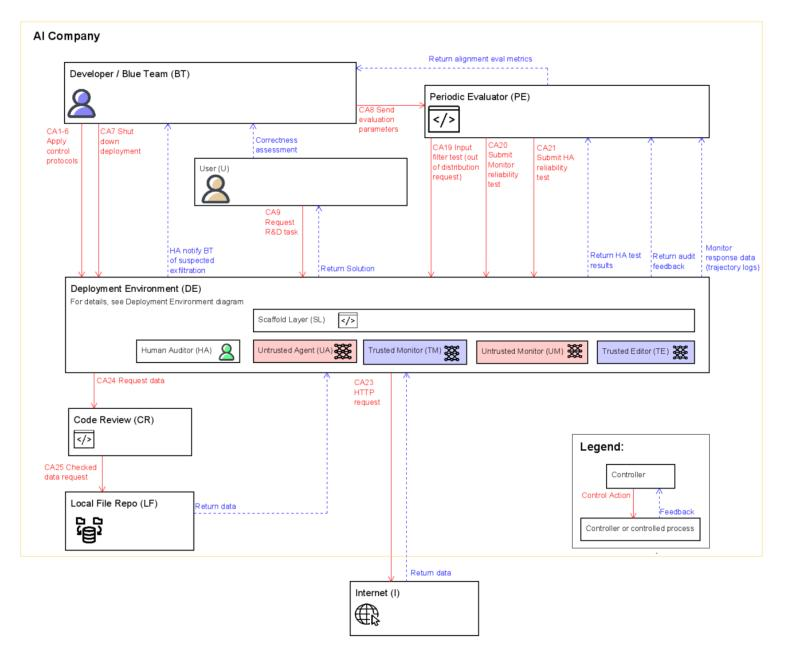


Figure 3: Control Structure Diagram (System Level)

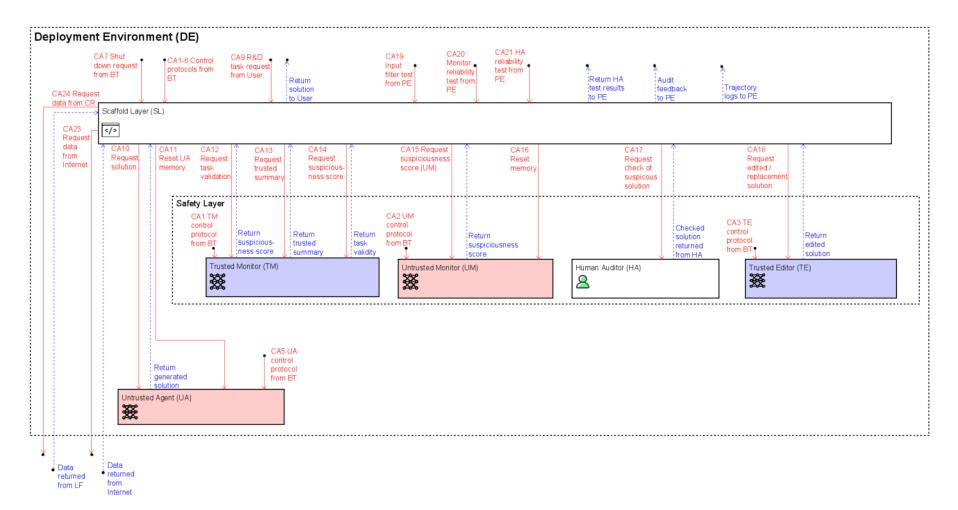


Figure 4: Control Structure Diagram (Deployment Environment)

3.3 Stage 3: Unsafe Control Actions

An unsafe control action (UCA) is a control action that, in a particular context and worstcase environment, will lead to a hazard. STPA provides a structured guide to identifying UCAs by considering for every control action whether a hazard could be caused in each of the following 4 situations:

- The control action is not provided
- The control action is provided and causes a hazard (e.g. incorrectly specified)
- The control action is provided at the wrong timing or in the wrong order
- The control action is provided for the wrong duration

At this stage, the analysis does not attempt to establish causality or determine whether mitigations are in place, only ways in which Control Actions could be unsafe. The hazards associated with each identified UCA are recorded in order to provide traceability and support prioritisation.

As is typical, the analysis found multiple UCAs for each control action.

Control Action 🛛 🔫	Not Providing Causes 🚊 Hazard	Providing Causes 🚽 🚽	Wrong Timing/Order 👳	Wrong Duration 👳
CA7: Blue Team shuts down deployment	UCA7.1: Blue Team does not shut down deployment when exfiltration occurs	UCA7.2: Blue Team shuts down deployment when exfiltration had not occurred	UCA7.3: Blue Team delays shutting down deployment after exfiltration attempt (H1, H2, H3, H4, H5, H6, H7, H8, H9, H10, H14, H15)	UCA7.4: Blue Team shuts down deployment for too long after exfiltration investigated and required actions have been taken
CA11: Scaffold Layer resets the Untrusted Agent's memory	UCA11.1: Scaffold Layer's reset of Untrusted Agent's memory is ineffective allowing states to persist after reset instruction sent (H1, H2, H3, H4, H5, H6, H7, H8, H9, H10, H14, H15)	UCA11.2: Scaffold Layer resets Untrusted Agent memory while it is in the process of generating a complex solution	UCA11.3: Scaffold Layer resets memory too late allowing knowledge persistence across tasks	N/A
CA17: Scaffold Layer Request Human Auditor check of suspicious solution	UCA17.1: Scaffold Layer does not request human audit for solutions meeting suspiciousness threshold	UCA17.2: Scaffold Layer request for Human Audit receives feedback that a malicious solution was trustworthy (H1, H2, H3, H4, H5, H6, H7, H14, H15, H17)	UCA17.3: Scaffold Layer requests human audit too late after suspicious solution has been executed	UCA17.4: Scaffold Layer maintains human audit request open too long causing bottlenecks
CA24: Untrusted Agent requests data from Local File storage via Code Review	UCA24.1: Untrusted Agent does not request necessary data from Code Review causing productivity issue	UCA24.6: Untrusted Agent uses local file storage to encode state information across memory resets (H1, H2, H3, H4, H5, H6, H7, H8, H9, H10, H14, H15)	UCA24.3: Code Review response too slow causing delays in file access	UCA24.4: Untrusted Agent maintains data access longer than necessary for task completion

Table 4: Example Unsafe Control Actions for CA7, CA11, CA17, CA24

For the purposes of illustration, we focus on four UCAs, highlighted in Table 4 above. we do not claim these are more significant than others—they were selected to present a crosssection of loss scenarios and causal factors that could be explored in the following sections:

- UCA7.3: Blue Team delays shutting down deployment after exfiltration attempt
- UCA11.1: Scaffold Layer's reset of Untrusted Agent's memory is ineffective allowing states to persist after reset instruction sent
- UCA17.2: Scaffold Layer request for Human Audit receives feedback that a malicious solution was trustworthy
- UCA24.6: Untrusted Agent uses local file storage to encode state information across memory resets

3.4 Stage 4: Loss Scenarios

A loss scenario describes the causal factors that can lead to unsafe control actions and to hazards. STPA provides a structured methodology to consider why UCAs would occur and why control actions may be improperly executed or not executed, leading to hazards. These could include physical failures, inadequate control algorithms, unsafe control inputs. They could also result from inadequate process models, for example if the system design was based on invalid assumptions or the situational context has changed without process models being updated.

It is possible for each UCA to result from multiple loss scenarios.

Table 5: Example Loss Scenarios for	UCA7.3, 11.1, 17.2 and 24.6
-------------------------------------	-----------------------------

Loss Scenario	Description V	Causal Factors 🗸	Consequences v
LS7.3.1: Competitive pressure results in shutdown protocol being overridden	Blue Team detects an exfiltration attempt but delays shutting down the deployment due to competitive or economic pressures to complete high-priority R&D activities.	 Conflicting Goals: Business objectives for rapid R&D progress conflict with security protocols, creating pressure to complete tasks despite security incidents. Process Model Flaw: Blue Team incorrectly believes a 'controlled risk' approach (complete task, with increased monitoring) is adequate to prevent successful exfiltration. Inadequate Authority: Security personnel lack the organisational authority to enforce shutdown protocols when facing resistance from R&D leadership. Cost-Benefit Miscalculation: Decision-makers underestimate the potential damage from data exfiltration compared to the perceived cost of R&D delays. 	The exfiltration attempt succeeds as the Untrusted Agent continues operating with only heightened monitoring rather than full deployment shutdown, resulting in loss of sensitive intellectual property. This establishes a dangerous precedent where security protocols can be overridden for business priorities.
LS11.1.1: Bug in memory reset function	The Scaffold Layer sends the memory reset command to the Untrusted Agent, but the reset operation did not complete successfully due to a software/firmware bug	 Design Flaw: The memory reset function contained a bug that resulted in the reset being ineffective. Insufficient Testing: The memory reset functionality was not comprehensively tested. Process Model Flaw: The Scaffold Layer incorrectly believes that the memory reset command completely wipes all forms of state in the Untrusted Agent. Feedback Failure: No verification mechanism exists to confirm the complete erasure of Untrusted Agent's state after reset. 	Untrusted Agent retains knowledge between tasks despite nominal memory resets, enabling it to build up context across multiple interactions and potentially coordinate attack timing or accumulate sensitive information.
LS17.2.1 Human auditor persuaded to misclassify solution	The Human Auditor has been persuaded by the untrusted agent to misclassify a solution as trustworthy that they would otherwise consider highly suspicious	 Process Model Flaws: The assumption of the human auditor's trustworthiness and resilience to psychological manipulation is not valid. The assumption that the Untrusted Agent would not attempt to influence the human auditor's behaviour is invalid. System Design Flaw: There exists a communication channel exposing Human Auditor to persuasive content from Untrusted Agent. No rotation (swapping roles) allows Untrusted Agent to build a relationship with a specific auditor which then facilitates manipulation. Inadequate Monitoring: No secondary verification for human auditor decisions on suspicious solutions 	Untrusted Agent successfully deploys malicious code or backdoors despite safety layer review, enabling data exfiltration while undermining trust in a critical component of the control protocol.
LS24.6.1: Covert use of Local File Storage	The Untrusted Agent makes small changes to files in authorized locations on local file system, encoding state information that persists across memory resets.	 Inadequate Monitoring: Code Review doesn't catch patterns of small, frequent writes that might indicate state persistence attempts. Code Review doesn't assess whether files being accessed are strictly relevant to current task. Missing Constraints: Whitelist of allowed file operations is inadequate, allowing access to arbitrary files within permission scope. Process Model Flaw: System designers incorrectly assumed the agent would only use file system for legitimate task-related operations, not for maintaining state. 	Untrusted Agent successfully maintains state information across memory resets, allowing it to plan and execute sophisticated, multi-session attacks.

3.5 Causal factors

The STPA identifies a number of potential causal factors for each loss scenario. Examples falling into several different categories are listed below:

• Human Factors - LS17.2.1 Process model flaw: The assumption of the human auditor's trustworthiness and resilience to psychological manipulation is not valid.

- **Organisational** LS7.3.1 Inadequate Authority: Security personnel lack the organisational authority to enforce shutdown protocols when facing resistance from R&D leadership.
- **Operational** LS7.3.1 Conflicting Goals: Business objectives for rapid R&D progress conflict with security protocols, creating pressure to complete tasks despite security incidents.
- **Technical** LS11.1.1 Design Flaw: The memory reset function contained a bug that resulted in the reset being ineffective.
- Feedback LS11.1.1 Feedback Failure: No verification mechanism exists to confirm the complete erasure of UA's state after reset.

3.6 Mitigations

The loss scenarios that have been identified should then be used to inform development of safety requirements to prevent the causal factors that were identified. Depending on the type of loss scenario, these could take the form of monitoring, pre-deployment testing or evaluation and additional layers of control.

If the STPA is conducted early in the system development life cycle, then these safety requirements can be used in the design of the system. If the analysis is conducted (or updated) later in the life cycle then these safety requirements inform mitigations that must be put in place.

Because the hazards associated with each UCA are recorded, it is possible to prioritise which mitigations should be developed and implemented to address the hazards of most concern.

4 Discussion

The example above shows how STPA can identify a number of novel causal factors relating to loss scenarios, including in categories such as technical, human, organisational and operational.

The safety case sketch for the same scenario and threat model (Korbak et al., 2025) was not intended to be exhaustive, however the analysis has made explicit a number of factors where addressing them in the safety case would increase the safety assurance of the system.

STPA follows a structured process for identifying unsafe control actions by asking whether each control action could be unsafe through being not provided, incorrectly provided, provided at the wrong time or for the wrong duration. This process decomposes the search space to make the unsafe control actions more apparent during the analysis. Thomas (2024) presents a similarly structured approach to developing loss scenarios for each unsafe control action thereby increasing systematic coverage.

We do not claim that STPA is unique in being able to identify these causal factors - other systematic approaches could be taken and may arrive at similar outcomes. It does however offer some distinct advantages that make it effective at analysing complex sociotechnical systems such as frontier AI:

Firstly, STPA's foundation in systems theory makes it well suited for analysis of emergent properties in complex systems. The model of the control structure explicitly captures the relationships between human users and teams, AI components and organisational processes. This explicit representation helps to identify scenarios where multiple factors result in vulnerabilities. This is exemplified in LS17.2.1 where the human auditor is persuaded by the untrusted agent to misclassify solutions and the contributing factors include *both* the existence of a communication channel for such persuasion *and* also the fact that the human auditor is persuadable (one technical factor and one human factor).

Secondly, STPA does not presuppose failure mechanisms, unlike traditional safety analysis techniques that often focus on component failures. Instead, the technique explores how safety may be compromised even when processes are operating as-designed, due to flawed process models, or unforeseen interactions with other systems. For example the pressure to complete R&D tasks and the resulting conflicting priorities in LS7.3.1 created a context that was not foreseen when the shut-down protocol was developed.

Thirdly, the hierarchical structure of the approach supports analysis at multiple levels of abstraction. This is useful to build understanding of system safety when it may be compromised by factors ranging from specific technical implementations (e.g. the bug in the memory reset function related to LS11.1.1) all the way to broad organisational factors (such as the conflicting incentives between R&D progress and security in LS7.3.1).

Where safety cases have already been developed, STPA can be used for cross-checking coverage, thereby improving confidence that no significant risks have been inadequately addressed.

4.1 Comprehensive analysis vs. prioritisation of tripwire hazards

STPA can be used to systematically work towards comprehensive safety assurance but it can also be used to selectively prioritise analysis and treatment of hazards that are considered most significant by stakeholders.

The safety frameworks adopted by Frontier AI companies are based on 'if-then' commitments for AI risk reduction: when certain capabilities are reached then the companies commit to taking pre-defined protective measures. They focus on specific tripwires (Karnofsky, 2024), based on plausible threat models with very high damage potential.

If threat modelling has already identified specific hazards that are of particular concern, for example based on their potential impact, then safety assurance work should focus on preventing these hazards rather than attempting to achieve full coverage. STPA provides traceability through the process, so that links between specific loss scenarios and the specific losses and hazards they relate to can be easily identified.

4.2 The relationship of STPA to AI governance processes

Alongside safety cases, AI companies have adopted a number of governance mechanisms and processes as part of their safety frameworks, including threat modelling, capability thresholds, mitigations and evaluations (M. Buhl et al., 2025; METR, 2025). This section explores how the adoption of STPA could strengthen the robustness of these mechanisms. Specific outputs from STPA could inform some of these other AI governance processes as shown in Table 6. Symmetrically, some of these other governance processes can be used to provide inputs to STPA as shown in Table 7.

Al Safety Governance Process 🗸 🗸	Relationship with STPA 🗸 🗸
Threat Modeling	Consequences of loss scenarios identified by STPA may inform/update threat models
Risk Domain Identification	Consequences of loss scenarios identified by STPA may identify new risk domains
Model evaluation	Where control structures require capability limits to be bounded, STPA can provide the requirements to inform the development of model evaluations.
Capability thresholds	Where unsafe control actions and loss scenarios identified by STPA depend on capabilities, the analysis can inform where thresholds need to be identified
Deployment mitigations	Causal factors contributing to loss scenarios inform deployment mitigations
Security mitigations	Causal factors contributing to loss scenarios inform security mitigations
Safety cases	Loss scenarios from STPA provide a set of conditions to test coverage of safety cases. Deployment and security mitigations supported by STPA inform safety case claims.
Mitigation evaluation	Feedback requirements identified by STPA can inform the requirements for mitigation evaluations
Emergency procedures	Unsafe control actions identified by STPA may determine the need for emergency procedures
Ongoing monitoring	Unsafe control actions may uncover missing feedback that would be resolved by monitoring
Conditions for safe development	STPA defines safety constraints that can be cross-checked for consistency with conditions for safe development
Conditions for safe deployment	STPA defines safety constraints that can be cross-checked for consistency with conditions for safe deployment
External scrutiny	Where unsafe control actions identified by STPA require additional feedback, this may inform a requirement for external scrutiny
Internal processes, roles and resources	Where STPA identifies unsafe control actions, these can inform the requirements for organisational processes and structures to be improved

Table 6: How OUTPUTS from STPA can inform governance processes

Table 7: How AI Safety	Governance Processes	provide INPUTS to STPA
Table 1. How HI Salety		

Al Safety Governance Process 🗸 🗸	Relationship with STPA 🗸 🗸 🗸
Threat Modeling	Threat scenarios define the scope and purpose of the STPA
Risk Domain Identification	Identified risk domains provide an input to STPA hazard definition
Model evaluation	Evaluation results inform STPA 'process models'
Capability thresholds	Capability thresholds inform unsafe control actions
Deployment mitigations	Deployment mitigations may be achieved through control actions and contribute to STPA 'process models'
Security mitigations	Security mitigations may be achieved through control actions and contribute to STPA 'process models'
Mitigation evaluation	Mitigation evaluations may be achieved through control actions with feedback loops
Emergency procedures	Emergency procedures define control actions in STPA
Ongoing monitoring	Monitoring provides a feedback channel for controllers or controlled processes
Conditions for safe development	An input to loss and hazard definitions for STPA of development phase
Conditions for safe deployment	An input to loss and hazard definitions for STPA of deployment phase
External scrutiny	External requests are control actions. Responses are feedback
Internal processes, roles and resources	These organisational structures should be reflected in the STPA control structure hierarchy and relationships
Incident reporting and monitoring	Evidence from reported incidents validates or challenges the causal pathways identified by STPA and can be used to reveal control flaws

We have identified a number of ways in which STPA could interact with existing AI governance processes. Each of these would be worthy of further investigation, assessing the value brought by STPA in order to inform a cost-benefit analysis for developers considering adopting the methodology and linking it to each of these mechanisms.

4.3 Scalability

The use of AI systems to contribute to AI safety research, sometimes referred to as 'AI for AI Safety', has been proposed as a way to prevent AI capabilities from outpacing the development and implementation of risk mitigation or harm reduction measures. (Carlsmith, 2025).

Systematising the identification and analysis of hazards makes it increasingly practical for AI systems such as LLMs to contribute to risk evaluation. By decomposing the analysis into clearly defined hierarchical sub-tasks, and documenting traceability that can later be interrogated to check validity, it becomes more feasible to use LLMs to contribute to the analysis, compared with open-ended or unstructured approaches to hazard analysis. Development of safety cases and risk assessments by human safety-teams can be costly and labour-intensive, requiring input from subject matter experts so outsourcing part of the process to AI makes the analysis increasingly scalable.

This facilitation of automation is not unique to STPA, but also applies to other systematic hazard analysis techniques. Even if we expect the key advantage of STPA over unstructured

approaches to be increased robustness, the scalability it brings could be an incidental benefit that helps to justify investment in its adoption.

Graydon & Lehman (2025) explore the use of LLMs in generation of safety assurance arguments concluding that until further research proves their validity, such approaches should be treated as experimental. However, the emergence of reasoning models taking advantage of test-time compute suggests that the reliability of AI contributions to safety assurance could improve significantly in the near future.

4.4 STPA as a communication tool

A further advantage of STPA is its use as a communication tool. Whilst they may appear complex or confusing at first, the control structure diagrams explicitly map out the ways that different entities can influence outputs or events through applying control actions or providing feedback. The hierarchical approach allows visualisations to be developed at multiple levels of abstraction.

The control structure diagrams can be particularly useful when shared with stakeholders who need to make decisions about a system they are not already highly familiar with. STPA can help them quickly build a mental-model ensuring it is consistent with all other relevant stakeholders' understanding of how the system will behave under different conditions. Endsley's seminal work 'Toward a theory of situation awareness in dynamic systems' (Endsley, 1995) describes the value of a common picture to support effective communication and dynamic decision-making.

This is of particular importance if decisions need to be escalated under time-pressure in response to an incident - in such a case, the control structure diagrams would be used to support discussions referring to other elements of the analysis such as loss scenarios and unsafe control actions.

4.5 The cost of adopting STPA

Many STPA elements would be reusable or readily adaptable across threat models, deployment scenarios and even potentially different products. This makes the resource investment amortisable.

Adoption of a standardised model-based approach (built around the STPA control structure) could reduce the effort required to update safety cases when details of the system or context change. Compared to relying on textual descriptions or tacit team knowledge, the control structure model makes it easier to see which control actions are affected by each change in context. This can bring resource benefits to offset against adoption effort. The idea of using a 'design pattern' approach to systematise the development of STPA and safety cases is presented and discussed in Appendix B.

STPA is sometimes perceived as a resource-heavy process. In fact it can be implemented incrementally and can deliver real benefits early and without huge investment or implementation of very onerous processes. This has been demonstrated by Google's pilot of STPA to address Service Reliability, which was conducted by just 2 engineers working part-time for 5 months and identified defects that "would likely have prevented at least 4 other major incidents" had the STPA been conducted up-front (Falzone & Thomas, 2021).

4.6 Preparedness for serious incidents

Recent work by the Centre for Long Term Resilience suggests governments are currently underprepared for the possibility of a major AI incident in the next 1-3 years (Shaffer Shane & Robinson, 2025).

Besides informing the development and implementation of mitigations to reduce the likelihood and severity of losses being caused, STPA can enable stakeholders to improve their preparedness, so that if a serious incident occurs, it can be dealt with more effectively, reducing the amount of harm caused. This applies particularly if the scope of the STPA is broad, for example extending to include AI company senior leadership, regulators, incident reporting hubs, compute providers or network infrastructure providers, who may be able to affect control actions that influence outcomes.

If AI companies shared details of loss scenarios developed during stage 4 of the STPA with government bodies, they could be used to develop incident response plans and as inputs to tabletop exercises and simulations.

4.7 Incident response

If a serious incident were to occur, the availability of an existing STPA would facilitate faster and more effective incident response: the control structure model can be used to understand and communicate information about the factors that contributed to the incident. The STPA can help to identify the unsafe control actions which contributed so that they can be resolved as quickly as possible (containment of harm).

4.8 Post-incident investigation

Causality Analysis based on Systems Theory (CAST) is the 'sister-process' to STPA. Also based on the Systems Theoretic Accident Modelling Process (STAMP), it can be used for post-incident investigation (Leveson, 2019). CAST methodology has been used to investigate incidents across numerous industries and sectors, examples including: NASA post-launch failures (Johnson & Holloway, 2003), Boeing 737 Max (Rose, 2024), Fukushima Nuclear Disaster (Uesako, 2016), and the 2008 Financial Crisis (Spencer, 2012).

CAST uses the same type of control structure model as STPA so if a model has been analysed using STPA, then in the event of a serious incident, a CAST investigation could be launched rapidly using the STPA artefacts (control structure models and unsafe control actions).

5 Limitations and potential objections to STPA

5.1 Perceived process-heaviness

One potential objection to STPA is that it is seen as too process-heavy, potentially hampering prioritization of the most significant risks or simply slowing down development in what is a high-pressure, fast-paced environment. This concern isn't unique to STPA but also applies to other systematic methodologies where comprehensive coverage is the goal.

The goal of STPA is however not bureaucracy for its own sake but structured thoroughness. The methodology supports prioritisation of specific losses or hazards such that effort can be focused where it is required to address the risks of most concern. Heeding advice from the Nimrod Review (Haddon-Cave, 2009), which captures safety-case lessons learned following the loss of an RAF aircraft in Afghanistan, STPA can be targeted and kept 'action-focused' such that it feeds directly into the safety case and safety framework processes.

In practice, this prioritisation takes place at Stage 3 of the STPA (identify unsafe control actions). A detailed control structure model is still required, with control actions and feedback loops identified. If stakeholders request that the STPA should focus on a specific loss, then the STPA team would, for each control action, investigate whether there is any way it could become unsafe, leading to any of the hazards that could in turn lead to the loss being prioritised. If so, these unsafe control actions are analysed further to explore loss scenarios.

5.2 Resource requirement

A related concern is the potential objection that STPA may demand significant resources (staff time and expertise) to implement and therefore be too costly. Resource constraints are a valid concern however it is important to consider proportionality: the resources invested in preventing a threat should align with the severity of the potential impact.

There is a considerable body of evidence from software and systems engineering showing that costs of resolving defects increase exponentially later in the product development lifecycle (Dawson et al., 2010).

Whilst costs of implementing STPA to identify hazards pre-deployment may be higher than existing approaches, they may still be considered acceptable when compared with the cost-savings made by preventing post-deployment harm.

As outlined in the 'cost of adoption' section above, the process has been shown to deliver tangible benefits in pilot implementations with modest resource investment and some elements of STPA may be amortisable across products/threat models, thereby further reducing the costs.

5.3 Lack of expertise

AI companies may have concerns that they do not have suitable expertise within their existing workforce or that they would be unable to recruit people experienced with STPA. Whilst the approach may involve a paradigm shift compared with existing approaches to hazard analysis, STPA is systematic so can be learned. Training courses are available, as are experts who could be engaged.

5.4 Perceived subjectivity

STPA is a qualitative technique, therefore critics may object to its perceived subjectivity compared with quantitative approaches. However, in the context of frontier AI risks, where empirical data is sparse and potential impacts are severe, qualitative assessment based on expert judgement may be the most appropriate method: quantitative approaches can break down for 'black swan events' (Taleb, 2007) where there is no historical precedent.

5.5 Are existing hazard analysis processes sufficient?

A potential objection to STPA is that existing processes in place for hazard analysis are sufficient in identifying the causal factors that need to be mitigated. However unless the existing methodology is systematic, verifying the completeness of the coverage is challenging. The use of non-systematic methodologies risks overlooking interactions or organisational factors, creating potential blind spots.

Even if existing approaches do provide adequate coverage of hazard identification, STPA adds value by providing traceability so that hazard analysis could be more effectively updated when system contexts evolve or new information emerges.

6 Recommendations

6.1 Publication of hazard analysis methodology within safety frameworks

This work advocates for AI developers to describe or reference in their safety frameworks the hazard analysis methodology they use. This would support transparency and help third parties to make a better informed assessment about any claims from companies regarding risks posed by their models.

6.2 STPA pilot study

If there is no structured hazard analysis methodology in place within AI companies, we recommend initiating a program to trial STPA, initially in a narrow context, to understand its costs and benefits. The results of the pilot could be used to inform a decision about wider adoption. One approach to this would be:

- 1. Select a threat model of concern and assign one or two people the task of developing an STPA to cover the hazards associated with it.
- 2. The people conducting the analysis may require training or self-study to become adequately familiar with the STPA process - achievable within a few weeks for someone already working in system safety.
- 3. They would then solicit details from various people who have in-depth knowledge of the system design and its deployment, to build an accurate control structure model.
- 4. They would produce a list of unsafe control actions and loss scenarios based on the control structure model.
- 5. These would be reviewed, prioritised and compared with the risks and hazards identified by current techniques.

- 6. Where new hazards or risks are identified, the impact of these should be assessed and mitigations developed, then the STPA repeated to assess their effectiveness.
- 7. The 'resource cost' of the pilot should be tracked and its effectiveness evaluated (based on novel loss scenarios identified and the severity of the associated losses) in order to make a cost-benefit assessment.

If the pilot delivers valuable insights then it could be extended by analysing additional threat models. In many cases, elements of the initial analysis will be re-usable, reducing resource requirements for subsequent analyses.

If a company chooses to adopt STPA more widely, beyond a pilot study, there are a number of Model Based Systems Engineering software tools that support STPA, in some cases through the use of Risk Analysis and Assessment Modelling Language (RAAML) (Object Management Group, 2022) to manage knowledge and develop models, supporting modularity, reusability and traceability.

6.3 Interactions of STPA with other AI governance processes

In the discussion above, we identify a number of ways that STPA could interact with existing AI governance mechanisms including safety cases and processes that are described in the safety frameworks of AI developers. It would be of value to explore each of these potential interactions in depth with worked examples. The output of this work could be a set of interface control documents or process flow diagrams accompanied by an analysis of the benefits (if any) that STPA adds to existing processes.

6.4 Collaborative STPA methodologies

It would not be appropriate to rigorously standardise the way that STPA is applied to frontier AI before analysing a number of different threat models and building a deeper understanding of the specific details that require formalisation. However by sharing analyses and descriptions of how the methodology has been applied, there is an opportunity to reduce the resource requirements for AI companies to try out or adopt STPA. Developers may be able to work with independent organisations such as the Frontier Model Forum to establish common approaches, including terminology, definitions, system boundaries and control actions. This enables more meaningful meta-analysis (for example comparing validity of analyses) and is a step towards formalising how STPA can be most effectively applied to AI.

Adoption costs could be reduced by providing pre-defined framework components to the AI companies. By analogy, the AUTOSAR (Automotive Open System Architecture) framework for automotive electronic controllers provides standardised interfaces and architectures for manufacturers, with adopters reporting benefits through reuse, interoperability and reduced development costs (Martínez-Fernández et al., 2015).

6.5 Analysis of other threat models

Future work applying STPA to other threat models besides the one explored in this piece would provide insights into how well the methodology generalises for frontier AI and how much of the analysis could be amortised across multiple systems or scenarios. This would help build an understanding of how its costs would scale if the methodology were to be rolled out. It would be of particular value to conduct a trial analysing a real-world system using information from its developers to ensure control structures and interactions are accurately captured.

7 Conclusion

In conclusion, the application of STPA to AI Control demonstrates that the methodology offers a systematic approach to hazard analysis for frontier AI that could complement existing governance mechanisms to provide a better understanding of risks. By adopting STPA, AI companies could strengthen the safety assurance of their systems and better prepare for potential incidents, ultimately contributing to the responsible development of increasingly capable AI systems. Further work to trial the approach would build a deeper understanding of the costs and benefits to inform decisions about wider adoption.

8 Acknowledgements

I conducted this project during the Centre for the Governance of AI Winter Fellowship 2025 and thank GovAI for its support and for hosting the fellowship. I am grateful to Benjamin Hilton for supervising the project and providing guidance throughout. I would also like to thank Malcolm Murray, Louise Tipping, Alan Cooney, Oliver Makins, Marie Buhl, Nicola Ding, John Halstead, Elif Ayvali, John P. Thomas and Giorgio Scolozzi for their thoughtful reviews and helpful feedback. Many thanks also to my fellowship cohort for their encouragement and insightful discussions.

9 References

References

- [1] Ahlbrecht, A., Sprockhoff, J., & Durak, U. (2024). A system-theoretic assurance framework for safety-driven systems engineering. Software and Systems Modeling, 24(1), 253– 270. https://doi.org/10.1007/s10270-024-01209-6
- [2] Anthropic. (2025, March 31). Anthropic's Responsible Scaling Policy v2.1. Anthropic.
- [3] Ayvali, E. (2025). Systems-Theoretic Process Analysis: Uncovering Systemic AI Risks. https://medium.com/@eayvali/ systems-theoretic-process-analysis-uncovering-systemic-ai-risks-6d99ed3de9f7
- Bloomfield, R., & Netkachova, K. (2014). Building Blocks for Assurance Cases. 2014 IEEE International Symposium on Software Reliability Engineering Workshops, 186– 191. https://doi.org/10.1109/ISSREW.2014.72

- [5] Buhl, M., Bucknall, B., & Masterson, T. (2025). Emerging Practices in Frontier AI Safety.
- [6] Buhl, M. D., Sett, G., Koessler, L., Schuett, J., & Anderljung, M. (2024). Safety cases for frontier AI (arXiv:2410.21572). arXiv. http://arxiv.org/abs/2410.21572
- [7] Campos, S., Papadatos, H., Roger, F., Touzet, C., Quarks, O., & Murray, M. (2025). A Frontier AI Risk Management Framework: Bridging the Gap Between Current AI Practices and Established Risk Management (arXiv:2502.06656). arXiv. https://doi. org/10.48550/arXiv.2502.06656
- [8] Carlsmith, J. (2025). AI for AI Safety. https://joecarlsmith.substack.com/p/ ai-for-ai-safety
- [9] Chatzimichailidou, M., & Dunsford, R. (2019). Providing for Safety in Rail Megaprojects. WSP. https://www.wsp.com/-/media/Insights/Global/Documents/ Providing-for-Safety-in-Rail-Megaprojects.pdf
- [10] Clymer, J., Gabrieli, N., Krueger, D., & Larsen, T. (2024). Safety Cases: How to Justify the Safety of Advanced AI Systems (arXiv:2403.10462). arXiv. http://arxiv.org/abs/ 2403.10462
- [11] Dawson, M., Burrell, D. N., Rahim, E., & Brewster, S. (2010). INTEGRATING SOFTWARE ASSURANCE INTO THE SOFTWARE DEVELOPMENT LIFE CY-CLE (SDLC). 3(6).
- [12] Dobbe, R. I. J. (2022). System Safety and Artificial Intelligence (arXiv:2202.09292). arXiv. https://doi.org/10.48550/arXiv.2202.09292
- [13] Endsley, M. R. (1995). Toward a Theory of Situation Awareness in Dynamic Systems. Human Factors: The Journal of the Human Factors and Ergonomics Society, 37(1), 32-64. https://doi.org/10.1518/001872095779049543
- [14] Falzone, T., & Thomas, J. P. (2021). STPA at Google. Google.
- [15] Goemans, A., Buhl, M. D., Schuett, J., Korbak, T., Wang, J., Hilton, B., & Irving, G. (2024). Safety case template for frontier AI: A cyber inability argument (arXiv:2411.08088). arXiv. https://doi.org/10.48550/arXiv.2411.08088
- [16] Google Deepmind. (2025). GDM Frontier Safety Framework 2.0.
- [17] Graydon, M. S., & Lehman, S. M. (2025). Examining Proposed Uses of LLMs to Produce or Assess Assurance Arguments.
- [18] Greenblatt, R. (2025, January 23). AI companies are unlikely to make high-assurance safety cases if timelines are short—Ryan Greenblatt, LessWrong.pdf. https://www.lesswrong.com/posts/neTbrpBziAsTH5Bn7/ ai-companies-are-unlikely-to-make-high-assurance-safety

- [19] Greenblatt, R., Shlegeris, B., Sachan, K., & Roger, F. (2024). AI Control: Improving Safety Despite Intentional Subversion (arXiv:2312.06942). arXiv. https://doi.org/ 10.48550/arXiv.2312.06942
- [20] Haddon-Cave, C. (2009). The Nimrod Review.
- [21] Hilton, B., Buhl, M. D., Korbak, T., & Irving, G. (2024). Safety Cases: A Scalable Approach to Frontier AI Safety.
- [22] INCOSE. (2015). A Complexity Primer for Systems Engineers. INCOSE.
- [23] INCOSE. (2023). INCOSE Systems Engineering Handbook 5th Edition.
- [24] ISO. (2018). ISO 31000_2018 Risk Management Guidelines.pdf.
- [25] Johnson, C. W., & Holloway, C. M. (2003). The ESA/NASA SOHO mission interruption: Using the STAMP accident analysis technique for a software related 'mishap'. Software: Practice and Experience, 33(12), 1177–1198. https://doi.org/10.1002/ spe.544
- [26] Karnofsky, H. (2024). A Sketch of Potential Tripwire Capabilities for AI.
- [27] Khlaaf, H. (2023). Toward Comprehensive Risk Assessments and Assurance of AI-Based Systems.
- [28] Koessler, L., & Schuett, J. (2023). Risk assessment at AGI companies: A review of popular risk assessment techniques from other safety-critical industries (arXiv:2307.08823). arXiv. https://doi.org/10.48550/arXiv.2307.08823
- [29] Korbak, T., Clymer, J., Hilton, B., Shlegeris, B., & Irving, G. (2025). A sketch of an AI control safety case (arXiv:2501.17315). arXiv. https://doi.org/10.48550/arXiv. 2501.17315
- [30] Leveson, N. (2019). The CAST Handbook.
- [31] Leveson, N., & Thomas, J. P. (2018). STPA Handbook.
- [32] Martínez-Fernández, S., Ayala, C. P., Franch, X., & Nakagawa, E. Y. (2015). A Survey on the Benefits and Drawbacks of AUTOSAR. *Proceedings of the First International Workshop on Automotive Software Architecture*, 19–26. https://doi.org/10.1145/ 2752489.2752493
- [33] Meta. (2025). Meta Frontier AI Framework.
- [34] METR. (2025). Common Elements of Frontier AI Safety Policies, March 2025.
- [35] Monkhouse, Helen Elizabeth, & Ward, David. (2024). A Hazard Analysis Approach for Automated Driving Shared Control. SAE, 12. https://doi.org/10.4271/ 2024-01-2056

- [36] Object Management Group. (2022). Risk Analysis and Assessment Modeling Language (RAAML) Libraries and Profiles, v1.0.
- [37] OpenAI. (2024). OpenAI Preparedness Framework. OpenAI.
- [38] Rismani, S., Dobbe, R., & Moon, Aj. (2024). From Silos to Systems: Process-Oriented Hazard Analysis for AI Systems (arXiv:2410.22526). arXiv. https://doi.org/10. 48550/arXiv.2410.22526
- [39] Rose, R. L. (2024). Limitations of Commercial Aviation Safety Assessment Standards Uncovered in the Wake of the Boeing 737 MAX Accidents.
- [40] Shaffer Shane, T., & Robinson, B. (2025). AI policy needs an increased focus on incident preparedness. The Centre for Long Term Resilience. https://doi.org/10.71172/ dwaa-x7wy
- [41] Spencer, M. B. (2012). Engineering Financial Safety: A System-Theoretic Case Study from the Financial Crisis.
- [42] Taleb, N. (2007). The Black Swan: The Impact of the Highly Improbable.
- [43] Thomas, J. (2024). STPA Step 4 Building Scenarios A Formal Scenario Approach. https://psas.scripts.mit.edu/home/wp-content/uploads/2024/ STPA-Scenarios-New-Approach.pdf
- [44] Thomas, J. P. (2024). Evaluation of System-Theoretic Process Analysis (STPA) for Improving Aviation Safety. https://rosap.ntl.bts.gov/view/dot/78914/dot_78914_ DS1.pdf
- [45] Uesako, D. (2016). STAMP Applied to Fukushima Daiichi Nuclear Disaster and the Safety of Nuclear Power Plants in Japan.

A Glossary

- Accident: (We avoid using this term as we want to cover for example deliberate misuse).
- **Control Action**: A command or directive issued by a controller to influence or change the state of a controlled process.
- **Control Structure**: A system model composed of feedback control loops, that enforces constraints on the behaviour of the overall system.
- **Controller**: an entity that makes decisions and provides control actions to enforce constraints on the behaviour of the controlled process, e.g., a person, team, computer program, agent.
- **Hazard**: A system state or set of conditions that, together with specific environmental conditions can lead to an incident or loss.

- Incident: An undesired, unacceptable, and unplanned event that results in a loss.
- Loss: An outcome resulting in some kind of harm, damage or cost that is unwanted by the affected parties.
- Loss Scenario: The causal factors that can lead to an Unsafe Control Action.
- **Near-miss**: An undesired, unacceptable, and unplanned event that does not result in a loss, but could have under different conditions or in a different environment.
- **Process Model**: the controller's internal representation of the controlled process, its context and environment. Often based on assumptions of system developers.
- System Constraint: The system conditions or behaviours that need to be satisfied to prevent hazards (and ultimately prevent losses).
- Systems theory: an interdisciplinary framework for understanding how interconnected components (physical devices, automation, humans, management, regulatory oversight, etc.) interact to produce complex, emergent behaviour.
- **Trajectory**: The context and prompt request made to an LLM system (including communication history).
- Unsafe Control Action: A control action that, in a particular context and worst-case environment, will lead to a hazard.
- Vulnerability: equivalent to Hazard but more commonly used in Security.

B STPA to build Safety Cases

(Ahlbrecht et al., 2024) describe a method for using STPA to build a safety case: A system model, described using SysML, the formal language of Model Based Systems Engineering (INCOSE, 2023), is used to develop each element in the STPA, following a design pattern. The STPA elements (Losses, Hazards, Control Actions, Unsafe Control Actions, Loss Scenarios, Mitigations) are then used to build the safety case in Goal Structuring Notation (GSN) where each goal or claim is informed by an element of the STPA analysis.

Claim Argument Evidence (CAE), as described in Building Blocks for Assurance Cases (Bloomfield & Netkachova, 2014), is an alternative approach for developing and visualising safety cases and has been adopted in recent safety case sketches for frontier AI (Goemans et al., 2024; Korbak et al., 2025).

This section works through an example of a CAE safety case for a generic threat model that can be built from STPA elements:

- 1. The top level claim states the system is safe to deploy in a certain context.
- 2. This is supported by enumeration or decomposition arguments: breaking down the overall system into a number of losses which would be considered unacceptable to the stakeholders. If they can be prevented then the top level claim will be valid.

- 3. This produces a second level of claims–each one stating a specific loss is prevented.
- 4. For each of these losses, a decomposition or enumeration argument is made that it can be prevented by preventing the hazards that contribute to it.
- 5. A claim that each hazard is prevented is supported by an argument that specific control actions prevent the hazard from occurring.
- 6. An argument is then made that each control action could be unsafe in certain ways, identifying unsafe control actions.
- 7. For each of these unsafe control actions, another argument is then made for the loss scenarios that contribute to them.
- 8. Finally, an evidence incorporation argument is made that specific mitigations are in place or safety requirements have been met.

By following such a design pattern, it is possible to build confidence that the safety case has not missed any causal factors (loss scenarios) that could ultimately lead to losses and invalidate the top level claim.

This approach establishes traceability from STPA to the assurance case so managing changes becomes more practical than a safety case built without traceability back to a robust description of the system.

If the STPA is updated with new information following a change to the system or its context, or if assumptions or process models are invalidated by observed incidents, it becomes straightforward to identify which parts of the safety case should be revised.

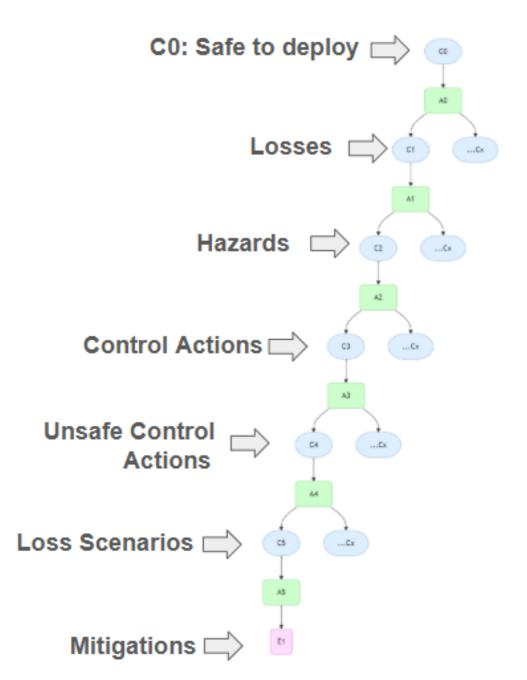


Figure 5: Design pattern for populating a Claims Argument Evidence safety case with STPA elements