Formation of Magnetic Switchbacks via expanding Alfvén Waves

T.A. Bowen¹, A. Mallet¹, C. I. Dunn^{1&2}, J. Squire³, B.D.G. Chandran⁴, R. Meyrand³, N. Davis⁴, T. Dudok de Wit^{5,6}, S.D. Bale^{1&2}, S.T. Badman⁷, and N. Sioulas¹

- Space Sciences Laboratory, University of California, 7 Gauss Way, Berkeley, CA 94720 e-mail: tbowen@berkeley.edu
- Physics Department, University of California, Berkeley, CA 94720
- Department of Physics, University of Otago, 730 Cumberland St., Dunedin 9016, New Zealand
- Department of Physics & Astronomy, University of New Hampshire, Durham, NH 03824, USA
- LPC2E, CNRS and University of Orléans, Orléans, France
- ISSI, Bern, Switzerland
- Harvard & Smithsonian Center for Astrophysics, Cambridge, MA, USA

April 21, 2025

ABSTRACT

Context. Large-amplitude inversions of the solar wind's interplanetary magnetic field have long been documented; however, observations from the Parker Solar Probe (PSP) mission have renewed interest in this phenomenon as such features, often termed switchbacks, may constrain both the sources of the solar wind as well as in-situ nonlinear dynamics and turbulent heating.

Aims. We aim to show that magnetic field fluctuations in the solar wind are consistent with Alfvénic fluctuations that naturally form switchback inversions in the magnetic field through expansion effects.

Methods. We examine PSP observations of the evolution of a single stream of solar wind in a radial scan from PSP's tenth perihelion encounter from $\approx 15-50R_{\odot}$. We study the growth and radial scaling of normalized fluctuation amplitudes in the magnetic field, $\delta B/B$, within the framework of spherical polarization. We compare heating rates computed via outer-scale decay from consideration of wave-action to proton heating rates empirically observed through considering adiabatic expansion.

Results. We find that the magnetic field fluctuations are largely spherically polarized and that the normalized amplitudes of the magnetic field, $\delta B/B$, increases with amplitude. The growth of the magnetic field amplitude leads to switchback inversions in the magnetic field. While the amplitudes do not grow as fast as predicted by the conservation of wave action, the deviation from the expected scaling yields an effective heating rate, which is close to the empirically observed proton heating rate.

Conclusions. The observed scaling of fluctuation amplitudes is largely consistent with a picture of expanding Alfvén waves that seed turbulence leading to dissipation. The expansion of the waves leads to the growth of wave-amplitudes, resulting in the formation of

Key words. plasma

April 21, 2025

Context. Large tions from the may constrain Aims. We aim switchback inv. Methods. We encounter from δB/B, within to of wave-action Results. We fi magnetic field magnetic field expected scalin Conclusions. Turbulence lead switchbacks.

Key words. Introduction

Fluctuations in the kinetic scales are onetohydrodynamic tion of the spatioter flow velocity, and equations in terms eigenmodes correspropagating structus solar wind fluctuations. Fluctuations in the solar wind at scales much larger than ionkinetic scales are often approximated in the framework of magnetohydrodynamics (MHD), which provides a complete description of the spatiotemporal evolution of the magnetic field, plasma flow velocity, and plasma density. Linearization of the MHD equations in terms of small-amplitude plane waves identifies eigenmodes corresponding both propagating waves and nonpropagating structures that share characteristics with observed solar wind fluctuations. The Alfvén (1942) mode, which is associated with proportional magnetic field and velocity fluctuations $\delta \mathbf{v} \propto \delta \mathbf{B}$, is known to agree well with observed polarization signatures of the solar wind (Belcher & Davis 1971).

While small amplitude approximations to MHD are useful in describing observed turbulence, the solar wind is often subject to large-amplitude fluctuations in the magnetic field with $(|\delta \mathbf{b}|/|\mathbf{b}_0| \sim 1)$ that maintain constant magnitude

$$|\mathbf{b}| = |\mathbf{b}_0 + \delta \mathbf{b}| = const,$$

and appear spherically-polarized (Goldstein et al. 1974; Lichtenstein & Sonett 1980; Riley et al. 1996; Gosling et al. 2009). Constant magnitude fluctuations are highly prevalent in the innerheliosphere observed by PSP (Dudok de Wit et al. 2020; Dunn et al. 2023). These fluctuations share characteristics of finite- and large-amplitude Alfvén waves, which maintain constant magnitude of the total magnetic field (Barnes & Hollweg 1974; Goldstein et al. 1974), and thus appear spherically or arc polarized. Specifically, large-amplitude fluctuations in the solar wind have a component parallel the mean field that maintains Alfvénic correlations (Matteini et al. 2015); consequently, these fluctuations appear as "one-sided" enhancements in the solar wind velocity (Gosling et al. 2009; Matteini et al. 2015). The constraints imposed by the large-amplitude nature contrast the small-amplitude Alfvén mode, which is a fluctuation purely perpendicular the mean magnetic field. The large-amplitude, arc and spherically polarized Alfvén modes are, like the small-amplitude (linear, plane-polarized) Alfvén mode, exact solutions of MHD, and thus their ability to dissipate energy at large scales is negligible. Accordingly, even in these large amplitude states, which have recently been shown to occur in hybrid-kinetic models (Matteini et al. 2024), a turbulent cascade, or other nonlinearities (Tenerani et al. 2020), must drive energy in the large amplitude fluctuations to smaller, dissipative scales.

Recent observations from NASA's Parker Solar Probe mission (PSP) highlight large-amplitude inversions of the magnetic field, (Bale et al. 2019; Kasper et al. 2019; Dudok de Wit et al. 2020) many of which are strongly Alfvénic (Horbury et al. 2020; Laker et al. 2021; Mozer et al. 2020; Larosa et al. 2021). These fluctuations, which have been termed "switchbacks" (SBs), are a signature of solar wind sources, and may be important in the energy budget of the solar wind heating as it expands into the heliosphere. The origin of large-amplitude SB fluctuations are a subject of significant debate and a comprehensive discussion is found in Raouafi et al. (2023a). In this Letter, we focus on the connection between spherically polarized waves and the in situ development of SBs.

Several authors have suggested that SBs likely arise in situ growth of Alfvén waves in an expanding solar wind (Shoda et al. 2021; Squire et al. 2020; Mallet et al. 2021; Johnston et al. 2022), which explicitly couples the SB fluctuations to the largeamplitude Alfvénic state. Here, we perform an observational analysis of the radial evolution of the spherically polarized, constant magnitude state. We identify a stream of fast wind in which the magnetic field fluctuations maintain strong spherical polarization as they propagate outwards; a stationary frame of the observed fluctuations is identified using de Hoffmann-Teller (dHT) analysis and found to well approximate the Alfvén speed, suggesting that these spherically polarized waves are indeed Alfvén waves. Bowen et al. (2025) have performed an analysis of the nonlinear turbulent interactions that occur in these states. Application of conservation of wave-action (Heinemann & Olbert 1980; Chandran & Hollweg 2009) demonstrates that the evolution of fluctuations in the stream is consistent with WKB expansion of large amplitude waves undergoing some amount of turbulent dissipation, which we find is consistent with proton heating rates. Expansion leads to the growth of normalized fluctuation amplitude dB/B, where dB is understood as the rms amplitude of δB , leading to larger rotations in the field that resemble SBs. The growth of dB/B leads to larger fractions of the solar wind magnetic field "switching back" at larger distances. These results suggest that SBs form in situ in the solar wind and that the decay of the large-amplitude state is a dominant contributor to solar wind heating.

2. Parker Solar Probe Observations

We study a five-day stream from Parker Solar Probe's 10th perihelion encounter Nov, 16-21, 2021. During this interval, PSP traversed from a heliocentric distance of $54.9R_{\odot}$ down to 14.3 R_{\odot} . The Encounter 10 stream is thought to be connected to a single coronal hole (Badman et al. 2023) and the dynamical outer-scale evolution has been previously studied by Davis et al. (2023) and Huang et al. (2023), who report the growth of turbulence from an outer-scale population of Alfvénic fluctuations. Magnetic field data is obtained from the electromagnetic PSP/FIELDS experiment Bale et al. (2016) and proton moments from the PSP/SWEAP investigation's (Kasper et al. 2016) electrostatic analyzer (Livi et al. 2022).

We separate the interval into N=355 one hour sub-intervals. Each sub-interval overlaps its neighbors by 2/3, e.g. each sub interval starts 20 minutes after the start of the previous sub interval. Overlapping was used to increase statistics. In each subinterval we compute the mean magnetic field vector $\mathbf{B}_0 = \langle \mathbf{B} \rangle$, its magnitude $B_0 = |\mathbf{B}_0|$. We also compute mean magnetic field magnitude $B = \langle |\mathbf{B}| \rangle$, the mean solar wind speed $V_{sw} = |\langle \mathbf{V}_p \rangle|$, and the Alfvén speed $V_A = B_0/\sqrt{\mu_0 \rho_0}$, where μ_0 is the magnetic permeability and ρ_0 is the mean mass density of each hour

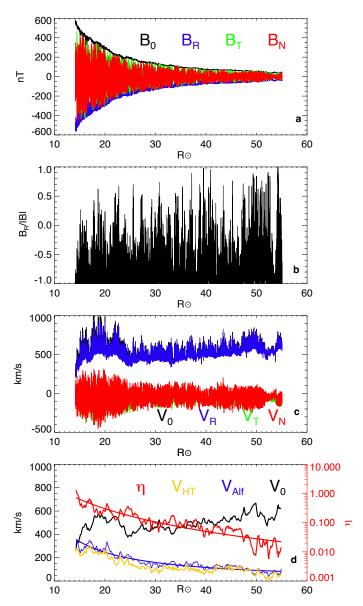


Fig. 1. a) FIELDS magnetic field data in RTN coordinates, magnitude |B| is shown in black. b) Radial component of magnetic field normalized to field magnitude $B_R/|B|$, large scale inversions in B_R known as switchbacks are observed. c) SWEAP SPAN velocity measurements in RTN coordinates, |V| is shown in black. d) Computed de Hoffmann-Teller frame speed V_{dHT} , Alfvén speed V_A , and average wind speed V_{sw} and $\eta = (V_A/V_{sw})^2$.

computed from quasithermal noise densities (Moncuquet et al. 2020; Pulupa et al. 2017). We define $\eta = (V_A/V_{sw})^2$ following Chandran & Hollweg (2009).

Figure 1(a-c) show the vector magnetic field, the normalized $B_R/|B|$ compnent, and solar wind velocity vector of the interval respectively as a function of radial distance R. Figure 1(d) shows estimates of η , V_A , and V_{sw} computed in each subinterval, along with the power-law fits to each quantity in the form $\bar{\eta} = \eta_0 (r/r_0)^{\alpha_\eta}$.

Figure 1(d) additionally shows the de Hoffmann Teller (dHT) frame computed in each hour-long interval. The dHT frame minimizes the rms value of the convected electric field $\mathbf{E} = -\mathbf{v} \times \mathbf{B}$ (Khrabrov & Sonnerup 1998) corresponding to aligned magnetic and velocity fluctuations. The frame with zero-electric field corresponds to a stationary frame for electromagnetic fluctuations

with no parallel electric field, such as Alfvén waves. We obtain the dHT through minimizing E^2 for each interval:

$$E^{2} = \sum_{i} ((\mathbf{V}_{dHT} - \mathbf{v}_{i}) \times \mathbf{B}_{i})^{2}, \qquad (1)$$

$$\frac{\partial E^2}{\partial \mathbf{V}_{dHT}} = 0. (2)$$

The dHT frame, \mathbf{V}_{dHT} , is invariant under multiplicative scalings of \mathbf{B} , and is thus not sensitive to Alfvénic normalization. Matteini et al. (2015) previously have used the dHT frame to study the minimization of the convected electric field via spherical polarization. Additionally, the dHT has been used to study and classify switchbacks (Horbury et al. 2020). Recently, Agapitov et al. (2023) demonstrated that a shared dHT exists between the SB fluctuations and the surrounding solar wind. Figure 1(d) shows that the magnitude of the dHT frame, $|\mathbf{V}_{dHT}|$ follows the Alfvén speed closely, which suggests that the outer, 1 hour long scales consist predominantly of Alfvénic fluctuations.

In each interval we also compute the RMS fluctuation quantitiy of the magnetic field, dB; we furthermore compute rms quantities of the magnetic field perpendicular to the mean field, dB_{\perp} , and parallel the mean field, dB_{\parallel} . To highlight the spherically polarized nature of this stream, we fit the vector magnetic field data in each sub-interval to a spherical shell of constant magnetic field magnitude B^{sph} , using linear-least square optimization techniques. We project each vector magnetic field measurement onto the spherical shell to produce a spherically polarized \mathbf{B}^{sph} , that points parallel to the measured B at each time, but with a constant magnitude $|\mathbf{B}^{sph}|$. We compute the RMS fluctuation quantities of the spherically polarized magnetic field perpendicular to the mean field, dB_{\perp}^{sph} , parallel the mean field dB_{\parallel}^{sph} . Furthermore, we compute the residuals $\mathbf{B}_C = \mathbf{B} - \mathbf{B}^{sph}$, corresponding to compressible fluctuations off of the spherical shell, and report their average values for each interval as $dB_C = \sqrt{\langle \mathbf{B}_C^2 \rangle}$. As the spherically polarized \mathbf{B}^{sph} vector is parallel to \mathbf{B}^{sph} at each measurement, the deviation off the sphere is essentially equal to $|\mathbf{B}| - \langle |\mathbf{B}| \rangle$, such that dB_C is equivalent to the rms of d|B|.

Figure 2(a) shows the radial dependence of RMS quantities dB_{\perp} , dB_{\parallel} , while Figure 2(b) shows the spherically confined quantities dB_{\perp}^{sph} , dB_{\parallel}^{sph} alongside dB_{C} and B_{0} . The spherically constrained dB_{\perp}^{sph} , dB_{\parallel}^{sph} are nearly identical to the unconstrained quantities indicating the strong spherical polarization throughout the stream. The deviation off of the sphere is dB_{C} , and significantly smaller than the perpendicular or parallel rms fluctuations, indicating that the data in each interval is well fit by a sphere.

Given the strong spherical polarization, which includes significant fluctuations parallel the mean and that maintains a stationary dHT frame that is consistent with the Alfvén speed, we argue that the spherically polarized magnetic field fluctuations correspond to an outward propagating, finite-amplitude, Elsasser mode $\mathbf{z}^{\pm} = \mathbf{v} \pm \mathbf{b}$ with $\mathbf{z}^{+} \approx 2\mathbf{b}^{sph}$, where $\mathbf{b}^{sph} = \mathbf{B}^{sph}/\sqrt{\mu_0\rho}$. We use a linear least square fit in log-log space of dB^{sph} and radius R/R_{\odot} to approximate power-law scalings $d\bar{B}^{sph} = dB_0^{sph}(R/R_{\odot})^{\alpha_{dB}}$; we find $\alpha_{dB} = 1.67$, which is shown in blue in Figure 2(b).

The quantity η is used to define the quantities \mathbf{g}^{\pm} from the Elsasser fluctuations \mathbf{z}^{\pm} as

$$\mathbf{z}^{\pm} = \mathbf{g}^{\pm} \frac{\eta^{1/4}}{1 \pm \eta^{1/2}}.$$
 (3)

The quantity g^{+2} , which corresponds to the outward-propagating Elsasser variable \mathbf{z}^+ , is ideally conserved in the absence of dissipation and heating, and is conserved even for large-amplitude fluctuations, so long as they remain spherically polarized Hollweg (1974). We compute $dz^+ = 2dB^{sph}/\mu_0\rho$ from a linear least square fit in log space of the form $d\bar{z}^+ = dz_0^+(R/R_\odot)^{\alpha_{dz^+}}$. Using dz_0^+ , we define dg_0^+ . We compute dissipationless scalings for $\bar{g}'(R)$ and $\bar{z}'(R)$ from Equation (3), g_0^+ , and the scaling of $\bar{\eta}$; the dissipationless dB'(R), with approximate power law scaling $\alpha_{dB'} = 1.22$, is similarly computed and plotted in red in Figure 2(b).

Figure 2(c) shows normalized amplitudes dB/B_0 that grow with radius. We compute a power law fit to dB_{\perp}^{sph}/B_0 with a scaling of $R^{0.31}$, the dissipationless scaling of $dB^{sph'}/B_0$, which is how the amplitudes would grow without heating, is found to be $R^{0.68}$. We compute a power law fit to dB_{\parallel}^{sph}/B_0 with a scaling of $R^{0.41}$. Compressible fluctuations, dB_C/B_0 , remain at ≈ 0.01 of the mean magnetic field up until about $50R_{\odot}$, when there is significant growth.

The observed deviation of dB from the dissipationless dB'(R) indicates the decay of large amplitude fluctuations, likely associated with dissipation and extended heating of the solar wind. Following Chandran & Hollweg (2009) and Chandran & Perez (2019), we obtain a decay rate for the large scale Alfvénic fluctuations as:

$$Q(R) = -\frac{\rho_0}{4(1+\eta^{1/2})}g^{+2}\frac{d\bar{V}_A}{dR}$$
 (4)

where the derivative $\frac{d\bar{V}_A}{dR}$ is obtained from the power-law fit \bar{V}_A . Importantly, this estimate of Q(R) in Eq. 4 should correspond to the total turbulent heating rate that is deposited in both ions and electrons.

Figure 3(a) shows the estimated heating rate from the conservation of wave-action Q(R). We compare this quantity to the proton and electron heating rates $Q_{e,p}$, as well as the turbulent cascade rate ϵ . Recent work has highlighted that analysis of the proton heating rate is best obtained via direct analysis of particle properties (Zaslavsky 2023; Mozer et al. 2023). For each individual sample in the stream we compute the pressure perpendicular and parallel the magnetic field p_{\perp} and p_{\parallel} and the constants $C_{\parallel} = p_{\parallel}B^2/n^3$ and $C_{\perp} = p_{\perp}/nB$, which are related to the heating terms $Q_{p\perp}$ and $Q_{p\parallel}$ via

$$p_{\parallel} \frac{d \ln C_{\parallel}}{dt} = Q_{p\parallel} \tag{5}$$

$$p_{\perp} \frac{d \ln C_{\perp}}{dt} = Q_{p\perp} \tag{6}$$

(Chew et al. 1956; Zaslavsky 2023; Mozer et al. 2023). The anisotropic pressures are computed from the PSP SPAN-I Temperature tensor (Livi et al. 2022), which is rotated into field aligned coordinates. We include only SPAN-I observations where more than 60 energy bins had finite, non-zero counts, which is intended to remove observations where the plasma is out of SPAN's limited field of view. We additionally implemented drifting bi-Maxwellian fits of a core and beam population to the SPAN-i data (Bowen et al. 2024b) and computed effective parallel and perpendicular pressures following Klein et al. (2021); no significant deviations were found when implementing the moments versus the fit approximations to the SPAN-i data.

We compute power-law fits $\bar{C}_{\perp}(R)$ and $\bar{C}_{\parallel}(R)$. From which Q_{n} is estimated as

$$Q_p = p \frac{d \ln \bar{C}}{dt},\tag{7}$$

and the time derivative is approximated using the convective derivative $d/dt = V_{sw}d/dR$. Figure 3(a) shows $Q_p = Q_{p\perp} + Q_{p\parallel}$ to demonstrate general agreement between the total proton heating observed from the plasma parameters versus the expected heating from the deviations from conservation of wave action in Equation 4. There is some subtlety to the use of |B| or B_0 in the CGL approach (Marsch et al. 1983; Perrone et al. 2019; Zaslavsky 2023); though we leave in-depth discussion to CGL invariants to future discussion, we do note that the use of |B| or B_0 in Equation 7 results in only a 10% difference in heating rates.

We additionally consider the electron heating through scaling of the QTN estimate of the electron temperature, Moncuquet et al. (2020), which is available up to approximately $40R_{\odot}$. Though we do not have measurements of electron temperature anisotropy to perform the CGL analysis, we implement the following electron heating formula

$$Q_e = \frac{3}{2} n_e V_{sw} k_B \frac{dT_e}{dR} - V_{sw} k_B T_e \frac{dn_e}{dR}$$
(8)

(Cranmer et al. 2009; Bandyopadhyay et al. 2023), where terms corresponding to collisonal heating and the Parker spiral effects are omitted due to their minimal effects. We have also omitted consideration of heat flux which is likely negigible compared to contributions from wave heating Halekas et al. (2023) in these faster streams. Though heat-flux is likely important for the electron energy budget in the inner helioshere (Halekas & et al. 2020; Berčič et al. 2020). In evaluating Equation 8, we use direct measurements of n_e and T_e and derivatives of the power law fits to estimate gradients $(d\tilde{T}_e/dR)$ and $d\tilde{n}_e/dR$) as directly computing gradients results in significant noise lacking in clear interpretation. A corresponding equation for Q_p similar to Eq. 8 exists, though the results are indistinguishable from the analysis obtained via consideration of CGL invariants. Figure 3(a) shows that Q_e is substantially lower than Q_p , the ratio of Q_p/Q_e is shown in Figure (3b) and a PDF is shown in Figure 3(c), the median value of Q_p/Q_e is approximately 4, such that only $\approx 20\%$ of energy is dissipated into electrons.

These quantities can further be compared to the turbulent cascade rate ϵ , which we compute using the Politano & Pouquet (1998) 3rd order scaling relations:

$$Y^{\pm}(l) = -\frac{4}{3}\epsilon^{\pm}l\tag{9}$$

$$Y^{\pm}(l) = \langle \hat{l} \cdot \Delta \mathbf{z}^{\mp} | \Delta \mathbf{z}^{\pm} |^{2} \rangle \tag{10}$$

where $\Delta \mathbf{z}^{\pm}$ refer to two point increments in the Elsasser variables and the Taylor hypothesis is used to convert from time-lags τ to the spatial scale l as $\tau \langle \mathbf{V}_p \rangle = l \hat{l}$. The total energy cascade rate is equal to $\epsilon = (\epsilon^+ + \epsilon^-)/2$. For each interval, we compute ϵ^{\pm} for a range of lags between 1 and 180 seconds, which is in inertial range at all distances, and take the total ϵ as the average over these scales. Figure 3(a) shows that ϵ follows the heating rate Q_p and WKB dissipation rate Q(R) relatively closely.

Figure 3(b) shows the ratio of ϵ to the WKB dissipation rate Q as well as the ratio Q_p/Q and the ratio Q_\perp/Q_\parallel . Probability distribution functions (PDFs) of log-base-10 of these quantities are shown in Figure 3(c). These quantities are notoriously hard to measure with great precision and accuracy, to understand the errors on these measurements we compute variances

of the PDFs in $Var[Log_{10}Q_p/Q] = 0.34$, $Var[Log_{10}Q/\epsilon] = 0.41$, $Var[Log_{10}Q_p/\epsilon] = 0.45$. Assuming that the error in each of these quantities is approximately equal and normally distributed, $(\sigma_Q \approx \sigma_{\epsilon} \approx \sigma_{Q_p})$, standard propagation of uncertainties can be used to estimate the measurement error from the variances of the distributions under the assumption that $Q = Q_p = \epsilon$ holds true– i.e. dispersion in the data shown in Fig 3 is due solely to error. Following quadrature error analysis, the fractional error in each measured quantity is defined as $\sqrt{2\sigma_x/x} = \sigma_{PDF}/\ln 10$, where σ_{PDF} is the uncertainty measured from the PDF in Figure 3(c). The measured variances imply a fractional error $\sigma_Q/Q \approx \sigma_\epsilon/\epsilon$ that ranges between 0.9-1.2. Essentially, this error analysis indicates that the dispersion in the measured ratios is consistent with perfectly equal cascade rates, wave-dissipation, and proton heating rates, if the fractional errors on the measurement are on order unity. While these estimation techniques contain significant error, the measurements and scaling provide good evidence that the decay of large scale waves matches the turbulent cascade and net heating rates.

Combined with the observations of spherical polarization, strong Alfvénic nature of the outer scale fluctuations, the in Figures 2 & 3 are consistent with the interpretation of large-scale Alfvén waves that grow in normalized amplitude dB/B_0 due to expansion effects, but also decay through a turbulent cascade, and dissipate their energy into the solar wind plasma consistent with recent results (Rivera et al. 2024).

3. Growth of Switchbacks

For a spherically polarized magnetic field, with magnitude B fluctuations in the field δB correspond simply to rotations around the sphere with $\delta B^2 = 2B^2 - 2B^2 cos\psi$, where ψ is the rotation angle of the field. Generalized increased growth in normalized rms amplitude dB/B, which Fig. 2 demonstrates occurs with radial distance, naturally leads to an increase in the size of angle ψ . It has been argued that large-angle rotations that invert the magnetic field in the solar wind, forming a SB, in Alfvénic intervals can be formed simply through the growth of the fluctuation amplitude via expansion (Matteini et al. 2015; Squire et al. 2020; Mallet et al. 2021). It is clear that together, the growth of dB/B_0 , along with the constrained spherical polarization demand an increase in large rotation angles ψ , which can invert the field.

For each hour interval we compute the average field and rotate the data into field aligned coordinates (FAC) , defined as $(x,y,z)=(B_{\perp 1},B_{\perp 2},B_{\parallel})$. We define the angle θ as the angle between the magnetic field at each time and the average field direction, which is defined as the time average over the hour. Figure 4(a) shows the distributions of measured θ for each interval as a function of R. A value of $\theta=0$ corresponds to the magnetic field pointing along the mean field direction, while an angle of $\theta=180$ is a complete inversion, a SB or inversion of the field relative to its mean direction corresponds to angles of $\theta=90^{\circ}$. We plot the average θ as well as the result of linear least square regression to average θ . The mean value of θ increases with distance, indicating that, on average, the magnetic fields deviation from the mean field direction grows with distance.

In Figure 4(b) we plot quartiles of the distribution of θ from each interval as a function of R as well as the 95th percentile of the distribution of θ . We show a best-fit line to each quartile and the 95th percentile: the distributions systematically move towards higher average values of θ , which is consistent with the growth of the fluctuations from expansion. We also plot the best-fit line to the average θ . Finally, Fig 4(c) further highlights the

growth of switchbacks by showing, for each interval, the probability that the angle θ is larger than a critical angle θ_{crit} , which is varied from $\theta_{crit}=15^\circ$ to $\theta_{crit}=105^\circ$. For each θ_{crit} we fit linear best-fit lines. The slopes of the best fit lines clearly show increasing trends, indicating that the probability for $\theta > \theta_{crit}$ increases with distance. For inversion angles of $\theta=90\circ$, there is a very low probability $P(\theta<90^\circ)<0.1\%$ at $20R_\odot$, whereas $P(\theta<60^\circ)\approx1\%$ at $20R_\odot$. At $55R_\odot$ $P(\theta<90^\circ)\approx1\%$ and $P(\theta<60^\circ)\approx10\%$. The structure of the least square trend lines, indicating switchback growth, are similar to numerical simulations of switchback formation via expansion (Johnston et al. 2022).

4. Discussion

Magnetic field inversions have been observed in the heliosphere for many years (McCracken & Ness 1966; Balogh et al. 1999; Gosling et al. 2009). However, recent observations from PSP have brought significant focus on these structures and their use in constraining solar wind sources (Bale et al. 2023; Raouafi et al. 2023b), and their role in heating the solar corona and wind (Woolley et al. 2020; Laker et al. 2021; Tenerani et al. 2020). Understanding the formation of these structures is fundamental to successfully employing them as a constraint on solar wind sources and understanding their interplay with heating. In this Letter, we present evidence that many SBs may be formed in-situ via the effects on expansion on large-scale outward propagating Alfvén waves (Squire et al. 2020; Shoda et al. 2021; Mallet et al. 2021; Johnston et al. 2022; Matteini et al. 2024).

Our results suggest that the outer-scale fluctuations are consistent with a population of large-amplitude spherically polarized fluctuations. The stationary frame of the outer-scale fluctuations, measured through the de Hoffmann-Teller frame, is consistent with the Alfvén speed, suggesting that the large amplitude, constant *B* structures are likely Alfvén waves propagating away from the sun (Gosling et al. 2009; Matteini et al. 2015), and are often found in the near-sun solar wind (Dunn et al. 2023).

Application of conservation of wave action (Heinemann & Olbert 1980; Chandran & Hollweg 2009) demonstrates that the empirically observed wave amplitudes grow as the solar wind expands. As the waves grow through expansion, the normalized amplitudes increase, leading to greater fractions of the observed fluctuations having amplitudes capable of "switching back" the magnetic field. Importantly, the growth of the amplitudes is not entirely consistent with conservation of wave-action indicating that some energy from the waves must be lost (Chandran & Perez 2019). However, empirical measurement of proton heating rates via deviations from adiabatic expectations (Chew et al. 1956; Zaslavsky 2023; Mozer et al. 2023) reveals levels of proton heating roughly consistent with heating rates obtained from both consideration of conservation wave action at outer-scales as well as the turbulent energy flux (Politano & Pouquet 1998). While there are significant uncertainties on calculations of the turbulent cascade rate and heating rates, the general correspondence and similar scalings observed between the dissipated energy, turbulent cascade rate, and proton heating rates suggest that these processes are closely intertwined. These observations are important in understanding the expanding solar wind and suggest that the onset of the turbulent cascade and solar wind heating are important in regulating the growth of switchbacks. Increased amounts of heating would result in lower growth rates of dB/B, which may inhibit the growth of switchbacks through expansion. The kinetics of proton heating in this stream were recently studied by Bowen et al. (2024b), where significant cyclotron resonant resonant was found but partition in ion-electron heating rates was not considered. The observation of $Q_p/Q_e > 1$ we report here is consistent with cyclotron resonant heating mechanisms as a means for dissipating turbulence previously shown in Bowen et al. (2024a). While we have omitted the electron heat flux, these measurements, which indicate residual electron heating in excess of adiabatic evolution, are consistent with the overall magnitude of heating found by Štverák et al. (2015); however, we have not considered the contribution to the heat flux, which Štverák et al. (2015) found to be larger in magnitude to the Q_e that we consider, and furthermore is negative in sign and thus significantly affect the electron heating. Further analysis of electron heating should use SPAN-e data Halekas & et al. (2020) to fully analyze the radial electron distributions to understand the subtleties in the partition of ion and electron heating. Similarly, a number of subtleties exist in the application of CGL (Zaslavsky 2023), future studies on radial scans of PSP, which can provide analysis of solar wind evolution in a single stream are important to understanding the connections between specific microphysical heating processes with non-adiabatic evolution of the observed VDFs.

Further work is necessary to consider the in situ development of the SBs through other mechanisms: for instance, the Kelvin Helmholtz Instability (KHI) a leading alternative to the in situ development via expansion (Mozer et al. 2020; Ruffolo et al. 2020). Agapitov et al. (2023) have recently studied KHI in the presence of SBs and note that observed switchbacks seem stable to KHI, though that they may be regulated by the instability. Additionally, a significant body of work has discussed the generation of switchbacks through reconnection much closer to the solar surface Drake et al. (2021); Bale et al. (2021); Fargette et al. (2021); Bale et al. (2023). While our results do not preclude the generation of these features close to the sun, our analysis clearly supports a role of expansion and in situ formation of switchbacks. Patches of switchbacks (Bale et al. 2021; Fargette et al. 2021; Shi et al. 2022) have gained particular interest in the community as the modulated patch-size seems to correspond to super-granulation scales. If this modulation of the switchbacks does indeed correspond to features on the solar surface, it remains an important question to understand how the patch-like modulation evolves under expansion and dissipation.

Many open questions remain regarding switchbacks: their origins, relation to heating, and fundamental relations and impact on solar wind turbulence (Raouafi et al. 2023a). In this brief letter, we have attempted to clearly demonstrate evidence for the natural growth of SBs through expansion. Indeed, the spherically polarized Alfvénic state is an equilibrium solution to the MHD equations and it is certainly possible that many physical processes may inevitably relax to this state.

Acknowledgements. TAB acknowledges support from 80NSSC21K1771. BDGC acknowledges the support of NASA grant 80NSSC24K0171. This work was supported by the ISSI "Magnetic Switchbacks in the Young Solar Wind" workshop.

References

Agapitov, O. V., Drake, J. F., Swisdak, M., Choi, K. E., & Raouafi, N. 2023, ApJ, 959, L21

Alfvén, H. 1942, Nature, 150, 405

Badman, S. T., Riley, P., Jones, S. I., et al. 2023, arXiv e-prints, arXiv:2303.04852

Bale, S. D., Badman, S. T., Bonnell, J. W., et al. 2019, Nature, 576, 237 Bale, S. D., Drake, J. F., McManus, M. D., et al. 2023, Nature, 618, 252

Bale, S. D., Goetz, K., Harvey, P. R., et al. 2016, Space Science Rev., 204, 49

Bale, S. D., Horbury, T. S., Velli, M., et al. 2021, ApJ, 923, 174

Balogh, A., Forsyth, R. J., Lucek, E. A., Horbury, T. S., & Smith, E. J. 1999, Geophys. Res. Lett., 26, 631

Bandyopadhyay, R., Meyer, C. M., Matthaeus, W. H., et al. 2023, ApJL, 955,

Barnes, A. & Hollweg, J. V. 1974, JGR, 79, 2302

Belcher, J. W. & Davis, Leverett, J. 1971, Journal of Geophysical Research, 76, 3534

Berčič, L., Larson, D., Whittlesey, P., et al. 2020, ApJ, 892, 88

Bowen, T. A., Badman, S. T., Bale, S. D., et al. 2025, ApJ, arXiv:2110.11454

Bowen, T. A., Bale, S. D., Chandran, B. D. G., et al. 2024a, Nature Astronomy,

Bowen, T. A., Vasko, I. Y., Bale, S. D., et al. 2024b, ApJL, 972, L8

Chandran, B. D. G. & Hollweg, J. V. 2009, ApJ, 707, 1659

Chandran, B. D. G. & Perez, J. C. 2019, Journal of Plasma Physics, 85, 905850409

Chandran, B. D. G., Quataert, E., Howes, G. G., Hollweg, J. V., & Dorland, W. 2009, The Astrophysical Journal, 701, 652

Chew, G. F., Goldberger, M. L., & Low, F. E. 1956, Proceedings of the Royal Society of London Series A, 236, 112

Cranmer, S. R., Matthaeus, W. H., Breech, B. A., & Kasper, J. C. 2009, ApJ, 702, 1604

Davis, N., Chandran, B. D. G., Bowen, T. A., et al. 2023, arXiv e-prints, arXiv:2303.01663

Drake, J. F., Agapitov, O., Swisdak, M., et al. 2021, A&A, 650, A2

Dudok de Wit, T., Krasnoselskikh, V. V., Bale, S. D., et al. 2020, ApJS, 246, 39 Dunn, C., Bowen, T. A., Mallet, A., Badman, S. T., & Bale, S. D. 2023, The Astrophysical Journal, 958, 88

Fargette, N., Lavraud, B., Rouillard, A. P., et al. 2021, ApJ, 919, 96

Goldstein, M. L., Klimas, A. J., & Barish, F. D. 1974, in Solar Wind Three, ed. C. T. Russell, 385-387

Gosling, J. T., McComas, D. J., Roberts, D. A., & Skoug, R. M. 2009, ApJL, 695, L213

Halekas, J. & et al. 2020, ApJS

Halekas, J. S., Bale, S. D., Berthomier, M., et al. 2023, ApJ, 952, 26

Heinemann, M. & Olbert, S. 1980, J. Geophys. Res., 85, 1311

Hollweg, J. V. 1974, JGR, 79, 1539

Horbury, T. S., Woolley, T., Laker, R., et al. 2020, ApJS, 246, 45

Huang, Z., Sioulas, N., Shi, C., et al. 2023, arXiv e-prints, arXiv:2303.00843 Johnston, Z., Squire, J., Mallet, A., & Meyrand, R. 2022, Physics of Plasmas, 29, 072902

Kasper, J. C., Abiad, R., Austin, G., et al. 2016, Space Science Reviews, 204,

Kasper, J. C., Bale, S. D., Belcher, J. W., et al. 2019, Nature, 576, 228

Khrabrov, A. V. & Sonnerup, B. U. Ö. 1998, ISSI Scientific Reports Series, 1, 221

Klein, K. G., Verniero, J. L., Alterman, B., et al. 2021, ApJ, 909, 7

Laker, R., Horbury, T. S., Bale, S. D., et al. 2021, A&A, 650, A1

Larosa, A., Krasnoselskikh, V., Dudok de Wit, T., et al. 2021, A&A, 650, A3

Lichtenstein, B. R. & Sonett, C. P. 1980, GRL, 7, 189

Livi, R., Larson, D. E., Kasper, J. C., et al. 2022, ApJ, 938, 138

Mallet, A., Squire, J., Chandran, B. D. G., Bowen, T., & Bale, S. D. 2021, ApJ,

Marsch, E., Muehlhaeuser, K. H., Rosenbauer, H., & Schwenn, R. 1983, J. Geophys. Res., 88, 2982

Matteini, L., Horbury, T. S., Pantellini, F., Velli, M., & Schwartz, S. J. 2015, ApJ, 802, 11

Matteini, L., Tenerani, A., Landi, S., et al. 2024, Physics of Plasmas, 31, 032901 McCracken, K. G. & Ness, N. F. 1966, JGR, 71, 3315

Moncuquet, M., Meyer-Vernet, N., Issautier, K., et al. 2020, ApJS, 246, 44

Mozer, F. S., Agapitov, O. V., Bale, S. D., et al. 2020, ApJS, 246, 68 Mozer, F. S., Agapitov, O. V., Kasper, J. C., et al. 2023, A&A, 673, L3

Perrone, D., Stansby, D., Horbury, T. S., & Matteini, L. 2019, MNRAS, 483, 3730

Politano, H. & Pouquet, A. 1998, Geophys. Res. Lett., 25, 273

Pulupa, M., Bale, S. D., Bonnell, J. W., et al. 2017, Journal of Geophysical Research (Space Physics), 122, 2836

Raouafi, N. E., Matteini, L., Squire, J., et al. 2023a, Space Sci Review, 219, 8

Raouafi, N. E., Stenborg, G., Seaton, D. B., et al. 2023b, ApJ, 945, 28

Riley, P., Sonett, C. P., Tsurutani, B. T., et al. 1996, JGR, 101, 19987 Rivera, Y. J., Badman, S. T., Stevens, M. L., et al. 2024, Science, 385, 962

Ruffolo, D., Matthaeus, W. H., Chhiber, R., et al. 2020, ApJ, 902, 94

Shi, C., Panasenco, O., Velli, M., et al. 2022, ApJ, 934, 152

Shoda, M., Chandran, B. D. G., & Cranmer, S. R. 2021, ApJ, 915, 52 Squire, J., Chandran, B. D. G., & Meyrand, R. 2020, ApJL, 891, L2 Štverák, Š., Trávníček, P. M., & Hellinger, P. 2015, Journal of Geophysical Research (Space Physics), 120, 8177

Tenerani, A., Velli, M., Matteini, L., et al. 2020, ApJS, 246, 32

Woolley, T., Matteini, L., Horbury, T. S., et al. 2020, MNRAS, 498, 5524

Zaslavsky, A. 2023, GRL, 50, e2022GL101548

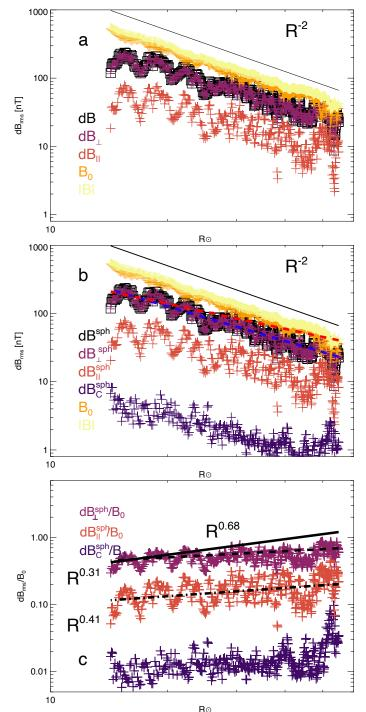


Fig. 2. a) Root mean squared dB, dB_{\perp} and dB_{\parallel} (black, maroon, red); magnitude of mean magnetic field B_0 orange. b) Spherically confined fluctuations dB_{\parallel} and dB_{\parallel} (black, maroon, red) where all fluctuations maintain constant magnitude $|B_{sph}|$. The rms residual fluctuations between the total field and spherically polarized field, dB_C are shown in dark blue. Red dashed line shows wave amplitude from conservation of wave action with no dissipation, blue line shows best fit to dB^{sph} . c) Normalized amplitudes dB_{\perp}^{sph}/B_0 , dB_{\parallel}^{sph}/B_0 and dB_C^{sph}/B_0 . Best fit lines to dB_{\perp}^{sph}/B_0 and dB_{\parallel}^{sph}/B_0 are shown as well as the scaling expected for conservation of wave action.

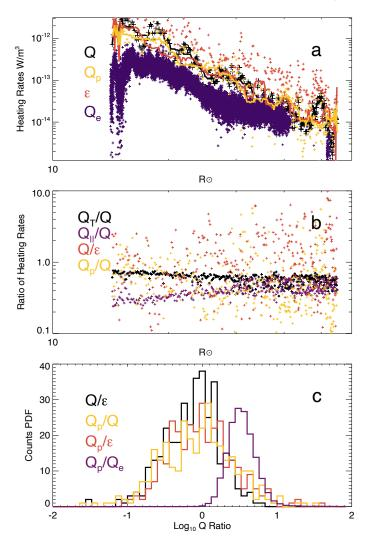


Fig. 3. a) Radial scaling of dissipation rates computed from WKB-expansion of outer scale fluctuations Q (black) from Chandran et al. (2009), CGL estimate of proton heating Q_p (orange) following Zaslavsky (2023), 3rd-order cascade rate ϵ (Politano & Pouquet 1998), and electron heating Q_e (Cranmer et al. 2009); sold lines show moving-window median value. b) Ratios of dissipation quantities, $Q_{p\perp}/Q$ (black) and $Q_{p\parallel}/Q$ (purple), Q/ϵ (red), Q_p/Q (orange). c) PDFs of ratios Q/ϵ (black), Q_p/Q (orange), Q_p/ϵ (red), Q_p/Q_e (purple).

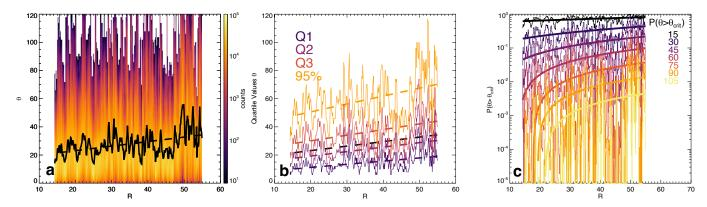


Fig. 4. a) Distribtion of θ , the angle between the magnetic field and the mean field diretion as function of solar radius. Black line shows the mean θ at each radius, with a linear least square fit line shown in black. b) Quartiles and 95th percentile of distribtuion shown in panel (a). Least square fit lines are shown for each percentile. c) Probability for $\theta > \theta_{crit}$ for a range of θ_{crit} between 15 and 105 degrees; larger θ_{crit} is shown in lighter colors; linear least square fit trend lines are plotted for each θ_{crit} .