# Identifying relevant indicators for monitoring a National Artificial Intelligence Strategy.

Renata Pelissari<sup>1\*</sup>, Ricardo Suyama<sup>2†</sup>, Leonardo Tomazeli Duarte<sup>3†</sup> and Henrique Sá Earp<sup>4†</sup>

<sup>1</sup>School of Engineering, Mackenzie Presbyterian University, Rua da Consolação, 930, São Paulo, 01302-907, SP, Brazil.
<sup>2</sup>Center for Engineering, Modeling and Applied Social Sciences (CECS), Federal University of ABC (UFABC), Avenida dos Estados, s/n, Santo André, 09210-580, SP, Brazil.
<sup>3</sup>School of Applied Sciences, UNICAMP, Rua Pedro Zaccaria, 1300, Limeira, 13484-350, SP, Brazil.
<sup>4</sup>Institute of Mathematics, Statistics, and Scientific Computation (IMECC), UNICAMP, Rua Sérgio Buarque de Holanda, 651, Campinas, 13083-859, SP, Brazil.

\*Corresponding author(s). E-mail(s): renata.infante@mackenzie.com; Contributing authors: ricardo.suyama@ufabc.edu.br; leonardo.duarte@fca.unicamp.br; henrique.saearp@ime.unicamp.br; †These authors contributed equally to this work.

#### Abstract

How can a National Artificial Intelligence Strategy be effectively monitored? To address this question, we propose a methodology consisting of two key components. First, it involves identifying relevant indicators within national AI strategies. Second, it assesses the alignment between these indicators and the strategic actions of a specific government's AI strategy, allowing for a critical evaluation of its monitoring measures. In addition, identifying these indicators helps to assess the overall quality of the strategy structure.

A lack of alignment between strategic actions and identified indicators can reveal gaps or blind spots in the strategy. This methodology is demonstrated using the Brazilian AI strategy as a case study.

Keywords: Artificial Intelligence, AI strategies, strategic indicators, measurement, EBIA

JEL Classification: O33, O38

**MSC Classification:** 68T01, 62P25

# 1 Introduction

Artificial intelligence (AI) has been one of the main drivers for the development of cutting-edge technologies that are impacting society at different levels [1–3]. To harness the benefits of AI, while mitigating the risks, governments are developing National Strategies, seeking geopolitical protagonism and leveraging economic, social and cultural progress [4]. Launched in 2017, the Pan-Canadian Artificial Intelligence Strategy [5] was the first national strategy with the goal of guiding the priorities of AI policy at the country level [6]. Finland also developed its national AI strategy in 2017, closely followed by Japan, France, Germany, and the United Kingdom in 2018. More than 30 other countries and regions have launched their AI strategies as of 2021<sup>1</sup>, including Brazil.

The formulation of long-term plans such as National Artificial Intelligence Strategies provides a comprehensive perspective on government initiatives aimed at social and economic development over periods of five years or more. A strategic plan should ideally articulate how a nation envisions the opportunities presented by AI, considering the strengths and weaknesses of the country [7]. This vision should guide capability-building efforts, including targeted investments across various sectors and industries, as well as the development of regulatory frameworks and governance protocols to mitigate AI-related risks [7, 8]. Thus, strategic plans in the public sector serve as an essential roadmap, outlining national priorities and the pathways to achieve them. Although not flawless, these plans can mirror current perspectives of the countries on how to engage with the advances regarding AI [9, 10]. Recently, artificial intelligence strategies at various levels of government have been under development and are expected to receive increased attention in the coming years, given that AI is intricately linked to numerous policy areas where responsibilities are already distributed between national and subnational levels [11].

Usually, a National Artificial Intelligence Strategy begins by providing a diagnosis of the country's situation regarding AI, detailing current capabilities, infrastructural strengths, challenges, and potential avenues for growth [7]. This analysis serves as the foundation for defining strategies and action plans across various dimensions, such as Research and Innovation, Education and Workforce Development, Digital Infrastructure, Ethics and Regulation, Sectoral Applications, Social Inclusion and Diversity, Security and Defense, and International Collaboration [7, 8, 12]. Despite the similarity in the dimensions considered in the strategies, nations have pursued distinct priorities, such as academic excellence in Canada, skills development in South Korea, technological sovereignty in Germany, and education and AI services for public administration in Finland [6].

Most strategies contain aspirational plans and do not elaborate on the actual implementation roadmaps or tracking mechanisms [7, 12]. These mechanisms, once defined and disclosed, are typically made available in documents updating the original plan (as presented by Germany [13] and France [14]), in

monitoring reports (as published by Canada [15]), or on AI monitoring platforms (such as the Brazilian AI Observatory<sup>2</sup>), as discussed in more depth in Section 2. Whatever monitoring mechanism is adopted, the definition of viable and relevant performance indicators for a national strategy, capable of reliably representing the different impacts of AI, has proven to be one of the main actions among leading countries in this field [4]. The task of defining indicators requires an understanding of aspects ranging, e.g., from microeconomic impacts to the real impact on the population's quality of life [16–18]. Furthermore, the indicators defined must be easy to acquire and to update periodically, through feasible and previously established processes [19].

Given that context, this article presents a methodology to identify relevant indicators for monitoring a National Artificial Intelligence Strategy (NAIS), with the goal of establishing best practices for performance assessment, based on the authors' recent experience in providing subsidies for the revision<sup>3</sup> of the Brazilian Artificial Intelligence Strategy (in Portuguese, *Estratégia Brasileira de Inteligência Artificial* - EBIA) [20]. This methodology addresses the following research questions:

- RQ1: What are the most relevant strategic indicators for monitoring a National Artificial Intelligence Strategy?
- RQ2: What are the correspondences between these indicators and the structure of the analyzed National Artificial Intelligence Strategy?
- RQ3: Which feedback can be obtained, either about the monitoring process or the strategy itself, based on the results of these correspondences?

While the outcomes we obtain are thematically centered on the Brazilian perspective, we seek to present the proposed methodology in a systematic way, amenable to other national experiences, while illustrating its application within the context of EBIA.

The paper is structured as follows. Section 2 provides a brief background on the mechanisms used for monitoring a NAIS. Our proposed methodology to identify relevant performance indicators is presented in Section 3, and it is applied in the context of EBIA in Section 4. We conclude briefly in Section 5.

# 2 Monitoring National AI Strategies

Once an AI strategy is defined, it is essential to monitor its progress and measure the impact of its programs and initiatives to enable continuous improvement. Regardless of the specific monitoring and control mechanisms employed by various countries and commissions worldwide, these mechanisms must be comprehensive enough to track and assess all aspects of the AI plan in question. As highlighted by the European Commission in its 2021 review of the Coordinated Plan on AI [21], Member States are encouraged to develop and promote instruments that facilitate regular monitoring, coordination, and evaluation of AI policy actions. Likewise, as noted in [4], the Member States

of the European Commission unanimously agree on the importance of evaluating both the progress of strategy implementation and the outcomes of their policy actions.

To this end, various mechanisms exist. As a reference, we can mention reports provided by some countries that disclose indicators identifying the level of development of the previously proposed AI strategy. Canada, after proposing its AI strategy in 2017, released its first progress report in 2023, titled "AICan: The Impact of the Pan-Canadian AI Strategy" [15]. Similarly, in November 2018, the German Federal Government launched its National AI strategy and, in 2020, released an update that also contains an analysis of the initial strategy [13]. Like Germany and Canada, other countries that have released progress reports on their national strategies include Australia [22] and France [14] and the United Kingdom [23].

Some countries, including Brazil, have proposed creating AI observatories to monitor the implementation of their AI strategies, among other tasks. The Brazilian Observatory of Artificial Intelligence (OBIA), launched in 2024, is an initiative aimed at monitoring, analyzing, and promoting the development and application of AI in Brazil. Its goal is to provide information, data, and analyses about the state of AI in the country while fostering collaboration among key stakeholders, including government, academia, the private sector, and civil society. Spain also hosts AI observatories, such as the *Observatorio de Inteligencia Artificial para la Administración Pública* in the Valencian Community<sup>4</sup> and the Observatorio de IA en Salud in Catalonia<sup>5</sup>.

The European Commission has launched the AI Watch initiative, which monitors AI development, adoption, and impact across the continent. AI Watch provides stakeholders with consistent, accessible, and up-to-date information on various AI-related trends, including research and development, jobs, skills, and the latest AI news. It also features a section called "Live Data," which uses real-time data to display trends in AI development, application, and sectoral use [21]. The OECD has similarly created the AI Policy Observatory, which aims to monitor global AI policies [19]. Despite these efforts, few countries have established key performance indicators (KPIs) or milestones in their AI strategies for the coming years. Within the European Commission, only Finland, France, and Hungary have outlined KPIs to evaluate policy outcomes [4]. Outside Europe, the situation is similar, with only a few countries, such as Canada and South Korea, including this information in their strategies.

# 3 Methodology

We present the methodology for defining indicators for monitoring National Artificial Intelligence Strategies. It is structured into two main stages, which in turn include various activities, as discussed below.

# 3.1 Stage 1: Identification of strategic and relevant AI indicators

In this stage, the objective is to identify the most relevant indicators used to monitor AI strategies. The starting point is a predefined list of indicators, gathered from readily available databases such as socioeconomic census data and other government agency reports related to science, technology, and innovation. The indicators from this preliminary list are then compared with those found in pre-selected national AI strategies, chosen according to criteria of geopolitical relevance to the country in question. For instance, Brazil might wish to compare its indicators with other Latin American economies, such as Argentina or Mexico, to other advanced developing countries, or indeed BRICS nations, as well as international benchmark countries like some or all of the G7 nations. Another simple but important consideration is the emphasis and robustness of use of indicators by the mentioned strategies, since some may be more keen than others to draw and justify their conclusions from quantitative data.

Considering the indicators found in the national strategies that stand out, we identify relevant ones, which were not present in the preliminary list. The selection of new indicators is guided by their frequency in the surveyed documents and their effective role in shaping situational analyses and incentive policies.

The stage 1 process involves the following activities:

- Activity 1.1: Definition of a preliminary list of indicators. This list may include those already highlighted in the strategy of the analysed country. A taxonomy shall be defined to categorise these indicators.
- Activity 1.2: Selection of a set of countries for the study, based on the following criteria: (i) global leadership in AI; (ii) continental and/or regional representativeness; (iii) development stage compatible with the scenario of the analysed country. Other criteria can be defined and used without compromising the proposed methodology.
- Activity 1.3: Retrieval of National AI Strategies, or equivalent documents such as plans and policies, of all sample countries. We suggest starting with the OECD thematic portal [24].
- Activity 1.4: Identification of standout National AI Strategies in relation to the adoption of indicators. We propose to consider as standout National AI Strategies those with a number of indicators greater than a predefined threshold.
- Activity 1.5: Identification of the presence and analysis of the prevalence of the initial list of indicators in the National AI Strategies. From the documents gathered in Activity 1.3, it is possible to classify these indicators according to their prevalence among the selected countries as a preliminary metric of their international strategic relevance. For each indicator i, we compute its frequency  $f_i$  among the sample countries and determine the

average frequency  $\bar{f}$  and the standard deviation  $\sigma$  of the series. Indicators are then categorized as follows:

Frequency	Condition
Highly Prevalent	$f_i \ge \bar{f} + \sigma$
Prevalent	$\max\{\bar{f} - \sigma, 0\} < f_i < \bar{f} + \sigma$
Irrelevant	$f_i \le \max\{\bar{f} - \sigma, 0\}$

Note that in highly dispersed series, the difference  $\bar{f} - \sigma$  may be negative, in which case we truncate the frequency difference at zero.

- Activity 1.6: Based on the in-depth analysis of standout National AI Strategies, we shall identify relevant indicators that were not considered in the preliminary list. Then, the identified indicators are categorized according to the taxonomy of indicators adopted in the preliminary list, grouping similar indicators found in more than one strategy and proposing new dimensions, areas, and units of analysis when necessary.
- Activity 1.7: We formulate elements for the feasibility study of collecting the proposed indicators. This information aims to support the final decision on which indicators to effectively monitor from the set of proposed indicators.

The expected outcome from Stage 1 is a consolidated set of feasible indicators. This set encompasses the indicators initially proposed by the preliminary list and highly prevalent in a broad scope of the analyzed strategies, as well as those new indicators identified in the standout strategies. In Section 4.1, we describe the application of this methodology to define feasible indicators for the Brazilian Artificial Intelligence Strategy. In this case, starting from an initial list of 56 indicators and analyzing strategies from 13 countries, we identified 30 feasible indicators spanning five dimensions of analysis.

## 3.2 Stage 2: Correspondence between relevant indicators and the structure of the analyzed strategy

In this stage, the objective is to relate the set of indicators identified in Stage 1 to the thematic structure of the national AI strategy being analyzed. The activities in Stage 2 are organized as follows:

- Activity 2.1: Identification of the thematic structure of the strategy. This involves determining the core themes, axes, or dimensions that define the strategy's key objectives. These elements act as the guiding framework, shaping the overall direction and focus of the strategy.
- Activity 2.2: Development of a quantitative tool to assess the degree of correspondence between the consolidated set of indicators and the thematic structure of the analyzed strategy. This tool will quantify how well the indicators reflect the key components, axes, and dimensions outlined in the strategy, enabling accurate monitoring and evaluation of progress.
- Activity 2.3: Definition of visualization tools that effectively display the correspondences identified in Activity 2.2. These tools will be designed to

present data in a clear and intuitive manner, facilitating interpretation and analysis of the results.

• Activity 2.4: Application of the quantitative and visualization tools to produce materials that illustrate the levels of correspondence between the indicators and the strategy's thematic structure.

The outputs of Stage 2 are a correspondence map outlining the alignment between the set of indicators and the strategy's thematic structure, a frequency analysis of how often each indicator is present within the various dimensions of the strategy, and a list of elements to consider for the feasibility study regarding the collection of the proposed indicators.

In the Brazilian case, discussed in Section 4.2, we adopt a quantitative tool based on a binary correspondence between the indicator and the thematic structure of the strategy. Despite its simplicity, this approach not only facilitates a straightforward mapping of indicators to strategy themes but also aids in identifying gaps where certain themes may lack adequate measurement.

#### 3.3 Stage 3: Identifying Patterns

In this stage, the goal is to highlight patterns identified in the correspondence analysis from the previous stage. The results obtained here allow for the selection of indicators to be incorporated into the strategy. Additionally, potential improvements to the structure of the analyzed strategy can be identified. Although structural differences between national strategies are influenced by varying scientific, technological, and economic priorities, a lack of correspondence between highly relevant indicators and the strategy's framework may indicate a blind spot in the analyzed strategy.

For instance, in the Brazilian case, as discussed in Section 4.3, this method exposed specific gaps where key indicators prevalent in national strategies were not well-aligned with the existing thematic structure. As a result of this analysis, several potential improvements to the strategy were proposed and are detailed in Section 4.4.

# 4 Application: The Brazilian Artificial Intelligence Strategy

The Brazilian Artificial Intelligence Strategy (*Estratégia Brasileira de Inteligência Artificial* - EBIA) [20] is a comprehensive document developed by the Ministry of Science, Technology, and Innovations of Brazil, aimed at fostering and regulating Artificial Intelligence (AI) within the country. Its goal is to promote the ethical and responsible development of AI, maximizing its social and economic benefits while addressing potential risks and challenges.

EBIA adopts a holistic approach, structured around three cross-cutting axes and six vertical axes, forming an ideal  $3 \times 6$  matrix, as shown in Figure 1. This structure defines a total of nine thematic axes, each tackling critical

aspects for AI development in Brazil, as summarized in Table 1. The specific strategic actions for each axis are detailed in Table 11 in Appendix A.

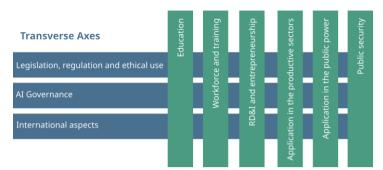


Fig. 1 Structure of EBIA and its nine thematic axes.

EBIA is described as a "living" document, designed to undergo regular updates and adjustments in response to the rapid evolution of AI technologies. Its objective is to establish Brazil as an important player on the global technology stage, enhancing quality of life for its citizens and promoting sustainable development.

Thematic axis	Description
Legislation, Regulation and Ethi-	Focuses on creating a legal and regulatory
cal Use (LRE)	framework to ensure ethical development
	of AI.
Governance of AI (GIA)	Proposes governance structures to ensure
	the application of ethical principles in AI.
International Aspects (AI)	Highlights the importance of international
	collaboration in AI development.
Education (ED)	Addresses the need to qualify the pop-
	ulation for future demands of the labor
	market impacted by AI.
Workforce and Training (FTC)	Emphasizes the development of skills nec-
	essary to adapt to digital transformation.
Research, Development, Innova-	Encourages research and develop-
tion and Entrepreneurship (R&D)	ment in AI to promote innovation and
	entrepreneurship.
Application in Productive Sectors	Examines how AI can be applied to
(ASP)	increase efficiency and innovation in pro-
	ductive sectors.
Application in Public Power	Discusses the use of AI to improve the
(APP)	delivery of public services.
Public Security (SP)	Explores the use of AI to enhance pub-
	lic security through data analysis and
	automation.

Table 1         Description of the nine thematic axes of EBIA.	Table 1	Description	of the	nine	thematic	axes of	EBIA.
--	---------	-------------	--------	------	----------	---------	-------

Our aim in this section is to apply the proposed framework in order to identify a list of indicators that could be used for monitoring EBIA.

### 4.1 Stage 1

In the present case study, Activity 1.1 relies on a preliminary list of indicators provided by the Center for Management and Strategic Studies (CGEE), a Brazilian social organization affiliated with the Ministry of Science, Technology, and Innovation. Established in 2001, CGEE's mission is to conduct forward-looking studies and research in science and technology, as well as to evaluate the economic and social impacts of scientific and technological policies, programs, and projects. The preliminary list from CGEE consists of 56 indicators grouped into seven dimensions, which we categorize alphabetically as follows:

- A. Adoption and use of AI-based applications
- B. Knowledge production
- C. Training
- D. Skills and employment
- E. Monitoring of international agendas
- F. Monitoring of political debates and regulatory aspects
- G. Monitoring of trends and innovation

Each indicator is assigned a unique alphanumeric code, ranging from A1 to G1, to simplify internal referencing. The complete list is presented in Table 10 of Appendix A.

Next, we select a set of countries for the study. We chose 13 countries based on the criteria outlined in Activity 1.2, aiming for a representative sample: South Africa, Germany, Argentina, Australia, Canada, Chile, China, South Korea, USA, France, India, Mexico, and the United Kingdom. The selection includes countries from all continents, three Latin American nations (including one Mercosur member), two European Union members (plus the UK), five G7 countries, and three BRICS members.

After selecting the countries, Activity 1.3 involves searching for the National Artificial Intelligence Strategies or equivalent documents of the selected countries, using the OECD thematic portal [24] as a starting point. Only South Africa lacks a formal document for its National AI Strategy, and thus it is excluded from further analysis. Table 2 provides a brief qualitative analysis of these documents, contextualizing each nation's approach to systematically collecting AI indicators.

 
 Table 2: Comments on National Strategies for Artificial Intelligence.

Country	Observations
---------	--------------

Argentina	Argentina's strategy (Plan Nacional de Inteligencia Artifi-
	<i>cial</i> ) [25], published in 2019, presents diagnoses in different
	axes, proposing 43 specific objectives and 79 actions. More
	than 70 indicators are also defined, distributed in the axes
	defined in the document. However, there is no indication
	of the source of the data for the indicators.
Australia	The plan released by the Australian government in 2021
	(Artificial Intelligence Action Plan) [22] brings a series of
	actions in four focal areas related to the use of AI in busi-
	ness, development and attraction of AI talents, use of AI
	to solve national challenges, and responsible and inclu-
	sive use of AI. It is noteworthy that the strategy presents
	short-term measures, with budgets and schedules for their
	implementation, but does not clearly mention indicators to
~	be monitored.
Canada	Canada has an Artificial Intelligence strategy called (Pan-
	Canadian Artificial Intelligence Strategy) [5], launched in
	2017, which seeks to position the country as a world leader
	in AI research and innovation. The strategy is based on
	three pillars: research, talents, and adoption of AI in key
	sectors of the economy. The Canadian government has
	invested in centers of excellence in research at various uni-
	versities in the country, promoting collaboration between
	academia, industry, and government. Additionally, there is
	an emphasis on innovation in AI startups and attracting
	talent to boost AI development.
Chile	Chile has shown interest in promoting AI development,
	with initiatives such as the creation of the National Cen-
	ter for Artificial Intelligence (CENIA), which aims to
	boost AI research, development, and application in vari-
	ous sectors. Additionally, the country has implemented the
	National Digital Transformation Plan (Política Nacional de
	Inteligencia Artificial) [26], which includes AI as one of the
	strategic areas to drive digital transformation. It is impor-
	tant to highlight that Chile's strategy is marked by ethical
	pillars, principles, and social values, but it has few specific
	indicators, most of which are of international origin and
	none specific to Chile.

China	China launched the "Next Generation Artificial Intelli-
	gence Development Plan" [27] in 2017, with the goal of
	becoming a world leader in AI by 2030. The Chinese
	strategy covers various areas such as research, innovation,
	talent development, regulation, ethics, and the application
	of AI in sectors such as health, transportation, industry,
	and agriculture. The Chinese government has been heav-
	ily investing in AI research and development, as well as in
	startups and technology companies. The Chinese document
	does not mention any quantitative metrics or indicators.
France	Although it does not present indicators, the French strat-
	egy (AI for Humanity)[28], based on a report published
	in 2018 [29], presents a series of initiatives for which
	performance indicators can be envisioned. Thus, the corre-
	spondences made in our analyses considered the mentioned
	initiatives as a basis for comparison with the indicators
	initially listed by CGEE.
Germany	Published the Artificial Intelligence strategy in 2018
	(Strategie Künstliche Intelligenz der Bundesregierung)
	[30], and later published an update of the document in 2020
	(Strategie Künstliche Intelligenz der Bundesregierung:
	Fortschreibung 2020) [13]. It has at least two official plat-
	forms with information related to the Artificial Intelligence
	strategy: the first, supported by the Ministry of Education
	and Research, called Lernende Systeme; and the second,
	the national observatory for Artificial Intelligence in Work
	and Society, under the responsibility of the Ministry of
	Labor and Social Affairs.
India	The Indian strategy (National Strategy for Artificial Intel-
	ligence) [31], published in 2018, presents challenges and
	lines of action on different fronts but does not include
	performance indicators. The correspondence was made
	considering actions for which indicators can be easily
	envisioned.
Mexico	The Mexican strategy (Agenda Nacional Mexicana de
	Inteligencia Artificial) [32], published in 2020, presents a
	set of KPIs for each of the axes addressed in the document.
	Among the covered domains, there is a strong orientation
	towards the use of AI to improve the population's well-
	being through the enhancement of public services, with the
	definition of various KPIs for this front.
L	

South	Does not have a strategy specifically defined for Artifi-
Africa	cial Intelligence. It is worth mentioning, however, that the
	country recently created the national artificial intelligence
	institute (Artificial Intelligence Institute of SA - AIISA),
	one of the initiatives planned for the development of the
	Fourth Industrial Revolution in the country.
South	South Korea has stood out for significant government
Korea	investment in AI, aiming to become a world leader in
	AI by 2030. In 2019, the country launched the "Artificial
	Intelligence Development Strategy," [33] which includes
	detailed plans to promote AI research, development, and
	application in various sectors such as health, transporta-
	tion, manufacturing, and public services. A highlight of the
	South Korean strategy is the innovation in startups and
	national AI talent development, with public-private sup-
	port and an emphasis on AI education and training. Addi-
	tionally, the South Korean government has been seeking to
	boost AI-based economic growth, with detailed and action-
	oriented public policies, including performance rankings
	and public-private partnerships to promote innovation in
	the AI field.
United	The British strategy (National AI Strategy) [34] presents
Kingdom	short, medium, and long-term lines of action but does not
0	define indicators. The document mentions that the creation
	of indicators will be done in the future.
USA	The US strategy was published in 2016. The original docu-
0.511	ment includes a set of broad guidelines for AI development.
	No set of monitoring indicators is defined. An annual report
	published in 2020 recaps some guidelines and mentions
	some goals for which indicators can be envisioned, although
	the report does not explicitly define them. Finally, under
	the Biden administration, the National Security Commis-
	sion presents a long report in which new strategic elements
	are defined in the civil and defense realms. There is no
	explicit definition of indicators. In our investigation, we
	considered metrics from the three mentioned documents,
	even though such metrics were not explicitly defined as
	indicators.
L	

After analyzing the selected strategies in terms of the adoption of indicators (Activity 1.4), we obtained the results shown in Figure 2. This figure presents the absolute frequencies of the correspondences established between the proposed indicators and those present in the analyzed strategies. It was observed that strategies of 5 countries systematically rely on indicators - Germany, Argentina, Canada, South Korea, and Mexico. For a more detailed

examination of the strategic use of indicators by reference countries in Stage 2, we can classify the sampled countries into the following strata:

- NAIS that systematically rely on indicators: Germany, Argentina, Canada, South Korea, Mexico.
- NAIS that do not rely on indicators but plan to do so: France, India, United Kingdom.
- NAIS that neither rely on indicators nor plan to do so: Australia, China, Chile, USA.
- Countries without NAIS: South Africa.

It is worth noting that the standout strategies include representatives from four continents, with the two largest Latin American economies after Brazil, one of which is a member of Mercosur. This identifies a scope that is both robust and diverse for the subsequent analyses.

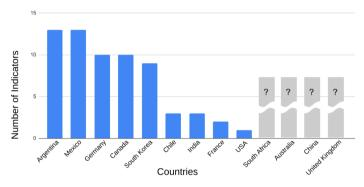


Fig. 2 Number of proposed indicators found in the strategies of the analyzed countries.

The next step in the proposed methodology is to perform a prevalence analysis of the indicators from the initial list in the analyzed strategies. The correspondence between the preliminary list of indicators and those found in the analyzed strategies is presented in Table 3. In this table, we associate each country with a hyperlink to its relevant document. If only a partial match is found between a proposed indicator and an indicator in the sample document, the similarity will be highlighted in yellow.

Table 3: Prevalence of indicators from the initial list in the analysed NSAI. The page number refers to the analyzed documents for each strategy. The corresponding documents for each country are: DEU [30], ARG [25], AUS [22], CAN [5], CHL [26], CHN [27], KOR [33], USA [35], FRA [14], IND [31], MEX [32] and GBR [34].

KPI	DEU	ARG	AUS	CAN	CHL	CHN	KOR	USA	FRA	IND	MEX	GBR
A01												

A02		- 71								
		p.71								
A03										
A04					p.18				p.36; p.90; p.105	
A05		p.143							p.36; p.90; p.105	
A06										
A07	p.5; p.6; site	p.161							p.90	
A08	p.5; p.15									
A09	p.6; p.16; p.17									
A10										
A11										
A12										
B01		p.118					p.80	р.55; р.75	p.89; p.90; p.105	
B02			p.9							
B03										
B04										
B05			p.9							
B06	site					p.205 (NSC strat- egy)			p.117	
B07										
B08										
B09										
B10										
B11										
B12										
B13		p.118					p.120		p.89	
B14									p.89	
B15									p.89	
B16								p.51		
B17		p.118	p.9					p.51		
B18			p.9							
B19										
B20	site	p.72								
B21			p.12						p.91	
B22	p.39; site	p.71; p.118								
B23		p.71		p.40						
B24		p.71		p.41						
B25										

B26										
B27	site									
B28										
B29										
B30										
C01		p.71	p.11		p.31				p.41	
C02	p.24; site	p.71	p.12		p.31				p.89	
C03	site	p.71			p.31					
C04										
C05										
C06					p.33					
C07										
C08										
D01	p.5; p.33; p.34;		p.10		p.30				p.89	
D02			p.10						p.89	
E01				p.41						
E02					p.12					
F01			p.14		p.14					
F02					p.10	-	-	-		

Figure 3 shows the number of countries that adopt each of the indicators defined by CGEE, revealing that most of the indicators are not considered, and only a fraction is used by three or more countries. This sparsity in Table 3 can be attributed to two factors, which we will now discuss.

It is notable, for instance, that indicator D01 (AI skills required by companies in job vacancies) is among the most frequently used, appearing in five countries out of the total analyzed. However, only nine countries' strategies rely on indicators or foresee the future definition of indicators (as shown in Figure 2). Among those countries planning to define indicators, it is not always clear what data sources will be used, which complicates the establishment of precise correspondences.

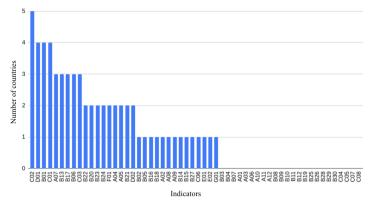


Fig. 3 Number of countries using each of the proposed indicators.

The sparse nature of Table 3 also stems, to some extent, from the high degree of specificity in the indicators initially proposed by CGEE. Even in strategies that clearly define their indicators, these are often developed without extensive refinement of quantitative data. Despite this sparsity, we can still draw meaningful conclusions about the connections between the analyzed strategies and the proposed indicators, particularly when considering their aggregation at the "Dimension" level, as will be discussed.

As a result of Activity 1.5, Table 4 relates the prevalence of the identified indicators to the seven analytical dimensions (A-G) defined by CGEE, providing a qualitative synthesis for each case. Additionally, Table 5 highlights the most relevant indicators.

In the next step (Activity 1.6), we identified indicators present in the analyzed strategies that were not included in the preliminary list provided by CGEE. These indicators were selected based on their impact and particular relevance within the observed NAIS. For reference accuracy, we initially present them in Table 6 in the original language of each document.

Then, the identified indicators were categorized, whenever possible, according to the taxonomy of indicators adopted in the preliminary list; for genuinely singular cases, we proposed new hierarchies.

One analytical perspective observed in the highlighted sample strategies, which was absent from the preliminary study by CGEE, concerns the financial aspect, including investments in AI or sector revenues, both from public and private actors. The new indicators that measure these aspects are A14, A16, I01, I02, and I03. Financial and infrastructural aspects hold significant prominence in the observed national strategies, justifying the introduction of two new dimensions to the taxonomy initially proposed by CGEE: "Investments in R&DI" and "Centers, hubs, and multi-user structures." The identified indicators and their dimensions are presented below.

#### Existing Dimensions

• Adoption and use of AI-based applications

Dimension	Indica	ators, by freq	uency	Synthesis		
Dimension	Irrelevant	Prevalent	Highly	Synthesis		
			Prevalent			
Adoption	A01, A03,	A02, A04,	A07	As a rule, specific indicators		
and Use of	A06, A10,	A05, A08,		related to AI application areas		
AI Applica-	A11, A12	A09		were not identified, which		
tions				explains the presence of indi-		
				cators A01 (agriculture), A11		
				(health), and A12 (public secu-		
				rity) in the "irrelevant" group.		
				Additionally, while several		
				analyzed strategies address edu-		
				cation, there are few indicators		
				corresponding to those defined		
				in the initial CGEE study. On the other hand, there is some		
				alignment between the initially		
				defined indicators and those		
				analyzed in strategies regarding		
				AI adoption in public adminis-		
				tration and businesses.		
Knowledge	B03, B04,	B02, B05,	B01, B06,	Although some indicators have		
Production	B07, B08,	B14, B15,	B13, B17	been classified as irrelevant, it		
	B09, B10,	B16, B18,	,	is worth noting that these indi-		
	B11, B12,	B20, B21,		cators are highly specific, such		
	B19, B25,	B22, B23,		as B12 (Journals where AI		
	B26, B28,	B24, B27		researchers publish) and B26		
	B29, B30			(Publications in AI by AI topic).		
				Therefore, we believe that, over-		
				all, the indicators in this dimen-		
				sion are relatively common in the		
				investigated strategies, except		
				for minor variations in definition.		

**Table 4** Prevalence of the indicators found, among the seven analytical dimensions listedby CGEE (A-G).

Table 5Highly relevant indicators.

Acronym	Indicator
A07	Companies Using Artificial Intelligence Technologies
B01	Networks of Scientific and Academic Collaboration
B06	Patents in AI - Total
B13	Total Number of Researchers in AI
B17	Articles and Papers on AI
C01	Number of Postgraduates in AI-related Areas
C02	Number of Postgraduate Programs in AI-related Areas
C03	Technical Programming Courses
D01	AI Skills Required by Companies in Job Vacancies

- Number of startups operating in AI
- Investment in SMEs and startups operating in AI total
- Number of companies with R&D departments working on AI
- Revenue from AI-based products and services (by type)
- Knowledge production
- Young or emerging research groups in AI

#### • Training

- Number of AI scholarships funded by the private sector

 Table 6
 List of indicators identified in the analyzed NAIS which are not found in the preliminary list of CGEE.

Country	Indicators
Germany	Funding by the Federal Government
-	Grant Programs to promote AI in SMEs
	AI Startups
	Publicly funded Transfer Hubs
Argentina	Inversión total en Actividades de Innovación
_	Potencia de cálculo disponible en el país
	Cantidad de organizaciones con infraestructura de supercómputo orientada a actividades de formación, I+D+i, implementación
	proyectos IA
	Capacidad de supercómputo en instituciones públicas
	Capacidad de organizaciones privadas con capacidad de
	supercómputo orientada a IA
	Cantidad de laboratorios y grupos de investigación interdisciplinar- ios de IA
	Cantidad de nuevas carreras específicas IA
	Cantidad de Instituciones no formales con formación a temáticas asociadas a IA
	Cantidad Institutos de Investigación orientados a temáticas asoci-
	adas a IA
	Cantidad de Becarios con especialización en temáticas asociadas a
	IA
	Cantidad de sitios o plataformas seguras para poder compartir bases de datos con el fin de ser utilizadas para fomentar el desarrollo de
	sistemas basados en IA
Canada	AI Startup Funding
	National Technology spend on AI
	# AI companies
	Government investment in IA
	AI Skills Migration Index
	Public Sentiment of AI
South Korea	AI technology competitiveness
	Economic effect of AI (McKinsey)
	Number of open data cases
	AI startup funding
Mexico	Cantidad de cursos y certificaciones en IA
	Número de becas relacionadas con la IA
	Número de personas pertenecientes a minorías involucradas en IA
	Monto total y distribución de recursos asignados a I+D en IA
	(público y privado)
	Número de centros de investigación, instituciones, empresas y depen-
	dencias gubernamentales donde se desarrolla o usa IA
	Número de iniciativas o protector de IA sociales
	Número de expertos repatriados o atraídos
	Número de iniciativas o protector de IA sociales

- Number of AI-oriented training centers

#### • Skills and Employment

- Number of AI experts repatriated or recruited
- Monitoring of international agendas
- AI technology competitiveness
- Monitoring of political debates and regulatory aspects
- Proportion of women or minority groups working in AI
- Number of social projects
- Public sentiment scale regarding AI development
- Ethical pillars in AI

#### New Dimensions

#### • Centers, Hubs, and Multi-user Structures

- Number of large high-performance computing centers for AI
- Technology transfer hubs
- Number of centers of excellence in AI-oriented research
- Number of secure data sharing portals or platforms oriented toward the development of AI-based systems
- Number of open data cases

#### • Investment in R&DI

- Public investment in AI R&D
- Private investment in AI R&D
- Investment in SMEs or startups operating in AI innovation promotion and subsidy programs

Furthermore, new areas within the existing dimensions were also identified during this Stage, particularly those addressing factors related to the maturity of the AI innovation ecosystem and perspectives on Responsible AI concepts and public opinion.

The outcome of Stage 1 is a consolidated set of feasible indicators, which includes both those initially proposed in the preliminary list and those highly prevalent across the observed NAIS, as well as new indicators identified from standout NAIS. The final list of relevant strategic AI indicators is presented in Table 7.

#### 4.2 Stage 2

In Stage 2, we aimed to align the relevant indicators with the structure of the analyzed strategy. Initially, we considered quantifying this by counting the number of strategic actions linked to each indicator within each EBIA axis. However, the number of strategic actions per axis varies significantly (from 5 to 15), meaning that the number of correlations to be checked against 30 indicators across 9 axes would range from 1,350 to 4,050. Since this process requires manual conceptual analysis and cannot be automated, we determined it would be impractical. Additionally, the usefulness of such detailed counting for public policy remains unclear.

Therefore, as a first approximation, we adopt a simple binary correspondence analysis between indicators and axes, considering them related whenever an indicator directly serves the conceptual purpose of an axis or at least one of its specific strategic actions (defined in Table 11). In particular, the conceptual purpose was formulated based on examination and summary of the corresponding detailed description in the EBIA text. We also developed a resource for visualizing this correspondence. Given the dual nature of EBIA's thematic structure – between its ideal  $3 \times 6$  matrix arrangement and the set of 9 independent axes – we adopted an extended  $4 \times 7$  matrix arrangement. This matrix situates each indicator at the intersection of a vertical and a transversal axis,

Acronym	Indicator
A07	Companies Using Artificial Intelligence Technologies
A13	Number of startups operating in AI
A14	Investment in SMEs and startups operating in AI - total
A15	Number of companies with R&D departments working on AI
A16	Revenue from AI-based products and services (by type)
B01	Scientific and academic collaboration networks
B06	AI patents - total
B13	Total number of AI researchers
B17	AI-related articles and papers
B31	Young or emerging AI research groups
C01	Number of postgraduates in AI-related fields
C02	Number of postgraduate programs in AI-related fields
C03	Technical programming courses
C09	Number of AI scholarships funded by the private sector
C10	Number of AI-oriented training centers
D01	AI skills required by companies in job openings
D03	Number of AI experts repatriated or recruited
E03	AI technology competitiveness
F02	Proportion of women or minority groups working in AI
F03	Number of social projects
F04	Public sentiment scale regarding AI development
F05	Ethical pillars in AI
H01	Number of large high-performance computing centers for AI
H02	Technology transfer hubs
H03	Number of centers of excellence in AI-oriented research
H04	Number of secure data sharing portals or platforms oriented toward the devel-
	opment of AI-based systems
H05	Number of open data cases
I01	Public investment in AI R&D
I02	Private investment in AI R&D
103	Investment in SMEs and startups operating in AI - innovation promotion and subsidy programs

 Table 7 Consolidated set of feasible indicators.

where possible. When such intersections are not epistemologically feasible for a certain indicator, it is placed in an additional column or row, accounting for cases omitted by the original EBIA matrix structure.

Table 8 maps the 30 indicators from the consolidated set (Table 7) against the vertical and transversal axes of EBIA, as depicted in Figure 1. Unaddressed cases are placed in the column "Outside of vertical axes" or in the row "Outside of transversal axes." This extended  $4 \times 7$  matrix arrangement allows a comprehensive visualization of the indicator set in relation to the possibilities and limitations of intersectionality posed by the ideal matrix structure of EBIA.

Table 9 presents the frequency analysis associated with Table 8, highlighting the aggregate incidence of the indicator set across each vertical and transverse axis. As some indicators appear more than once within the same transverse axis, the values in the column "# Indicators per transverse axis" do not necessarily correspond to the sums of each row in the table.

#### 4.3 Stage 3

In Stage 3, we highlight some patterns identified in the correspondence analysis of the previous stage.

Axis	EDU	W&T	R&DE	App.PS	App.PA	$\mathbf{PS}$	OVA
LR&E			A15,	A13,	F05		A07
			F05	A14			
GOV		F04			H04,		F03
					H05		
INT	B01		B17,				
			E03				
OTA	B13,	B13,	A07,	E03,		F05	A16,
	C01,	C03,	B06,	H02,			B31,
	C02,	C09,	H02,	I02, I03			H01
	C10,	D01,	H03,				
	D01	D03,	I01				
		F02					

Table 8 Indicators identified as relevant vs EBIA's Axes.

Table 9 Frequency of relevant indicators vs EBIA's Axes.

Axis	EDU	W&T	R&DE	App.PS	App.PA	$\mathbf{PS}$	OVA	#Ind.
LR&E			2	2	1		1	5
GOV		1			2		1	4
INT	1		2					3
OTA	5	6	5	4		1	3	22
#Ind.	6	7	9	6	3	1	5	

At first glance, each EBIA axis is covered by some indicator; indeed, there are at least 3 indicators per axis, except for the "Application in Public Sector," which has only one associated indicator. To this extent, the consolidated set of indicators encompasses all of EBIA's themes. On the other hand, the vast majority of indicator occurrences are outside the intersectionalities foreseen by EBIA's ideal  $3 \times 6$  matrix arrangement. This suggests that EBIA's conceptual framework does not sufficiently accommodate the diversity of prevalent indicators among the observed NAIS. Across all vertical axes, except "Application in Public Sector," occurrences within it, totalling a ratio of 22:12. This indicates that EBIA's composition of transverse axes does not significantly encompass the diversity of the consolidated set of indicators in almost all thematic verticals.

Conversely, the opposite phenomenon is observed without exception across transverse axes, totalling a ratio of 5:32. Furthermore, each transverse axis only exceeds the total of the corresponding interior of the  $3 \times 6$  arrangement by at most one additional indicator. This suggests that EBIA's vertical axes are largely aligned with the international thematic perspective of indicator monitoring. Additionally, three indicators are observed in the lower-right cell, completely outside the ideal  $3 \times 6$  matrix arrangement of EBIA. This means that 10% of the consolidated set of 30 indicators occupy a complete conceptual blind spot in relation to EBIA. They are:

- A16: Revenue from AI-based products and services (by type)
- B31: Young or emerging AI research groups
- H01: Number of large high-performance computing centers for AI

#### 4.4 Elements for improving EBIA

The benchmarking conducted yielded important findings that go beyond the fundamental objective of identifying relevant indicators on the international stage. Indeed, through detailed analysis of the NAIS, points were identified that could support the improvement of EBIA through a revision process capable of aligning it more closely with international best practices, as well as addressing specific issues within the Brazilian context.

A first point to highlight is the observation of different structures in the studied NAIS. Some are guided, from their conception, by clear and measurable quantitative indicators; others are organized qualitatively around national thematic interests. EBIA, by contrast, adopts a different structure based on general thematic axes, which are supposed to communicate through a matrix arrangement, unfolding into a set of approximately 50 strategic actions. We also note, in passing, that unlike some NAIS, EBIA does not initially assign its strategic actions to particular execution actors.

Due to its broader axes, EBIA's structure allowed for a good accommodation of the indicators identified in international benchmarking. However, it should be noted that this result would occur even for other sets of indicators analyzed in the study but not selected for Product 3. This highlights a potentially limiting characteristic of EBIA, namely the lack of more clearly defined focuses capable of guiding decision-making instances in the planning, execution, and monitoring of the strategy.

The matrix structure of EBIA, which relates the six vertical thematic axes and three transverse axes, is conceptually interesting as it allows for addressing complex aspects from a multi-sectoral perspective. Nevertheless, the conceptual detailing and strategic actions associated with each of the nine axes are presented independently, which does not adequately emphasize the expected intersections within a matrix arrangement.

Given these observations, some insights can be envisioned for a revision process of EBIA:

- 1. More detailed and assertive definition of objectives, goals, actions, and monitoring strategies for EBIA. Building upon the conceptual framework of EBIA, there is room for delineating and deepening strategic actions, relying precisely on the indicators mentioned here to quantify the diagnosis and goals for public policies derived from the strategy.
- 2. Implementation of an organization into axes that truly follows a matrix rationality in all aspects. The challenges of implementing an artificial intelligence strategy in Brazil, which presents a high level of complexity across various socioeconomic and regional perspectives, require in-depth dialogue between different levels of government, as well as close engagement with academia, the public and private innovation ecosystem, and the broader productive sector. The formulation of a truly matrix structure is an interesting tool to leverage synergies among different stakeholders involved in AI

development, as well as to provide a mediation space between potentially conflicting issues arising from technological AI development.

It should be emphasized that the full development of improvement point 2 requires dialogue with stakeholders. Building on existing working groups in the management of EBIA, a recurring schedule of sectoral forums can be envisioned to bring together different segments of society, possibly culminating in the periodic organization of a National Artificial Intelligence Conference.

#### Conclusion 5

This study proposed a generic methodology for monitoring National Artificial Intelligence Strategies (NAIS), demonstrating its applicability through the Brazilian Artificial Intelligence Strategy (EBIA). The developed approach was structured into two main components: identifying relevant indicators in the international landscape and analyzing the alignment between these indicators and the strategic actions outlined in the evaluated strategy. This analysis not only assessed the effectiveness of the monitoring measures but also provided insights into the structural quality of the strategy.

The application of the proposed methodology requires a set of preliminary information to support some of its stages. While this requirement can be seen as the main limitation of our proposal, information on NAIS, as discussed throughout this work, is now accessible (or indexed) through various sources, including the OECD AI Policy Observatory. Moreover, information regarding the local context of certain countries has also been made available by national observatories and local agencies.

Regarding the case study carried out in this work, the application to EBIA identified specific points that could support its improvement, both in terms of alignment with international best practices and in addressing issues specific to the Brazilian context. These results underscore the importance of periodic reviews of national strategies. The proposed methodology has a generic nature, making it adaptable and applicable to other NAIS, presenting itself as a valuable tool for governments seeking to monitor, evaluate, and strengthen their artificial intelligence strategies.

# Notes

<sup>1</sup>https://hai.stanford.edu/news/state-ai-10-charts. Accessed date: 2025-01-23

<sup>2</sup>https://www.gov.br/mcti/pt-br/acompanhe-o-mcti/transformacaodigital/

arquivosinteligenciaartificial/1\_ebia-reuniao-ro\_7\_24\_05\_2023\_anexo\_2\_eixo2-pdf.pdf. Accessed: 2025-01-23

plano-brasileiro-de-ia-tera-supercomputador-e-investimento-de-r-23-bilhoes-em-quatro-anos/ ia\_para\_o\_bem\_de\_todos.pdf/view. Accessed: 2024-08-21. <sup>4</sup>https://observatorioia.gva.es/es/

 ${}^{5} https://iasalut.cat/es/observatori-ia-en-salut/observatori-dintelligencia-artificial-en-salut/.$ Last accessed on August 20, 2024

<sup>&</sup>lt;sup>3</sup>https://www.gov.br/mcti/pt-br/acompanhe-o-mcti/noticias/2024/07/

# Appendix

**Table 10**: List of preliminary indicators provided by CGEE. (Dimension A: Adoption and use of AI-based applications; Dimension B: Knowledge production; Dimension C: Education and Training; Dimension D: Skills and Employment; Dimension E: Monitoring of International Agendas; Dimension F: Monitoring of Political Debates and Regulatory Aspects; Dimension G: Monitoring of Trends and Innovation)

ID	Area	Indicator
A1	Agriculture	Adoption and use of AI applications
A2	Education	Basic education schools using learning environment or platform
A3	Education	Basic education schools by resources provided by virtual learning environment or platform
A4	Government <sup>6</sup>	Federal and state public agencies, by use of AI technologies in the last 12 months
A5	Government	Federal and state public agencies that used AI technologies in the last 12 months, by type
A6	Government	Federal and state public agencies, by reasons for not using AI technologies In The last 12 months
A7	Industry, Trade and Services	Companies that used AI technologies
A8	Industry, Trade and Services	Companies that used AI technologies, by type
A9	Industry, Trade and Services	Companies that used AI technologies, by type of applica- tion
A10	Industry, Trade and Services	Companies that did not use AI technologies, by type of obstacle
A11	Medicine and Health	Health establishments, by type of technology used
A12	Public safety	
B1	Research Groups and Institutions	Scientific and Academic Collaboration Networks
B2	Patents	Number of 'AI' Patents Granted, By Inventor
B3	Patents	Average Time Between Filing an 'AI' Patent and Its Grant by the Patent Office
B4	Patents	Number of 'AI' Patents Granted to Applicants
B5	Patents	Characterization of AI Patents by Country of Origin
B6	Patents	AI Companies' Patent Deposits - Total
B7	Patents	Share of AI Companies' Patent Deposits in Total Compa- nies' Patent Deposits
B8	Patents	AI companies' patent deposits by theme (field of study)
B9	Patents	AI patents per 100,000 staff employed
B10	Patents	Number of AI depositors by CNAE
B11	Patents	Number of AI patents by CNAE
B12	Journals	Journals where AI researchers publish
B13	Researchers	Total number of AI researchers
B14	Researchers	Number of AI researchers by area of knowledge
B15	Researchers	Number of AI researchers at each level of qualification
B16	Scientific Publica- tions	Number of scientific publications on AI involving Brazilian researchers
B17	Scientific Publica- tions	Articles and papers on AI
B18	Scientific Publica- tions	Citations in articles and papers on AI
B19	Scientific Publica- tions	Co-citation networks and bibliographic tracking
B20	Scientific Publica- tions	Number of citations received by academic AI
B21	Scientific Publica-	Analysis of the situation, evolution, and emergence of
	tions	researched AI themes in Brazil (Lattes) and worldwide (WOS)
B22	Scientific Publica- tions	Publications in AI - total

## Springer Nature 2021 $\ensuremath{\texttt{LAT}_{\ensuremath{\text{E}}}\xspaceX}$ template

# 26 NOTES

ID	Area	Indicator
B23	Area Scientific Publica-	
	tions	Publications in AI in journals
B24	Scientific Publica- tions	AI publications at conferences
B25	Scientific Publica- tions	Publications in AI by area of knowledge
B26	Scientific Publica- tions	Publications in AI by AI theme (field of study)
B27	Researcher Networks	Co-authorship networks
B28	Researcher Networks	Number of publications per collaboration (Institution or Country)
B29	Researcher Networks	Number of publications per co-authorship (Researchers)
B30	Software Registra- tion	Software registration
C1	Undergraduate and Graduate Courses	Number of postgraduates in AI-related areas
C2	Undergraduate and Graduate Courses	Number of postgraduate programs in AI-related areas
C3	Technical Program-	
	ming Courses	
C4	Basic Education	Internet user basic education teachers, by request for stu- dents to use digital technologies in educational activities in the Last 12 months - mathematical and scientific resources
C5	Basic Education	Internet user basic education teachers, by request for stu- dents to use digital technologies in educational activities in the last 12 months - programming resources
C6	Basic Education	Basic education teachers, by themes of activities conducted with students on safe, responsible, and critical use of the internet in the last 12 months
C7	Institutions and Enrollments	
C8	Cooperation Links (School-Enterprise)	
D1	Labor Demand	AI Skills Required by Companies in Job Vacancies
D2	Labor Supply	AI Skills Declared by Individuals on Platforms
E1	International Organizations' Documents	International documents
E2	International Agenda Monitoring	National AI strategies in leading countries
F1	Legal Frameworks, Bills, Infra-legal Regulation	National Documents
G1	Technological and Market Trends	Articles and Prospecting of Topics

#### Table 10: (Continued)

Axis	Conceptual Purpose	Strategic Actions
LEGISLATION,	The development of	
LEGISLATION, REGULATION, AND ETHICAL USE	The development of AI requires legal, reg- ulatory, and ethical parameters to guide its use. It is neces- sary to find a balance between the protection of rights, encourage- ment of innovation, and legal security. General principles and ethical parameters should be established through codes of conduct and guidelines, respecting human rights, demo- cratic values, and diversity, with safe- guards for human intervention.	<ul> <li>Encourage the production of ethical AI by funding research projects aimed at applying ethical solutions, especially in the fields of fairness, accountability, and transparency (FAT matrix).</li> <li>Encourage partnerships with corporations researching commercial solutions for ethical AI technologies.</li> <li>Establish as a technical requirement in bids that proponents offer solutions compatible with the promotion of ethical AI (e.g., facial recognition technology solutions acquired by public agencies should have a false positive rate below a certain threshold).</li> <li>Establish, in a multisectoral manner, spaces for discussion and definition of ethical principles to be observed in AI research, development, and use.</li> <li>Map legal and regulatory barriers to AI development in Brazil and identify aspects of Brazilian legislation that may require updating to promote greater legal security for the digital ecosystem.</li> <li>Promote transparency and responsible disclosure regarding the use of AI systems and ensure that such systems observe human rights, democratic values, and diversity.</li> <li>Develop techniques to identify and address algorithmic bias risk.</li> <li>Develop techniques to identify and address algorithmic bias risk.</li> <li>Develop techniques to identify and address algorithmic bias risk.</li> <li>Develop techniques to identify and address algorithmic bias risk.</li> <li>Develop techniques to identify and address algorithmic bias risk.</li> <li>Develop techniques to identify and address algorithmic bias risk.</li> <li>Develop techniques to identify and address algorithmic bias risk.</li> <li>Create parameters for human intervention in AI contexts where the outcome of an automated decision implies a high risk of harm to the individual.</li> <li>Encourage the exploration and development of appropriate organizations and public bodies.</li> <li>Create and implement best practices or codes of conduct regarding data collection, deployment, and use, encouraging organizations to</li> </ul>
		<ul> <li>improve their traceability while safeguarding legal rights.</li> <li>Promote innovative approaches to regulatory oversight (e.g., sand- boxes and regulatory hubs).</li> </ul>

Table 11: Axis and strategic actions of EBIA.

AI GOVERNANCE	This axis addresses the importance of estab- lishing governance structures to promote the ethical use of AI, emphasizing the need to prevent and eliminate biases in algorithms and databases, as well as the importance of transparency, explain- ability, and monitoring throughout the AI system lifecycle. Addi- tionally, it highlights the idea of accountabil- ity and the participation of various actors in AI development as essential mechanisms for apply- ing the precautionary principle.	<ul> <li>Structure AI governance ecosystems in the public and private sectors.</li> <li>Encourage data sharing, in compliance with the General Data Protection Law (LGPD).</li> <li>Promote the development of voluntary and consensual standards to manage the risks associated with AI applications.</li> <li>Encourage organizations to create data review boards or ethics committees related to AI.</li> <li>Create an AI Observatory in Brazil, which can connect to other international observatories.</li> <li>Encourage the use of representative datasets to train and test models.</li> <li>Facilitate access to government open data.</li> <li>Improve the quality of available data to facilitate the detection and correction of algorithmic biases.</li> <li>Encourage the disclosure of opensource codes capable of verifying discriminatory trends in datasets and machine learning models.</li> <li>Develop guidelines for the preparation of Data Protection Impact Assessments (DPIA).</li> <li>Share the benefits of AI development as widely as possible and promote equal development opportunities for different regions and industries.</li> <li>Develop educational and awareness campaigns.</li> <li>Encourage and encourage accountability practices related to AI in organizations.</li> <li>Define general and specific indicators by sectors (agriculture, finance, health, etc.).</li> </ul>
INTERNATIONAL ASPECTS	The pursuit of AI lead- ership requires global cooperation to estab- lish ethical principles, technical standards, and knowledge shar- ing. Brazil should promote partnerships, actively participate in international forums, and adopt a proactive stance. Cooperation in standards and data protection is essential, aiming at sustainable development and user privacy.	<ul> <li>Assist the integration of the Brazilian State into international organizations and forums that promote the ethical use of AI.</li> <li>Promote the exchange of experts developing AI research in various scientific fields, including exact sciences, humanities, and health.</li> <li>Encourage the export of AI systems developed by Brazilian companies, including startups.</li> <li>Develop cooperation platforms for information exchange on AI technologies.</li> </ul>

QUALIFICATIONS FOR A DIGITAL FUTURE	Some countries already offer training in comput- ing and AI, addressing principles and methods. In Brazil, the BNCC highlights the impor- tance of the ethical use of technologies, but qualification for a world with AI involves social and human sciences,	<ul> <li>Evaluate the possibility of updating the BNCC to more clearly incorporate elements related to computational thinking and computer programming.</li> <li>Develop a digital literacy program in all areas of education and at all education levels.</li> <li>Expand the offering of undergraduate and graduate courses related</li> </ul>
	needs of children, and it is important to avoid excessive monitoring of students. In the job mar- ket, digital literacy is essential, as is ethics in the use of information.	<ul> <li>interpersonal and emotional skills, such as creativity and critical thinking (soft skills).</li> <li>Evaluate ways to incorporate AI technologies in school environments, considering the special condition of children and adolescents as developing individuals and their data protection rights.</li> <li>Implement technology training programs for teachers and educators.</li> <li>Include courses on data science basics, linear algebra basics, calculus basics, and probability and statistics basics in the list of complementary activities for high school programs.</li> <li>Promote interaction programs between the private sector and educational institutions to allow the exchange of practical knowledge about the development and use of Artificial Intelligence technologies.</li> <li>Create mechanisms to increase Brazilian interest in STEM disciplines (mathematics, science, technology, and engineering) at school age, with a special focus on gender and racial inclusion programs in these areas.</li> </ul>

WORKFORCE	Automation and AI will	
AND TRAINING	have significant impacts on the job market, and worker retraining, as well as the inclu- sion of digital skills in the school curricu- lum, will be important. In Brazil, the number of AI professionals is small compared to the IT sector, and there is low female and racial representation. Thus, public policies should address professional training, general work- force qualification, and the retraining of jobs affected.	<ul> <li>Establish partnerships with the private sector and academia to define public policies that encourage the training and qualification of professionals, considering the new job market realities.</li> <li>Encourage companies and public bodies to implement continuous training programs for their workforce focused on new technologies.</li> <li>Create awareness campaigns on the importance of preparing for the development and ethical use of AI.</li> <li>Encourage the retention of specialized ICT talent in Brazil.</li> <li>Encourage the diverse composition of AI development teams in terms of gender, race, sexual orientation, and other sociocultural aspects.</li> <li>Reinforce policies aimed at continuing education and lifelong learning, promoting greater interaction between the private sector and educational institutions (universities, research institutes, and professional and technical training institutes).</li> </ul>
RESEARCH, DEVELOPMENT, INNOVATION, AND ENTREPRENEUR- SHIP	AI will have significant impacts on scientific research and innovation. Governments should promote investments in interdisciplinary R&D, considering the social, legal, and eth- ical implications of AI. AI research and development should adopt ethical design approaches, making systems reliable and reducing discrimination. It is necessary to cat- alyze the execution of AI research and projects and direct funds, such as FNDCT, to AI programs.	<ul> <li>Define priority areas for AI investments, aligned with other policies related to the digital environment.</li> <li>Expand the possibilities for research, development, innovation, and application of AI through the allocation of specific resources for this topic and the coordination between existing initiatives.</li> <li>Establish connections and partnerships between the public sector, private sector, and scientific institutions and universities to advance AI development and utilization in Brazil.</li> <li>Promote a public policy environment that supports a swift transition from the R&amp;D phase to the development and operation phase of AI systems.</li> <li>Promote a research and development environment in AI that is free of bias.</li> <li>Improve interoperability and the use of common standards.</li> <li>Promote incentive mechanisms that encourage the development of AI systems that adopt ethical principles and values.</li> </ul>

APPLICATION IN	AI has the potential to	1
PUBLIC ADMINIS- TRATION	At has the potential to improve public services and the quality of citizen care, as well as promote efficient and transparent interaction with citizens and increase trust in the government. In Brazil, public bodies already successfully use AI sys- tems, such as the Fed- eral Court of Accounts (TCU) and the Pub- lic Prosecutor's Office. Implementing AI in the public sector requires specific human and orga- nizational skills, as well as considering ethical and transparency issues.	<ul> <li>In line with the Digital Government Strategy, implement AI resources in at least 12 federal public services by 2022.</li> <li>Incorporate AI and data analysis in public policy-making processes.</li> <li>Implement data experimentation spaces with AI and develop AI-focused R&amp;D partnerships with higher education institutions, the private sector, and the third sector.</li> <li>Update and reassess processes and work practices in preparation for possible changes in environments where AI systems are introduced.</li> <li>Consider, in bids and administrative contracts for acquiring AI products and services, criteria not only for technical efficiency but also for incorporating ethical principles related to transparency, fairness, and non-discrimination.</li> <li>Establish mechanisms for the prompt investigation of complaints and grievances about rights violations in decisions made by AI systems.</li> <li>Promote the exchange of open data between public administration entities and between them and the private sector, always respecting the right to personal data protection and commercial secrecy.</li> <li>Conduct impact assessments in cases of AI use that directly affect citizens or public servants.</li> <li>Establish ethical values for AI use in the Federal Public Administration.</li> </ul>
PUBLIC SECURITY	The application of AI in public security is broad and covers areas such as surveillance, facial recognition, and smart policing; however, concerns about bias, discrimination, and pri- vacy arise. It is crucial that AI technologies respect privacy rights and data protection, and the adoption of technical standards and specific regulations is recommended.	<ul> <li>Establish supervisory mechanisms for monitoring the use of AI for public security activities.</li> <li>Encourage agencies that will use AI for monitoring to present data protection impact reports before implementation.</li> <li>Provide effective mechanisms for monitored individuals to react to surveillance operations.</li> <li>Present reports with statistics and results of the implemented service.</li> <li>Develop a law on data protection applied to public security.</li> <li>Implement a regulatory sandbox for privacy and data protection for AI systems aimed at public security.</li> </ul>

# Declarations

This project is part of the Brazilian Institute of Data Science, supported by FAPESP grant #2020/09838-0.

 $\rm RP$  received funding from CNPq (grant #408829/2023-0).

HSE received funding from FAPESP under the *BRIDGES collaboration* grant #2021/04065-6 and holds a CNPq Productivity Grant level 1D (grant #311128/2020-3).

RS holds a CNPq Productivity Grant level 2 (grant #311380/2021-2). The authors declare no relevant competing interests concerning the content of this article.

# References

- [1] Makridakis, S.: The forthcoming Artificial Intelligence (AI) revolution: Its impact on society and firms. Futures **90**, 46–60 (2017)
- [2] Schwab, K.: The Fourth Industrial Revolution. Crown Currency, New York, USA (2017)
- [3] Bessen, J.: AI and Jobs: The Role of Demand. Technical Report w24235, National Bureau of Economic Research, Cambridge, MA, USA (2018)
- [4] Jorge Ricart, R., Van Roy, V., Rossetti, F., Tangi, L.: AI Watch. National Strategies on Artificial Intelligence: A European Perspective. 2022 Edition. Technical Report KJ-NA-31083-EN-N (online), Publications Office of the European Union, Luxembourg (Luxembourg) (2022)
- [5] Government of Canada: Pan-Canadian Artificial Intelligence Strategy (2017). https://cifar.ca/wp-content/uploads/2020/11/ Pan-Canadian-AI-Strategy-Impact-Assessment-Report.pdf
- [6] Radu, R.: Steering the governance of artificial intelligence: national strategies in perspective. Policy and Society 40(2), 178–193 (2021)
- [7] Berryhill, J., Kok Heang, K., Clogher, R., McBride, K.: Hello, World: Artificial Intelligence and its Use in the Public Sector. Technical report, OECD, Paris, France (2019)
- [8] Wirtz, B.W., Weyerer, J.C., Geyer, C.: Artificial intelligence and the public sector—applications and challenges. International Journal of Public Administration 42(7), 596–615 (2019)
- [9] Wirtz, B.W., Langer, P.F., Fenner, C.: Artificial Intelligence in the Public Sector: A Research Agenda. International Journal of Public Administration 44(13), 1103–1128 (2021)
- [10] Hälterlein, J.: Imagining and governing artificial intelligence: the ordoliberal way—an analysis of the national strategy 'ai made in germany'. AI & Society (2024). https://doi.org/10.1007/s00146-024-01940-0
- [11] Liebig, L., Güttel, L., Jobin, A., Katzenbach, C.: Subnational ai policy:

Shaping ai in a multi-level governance system. AI & Society **39**(5), 1477–1490 (2022)

- [12] Fatima, S., Desouza, K.C., Dawson, G.S.: National strategic artificial intelligence plans: A multi-dimensional analysis. Economic Analysis and Policy 67, 178–194 (2020)
- [13] The Federal Government of Germany: Strategie Künstliche Intelligenz der Bundesregierung: Fortschreibung 2020. Accessed: January 22, 2025 (2020). https://www.ki-strategie-deutschland.de/files/downloads/ 201201\_Fortschreibung\_KI-Strategie.pdf
- l'Économie, [14] Ministère de des Finances et de la Relance: Stratégie Nationale pour l'Intelligence Artificielle \_ Deuxième Phase. French Government. Accessed: January 21,2025(2021).https://minefi.hosting.augure.com/Augure\_Minefi/r/ContenuEnLigne/ Download?id = 334 FD34 F-7844-497 E-9551-79 EDFF3B2 EEF & filename = 0.000 FF3B2 EEF & filename = 0.0000 FF3B2 EEF & filename = 0.000 FF3B2 EEF & filename = 0.0000 FF3B2 EEF & filename = 0.0000 FF3B2 EEF & filename = 0.000 FF3B2 EEF & filename =1645%20-%20DP%20-%20Strat%C3%A9gie%20Nationale%20pour% 201%27IA%202%C3%A8me%20phase.pdf
- [15] CIFAR (Canadian Institute for Advanced Research): Pan-Canadian Artificial Intelligence Strategy: Impact Assessment Report. CIFAR. Accessed: January 21, 2025 (2020). https://cifar.ca/wp-content/uploads/2020/11/ Pan-Canadian-AI-Strategy-Impact-Assessment-Report.pdf
- [16] de Lancer Julnes, P., Holzer, M.: Performance Measurement: Building Theory, Improving Practice. Routledge, UK (2014)
- [17] Neely, A., Gregory, M., Platts, K.: Performance measurement system design: A literature review and research agenda. International Journal of Operations & Production Management 15(4), 80–116 (1995)
- [18] Neely, A.: Business Performance Measurement: Unifying Theory and Integrating Practice. Cambridge University Press, UK (2007)
- [19] OECD: Improving governance with policy evaluation: Lessons from country experience. Technical report, Paris, France (June 2020)
- [20] Ministério da Ciência, Tecnologia e Inovações: Estratégia Brasileira de Inteligência Artificial (EBIA). Accessed: January 22, 2025 (2021). https: //www.gov.br/mcti/pt-br/acompanhe-o-mcti/transformacaodigital/ arquivosinteligenciaartificial/ebia-documento\_referencia\_4-979\_2021.pdf
- [21] European Commission: Coordinated Plan Artificial on Intelligence Review. Accessed: January 22,20212025https://www.aepia.org/wp-content/uploads/2022/11/ (2021).new coordinated planon artificial intelligencepdf.pdf

- [22] Australian Government, Department of Industry, Science, Energy and Resources: Australia's Artificial Intelligence Action Plan. Australian Government. Accessed: January 21, 2025 (2021). https://www.industry.gov. au/publications/australias-artificial-intelligence-action-plan
- [23] UK Government: National AI Strategy: AI Action Plan. Accessed on January 23, 2025 (2022). https://www.gov.uk/government/publications/ national-ai-strategy-ai-action-plan/national-ai-strategy-ai-action-plan
- [24] OECD.AI, powered by EC/OECD: Database of National AI Policies. Accessed: 2025-01-22 (2021). https://oecd.ai
- [25] Ministerio de Educación, Cultura, Ciencia y Tecnología: Plan Nacional de Inteligencia Artificial. Accessed: 2024-12-03 (2019). https://oecd-opsi. org/wp-content/uploads/2021/02/Argentina-National-AI-Strategy.pdf
- [26] Ministerio de Ciencia, Tecnología, Conocimiento e Innovación: Política Nacional de Inteligencia Artificial. Accessed: January 22, 2025 (2021). https://www.minciencia.gob.cl/uploads/filer\_public/bc/38/ bc389daf-4514-4306-867c-760ae7686e2c/documento\_politica\_ia\_digital\_. pdf
- [27] State Council of the People's Republic of China: Next Generation Artificial Intelligence Development Plan. Accessed on: January 23, 2025 (2017). http://fi.china-embassy.gov.cn/eng/kxjs/201710/ P020210628714286134479.pdf
- [28] President of the French Republic: AI for Humanity: French Strategy for Artificial Intelligence. Élysée Palace. The original link to the document is no longer available. (2018)
- [29] Villani, C.: For a Meaningful Artificial Intelligence: Towards a French and European Strategy. French Government. The original link to the report is no longer available. (2018)
- [30] Bundesministerium für Wirtschaft und Klimaschutz: Einsatz von Künstlicher Intelligenz in der Deutschen Wirtschaft. Accessed: 2025-01-22 (2024). https://www.bmwk.de/Redaktion/DE/ Publikationen/Wirtschaft/einsatz-von-ki-deutsche-wirtschaft.pdf? \_\_blob=publicationFile&v=1
- [31] NITI Aayog: National Strategy for Artificial Intelligence. Accessed: 2025-01-22 (2023). https://www.niti.gov.in/sites/default/files/2019-01/ NationalStrategy-for-AI-Discussion-Paper.pdf
- [32] Secretaría de Economía, México: Agenda Nacional Mexicana de Inteligencia Artificial 2030. Accessed on January 23, 2025 (2022).

 $\label{eq:https://wp.oecd.ai/app/uploads/2022/01/Mexico_Agenda_Nacional_Mexicana_de_IA_2030.pdf$ 

- [33] Ministry of Science and ICT: National Strategy for Artificial Intelligence. Accessed on: January 23, 2025 (2019). https://wp.oecd.ai/app/uploads/ 2021/12/Korea\_National\_Strategy\_for\_Artificial\_Intelligence\_2019.pdf
- ICT: [34] Ministry of Science and National Strategy for Artificial Intelligence. Accessed on: January 23,2025(2019).https://doc.msit.go.kr/SynapDocViewServer/viewer/doc.html?key= f34db2baa466477c8538578d0cf59a39&convType=img&convLocale= ko\_KR&contextPath=/SynapDocViewServer
- [35] National Security Commission on Artificial Intelligence: Final Report. Accessed: January 22, 2025 (2021). https://www.nscai.gov/wp-content/ uploads/2021/03/Full-Report-Digital-1.pdf