Geometrical frustration, power law tunneling and non-local gauge fields from scattered light

Pavel P. Popov, 1, * Joana Fraxanet, Luca Barbiero, 2 and Maciej Lewenstein 1, 3

¹ICFO - Institut de Ciències Fotòniques, The Barcelona Institute of Science and Technology, 08860 Castelldefels (Barcelona), Spain

²Institute for Condensed Matter Physics and Complex Systems, DISAT, Politecnico di Torino, I-10129 Torino, Italy

³ICREA, Pg. Lluis Companys 23, ES-08010 Barcelona, Spain

(Dated: March 7, 2025)

Designing the amplitude and range of couplings in quantum systems is a fundamental tool for exploring a large variety of quantum mechanical effects. Here, we consider off-resonant photon scattering processes on a geometrically shaped molecular cloud. Our analysis shows that such a setup is properly modeled by a Bose-Hubbard Hamiltonian where the range, amplitude and sign of the tunneling processes of the scattered photonic modes can be accurately tuned. Specifically, by varying the molecular distribution, we demonstrate that different configurations characterized by geometrical frustration, long-range power law hopping processes, and non-local gauge fields can be achieved. Our results thus represent a powerful and alternative approach to perform an accurate Hamiltonian engineering of quantum systems with non trivial coupling structures.

Introduction.— Non-local couplings [1] are key ingredients to explore quantum mechanical effects which can deeply influence the entanglement [2, 3], symmetry [4, 5], and outof-equilibrium [6, 7] properties of complex quantum systems. In addition, when specifically shaped non-local couplings can generate the celebrated phenomenon of geometrical frustration [8]. As known, the latter can have the fundamental role of allowing for the appearance of interesting states of matter characterized by various kind of spontaneously symmetry breakings [9, 10] or topological order [11]. Interestingly, alternative and fundamental resources to achieve frustration or, generally, quantum phases with broken symmetries or topological order are classical gauge fields. These latter, in addition to representing one of the most fundamental concepts in quantum mechanics [12, 13], are a timely research subject [14] for different communities ranging from ultracold atomic systems [15–22] and solid state [23] to photonic [24–26] and mechanical systems [27–29].

In this paper, we demonstrate that the three fundamental aspects — long-range couplings, geometrical frustration, and classical gauge fields — can be engineered through the controlled scattering of photons within a carefully designed molecular geometry. Specifically, we first design a setup where light in form of a Gaussian beam is scattered off-resonantly from a molecular cloud. This scheme allows deriving an effective Bose-Hubbard Hamiltonian [30, 31] where the scattered modes represent the elementary constituents of the considered physical systems. Notably, in such setup the sign, amplitude and range of the interparticle couplings can be accurately tuned by shaping the geometry of the molecular cloud. Contrary to Ref. [32] where the control parameter is the size of the molecular cloud, we utilize different distribution profiles and find that homogeneous lattice geometries can be efficiently realized. Within this approach, we first prove that the scattered modes can be confined to an effective triangular ladder geometry characterized by geometrical frustration. We then show that a similar manipulation of the molecular distribution generates highly non-local terms in the form of long-range hopping processes of the the scattered modes. Here, we can indeed achieve

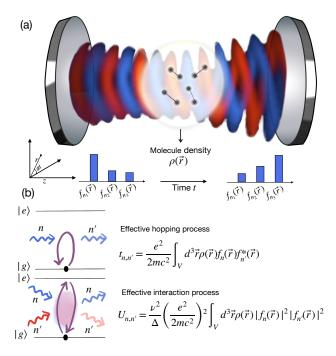


Figure 1. **Physical Setup.** (a) A Gaussian beam represented by blue and red patterns illuminates a geometrically shaped molecular cloud in a cavity with molecule density $\rho(\vec{r})$. The beam frequency is tuned so that off-resonant scattering is the dominant light-matter interaction. Scattering dynamically alters the beam's mode decomposition in a suitably chosen basis with decomposition coefficients $f_n(\vec{r})$, e.g., the Laguerre-Gaussian basis. (b) To second-order perturbation theory, the effective bosonic Hamiltonian features tunable long-range hoppings $t_{n,n'}$ and density-density interactions $U_{n,n'}$. The geometry of the molecular cloud controls the sign and phase of the hopping and interaction amplitudes.

regimes where the tunneling amplitude of scattered modes follow a power law decay whose decay exponent can be tuned to basically any value. Notably, this feature represents a key aspect for quantum information purposes [33, 34]. Finally, we show that when the profile of the molecular cloud is rotated with respect to the profile of the incident beam, gauge fields affecting the dynamic of the scattered modes

can be generated. Notably, we demonstrate that our scheme not only makes it possible for an accurate tuning of the fields value but, thanks to higher non-homogeneity of the molecular cloud, the gauge fields can also become highly non-local, i.e. they can extend over different effective triangular plaquettes thus proving, even more, the relevance of our results.

Physical setup and Hamiltonian engineering.— The setup, as depicted in Fig. 1 (a), consists of a cavity where the molecules are confined in a cylindrical geometry, with a density distribution $\rho(\vec{r})$. A single frequency Gaussian beam ω_0 is focused on the molecular cloud, so that off-resonant scattering of the photons on the molecules takes place. The frequency of the photons ω_0 can be tuned far away from typical electronic transitions, so that only off-resonant processes are relevant. We further assume that the light interacts with the valence electron in each molecule. The minimal Hamiltonian that captures all these processes reads [35]

$$\mathcal{H} = \sum_{\alpha} \frac{1}{2m} \left(\vec{p}_{\alpha} - \frac{e}{c} \vec{A}(\vec{r}_{\alpha}) \right)^{2} + V(\vec{r}_{\alpha}, \vec{R}_{\alpha})$$

$$+ \sum_{\alpha} \omega_{n} b_{n}^{\dagger} b_{n},$$
(1)

where m, e are the electron mass and charge and c is the velocity of light. In Eq. (1), $V(\vec{r}_{\alpha}, \vec{R}_{\alpha})$ is the potential each electron feels in the molecule, \vec{r}_{α} is the position operator of the electron, \vec{p}_{α} is the corresponding canonical momentum, and \vec{R}_{α} is the position of the molecule. In this expression, the index α is enumerating the different molecules, and the index n accounts for the different photon modes in the expansion of the electromagnetic (EM) part of the Hamiltonian. Since we consider a Gaussian beam, the expansion has to be performed in a set of eigenmodes of the paraxial Helmholtz equation, for more details, see Supplemental Material (SM) [36]. Furthermore, in Eq. (1) $\vec{A}(\vec{r}_{\alpha})$ denotes the vector potential of the EM field and b_n is the annihilation operator of the mode with index n. Importantly, here the energy of each mode is given by $\omega_n = \omega_0 + \delta_n$, where δ_n are small corrections to the frequency of the Gaussian beam. Neglecting the term $\vec{p}_{\alpha} \cdot \vec{A}(\vec{r}_{\alpha}) + \vec{A}(\vec{r}_{\alpha}) \cdot \vec{p}_{\alpha}$ in Eq. (1), as the frequency of the incoming beam is chosen to be off-resonant with the electronic transitions in the molecule, we rewrite the Hamiltonian as follows:

$$\mathcal{H} = \underbrace{\sum_{\alpha} \frac{1}{2m} \vec{p}_{\alpha}^{2} + V(\vec{r}_{\alpha}, \vec{R}_{\alpha})}_{H_{0}} + \underbrace{\sum_{\alpha} \frac{e^{2}}{2mc^{2}} \vec{A}(\vec{r}_{\alpha})^{2} + \sum_{n} \delta_{n} b_{n}^{\dagger} b_{n},}_{H_{1}}$$
(2)

where we have dropped constant terms. The wave function of the electronic structure in each molecule can be obtained from the first part of the Hamiltonian - H_0 . We approximate this structure by a two-level system whose ground state $|g_{\alpha}\rangle$

and excited state $|e_{\alpha}\rangle$ are separated by an energy gap $E=\Delta$ and we assume that all molecules are prepared in their ground state. The second part of the Hamiltonian, H_1 , describes the evolution of the mode decomposition of the Gaussian beam, when interacting with the scatterers, and can be treated as a perturbation of H_0 .

The first-order correction to the unperturbed part H_0 comes from the projection of H_1 onto the ground state of H_0 , which is given by the product:

$$|G\rangle = \prod_{\alpha} |g_{\alpha}\rangle \otimes |N\rangle,$$
 (3)

where we assumed that the total number of photons N does not change (no photon losses) [37]. Therefore, the first order correction is

$$\langle G|H_1|G\rangle = \frac{e^2}{2mc^2} \sum_{\alpha} \langle g_{\alpha}|\vec{A}(\vec{r}_{\alpha})^2|g_{\alpha}\rangle.$$
 (4)

The second-order perturbation term is a contribution from a virtual transition to the excited state of the electron in each molecule, which reads

$$-\frac{1}{\Delta} \sum_{\alpha} |\langle G| H_1 | E_{\alpha} \rangle|^2$$

$$= -\frac{1}{\Delta} \left(\frac{e^2}{2mc^2} \right)^2 \sum_{\alpha} |\langle g_{\alpha}| \vec{A} (\vec{r}_{\alpha})^2 | e_{\alpha} \rangle|^2, \qquad (5)$$

where we denoted as $|E_{\alpha}\rangle$ the state in which the α -th molecule is excited and all the other molecules not. In order to simplify the calculations, we rewrite the off-diagonal element as proportional to the diagonal one

$$|\langle g_{\alpha}|\vec{A}(\vec{r}_{\alpha})^{2}|e_{\alpha}\rangle|^{2} = \nu^{2}\langle g_{\alpha}|\vec{A}(\vec{r}_{\alpha})^{2}|g_{\alpha}\rangle^{2}$$
 (6)

where ν , depending on the considered molecules 1 , relates the ground and the excited state wave functions. Because of the considered cylindric symmetry, a suitable choice to expand the vector potential is represented by Laguerre-Gauss (LG) polynomials [38] acting as the basis for the photon modes. These latter have two quantum numbers, the azimutal index l and the radial index p, thus n becomes a multi-index: $n \sim (l,p)$. The vector potential expressed in this basis is

$$\vec{A}(\vec{r},t) = \sum_{l,p} \vec{\epsilon} f_{l,p}(\vec{r},t) e^{i\omega_0(z/c-t)} b_{l,p}^{\dagger} + \text{h.c.}, \qquad (7)$$

where $\vec{\epsilon}$ is the polarization vector (e.g. for circular polarization, $\vec{\epsilon} = (\vec{x} - i\vec{y})/\sqrt{2}$), $b_{l,p}$ is the annihilation operator

 $^{^1}$ Here we are interested in presenting a general scheme applicable to different kinds of molecules so we do not focus on a specific value of ν

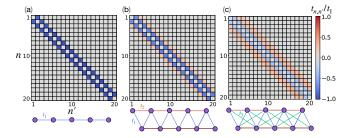


Figure 2. **Effective geometries.** (a) Purely 1D geometry induced by fixing $c_1 = 1$, $\varphi_1 = 0.9\pi$ and $c_i = 0$ for $\forall i > 1$. (b) Effective frustrated triangular geometry obtained by fixing $c_1 = 3/4$, $c_2 = 1/4$, $\varphi_1 = 0.9\pi$, $\varphi_2 = 1.1\pi$ and $c_i = 0$ for $\forall i > 2$. (c) Effective frustrated triangular geometry with hopping amplitudes connecting up to three sites obtained by fixing $c_1 = 1/3$, $c_2 = 1/3$, $c_3 = 1/3$, $\varphi_1 = 0.9\pi$, $\varphi_2 = 1.1\pi$, $\varphi_3 = 1.02\pi$ and $c_i = 0$ for $\forall i > 3$.

and $f_{l,p}(\vec{r},t) \approx f_{l,p}(\vec{r})$ (δ_n are small) is the spatial dependence of the (l,p)-th LG mode (see SM for details). Substituting Eq. (7) in Eq. (4) and in Eq. (5) yields the effective time-independent Bose-Hubbard Hamiltonian [30, 31] for the transverse LG modes:

$$\mathcal{H}_{\text{eff}} = \sum_{n} \mu_{n} b_{n}^{\dagger} b_{n} + \sum_{n,n'} [|t_{n,n'}| e^{i\theta_{n,n'}} b_{n} b_{n'}^{\dagger} + \text{h.c.}]$$
$$- \sum_{n,n'} U_{n,n'} [3b_{n}^{\dagger} b_{n} + 4b_{n}^{\dagger} b_{n} b_{n'}^{\dagger} b_{n'}], \tag{8}$$

where the coefficients μ, t and U correspond to on-site chemical potential, hopping amplitudes and the strength of density-density interactions, respectively. Crucially, all these terms depend on the geometry of the molecular cloud as follows

$$\mu_n = \frac{e^2}{2mc^2} \int_V d^3 \vec{r} \rho(\vec{r}) |f_n(\vec{r})|^2 + \delta_n,$$
 (9)

$$t_{n,n'} = \frac{e^2}{2mc^2} \int_V d^3 \vec{r} \rho(\vec{r}) f_n(\vec{r}) f_{n'}^*(\vec{r}), \tag{10}$$

$$U_{n,n'} = \frac{\nu^2}{\Delta} \left(\frac{e^2}{2mc^2} \right)^2 \int_V d^3 \vec{r} \rho(\vec{r}) |f_n(\vec{r})|^2 |f_{n'}(\vec{r})|^2. \quad (11)$$

It is now important to remark the key aspects characterizing Eq. (8). First, the hopping coefficients $t_{n,n'} = |t_{n,n'}|e^{i\theta_{n,n'}}$ are in general complex numbers. This is, as we show below, crucial for engineering frustration and effective classical gauge fields. Second, the interaction processes induced by the second order expansion can result either attractive when perturbation theory is performed around the molecular ground state, as in Eq. (8), or repulsive by considering perturbation theory around the molecular excited state $\prod_{\alpha} |e_{\alpha}\rangle$. Third, the prefactor ν^2/Δ of the interacting terms involves characteristics that depend on the type of molecules used as scatterers. Therefore, potentially different interaction regimes can be explored by considering suitable molecules.

Manipulation of couplings by geometrical shaping:— In this section, we demonstrate the high level of versatility encoded in the effective Bose-Hubbard Hamiltonian in Eq. (8).

Our particular choice for the density of the molecular cloud as a function of the position in cylinder coordinates $\vec{r}=(r,\phi,z)$ reads

$$\rho(r,\phi,z) = \theta(r)\theta(R-r)\sum_{k=0}^{N_c} c_k \cos(k\phi + \varphi_k)$$

$$\times \theta(z-z_1)\theta(z_2-z). \tag{12}$$

Here, the amplitudes c_k , the phases φ_k and the number of cosine-terms N_c are free parameters while the spatial extent along the z-direction z_1-z_2 and the radial extent R are set by the size of the cavity in which the molecules are confined. The simple ϕ -dependence of the LG modes, $f_{l,p}(\phi) \sim \exp(-il\phi)$, allows us to choose a molecular density as in Eq. (12) that decouples LG modes with different p-number. Therefore, if the Gaussian beam is initialized in the p=0 sector, it remains confined in this sector during time evolution. In what follows, we enumerate the modes through their azimutal index, $n\equiv (l,0)$.

Importantly, the coefficients c_k and φ_k in the ϕ -dependence of $\rho(\vec{r})$ serve as control parameters for the hopping amplitudes t and the interaction strengths U. In this regard, there are few key observations that need to be made. First, each c_k controls the hopping amplitude between n-th and (n+k)-th mode for all n under consideration, thus assuring translational invariance of the effective Hamiltonian. This feature is in crucial difference to previous proposals, where translational invariance is much harder to control [32, 39]. Second, the number N_c of non-zero coefficients c_k sets the range of the hoppings, allowing also for up to N_c -th nearest neighbor, i.e. all to all, hoppings. Third, the complex phase of each hopping amplitude $\theta_{n,n+k}$ is fully controlled by the phase φ_k . Fourth, the interaction strengths U are controlled also by c_k , but are independent of φ_k . To this end, we note that the non-negativity of the density of molecules $\rho(r, \phi, z) \geq 0$ in any point of space imposes constraints on the sum of coefficients $\sum_k c_k$. In the case $\varphi_k = 0 \ \forall k$, the constraint is simply $\sum_{k>1} c_k \leq 1$. In the next paragraphs, we show that Hamiltonians with non-trivial interparticle couplings can be engineered by simply tuning specific coefficients c_k .

Effective geometrical frustration:— Within the described approach, an extended Bose-Hubbard model featuring nearest neighbor hopping t_1 only, see Fig 2(a), arises by choosing the coefficients in Eq. (12) to be $c_0 = c_1 = 1$ and $c_k = 0 \ \forall k \geq 2$. By switching on the second coefficient c_2 , we turn on the nextnearest neighbor hopping term t_2 in the Hamiltonian (8). This corresponds to an effective triangular ladder geometry, see Fig. 2(b), thus showing that our implementation allows for realizations beyond purely 1D systems. As mentioned in the previous section, the relative strength and sign of both t_1 and t_2 is fully tunable by the ratio c_2/c_1 and $\varphi_{1,2}$, respectively. In such a simple way, we can then achieve regimes where geometrical frustration occurs by fixing $t_1, t_2 > 0$ or, as reported in Fig. 2(b), $t_1 < 0$, $t_2 > 0$, see [40–50]. It is important to remark that contrary to ultracold atomic systems where engineering frustration [19, 51] requires potentially detrimental

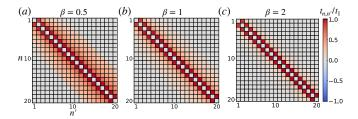


Figure 3. Power-law decay of the hopping amplitudes The matrix $t_{i,j}$ representing the hopping amplitudes in the kinetic Hamiltonian as in Eq. (13) for three different values of the exponent: (a) $\beta = 0.5$, (b) $\beta = 1$ and (c) $\beta = 2$. The first seven hopping amplitudes $(i-7 \le j \le i+7)$ are tuned to be non-zero by switching on the corresponding c-coefficients in the density of the scatterers.

fast periodic drivings, here frustration is created just through geometry manipulations. Moreover, large frustration in addition to the present weak interactions $U_{n,n'}$ can give rise to chiral superfluidity, see for instance [42, 47–50], whose interest spans from high energy [52] to condensed matter [53] systems. Interestingly, the range of hopping can be further extended by turning on c_3 . In such a way, see Fig. 2(c), we get an effective triangular frustrated system where up to tree effective lattice sites are connected. Crucially, this latter example represents the building block of purely two dimensional geometries displaying spin liquid phases [54, 55].

Power law tunneling processes:— By switching on further coefficients c_i and adjusting their value, one can engineer effective power-law decaying hopping terms

$$t_{n,n'} \propto \frac{1}{|n-n'|^{\beta}} \tag{13}$$

with a power β that can be freely tuned. In order to achieve that, one needs to tune the relative strength of the coefficients c_i accordingly: $c_i \sim i^{-\beta}$. Fig. 3 clearly shows that β can acquire different values in a very controlled way so to reproduce both almost local, i.e $\beta \geq 1$, and highly non-local, i.e $\beta \leq 1$, regimes. In this regard, it is important to underline that while similar features have been achieved in trapped-ion quantum simulators mimicking spin-1/2 models [56–60], in our case the tunability of β applies to systems with an extended local Hilbert space.

Classical gauge fields:— The versatility characteristic of our approach becomes even more spectacular when considering rotations of the hoppings in the complex plane. Here, as shown in Fig. 4 artificial gauge fields take place. Contrary to other setups like cold atomic [14, 18], solid state [23], photonic [26] and optomechanical [29] settings, our setup allows for arbitrary adjusting of the Peierls phase by one control parameter – the relative orientation between the molecular cloud and the LG modes. More specifically, the Peierls phase acquired by the photon hopping from the n-th LG mode to the (n+k)-th LG mode is given by the sum of the azimutal phase difference between the two modes and the phase φ_k . The ability to tune φ_k arbitrarily by simply rotating the corresponding cos-component in the density of the molecular cloud

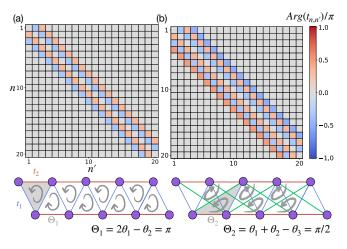


Figure 4. Classical gauge fields. (a) The complex phase of the nearest (t_1) and next-nearest (t_2) neighbor hopping can be tuned so that going around a plaquette on the triangular ladder, the bosonic particle acquires a phase of $\Theta_1 = \pi$. (b) By switching on the next-to-next nearest neighbor hopping (t_3) , another plaquette, defined by t_1, t_2 and t_3 can be identified. Choosing the complex phase of t_3 accordingly, a phase shift of $\Theta_2 = \pi/2$ by going around this second plaquette can be induced.

(see Eq. (12)) around the z-axis, allows us to engineer arbitrary translationally invariant Peierls phases for each hopping independently. In Fig. 4 (a) we show the complex phase of the kinetic part of the effective Hamiltonian, chosen so that in the triangular ladder geometry, a phase of $\Theta_1 = \pi$ is acquired by going around a plaquette. In Fig. 4 (b) we add one layer of complexity by introducing a next-to-next nearest neighbor hopping with a complex amplitude, so that two different phases $-\Theta_1 = \pi$ and $\Theta_2 = \pi/2$ are acquired, dependent on the triangle. Specifically here the generated gauge fields can become effectively long-range as they can extended over different triangular plaquettes. As we underline, this unique feature can be made by controlling the density profile of the molecular cloud thus further proving the conceptual simplicity of our designed setup.

Conclusions and outlook.— We studied the behavior of photons scattering off-resonantly from a molecular cloud. In such a context, we derived a highly versatile Bose-Hubbard model where the elementary constituents are represented by the scattered photonic modes. Here, we demonstrated that the molecular distribution represents a powerful control parameter in order to achieve interesting configurations. Specifically, we first proved that, by properly shaping the molecular geometry, geometrical frustration naturally emerges. In this regard, we remark that configurations where geometrical frustration coexists with local and non-local interactions, as in our model, have been recently proposed as the ideal playground to explore states of matter characterized by chiral order [50] and exotic phase transitions [49]. Inspired by recent results proving that power law tunneling processes with small decay exponent might represent a fundamental tool for quantum computing purposes [33, 34], we further demonstrated that long-range hopping amplitudes and their relative decay can be shaped at will. Finally, we showed that for rotations of the molecular cloud both local and non-local gauge fields are acquired by scattered modes at each tunneling event. Crucially, this feature represents a fundamental tool to create paradigmatic topological phases [61].

We conclude by stressing that our work naturally motivates promising research directions. In particular, the search for specific molecules with a small gap and well-separated ground and first excited vibrational state from the rest of the spectrum can in principle open the path towards the exploration of strongly interacting photonic regimes [62, 63]. Our results thus represent an alternative an powerful approach to unveil novel quantum regimes induced by complex coupling structures.

Acknowledgments.— We warmly thank S. Asban for his contribution in the initial phase of this project. also thank I. Carusotto and O. Firstenberg for discus-ICFO-QOT group acknowledges support from: European Research Council AdG NOQIA; MCIN/AEI (PGC2018-0910.13039/501100011033, CEX2019-000910-S/10.13039/501100011033, Plan National **FIDEUA** PID2019-106901GB-I00, Plan National STAMEENA PID2022-139099NB, I00, project funded by MCIN/AEI/10.13039/501100011033 and by the "European Union NextGenerationEU/PRTR" (PRTR-C17.I1), FPI); QUANTERA MAQS PCI2019-111828-2; **QUANTERA** DYNAMITE PCI2022-132919, QuantERA II Programme co-funded by European Union's Horizon 2020 program under Grant Agreement No 101017733; Ministry for Digital Transformation and of Civil Service of the Spanish Government through the QUANTUM ENIA project call -Quantum Spain project, and by the European Union through the Recovery, Transformation and Resilience Plan - NextGenerationEU within the framework of the Digital Spain 2026 Agenda; Fundació Cellex; Fundació Mir-Puig; Generalitat de Catalunya (European Social Fund FEDER and CERCA program, AGAUR Grant No. 2021 SGR 01452, Quantum-CAT U16-011424, co-funded by ERDF Operational Program of Catalonia 2014-2020); Barcelona Supercomputing Center MareNostrum (FI-2023-3-0024); Funded by the European Union. Views and opinions expressed are however those of the author(s) only and do not necessarily reflect those of the European Union, European Commission, European Climate, Infrastructure and Environment Executive Agency (CINEA), or any other granting authority. Neither the European Union nor any granting authority can be held responsible for them (HORIZON-CL4-2022-QUANTUM-02-SGA PASQuanS2.1, 101113690, EU Horizon 2020 FET-OPEN OPTOlogic, Grant No 899794, QU-ATTO, 101168628), EU Horizon Europe Program (This project has received funding from the European Union's Horizon Europe research and innovation program under grant agreement No 101080086 NeQST-Grant Agreement 101080086 — NeQST); ICFO Internal "QuantumGaudi" project; European Union's Horizon 2020

program under the Marie Sklodowska-Curie grant agreement No 847648; P.P.P. acknowledges also support from the "Secretaria d'Universitats i Recerca del Departament de Recerca i Universitats de la Generalitat de Catalunya" under grant 2024 FI-3 00390, as well as the European Social Fund Plus. L. B. acknowledges financial support within the DiQut Grant No. 2022523NA7 funded by European Union—Next Generation EU, PRIN 2022 program (D.D. 104- 02/02/2022 Ministero dell'Università e della Ricerca).

The data set used in this paper is available on Zenodo [64].

- * pavel.popov@icfo.eu
- [1] N. Defenu, T. Donner, T. Macrì, G. Pagano, S. Ruffo, and A. Trombettoni, Long-range interacting quantum systems, Rev. Mod. Phys. 95, 035002 (2023).
- [2] J. Eisert, M. van den Worm, S. R. Manmana, and M. Kastner, Breakdown of quasilocality in long-range quantum lattice models, Phys. Rev. Lett. 111, 260401 (2013).
- [3] Z.-X. Gong, M. Foss-Feig, F. G. S. L. Brandão, and A. V. Gorshkov, Entanglement area laws for long-range interacting systems, Phys. Rev. Lett. 119, 050501 (2017).
- [4] P. Bruno, Absence of spontaneous magnetic order at nonzero temperature in one- and two-dimensional heisenberg and *XY* systems with long-range interactions, Phys. Rev. Lett. **87**, 137203 (2001).
- [5] M. F. Maghrebi, Z.-X. Gong, and A. V. Gorshkov, Continuous symmetry breaking in 1d long-range interacting quantum systems, Phys. Rev. Lett. 119, 023001 (2017).
- [6] P. Hauke and L. Tagliacozzo, Spread of correlations in longrange interacting quantum systems, Phys. Rev. Lett. 111, 207202 (2013).
- [7] P. Richerme, Z.-X. Gong, A. Lee, C. Senko, J. Smith, M. Foss-Feig, S. Michalakis, A. V. Gorshkov, and C. Monroe, Non-local propagation of correlations in quantum systems with long-range interactions, Nature 511, 198 (2014).
- [8] C. Lhuillier and G. Misguich, Frustrated quantum magnets, in *High Magnetic Fields: Applications in Condensed Matter Physics and Spectroscopy*, edited by C. Berthier, L. P. Lévy, and G. Martinez (Springer Berlin Heidelberg, Berlin, Heidelberg, 2001) pp. 161–190.
- [9] A. A. Nersesyan, A. O. Gogolin, and F. H. L. Eßler, Incommensurate spin correlations in spin- 1/2 frustrated two-leg heisenberg ladders, Phys. Rev. Lett. 81, 910 (1998).
- [10] C. Lacroix, P. Mendels, and F. Mila, *Introduction to frustrated magnetism* (Springer Ser. Solid-State Sci, 2011).
- [11] S. Fujimoto, Hall effect of spin waves in frustrated magnets, Phys. Rev. Lett. 103, 047203 (2009).
- [12] Y. Aharonov and D. Bohm, Significance of electromagnetic potentials in the quantum theory, Phys. Rev. 115, 485 (1959).
- [13] M. V. Berry, Quantal phase factors accompanying adiabatic changes, Proceedings of the Royal Society of London. A. Mathematical and Physical Sciences 392, 45 (1984), https://royalsocietypublishing.org/doi/pdf/10.1098/rspa.1984.0023.
- [14] M. Aidelsburger, S. Nascimbene, and N. Goldman, Artificial gauge fields in materials and engineered systems, Comptes Rendus. Physique 19, 394 (2018).
- [15] I. B. Spielman, Raman processes and effective gauge potentials, Phys. Rev. A 79, 063613 (2009).
- [16] Y. J. Lin, R. L. Compton, K. Jiménez-García, J. V. Porto, and

- I. B. Spielman, Synthetic magnetic fields for ultracold neutral atoms, Nature **462**, 628 (2009).
- [17] M. Aidelsburger, M. Atala, S. Nascimbène, S. Trotzky, Y.-A. Chen, and I. Bloch, Experimental realization of strong effective magnetic fields in an optical lattice, Phys. Rev. Lett. 107, 255301 (2011).
- [18] J. Dalibard, F. Gerbier, G. Juzeliūnas, and P. Öhberg, Colloquium: Artificial gauge potentials for neutral atoms, Rev. Mod. Phys. 83, 1523 (2011).
- [19] J. Struck, C. Ölschläger, M. Weinberg, P. Hauke, J. Simonet, A. Eckardt, M. Lewenstein, K. Sengstock, and P. Windpassinger, Tunable gauge potential for neutral and spinless particles in driven optical lattices, Phys. Rev. Lett. 108, 225304 (2012).
- [20] P. Hauke, O. Tieleman, A. Celi, C. Ölschläger, J. Simonet, J. Struck, M. Weinberg, P. Windpassinger, K. Sengstock, M. Lewenstein, and A. Eckardt, Non-abelian gauge fields and topological insulators in shaken optical lattices, Phys. Rev. Lett. 109, 145301 (2012).
- [21] N. Goldman and J. Dalibard, Periodically driven quantum systems: Effective hamiltonians and engineered gauge fields, Phys. Rev. X 4, 031027 (2014).
- [22] A. Celi, P. Massignan, J. Ruseckas, N. Goldman, I. B. Spielman, G. Juzeliūnas, and M. Lewenstein, Synthetic gauge fields in synthetic dimensions, Phys. Rev. Lett. 112, 043001 (2014).
- [23] M. Vozmediano, M. Katsnelson, and F. Guinea, Gauge fields in graphene, Physics Reports 496, 109 (2010).
- [24] J. Joannopoulos, S. Johnson, J. Winn, and R. Meade, Photonic crystals: Molding the flow of light, in *Photonic Crystals* (Princeton University Press, United States, 2011).
- [25] R. O. Umucal ılar and I. Carusotto, Artificial gauge field for photons in coupled cavity arrays, Phys. Rev. A 84, 043804 (2011).
- [26] M. Hafezi, Synthetic gauge fields with photons, International Journal of Modern Physics B 28, 1441002 (2014), https://doi.org/10.1142/S0217979214410021.
- [27] M. Aspelmeyer, T. J. Kippenberg, and F. Marquardt, Cavity optomechanics, Rev. Mod. Phys. 86, 1391 (2014).
- [28] S. D. Huber, Topological mechanics, Nature Physics 12, 621 (2016).
- [29] S. Walter and F. Marquardt, Classical dynamical gauge fields in optomechanics, New Journal of Physics 18, 113029 (2016).
- [30] O. Dutta, M. Gajda, P. Hauke, M. Lewenstein, D.-S. Lühmann, B. A. Malomed, T. Sowiński, and J. Zakrzewski, Non-standard hubbard models in optical lattices: a review, Reports on Progress in Physics 78, 066001 (2015).
- [31] T. Chanda, L. Barbiero, M. Lewenstein, M. J. Mark, and J. Zakrzewski, Recent progress on quantum simulations of non-standard bose-hubbard models (2024), arXiv:2405.07775 [cond-mat.quant-gas].
- [32] S. Asban and S. Mukamel, Scattering-based geometric shaping of photon-photon interactions, Phys. Rev. Lett. 123, 260502 (2019).
- [33] D. Lewis, A. Benhemou, N. Feinstein, L. Banchi, and S. Bose, Optimal quantum spatial search with one-dimensional longrange interactions, Phys. Rev. Lett. 126, 240502 (2021).
- [34] E. C. King, M. Linnebacher, P. P. Orth, M. Rizzi, and G. Morigi, Optimal spatial searches with long-range tunneling (2025), arXiv:2501.08148 [quant-ph].
- [35] B. M. Weight, X. Li, and Y. Zhang, Theory and modeling of light-matter interactions in chemistry: current and future, Phys. Chem. Chem. Phys. 25, 31554 (2023).
- [36] Supplemental material, URL will be inserted by publisher.
- [37] H. Ritsch, P. Domokos, F. Brennecke, and T. Esslinger, Cold

- atoms in cavity-generated dynamical optical potentials, Rev. Mod. Phys. **85**, 553 (2013).
- [38] A. Forbes, A. Dudley, and M. McLaren, Creation and detection of optical modes with spatial light modulators, Adv. Opt. Photon. 8, 200 (2016).
- [39] O. Katz and C. Monroe, Programmable quantum simulations of bosonic systems with trapped ions, Phys. Rev. Lett. 131, 033604 (2023).
- [40] M. Sato, S. Furukawa, S. ONODA, and A. FURUSAKI, Competing phases in spin-1/2 j1-j2 chain with easy-plane anisotropy, Modern Physics Letters B 25, 901 (2011), https://doi.org/10.1142/S0217984911026607.
- [41] J. Struck, M. Weinberg, C. Ölschläger, P. Windpassinger, J. Simonet, K. Sengstock, R. Höppner, P. Hauke, A. Eckardt, M. Lewenstein, and L. Mathey, Engineering ising-xy spin-models in a triangular lattice using tunable artificial gauge fields, Nature Physics 9, 738 (2013).
- [42] S. Greschner, L. Santos, and T. Vekua, Ultracold bosons in zigzag optical lattices, Phys. Rev. A 87, 033609 (2013).
- [43] T. Mishra, S. Greschner, and L. Santos, Polar molecules in frustrated triangular ladders, Phys. Rev. A 91, 043614 (2015).
- [44] E. Anisimovas, M. Račiūnas, C. Sträter, A. Eckardt, I. B. Spielman, and G. Juzeliūnas, Semisynthetic zigzag optical lattice for ultracold bosons, Phys. Rev. A 94, 063632 (2016).
- [45] J. Cabedo, J. Claramunt, J. Mompart, V. Ahufinger, and A. Celi, Effective triangular ladders with staggered flux from spin-orbit coupling in 1d optical lattices, The European Physical Journal D 74, 123 (2020).
- [46] L. Barbiero, J. Cabedo, M. Lewenstein, L. Tarruell, and A. Celi, Frustrated magnets without geometrical frustration in bosonic flux ladders, Phys. Rev. Res. 5, L042008 (2023).
- [47] S. Singha Roy, L. Carl, and P. Hauke, Genuine multipartite entanglement in a one-dimensional bose-hubbard model with frustrated hopping. Phys. Rev. B 106, 195158 (2022).
- [48] C.-M. Halati and T. Giamarchi, Bose-hubbard triangular ladder in an artificial gauge field, Phys. Rev. Res. 5, 013126 (2023).
- [49] N. Baldelli, C. R. Cabrera, S. Julià-Farré, M. Aidelsburger, and L. Barbiero, Frustrated extended bose-hubbard model and deconfined quantum critical points with optical lattices at the antimagic wavelength, Phys. Rev. Lett. 132, 153401 (2024).
- [50] D. Burba, G. Juzeliūnas, I. B. Spielman, and L. Barbiero, Many-body phases from effective geometrical frustration and long-range interactions in a subwavelength lattice (2024), arXiv:2409.01443 [cond-mat.quant-gas].
- [51] J. Struck, C. Ölschläger, R. L. Targat, P. Soltan-Panahi, A. Eckardt, M. Lewenstein, P. Windpassinger, and K. Sengstock, Quantum simulation of frustrated classical magnetism in triangular optical lattices, Science 333, 996 (2011), https://www.science.org/doi/pdf/10.1126/science.1207239.
- [52] D. T. Son and P. Surówka, Hydrodynamics with triangle anomalies, Phys. Rev. Lett. 103, 191601 (2009).
- [53] M. Sato and Y. Ando, Topological superconductors: a review, Reports on Progress in Physics **80**, 076501 (2017).
- [54] Z. Zhu and S. R. White, Spin liquid phase of the $s=\frac{1}{2}\ J_1-J_2$ heisenberg model on the triangular lattice, Phys. Rev. B **92**, 041105 (2015).
- [55] L. Balents, Spin liquids in frustrated magnets, Nature 464, 199–208 (2010).
- [56] K. Kim, M.-S. Chang, R. Islam, S. Korenblit, L.-M. Duan, and C. Monroe, Entanglement and tunable spin-spin couplings between trapped ions using multiple transverse modes, Phys. Rev. Lett. 103, 120502 (2009).
- [57] J. W. Britton, B. C. Sawyer, A. C. Keith, C.-C. J. Wang, J. K. Freericks, H. Uys, M. J. Biercuk, and J. J. Bollinger, Engineered

- two-dimensional ising interactions in a trapped-ion quantum simulator with hundreds of spins, Nature **484**, 489–492 (2012).
- [58] R. Islam, C. Senko, W. C. Campbell, S. Korenblit, J. Smith, A. Lee, E. E. Edwards, C.-C. J. Wang, J. K. Freericks, and C. Monroe, Emergence and frustration of magnetism with variable-range interactions in a quantum simulator, Science 340, 583–587 (2013).
- [59] Quasiparticle engineering and entanglement propagation in a quantum many-body system, Nature **511**, 202 (2014).
- [60] C. Kokail, C. Maier, R. van Bijnen, T. Brydges, M. K. Joshi, P. Jurcevic, C. A. Muschik, P. Silvi, R. Blatt, C. F. Roos, and P. Zoller, Self-verifying variational quantum simulation of lattice models, Nature 569, 355 (2019).
- [61] F. D. M. Haldane, Model for a quantum hall effect without landau levels: Condensed-matter realization of the "parity anomaly", Phys. Rev. Lett. 61, 2015 (1988).
- [62] D. E. Chang, V. Vuletic, and M. D. Lukin, Quantum nonlinear optics – photon by photon, Nature Photonics 8, 685 (2014).
- [63] I. Carusotto, A. A. Houck, A. Kollar, P. Roushan, D. S. Schuster, and J. Simon, Photonic materials in circuit quantum electrodynamics, Nature Physics 16, 268 (2020).
- [64] P. Popov, J. Fraxanet, L. Barbiero, and M. Lewenstein, Geometrical frustration, power law tunneling and non-local gauge fields from scattered light, 10.5281/zenodo.14900650 (2025).
- [65] A. Aiello and J. P. Woerdman, Exact quantization of a paraxial electromagnetic field, Phys. Rev. A 72, 060101 (2005).

SUPPLEMENTAL MATERIAL

In this Supplemental material, we give additional information about the main techniques employed in the main text, as well as calculation steps that were not considered crucial for the comprehension of the results.

Effective many-body Hamiltonian

In this section, we systematically derive the effective Hamiltonian of Eq. (8).

We write the Hamiltonian as

$$\mathcal{H} = \underbrace{\sum_{\alpha} \left(\frac{\vec{p}_{\alpha}}{2m} + V(\vec{r}_{\alpha}) \right) + \omega_0 \sum_{n} b_n^{\dagger} b_n}_{II}$$
 (14)

$$\mathcal{H} = \underbrace{\sum_{\alpha} \left(\frac{\vec{p}_{\alpha}}{2m} + V(\vec{r}_{\alpha}) \right) + \omega_{0} \sum_{n} b_{n}^{\dagger} b_{n}}_{=:H_{0}}$$

$$+ \underbrace{\sum_{\alpha} \frac{e^{2}}{2mc^{2}} \vec{A}(\vec{r}_{\alpha})^{2} + \sum_{n} \delta_{n} b_{n}^{\dagger} b_{n},}_{=:H_{1}}$$

$$(14)$$

where $\delta_n = \omega_n - \omega_0$ are small corrections for the frequencies of the modes in the expansion of the EM part of the Hamiltonian. In our case, these modes are chosen to be eigenmodes of the paraxial Helmholtz equation [65].

Assuming that each molecule is a two-level system with ground state $|g_{\alpha}\rangle$ and excited state $|e_{\alpha}\rangle$, and a gap $E=\Delta$, the unperturbed part H_0 can easily be diagonalized and the Hamiltonian takes the form

$$\mathcal{H}_0 = \sum_{\alpha} \Delta |e_{\alpha}\rangle\langle e_{\alpha}| + \omega_0 \sum_{n} b_n^{\dagger} b_n, \tag{16}$$

$$\mathcal{H}_1 = \sum_n \delta_n b_n^{\dagger} b_n + \sum_{\alpha} \frac{e^2}{2mc^2} \vec{A} (\vec{r}_{\alpha})^2. \tag{17}$$

The EM part of the Hamiltonian is diagonalized by eigenmodes of the Maxwell equations, and in the following, we work in the sector of constant photon number. Our theoretical considerations go beyond the dipolar approximation, and therefore, the vector potential acts non-trivially on the molecular eigenstates.

We proceed by calculating the effective Hamiltonian for the EM modes in second order perturbation theory, where the perturbation Hamiltonian is \mathcal{H}_1 .

Hopping term amplitudes

The first order correction to the energy is given by

$$\frac{e^2}{2mc^2} \sum_{\alpha} \langle g_{\alpha} | \vec{A}(\vec{r}_{\alpha})^2 | g_{\alpha} \rangle + \sum_{n} \delta_n b_n^{\dagger} b_n$$

$$= \frac{e^2}{2mc^2} \sum_{\alpha,n,m} \left(\langle g_{\alpha} | f_n(\vec{r}_{\alpha}) f_m^*(\vec{r}_{\alpha}) | g_{\alpha} \rangle b_n^{\dagger} b_m + \text{h.c.} \right)$$

$$+ \sum_{n} \delta_n b_n^{\dagger} b_n$$

$$\equiv \sum_{n,m} \left(t_{nm} b_n^{\dagger} b_m + \text{h.c.} \right) + \sum_{n} \delta_n b_n^{\dagger} b_n, \tag{18}$$

where we defined

$$t_{nm} = \frac{e^2}{2mc^2} \sum_{\alpha} \langle g_{\alpha} | f_n(\vec{r}_{\alpha}) f_m^*(\vec{r}_{\alpha}) | g_{\alpha} \rangle$$
 (19)

We further switch from discrete description of the molecules to a continuous one, $\sum_{\alpha} \rightarrow \int_{V} d^{3}r \rho(\vec{r})$. The volume V is determined by the total volume of the molecular cloud. The coefficients t_{nm} become

$$t_{nm} = \int_{V} d^{3}r \rho(\vec{r}) f_{n}(\vec{r}) f_{m}^{*}(\vec{r}).$$
 (20)

Therefore, the diagonal part of the perturbation to the energy is

$$\mathcal{H} = \sum_{n} t_{nn} b_n^{\dagger} b_n + \sum_{n} \delta_n b_n^{\dagger} b_n \equiv \sum_{n} \mu_n b_n^{\dagger} b_n \qquad (21)$$

and the off-diagonal, which corresponds to the hopping amplitudes between different modes,

$$\mathcal{H} = \sum_{n,m} t_{nm} b_n^{\dagger} b_m + \text{h.c.}. \tag{22}$$

Density-density interactions

The second order correction to the energy is given by

$$-\frac{1}{\Delta} \left(\frac{e^2}{2mc^2} \right)^2 \sum_{\alpha} |\langle g_{\alpha} | \vec{A}(\vec{r}_{\alpha})^2 | e_{\alpha} \rangle|^2$$

$$= -\frac{1}{\Delta} \left(\frac{e^2}{2mc^2} \right)^2 \sum_{\alpha} |\langle g_{\alpha} | \sum_{n,m} f_n(\vec{r}_{\alpha}) f_m^*(\vec{r}_{\alpha}) | e_{\alpha} \rangle|^2$$
(23)

As we mentioned in the main text, we now rewrite the offdiagonal element of the vector potential as proportional to the diagonal one with proportionality factor ν ; using Eq. (6) we

obtain

$$\sum_{\alpha} |\langle g_{\alpha}| \vec{A}(\vec{r}_{\alpha})^{2} | e_{\alpha} \rangle|^{2}$$

$$= \nu^{2} \sum_{\alpha} |\langle g_{\alpha}| \sum_{n,m} f_{n}(\vec{r}_{\alpha}) f_{m}^{*}(\vec{r}_{\alpha}) b_{n}^{\dagger} b_{m} + \text{h.c.} |g_{\alpha} \rangle|^{2}$$

$$= \nu^{2} \sum_{\alpha} \langle g_{\alpha}| \sum_{n,m,n',m'} f_{n}(\vec{r}_{\alpha}) f_{m}^{*}(\vec{r}_{\alpha}) f_{n'}(\vec{r}_{\alpha}) f_{m'}^{*}(\vec{r}_{\alpha})$$

$$\times b_{n}^{\dagger} b_{m} b_{n'}^{\dagger} b_{m'} |g_{\alpha} \rangle$$

$$+ \nu^{2} \sum_{\alpha} \langle g_{\alpha}| \sum_{n,m,n',m'} f_{n}(\vec{r}_{\alpha}) f_{m}^{*}(\vec{r}_{\alpha}) f_{n'}^{*}(\vec{r}_{\alpha}) f_{m'}(\vec{r}_{\alpha})$$

$$\times b_{n}^{\dagger} b_{m} b_{n'} b_{m'}^{\dagger} |g_{\alpha} \rangle$$

$$+ \text{h.c.}$$
(24)

Replacing the discrete description of the molecular cloud with a continuous one, we obtain for the second order correction

$$-\frac{1}{\Delta} \left(\frac{e^2}{2mc^2} \right)^2 \sum_{\alpha} |\langle g_{\alpha} | \vec{A} (\vec{r}_{\alpha})^2 | e_{\alpha} \rangle|^2$$

$$= -\sum_{m,n} U_{mn} (4b_n^{\dagger} b_n b_m^{\dagger} b_m + 3b_n^{\dagger} b_n), \tag{25}$$

where we defined the interaction strength

$$U_{mn} = \frac{\nu^2}{\Delta} \left(\frac{e^2}{2mc^2} \right)^2 \int_V d^3 \vec{r} \rho(\vec{r}) |f_n(\vec{r})|^2 |f_m(\vec{r})|^2. \quad (26)$$

It should be noted that the right-hand side of Eq. (24) contains additional terms beyond the ones in Eq. (25). However, these additional terms can be neglected since the LG modes carry a non-trivial time-dependent phase factor due to their small energy shifts δ_n . Therefore, only those terms survive a time averaging, for which these phase factors exactly cancel out.

Laguerre-Gaussian modes

As we explained in the main text, the set of EM eigenmodes used in this Letter is the Laguerre-Gaussian modes, due to the cylinder symmetry of the considered setup. The spatial profile of these modes is given by

$$f_{l,p}(\vec{r}) = \left(\frac{\hbar}{8\pi^2 \epsilon_0 \omega_0 (1 + \vartheta^4)^{1/2} L}\right)^{1/2} \frac{C_{l,p}}{w(z)} \left(\frac{r\sqrt{2}}{w(z)}\right)^{|l|}$$

$$\times \exp\left(-\frac{r^2}{w^2(z)}\right) L_p^{|l|} \left(\frac{2r^2}{w^2(z)}\right)$$

$$\times \exp\left(-ik_0 \frac{r^2}{2R(z)}\right) \exp\left(-il\phi\right) \exp\left[i\psi(z)\right],$$
(27)

where w(z) is the waist radius, R(z) the radius of curvature, $k=2\pi/\lambda$ the wave-number for the wavelength λ and $\psi(z)$ is the Gouy phase. In the prefactor, the ϵ_0 is the vacuum dielectric permittivity, ϑ is the (small) divergence angle of the Gaussian beam and L is the extent of the cavity along the z-direction. The coefficient $C_{l,p}$ is a normalization constant

$$C_{l,p} = \sqrt{\frac{2p!}{\pi(p+|l|)!}},$$
 (28)

so that the orthogonality condition

$$\int d^3 \vec{r} f_{l,p}(\vec{r}) f_{l',p'}(\vec{r}) = \delta_{l,l'} \delta_{p,p'}$$
 (29)

and the normalization condition

$$\int d^3 \vec{r} |f_{l,p}(\vec{r})|^2 = 1 \tag{30}$$

hold. We simplify the description by assuming small divergence of the beam along the z-direction and therefore, in cylindrical coordinates, the integrals defining the coefficients of the effective Hamiltonian along that direction are rather trivial (see Eq. (11)). The integration in the plane perpendicular to z is non-trivial and we perform it numerically.