

PoS(LATTICE2024)304 ADP-25-3/T1265 DESY-25-020 Liverpool LTH 1395

Transverse force distributions in the proton from lattice QCD

K. U. Can,^a J. A. Crawford,^{a,*} R. Horsley,^b P. E. L. Rakow,^c G. Schierholz,^d H. Stüben,^e R. D. Young^a and J. M. Zanotti^a for the QCDSF collaboration

^aCSSM, Department of Physics, The University of Adelaide, Adelaide SA, 5005, Australia

^c Theoretical Physics Division, Department of Mathematical Sciences, University of Liverpool, Liverpool L69 3BX, UK

Single-spin asymmetries observed in polarised deep-inelastic scattering are important probes of hadron structure. The Sivers asymmetry provides information about the transverse momentum of the struck quark and can be related to final-state interactions. Understanding these asymmetries at the quark level has been the subject of much interest in QCD phenomenology. In this contribution, we present a lattice QCD calculation of the transverse spatial distribution of a colour-Lorentz force acting on the struck quark in a proton. Our lattice calculations employ $N_f = 2 + 1$ flavours of dynamical fermions at the SU(3) symmetric point across three lattice spacings. We determine a central, spin-independent confining force, as well as spin-dependent force distributions with local forces larger than the QCD string tension. These distributions offer a new, complimentary picture that underlies the Sivers asymmetry in transversely polarised deep-inelastic scattering.

The 41st International Symposium on Lattice Field Theory (LATTICE2024) 28 July - 3 August 2024 Liverpool, UK

*Speaker



^bSchool of Physics and Astronomy, University of Edinburgh, Edinburgh, EH9 3FD, UK

^d Deutsches Elektronen-Synchrotron DESY, Notkestr. 85, 22607 Hamburg, Germany

^e Universität Hamburg, Regionales Rechenzentrum, 20146 Hamburg, Germany

E-mail: joshua.crawford@adelaide.edu.au

[©] Copyright owned by the author(s) under the terms of the Creative Commons Attribution-NonCommercial-NoDerivatives 4.0 International License (CC BY-NC-ND 4.0).

1. Introduction

Deep-inelastic scattering (DIS) provides a probe of the partonic structure of hadrons. Contributions to the DIS cross-section are categorised by their twist, which indicates the order in Q^{-2} at which they enter the cross-section. Matrix elements of twist-two operators have physical interpretations within the parton model, however in special cases, this partonic intuition can be used to interpret matrix elements of higher-twist operators. One such case is matrix elements of certain twist-three operators having a semi-classical interpretation as a colour-Lorentz force acting on the struck quark [1]. These forces become of interest in the context of asymmetries observed in polarised DIS experiments.

In the following, we present a summary of our lattice QCD calculation of the distribution of this colour-Lorentz force in transverse impact parameter space. The full details of the calculation can be found in Ref. [2]. This involves extending computations of the forward matrix element d_2 to off-forward kinematics and computing three new form factors which encode these distributions. We show that these force distributions offer a complementary perspective on asymmetries observed in DIS experiments, and reveal large, non-trivial force structures that act within the proton.

2. Single-Spin Asymmetries and Colour-Lorentz Forces

DIS experiments which introduce a polarisation direction to the target hadron observe a surprising asymmetry in the azimuthal distribution of final states [3–5]. In the context of transversely polarised semi-inclusive DIS, one such single-spin asymmetry is the Sivers asymmetry [6]. This asymmetry reveals that the transverse momentum of unpolarised quarks in a transversely polarised nucleon is not uniform, and that this asymmetric distribution of momentum is correlated with the nucleon spin [7, 8]. This is captured in the Sivers transverse momentum distribution (TMD), which allows for tomographic scanning of the nucleon in transverse momentum space. Alternatively, we compute matrix elements of twist-three operators which obtain physical interpretations as forces through the chromodynamic lensing framework [9]. These forces then offer insights into the nature of the Sivers asymmetry. The approach used here is complementary to the TMD approach as we perform tomographic scanning of the nucleon in transverse impact parameter space, which is not the Fourier conjugate of transverse quark momentum.

The hadronic contribution to the DIS cross section is contained in the hadronic tensor, which in turn, is parameterised by structure functions. When considering the spin-dependent structure functions $g_1(x, Q^2)$ and $g_2(x, Q^2)$, the g_2 structure function offers unique insights into baryon phenomenology as at leading order in Q^{-2} , it receives contributions from both twist-two and twist-three operators [10–12]. A particular case of twist-three matrix elements gaining partonic interpretations is the second moment of the twist-3 part of g_2 , commonly denoted d_2 in the literature. There are a small number of lattice QCD calculations of d_2 in the literature [13–15]. g_2 can be written as the sum of the twist-2 Wandzura-Wilczek contribution [16] and a twist-3 term [17],

$$g_2(x,Q^2) = g_2^{WW}(x,Q^2) + \tilde{g}_2(x,Q^2).$$
(1)

The second moment of the twist-three part of $g_2(x, Q^2)$ can be written in terms of a local light-cone matrix element through the operator product expansion,

$$3\int_{-1}^{1} dx \, x^2 \tilde{g}_2(x) = d_2 = \frac{1}{2mP^+P^+S^x} \left\langle P, S | \overline{q}(0) \gamma^+ g G^{+y} q(0) | P, S \right\rangle.$$
(2)

An alternative interpretation of this twist-three matrix element is that it represents an average *colour-Lorentz* force acting on the struck quark. By considering the local light-cone operator, we can observe the quark current, $\overline{q}(0)\gamma^+q(0)$, as well as the light-cone component of the gluon field strength tensor, G^{+y} . By converting this component of the gluon field strength tensor back to Cartesian coordinates and expressing these components in terms of chromo-electric and chromo-magnetic fields, this reveals the presence of a force analagous to the Lorentz force in electrodynamics,

$$G^{+y} = \frac{1}{\sqrt{2}} \left(G^{0y} + G^{0z} \right) = -\frac{1}{\sqrt{2}} \left[\vec{E}_c + \vec{v} \times \vec{B}_c \right]^y = -\frac{1}{\sqrt{2}} F^y, \tag{3}$$

where \vec{E}_c and \vec{B}_c are the chromo-electric and chromo-magnetic fields respectively. Therefore, calculations of d_2 can provide information on the magnitude of the average colour-Lorentz force acting on the struck quark at the instant the virtual photon is absorbed [1].

This idea of colour-Lorentz forces has been extended in Ref. [18] to allow for the imaging of their distribution in transverse impact parameter space. Here, the local, forward matrix element in Equation (2) is generalised to off-forward kinematics and parameterised in terms of form factors,

$$\langle p', s' | \overline{q}(0) \gamma^{+} i g G^{+i}(0) q(0) | p, s \rangle = \overline{u}(p', s') \left[P^{+} \Delta^{i} \gamma^{+} \Phi_{1}(t) + M P^{+} i \sigma^{+i} \Phi_{2}(t) + \frac{1}{M} P^{+} \Delta^{i} i \sigma^{+\Delta} \Phi_{3}(t) \right] u(p, s),$$
 (4)

where $P^{\mu} = (p'+p)^{\mu}/2$, $\Delta^{\mu} = (p'-p)^{\mu}$, $t = -\Delta^2$ and $\sigma^{\mu\Delta} = \sigma^{\mu\nu}\Delta_{\nu}$. Furthermore, we consider the zero-skewness limit which implies that $\Delta^+ = 0$ such that density distributions in impact parameter space obtain a probabilistic interpretation [19]. Computing the 2D Fourier transforms of the form factors then reveals the distribution of this colour-Lorentz force in transverse impact parameter space.

3. Calculation Details

Our calculations make use of three gauge ensembles generated by the QCDSF collaboration [20], which employ fermions described by a stout-smeared non-perturbatively O(a)-improved Wilson action [21] and a tree-level Symanzik improved gluon action. We refer the reader to Ref. [2] for the full lattice details. Two randomly-generated source locations are used per configuration. We compute the required hadronic matrix elements through ratios of 3- and 2-pt functions,

$$\mathcal{R} = \frac{C_{3pt}(\mathbf{q},\tau;\mathbf{p}',t;O)}{C_{2pt}(\mathbf{p}',t)} \sqrt{\frac{C_{2pt}(\mathbf{p}',t)C_{2pt}(\mathbf{p}',\tau)C_{2pt}(\mathbf{p},t-\tau)}{C_{2pt}(\mathbf{p},t)C_{2pt}(\mathbf{p},\tau)C_{2pt}(\mathbf{p}',t-\tau)}},$$
(5)

where t is the source-sink temporal separation, τ is the operator insertion time slice, $\mathbf{q} = \mathbf{p}' - \mathbf{p}$ is the transfer momentum. In the large Euclidean time limit, this ratio is proportional to the matrix

element of the inserted operator O. However, to account for excited state contamination, we fit a two-state model for the 3- and 2-pt functions and extract the ground state contribution.

Due to the limited symmetries of the hypercubic lattice, operators which transform under the same irreducible representation of the hypercubic group H(4) can mix with lower dimensional operators [22]. Our operator of interest,

$$\mathcal{O}_{[i\{j]4\}}^{[5]} = -\frac{1}{4}\overline{q}(0)\gamma_{[i}\gamma_5 \overleftrightarrow{D}_{\{j]}\overleftrightarrow{D}_{4\}}q(0), \tag{6}$$

has non-vanishing mixing with the operator,

$$\mathcal{O}^{\sigma}_{[i\{j]4\}} = \frac{i}{12}\overline{q}(0) \left(\sigma_{jk}\overleftrightarrow{D}_{j} - \sigma_{4k}\overleftrightarrow{D}_{4}\right)q(0), \tag{7}$$

where $i, j, k \in \{1, 2, 3\}, i \neq j \neq k, \overleftarrow{D} = \frac{1}{2}(\overrightarrow{D} - \overleftarrow{D})$ is the symmetrised covariant derivative, and $\{...\}$ ([...]) denotes (anti-)symmetrisation of indices. The operator $O_{[i\{j]4\}}^{[5]}$ can be related to the operator in Equation (4) by using the identities $\overleftarrow{D}_{\mu} = \frac{1}{2} \{\gamma_{\mu}, \not{D}\}, [D_{\mu}, D_{\nu}] = gG_{\mu\nu}$ and the QCD equations of motion $\not{D}q = \overline{q}\not{D} = 0$ [23]. We compute matrix elements of both operators, and determine the degree of mixing between the two through the RI'-MOM scheme, using the methods outlined in Refs [24, 25]. The renormalised operator $O_R^{[5]}$, omitting indices, at some scale μ is then

$$O_R^{[5]}(\mu) = Z^{[5]}(a\mu) \left(O^{[5]}(a) + \frac{1}{a} \frac{Z^{\sigma}(a\mu)}{Z^{[5]}(a\mu)} O^{\sigma}(a) \right).$$
(8)

The overall renormalisation constant $Z^{[5]}(a\mu)$ is calculated using the method detailed in Ref. [15].

4. Results and Discussion

In Figure 1a, we show the lattice results for the Φ_1 form factor for both the up and down quarks at our finest lattice spacing, a = 0.052 fm. Results across our full set of lattices can be found in Ref. [2]. Strong signals with small statistical uncertainties for both quark flavours is shown. The Φ_1 form factor is negative for both quark flavours, which when taking the 2D Fourier transform, is indicative of a universally attractive force. Furthermore, we note that the magnitude of the up quark Φ_1 form factor is roughly double in size relative to the down quark, which is consistent with quark counting expectations. Φ_1 is fit using a dipole ansatz,

$$\Phi_i(t) = \frac{\Phi_i(0)}{\left(1 - \frac{t}{\Lambda_i^2}\right)^2},\tag{9}$$

where Λ_i is the dipole mass. Both quark flavours are well modelled by the dipole fit.

Figure 1b shows the lattice results for the Φ_3 form factor for both quark flavours. Whilst the up quark shows a strong, non-zero signal, it proved difficult to isolate a non-zero signal for the down quark. A possible explanation for this is through a simple quark-diquark interpretation, where the down quark is bound within a scalar diquark and hence its contributions to any spin-dependent observables is suppressed. This hypothesis can be tested through models which emphasise the diquark scenario, such as those used in Refs. [26, 27]. The up quark results are well described by

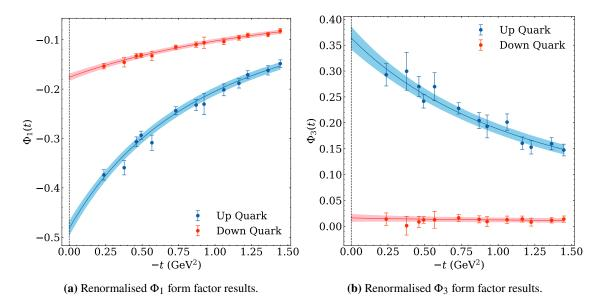


Figure 1: Form factors computed at our finest lattice spacing with corresponding dipole fits.

the dipole model from Equation (9), however the down quark fit needs to be reconstructed from fits to the isovector (u - d) and isoscalar (u + d) combinations.

By taking a 2D Fourier transform of the form factors, we obtain a visualisation of the colour-Lorentz force distributions in the transverse plane,

$$\mathcal{F}_{s's}^{j} = \int \frac{d^{2}\Delta_{\perp}}{(2\pi)^{2}} e^{-i\mathbf{b}\cdot\Delta_{\perp}} F_{s's}^{j}(\Delta_{\perp}), \tag{10}$$

where,

Ì

$$F_{s's}^{j}(\Delta_{\perp}) = \frac{i}{\sqrt{2}P^{+}} \left\langle p^{+}, \frac{\Delta_{\perp}}{2}, s' \middle| \overline{q}(0)\gamma^{+}igG^{+j}(0)q(0) \middle| p^{+}, -\frac{\Delta_{\perp}}{2}, s \right\rangle,$$

$$= \overline{u}(p', s') \left[P^{+}\Delta^{i}\gamma^{+}\Phi_{1}(t) + MP^{+}i\sigma^{+i}\Phi_{2}(t) + \frac{1}{M}P^{+}\Delta^{i}i\sigma^{+\Delta}\Phi_{3}(t) \right] u(p, s).$$
(11)

Here, j = x, y represents the transverse index, s', s denote the nucleon polarisation and Δ_{\perp} is the transverse momentum transferred to the nucleon. In the following, we denote the contribution to the total force from the Φ_i form factor as \mathcal{F}_i .

The first term in the form factor decomposition, corresponding to the Dirac bilinear $\overline{u}(p',s')\gamma^+u(p,s)$, is diagonal in the nucleon spins and therefore is not sensitive to the nucleon polarisation. As such, the Fourier transform of this term describes the colour-Lorentz force acting on unpolarised quarks in an unpolarised proton. This Fourier transform is shown in Figure 2, where we have taken the Fourier transform of the dipole fit to Φ_1 . The force is shown to be attractive for all regions of impact parameter space, consistent with our understanding of confinement. The vectors shown in the figure are weighted by the corresponding quark density, and so to estimate the magnitude of these colour-Lorentz forces, we divide out the quark density dependence. The quark density is computed through 2D Fourier transforms of the electromagnetic form factors $F_1(t)$ and $F_2(t)$ using the procedure outlined in Refs. [28, 29]. The quark density distributions are plotted alongside the force distributions to aid in visualisation.

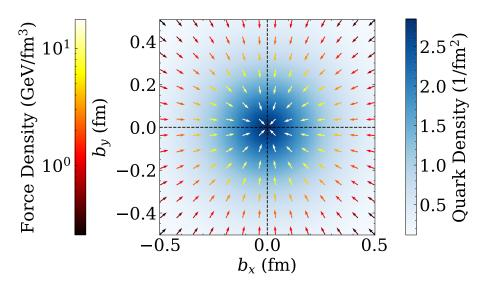


Figure 2: Distribution of the colour-Lorentz force acting on an unpolarised up quark in an unpolarised proton, indicated by the vector field. Vectors have unit length and their magnitude is indicated by the colour bar. The vector field is superimposed on the density distribution for the up quark in an unpolarised proton.

The second two terms in Equation (11) are proportional to the Dirac bilinear $\overline{u}(p',s')i\sigma^{+\mu}u(p,s)$, and require a nucleon spin-flip, hence they are sensitive to the nucleon transverse polarisation. Therefore a 2D Fourier transform of these terms describes the colour-Lorentz forces acting on unpolarised quarks in a polarised nucleon. Figure 3 shows the summed contributions of the Fourier transforms of the Φ_2 and Φ_3 terms, when using the dipole fit for the form factors and considering a proton polarised in the \hat{x} -direction. The up quark density in an \hat{x} -polarised proton is similarly shown alongside to assist in visualisation. The resulting force distribution has a resemblance to a magnetic dipole from classical electromagnetism. Of note is the large magnitude of forces acting in the $-\hat{y}$ direction in the region of largest up quark density. These suggest that the struck up quark experiences a large force pulling it back towards the shattered remnants of the proton core as it leaves the bound state. This picture is consistent with the Sivers asymmetry, which shows an asymmetric distribution of final states opposite to that of the quark density asymmetry. Curiously, at large peripheral distances in the $+\hat{y}$ direction, the force is repulsive. However, given the low quark density in this region, it remains a challenge on how to reveal this effect (if at all possible) in an experimental cross-section or asymmetry.

By assuming that the density-weighted force factorises in impact parameter space as

$$\mathcal{F}_{s',s}^{i}(\mathbf{b}_{\perp}) = \rho_{s',s}(\mathbf{b}_{\perp})F_{s',s}^{i}(\mathbf{b}_{\perp}), \qquad (12)$$

where $\rho_{s',s}(\mathbf{b}_{\perp})$ is the quark density and $F_{s',s}^{i}(\mathbf{b}_{\perp})$ is the unweighted colour-Lorentz force, we make an estimate of the force magnitudes by dividing out the quark density dependence for both the polarised and unpolarised cases. We also vary the functional form used to model the form factors as several different orders of multipoles,

$$\Phi_i(t) = \frac{\Phi_i(0)}{\left(1 - \frac{t}{\Lambda_i^2}\right)^n},\tag{13}$$

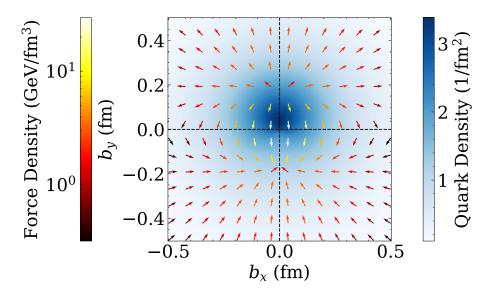


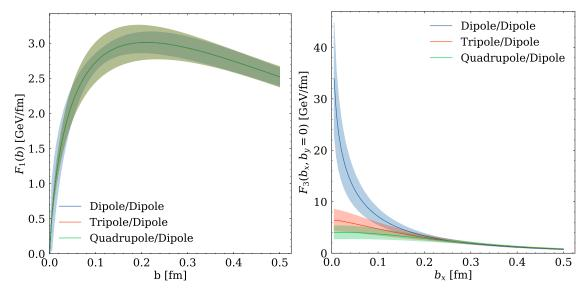
Figure 3: Distribution of the colour-Lorentz force acting on an unpolarised up quark in a proton polarised in the \hat{x} -direction, superimposed on the density distribution for the up quark in the polarised proton. Image conventions are identical to Figure 2.

where n = 2, 3, 4, to assess the model dependence of the results. We make use of a dipole fit for the quark density distribution in all cases. The resulting force profiles are shown in Figure 4. In Figure 4a, we show the force magnitude acting on an unpolarised up quark in an unpolarised proton. We find that the colour-Lorentz force vanishes at the origin, before rising to a maximum of 3 GeV/fm at approximately 0.15 fm, and remains approximately constant for larger separations. We see consistent results between the three different multipole models used. These results are consistent with the expectations from the static quark potential, which predicts a constant restoring force at large distances. However, this local colour-Lorentz force is nearly three times as large as the phenomenological value for the QCD string tension, which defines the average force scale in QCD.

In Figure 4b, we show the force magnitude acting on an unpolarised up quark in a proton polarised in the \hat{x} -direction. Due to the non-trivial structure of the force field, we examine the force magnitude along the \hat{x} axis. We note the diverging behaviour of the force models close to the origin, which indicates that further results for the Φ_3 form factor at larger momentum are required to better constrain the model dependence. The force magnitude is essentially model independent at ~ 0.25 fm, where the force magnitude has decreased to ~ 3 GeV/fm.

5. Summary and Conclusion

In this work, we have computed three new form factors of off-forward twist-three matrix elements using lattice QCD and determined the resulting distribution of colour-Lorentz forces in 2D impact parameter space. Strong signals were found for the up quark across the form factors, however the down quark was found to be suppressed in the polarised form factors. Expanding the momentum range on which the form factors are calculated will allow for a more rigorous model dependence study and less uncertainty in the force magnitude close to the origin. Computing the



(a) Colour-Lorentz force magnitude in the radial direction (b) Colour-Lorentz force magnitude along the \hat{x} axis for an unpolarised up quark in an unpolarised proton. unpolarised up quark in a polarised proton.

Figure 4: Density-removed force profiles.

2D Fourier transform of these form factors revealed distributions of large, local forces acting on the struck quark. To connect with phenomenology, these forces were interpreted in the context of the Sivers asymmetry, which provided a complementary perspective on the origin of the asymmetry. This study lays the ground work for further studies of the transverse distribution of these forces and the development of simple and intuitive visual representations of the origin of these asymmetries.

Acknowledgments

The authors would like to thank Matthias Burkardt for many useful discussions. The numerical configuration generation (using the BQCD lattice QCD program [30]) and data analysis using the CHROMA software package [31]. Calculations were performed using the Cambridge Service for Data Driven Discovery (CSD3), the Gauss Centre for Supercomputing (GCS) supercomputers JUQUEEN and JUWELS (John von Neumann Institute for Computing, NIC, Jülich, Germany), resources provided by the North-German Supercomputer Alliance (HLRN), the National Computer Infrastructure (NCI National Facility in Canberra, Australia supported by the Australian Commonwealth Government), the Pawsey Supercomputing Centre, which is supported by the Australian Government and the Government of Western Australia and the Phoenix HPC service (University of Adelaide). JAC is supported by an Australian Government Research Training Program (RTP) Scholarship. RH is supported by STFC through the grant ST/X000494/1. KUC, RDY and JMZ are supported by the Australian Research Council grant DP220103098 and DP240102839. For the purpose of open access, the authors have applied a Creative Commons Attribution (CC BY) licence to any author accepted manuscript version arising from this submission.

References

- [1] M. Burkardt, *Transverse force on quarks in deep-inelastic scattering*, *Phys. Rev. D* 88 (2013) 114502 [1510.03112].
- [2] J.A. Crawford, K.U. Can, R. Horsley, P.E.L. Rakow, G. Schierholz, H. Stüben et al., *Transverse force distributions in the proton from lattice QCD*, 2408.03621.
- [3] HERMES collaboration, *HERMES measurements of Collins and Sivers asymmetries from a transversely polarised hydrogen target*, in 15th International Workshop on Deep-Inelastic Scattering and Related Subjects, pp. 579–582, 6, 2007, DOI [0706.2242].
- [4] M. Anselmino, M. Boglione, U. D'Alesio, A. Kotzinian, S. Melis, F. Murgia et al., *Sivers Effect for Pion and Kaon Production in Semi-Inclusive Deep Inelastic Scattering, Eur. Phys. J. A* 39 (2009) 89 [0805.2677].
- [5] COMPASS collaboration, COMPASS Results on Transverse Single-Spin Asymmetries, Czech. J. Phys. 56 (2006) F33 [hep-ex/0702002].
- [6] D. Sivers, Hard-scattering scaling laws for single-spin production asymmetries, Phys. Rev. D 43 (1991) 261.
- [7] J.C. Collins, Fragmentation of transversely polarized quarks probed in transverse momentum distributions, Nucl. Phys. B **396** (1993) 161 [hep-ph/9208213].
- [8] J.C. Collins, Leading twist single transverse-spin asymmetries: Drell-Yan and deep inelastic scattering, Phys. Lett. B 536 (2002) 43 [hep-ph/0204004].
- [9] M. Burkardt, Chromodynamic lensing and transverse single spin asymmetries, Nucl. Phys. A 735 (2004) 185 [hep-ph/0302144].
- [10] R.L. Jaffe, g₂-The nucleon's other spin-dependent structure function, Comments Nucl. Part. Phys. 19 (1990) 239.
- [11] R.L. Jaffe and X.-D. Ji, *Studies of the transverse spin dependent structure function* $g_2(x, Q^2)$, *Phys. Rev. D* **43** (1991) 724.
- J. Blumlein and N. Kochelev, On the twist -2 and twist three contributions to the spin dependent electroweak structure functions, Nucl. Phys. B 498 (1997) 285
 [hep-ph/9612318].
- [13] M. Göckeler, R. Horsley, W. Kurzinger, H. Oelrich, D. Pleiter, P.E.L. Rakow et al., A lattice calculation of the nucleon's spin dependent structure function g₂ revisited, Phys. Rev. D 63 (2001) 074506 [hep-lat/0011091].
- [14] M. Göckeler, R. Horsley, D. Pleiter, P.E.L. Rakow, A. Schafer, G. Schierholz et al., Investigation of the second moment of the nucleon's g₁ and g₂ structure functions in two-flavor lattice QCD, Phys. Rev. D 72 (2005) 054507 [hep-lat/0506017].

- [15] S. Bürger, T. Wurm, M. Löffler, M. Göckeler, G. Bali, S. Collins et al., *Lattice results for the longitudinal spin structure and color forces on quarks in a nucleon*, *Phys. Rev. D* 105 (2022) 054504 [2111.08306].
- [16] S. Wandzura and F. Wilczek, Sum rules for spin dependent electroproduction: test of relativistic constituent quarks, Phys. Lett. B 72 (1977) 195.
- [17] J.L. Cortes, B. Pire and J.P. Ralston, *Measuring the transverse polarization of quarks in the proton*, *Z. Phys. C* **55** (1992) 409.
- [18] F.P. Aslan, M. Burkardt and M. Schlegel, *Transverse force tomography*, *Phys. Rev. D* 100 (2019) 096021 [1904.03494].
- [19] M. Burkardt, Impact parameter dependent parton distributions and off forward parton distributions for $\zeta \rightarrow 0$, Phys. Rev. D 62 (2000) 071503 [hep-ph/0005108].
- [20] W. Bietenholz, V. Bornyakov, M. Göckeler, R. Horsley, W.G. Lockhart, Y. Nakamura et al., Flavour blindness and patterns of flavour symmetry breaking in lattice simulations of up, down and strange quarks, Phys. Rev. D 84 (2011) 054509 [1102.5300].
- [21] N. Cundy, M. Göckeler, R. Horsley, T. Kaltenbrunner, A.D. Kennedy, Y. Nakamura et al., Non-perturbative improvement of stout-smeared three flavour clover fermions, Phys. Rev. D 79 (2009) 094507 [0901.3302].
- [22] M. Baake, B. Gemunden and R. Odingen, Structure and representations of the symmetry group of the four-dimensional cube, J. Math. Phys. 23 (1982) 944.
- [23] E.V. Shuryak and A.I. Vainshtein, *Theory of power corrections to deep inelastic scattering in quantum chromodynamics: (ii).* q^{-4} effects; polarized target, *Nucl. Phys. B* **201** (1982) 141.
- [24] G. Martinelli, C. Pittori, C.T. Sachrajda, M. Testa and A. Vladikas, A general method for nonperturbative renormalization of lattice operators, Nucl. Phys. B 445 (1995) 81 [hep-lat/9411010].
- [25] M. Göckeler, R. Horsley, H. Oelrich, H. Perlt, D. Petters, P.E.L. Rakow et al., Nonperturbative renormalization of composite operators in lattice QCD, Nucl. Phys. B 544 (1999) 699 [hep-lat/9807044].
- [26] I.C. Cloët and G.A. Miller, Nucleon form factors and spin content in a quark-diquark model with a pion cloud, Phys. Rev. C 86 (2012) 015208.
- [27] J. Wang, D. Fu and Y. Dong, A systematical study of the nucleon form factors with the pion cloud effect, 2410.14953.
- [28] M. Göckeler, P. Hägler, R. Horsley, Y. Nakamura, D. Pleiter, P.E.L. Rakow et al., *Transverse spin structure of the nucleon from lattice QCD simulations*, *Phys. Rev. Lett.* **98** (2007) 222001 [hep-lat/0612032].

- [29] M. Diehl and P. Hägler, *Spin densities in the transverse plane and generalized transversity distributions, Eur. Phys. J. C* 44 (2005) 87 [hep-ph/0504175].
- [30] T.R. Haar, Y. Nakamura and H. Stüben, *An update on the BQCD Hybrid Monte Carlo program, EPJ Web Conf.* **175** (2018) 14011 [1711.03836].
- [31] R.G. Edwards and B. Joó, The chroma software system for lattice QCD, Nucl. Phys. B 140 (2005) 832 [hep-lat/0409003].