## Dynamics with Simultaneous Dissipations to Fermionic and Bosonic Reservoirs

Elvis F. Arguelles<sup>1</sup> and Osamu Sugino<sup>1</sup>

<sup>1</sup>Institute for Solid State Physics, The University of Tokyo (Dated: January 31, 2025)

Abstract

We introduce a non-phenomenological framework based on the influence functional method to incorporate simultaneous interactions of particles with fermionic and bosonic thermal reservoirs. In the slow-motion limit, the electronic friction kernel becomes Markovian, enabling an analytical expression for the friction coefficient. The framework is applied to a prototypical electrochemical system, where the metal electrode and solvent act as fermionic and bosonic reservoirs, respectively. We investigate quantum vibrational relaxation of hydrogen on metal surfaces, showing that dissipation to electron-hole pairs reduces the relaxation time. Additionally, in solvated proton discharge, electronic friction prolongs charge transfer by delaying proton transitions between potential wells. This study provides new insights into the interplay of solvent and electronic dissipation effects, with direct relevance to electrochemical processes and other systems involving multiple thermal reservoirs.

#### INTRODUCTION

Open systems evolve over time interacting with fermionic or bosonic reservoirs representing electrons in electrodes, lattice vibrations or electromagnetic fields. In electrochemical systems, the dynamics occurs under a moderate non-equilibrium condition influenced by a delicate balance of the multiple reservoirs. Particularly important property to characterize the systems is the rate of exchanging the energy and charge with reservoirs, which can be investigated in principle using a microscopic theory-like based on the Langevin equation[1– 4] by incorporating the fluctuations and dissipation due to environments. The multiple reservoir effect, however, has not received much attention.

Over the years, the Langevin equation has been formally derived[5, 6] and re-derived[3, 4, 7–10] in various contexts, accounting for the dissipation of the impinging particle's kinetic energy not only into substrate phonon excitations via phononic friction[9], but also into the generation of coherent electron-hole (e-h) pairs via electronic friction[11–17]. The equation has subsequently been generalized for the former[9, 10] and the latter[13, 18], but their simultaneous operation has mostly been neglected, often justified by arguments based on the disparity of particle masses. This is, however, not always the case because the strength of the former is considerably dependent on the environments; it is reduced, for example, when the reaction center moves away from the electrode and correspondingly electrons must transfer farther away therefrom, as typically occurs with increasing pH[19, 20]. The crossover of the dominant dissipation channels thus occurs in nature.

To address this issue, we reformulate the particle dynamics using the influence functional path integral[21] framework, which yields without phenomenological assumptions a quasiclassical Langevin equation that incorporates non-Markovian effects of both reservoirs. The dissipation kernel and fluctuations become Markovian in the limit of slow particle motion, allowing analytical evaluation of the electronic friction coefficient. We demonstrate this through numerical studies of (1) quantum vibrational relaxation of hydrogen on metal surfaces and (2) solvated proton discharge dynamics on metal electrodes. Considering the generality of this scheme, it should extend the frontier of the research on quasi-equilibrium systems.

#### THEORY

The total Hamiltonian of a system comprising a particle coupled to two thermal reservoirs is expressed as  $H = H_p + H_R + H_{pR}$ , where  $H_p$  is the particle Hamiltonian,  $H_R = H_1 + H_2 + H_{12}$  represents the composite reservoirs ( $\mathcal{R} = \mathcal{R}_1 \cup \mathcal{R}_2$ ) with  $H_{12}$  accounting for inter-reservoir interactions, and  $H_{pR}$  describes particle-reservoir coupling. The formalism is initially developed using a bosonic representation, with the case of a fermionic reservoir recovered subsequently. We represent  $\mathcal{R}$  as interacting sets of harmonic oscillators  $\mathcal{R}_1 =$  $\{\Omega_{1j} \mid j \in J\}$  and  $\mathcal{R}_2 = \{\Omega_{2q} \mid q \in Q\}$  where  $\Omega_{\alpha=1,2}$  is the frequency, and J and Q are sets of modes of  $\mathcal{R}_1$  and  $\mathcal{R}_2$ , respectively. We describe the  $\mathcal{R}_1$  and  $\mathcal{R}_2$  interaction by the moderesolved coupling  $\beta_{jq}$ . Eliminating  $H_{12}$  (Sec. S1 of Supplementary Material[22]) results in

$$H_{\mathcal{R}} = \sum_{j} \Omega_{1j} B_j^{\dagger} B_j + \sum_{q} \Omega_{2q} b_q^{\dagger} b_q.$$
(1)

Here,  $B_j(B_j^{\dagger})$  and  $b_q(b_q^{\dagger})$  are the boson annihilation (creation) operators of  $\mathcal{R}_1$  and  $\mathcal{R}_2$ , respectively. The eigenvalue equation,  $H_{\mathcal{R}}|\varphi\rangle = \varepsilon_{\varphi}|\varphi\rangle$  forms the basis of our functional integral scheme. We factorize  $|\varphi\rangle$  as  $|\varphi\rangle = |n\rangle|m\rangle$ , where  $|n\rangle$  and  $|m\rangle$  are the eigenstates of  $\mathcal{R}_1$  and  $\mathcal{R}_2$ , respectively. Denoting the particle coupling with  $\mathcal{R}_1$  and  $\mathcal{R}_2$  as  $c_j(x)$  and  $f_q(x)$ , respectively, with x being the particle coordinate, the total Hamiltonian then reads

$$H = H_{\mathcal{R}} + \frac{p^2}{2m} + V(x) + \sum_{j} \left[ c_j(x) B_j + c_j^*(x) B_j^{\dagger} \right] + \sum_{q} \left[ f_q(x) b_q + f_q^*(x) b_q^{\dagger} \right], \quad (2)$$

where the second and third terms describe the particle dynamics. At the initial time  $t = t_i$ we assume the reservoirs are in thermal equilibrium and the subsystems are noninteracting. This state is described by

$$\rho(t_i) = \rho_p(t_i) \otimes \frac{1}{Z} e^{-\beta H_{\mathcal{R}}}$$

where  $\rho_p(t_i)$  denotes the particle's initial density matrix, and  $Z = \sum_{\varphi} e^{-\beta \varepsilon_{\varphi}}$  is the partition function. Rapid subsystem mixing at  $t > t_i$  justifies neglecting initial correlations[13]. The total density operator

$$\rho(t_f, t_i) = U(t_f, t_i)\rho(t_i)U^{\dagger}(t_f, t_i)$$

governs the system's evolution from  $t_i$  to  $t_f$ , where  $U(t_f, t_i) = \exp[-iH(t_f - t_i)]$  and  $U^{\dagger}(t_f, t_i)$  its corresponding adjoint. We express  $\rho(t_f)$  as a reduced density matrix defined as

$$\rho_{red}(t_f, t_i) = \int dx_i \int dy_i \rho_p(x_i, y_i, t_i) \Big\langle U(x; t_f, t_i) U^{\dagger}(y; t_f, t_i) \Big\rangle, \tag{3}$$

where  $\langle \ldots \rangle = \frac{1}{Z} \operatorname{Tr}[e^{-\beta H_{\mathcal{R}}} \ldots]$  is thermal average over the complete sets of bosonic states in Eq. (1),  $\rho_p(x_i, y_i, t_i) \equiv \langle x_i | \rho_p(t_i) | y_i \rangle$ ,  $U(x; t_f, t_i) \equiv \langle x_f | U(t_f, t_i) | x_i \rangle$  and  $U^{\dagger}(y; t_f, t_i) \equiv \langle y_f | U^{\dagger}(t_f, t_i) | y_i \rangle$ . x(t) and y(t) are the forward and backward moving paths in a contour that defines the time evolution of  $U(x; t_f, t_i) U^{\dagger}(y; t_f, t_i)$ . Expressing these operators in Feynman path integral representation[23] gives  $\rho_{red}(t_f, t_i) = \int dx_i \int dy_i \mathcal{J}(x_f, y_f, t_f, x_i, y_i, t_i) \rho_p(x_i, y_i, t_i, y_i, t_i)$ where the transition amplitude  $\mathcal{J}(x_f, y_f, t_f, x_i, y_i, t_i) \equiv \mathcal{J}$  is given by

$$\mathcal{J} = \int \mathcal{D}x \int \mathcal{D}y \exp\left\{-i[S(x) - S(y)]\right\} \mathscr{F}_1[x, y] \mathscr{F}_2[x, y], \tag{4}$$

with the particle action  $S(x) = \int dt \left[\frac{1}{2}m\dot{x}^2 - V(x)\right]$ . The influence functionals  $\mathscr{F}_{\alpha}[x,y]$ ( $\alpha = 1, 2$ ) are expressed (interaction picture) as

$$\mathscr{F}_{\alpha}[x,y] = \left\langle \tilde{\mathcal{T}} \exp\left[i \int dt H_{I,\alpha}(x(t))\right] \mathcal{T} \exp\left[-i \int ds H_{I,\alpha}(y(s))\right] \right\rangle, \tag{5}$$

where,  $\mathcal{T}(\tilde{\mathcal{T}})$  denotes the time (anti-time) ordering operator and

$$H_{I,1}(x(t)) = \sum_{j} \left[ c_j(x(t))e^{-i\Omega_{1j}t}B_j + c_j^*(x(t))e^{i\Omega_{1j}t}B_j^{\dagger} \right]$$
$$H_{I,2}(x(t)) = \sum_{q} \left[ f_q(x(t))e^{-i\Omega_{2q}t}b_q + f_q^*(x(t))e^{i\Omega_{2q}t}b_q^{\dagger} \right].$$

The bosonic trace is worked out in Sec. S2 of [22]. We notice that the product of the influence functionals in Eq. (4) suggests that the reservoirs are essentially noninteracting[23]. We work with the influence phase  $\Phi = -i \ln[\mathscr{F}]$  (Eq. (S30)) instead of  $\mathscr{F}$  and introduce a transformation in terms of the average  $R = \frac{1}{2}(x + y)$  and relative r = x - y coordinates. This is formally parallel to the generating functional method[6] where R(t) and r(t) are the *classical* and *quantum* fields obtained from Keldysh rotations of x(t) and y(t) residing on the forward and backward branches of the Keldysh contour[24]. Applying this transformation which has a Jacobian of unity modifies the position variables in Eq. (4) as  $x \to R + r/2$  and  $y \to R - r/2$ , with their time-dependence implied. The potentials contained in S[R, r] are not always conveniently defined in this transformation[6, 9] requiring a functional Taylor expansion in r(t) terminated at some order. The expansion gives

$$S(R,r) = -\int dt \left[ m\ddot{R}(t)r(t) + V'(R(t))r(t) \right].$$
(6)

where we neglected the terms  $\geq \mathcal{O}(r^3)$  that contain the quantum effects of the wavepacket spreading[9]. For harmonic V(R), the higher derivatives are identically zero and S(R, r) is

undoubtedly quantum. For general V(R), ignoring these terms constitutes the quasiclassical approximation[6]. We now split the influence phase as  $\Phi_{\alpha} = \Pi_{\alpha} + i\Sigma_{\alpha}$ , where  $\Pi \equiv \text{Re}[\Phi]$ and  $\Sigma \equiv \text{Im}[\Phi]$  whose functional expansions are given in Sec. S3 of [22]. Consequently, the transition amplitude may then be expressed as

$$\mathcal{J} = \int \mathcal{D}R \int \mathcal{D}r \exp\left\{-i\left[S(R,r) - \sum_{\alpha} \Pi_{\alpha}^{(1)}(R,r)\right]\right\} \exp\left[\sum_{\alpha} \Sigma_{\alpha}^{(2)}(R,r)\right], \quad (7)$$

where the superscript (n) denotes the order of expansion. In Eq. (S36) one can deduce that  $\Sigma^{(2)} \propto \frac{\delta^2 \Sigma[R,r]}{\delta r(t) \delta r(s)}$  provides the stochastic fluctuations to the dynamics via the random force autocorrelation function K(t-s) defined as

$$K_1(t-s) = \frac{1}{2} \sum_j c'_j(R(t)) c'^*_j(R(s)) \coth\left(\frac{\Omega_{1j}}{2k_B T}\right) \cos\Omega_{1j}(t-s).$$
(8)

Similarly, one can show [Eq. (S35)] that  $\Pi_1^{(1)} \propto \frac{\delta \Pi[R,r]}{\delta r(t)}$  contains the dissipation through the nonlocal friction coefficient kernel

$$\Gamma_1(t-s) = \frac{1}{2} \sum_j \frac{c'_j(R(t))c'^*_j(R(s))}{\Omega_{1j}} \left[ \operatorname{sgn}(t-s) + 1 \right] \cos \Omega_{1j}(t-s).$$
(9)

and a potential shift  $\Delta\Omega_1 \equiv \sum_j \frac{|c_j(R)|^2}{2\Omega_{1j}}$  that renormalizes V(R). Except for the presence of a sign function, the form of  $\Gamma(t-s)$  above closely resembles the friction kernels previously obtained by Head-Gordon and Tully[14]. Expressions for  $K_2(t-s)$  and  $\Gamma_2(t-s)$  are retrieved by replacing in Eq. (9) and Eq. (8) their corresponding variables. The transition amplitude now takes the form

$$\mathcal{J} = \int \mathcal{D}R \int \mathcal{D}r \exp\left\{ i \int dt \left[ m\ddot{R}(t) + \tilde{V}'(R(t)) + \int ds \sum_{\alpha} \Gamma_{\alpha}(t-s)\dot{R}(s) \right] r(t) - \frac{1}{2} \int dt \int ds r(t) \sum_{\alpha} K_{\alpha}(t-s)r(s) \right\},$$
(10)

where  $\tilde{V}(R) = V(R) - \sum_{\alpha} \Delta \Omega_{\alpha}$ . The summations over  $\alpha$  in Eq. (10) implies the existence of an effective random force  $\xi(t)$  that accounts for the stochastic fluctuations coming from both reservoirs.  $\xi(t)$  has the properties  $\langle \xi(t) \rangle = 0$  and  $\langle \xi(t)\xi(s) \rangle = \sum_{\alpha} K_{\alpha}(t-s)$ . After stochastic averaging of Eq. (10) over  $\xi(t)$ , the r(t) path integral can be done explicitly (Sec.S4 of [22]). This yields a Dirac delta functional (Eq. (S39)) where we deduce the generalized quasiclassical Langevin equation

$$m\ddot{R}(t) + \tilde{V}'(R(t)) + \int ds \sum_{\alpha} \Gamma_{\alpha}(t-s)\dot{R}(s) = \xi(t)$$
(11)

describing the motion of the particle interacting simultaneously with two thermal reservoirs.

#### INTERACTIONS WITH FERMIONIC AND BOSONIC ENVIRONMENTS

Let us now turn to the case where one of the reservoirs is fermionic. Specifically, we consider a system consisting of a particle interacting with a metal surface immersed in a solvent. The solvent modes and the electronic manifold of the metal represent the bosonic  $(\mathcal{R}_1)$ and fermionic  $(\mathcal{R}_2)$  reservoirs, respectively. The frequency and eigenstates are renormalized by the inter-reservoir interaction, but for simplicity, we assume that the simulation parameters have been already renormalized. We also assume that the particles couple linearly with the bosonic bath, thereby yielding the featureless bosonic friction coefficient  $\gamma$  in the Caldeira-Leggett framework [7, 25] (Eq. (S66) of [22]). The dynamics of solvated particles on a metal is typically described by the time-dependent Newns-Anderson-Schmickler (TD-NAS) model[26, 27]. In this model, the electronic coupling is treated in the wide-band limit in terms of  $\Delta(t) = \pi \sum_{k} |V_{ak}(t)|^2 \delta(\varepsilon - \varepsilon_k)$ , with  $V_{ak}(t)$  being the time-dependent hopping integrals and  $\varepsilon_k$  is the band energy. The particle level is renormalized as  $\tilde{\varepsilon}_a(t) = \varepsilon_a(t) + (2Z-1)\lambda$ by the solvent reorganization energy  $\lambda$  (Z is the particle charge). We note that the TD-NAS model reduces to the usual time-dependent Anderson-Holstein (AH) Hamiltonian [28, 29] for Z = 0 when  $\lambda$  is re-interpreted as an average electron-phonon coupling. Using the TD-NAS model, we obtained an effective Hamiltonian [27, 30, 31] for the metal electron system perturbed by the slowly approaching particle. We then mapped [31–33] it to  $\mathcal{R}_2$  to obtain  $f_q$  in Eq. (2). This effective Hamiltonian is given by Eq. (S59) in [22], where (after bosonization) we identified  $f_q(R) = \left[\frac{2\omega_q}{\pi^2 \rho(\varepsilon_F)}\right]^{1/2} \int dt \dot{\delta}(\varepsilon_F, R) \exp(i\omega_q t)$ . Inserting  $f_q(R(t))$  into the  $\mathcal{R}_2$  version of Eq. (9), yields the electronic frictional force  $\int ds \Gamma_2(t-s)\dot{R}(s) = \eta(R)\dot{R}(t)$  where (Eq. (S69) of [22])

$$\eta(R) = \pi \left\{ \frac{d\Delta(R)}{dR} \frac{[\varepsilon_F - \tilde{\varepsilon}_a(R)]}{\Delta(R)} + \frac{d\tilde{\varepsilon}_a(R)}{dR} \right\}^2 \rho_a^2(\varepsilon_F, R),$$
(12)

is the electronic friction coefficient. Here,  $\rho_a(\varepsilon_F, R) = \frac{1}{\pi} \frac{\Delta(R)}{[\varepsilon_F - \tilde{\varepsilon}_a(R)]^2 + \Delta^2(R)}$  is the particle local density of states. Eq. (12) agrees with different forms of  $\eta(R)$  that have been derived over the years with varying levels of generalizations[12, 14–16, 30, 34–37]. Eq. (11) then reduces to

$$m\ddot{R}(t) + \tilde{V}'(R(t)) + \gamma_{eff}(R)\dot{R}(t) = \xi(t),$$
(13)

where  $\gamma_{eff}(R) = \gamma + \eta(R)$  and  $\xi(t) = \xi_{\gamma}(t) + \xi_{\eta}(t)$  is the effective random force with a corresponding autocorrelation function  $K(t-s) = K_{\gamma}(t-s) + K_{\eta}(t-s)$ , where

$$K_{\gamma}(t-s) = \gamma \int_{0}^{\infty} d\Omega \Omega \operatorname{coth}\left(\frac{\Omega}{2k_{B}T}\right) \cos \Omega(t-s)$$

$$K_{\eta}(t-s) = \eta(R) \int_{0}^{\infty} d\omega \omega \operatorname{coth}\left(\frac{\omega}{2k_{B}T}\right) \cos \omega(t-s).$$
(14)

#### Vibrational Relaxation of H on metal surfaces

We first demonstrate the vibrational relaxation of a hydrogen (H) atom adsorbed on a metal surface using a harmonic potential of the form  $V(R) = \frac{1}{2}m\Omega_0^2(R-R_0)^2$ , as depicted in Figure 1a. We assume that H is located initially at a position away from its equilibrium position  $R_0 = 2.0 a_0$  ( $a_0$  is the Bohr radius) by  $R_d = 1.0 a_0$ . H moves towards the equilibrium position in an oscillatory manner, while dissipating energy, via  $\gamma$  and  $\eta(R)$ , into the excitation of the thermal bath phonons and the creation of coherent e-h pairs in the metal, respectively. Because of smallness of the amplitude of H oscillation,  $\eta(R)$  has been set to be a constant  $\eta =$  $\tau^{-1}$ .  $\tau = 76 \text{ eV}^{-1}$  ( $\approx 50 \text{ fs}$ ) is set within the typical relaxation time of e-h excitations[38, 39]. The quantum effects are considered by the quantum fluctuations of  $\xi(t)$ . For a practical reason, we adopt a Gaussian white noise approximation to the dissipation kernel K(t-s) as introduced recently by Furutani and Salasnich [40, 41], the use of which was validated in the low friction limit for a harmonic potential system. This amounts to rewriting K(t-s) = $2\gamma_{eff}k_B T_{eff}\delta(t-s)$ , where  $T_{eff} = \frac{\Omega_0}{2k_B} \coth\left(\frac{\Omega_0}{2k_B T}\right)$ . We solved Eq. (13) (m = 1) using the symplectic BAOAB method[42] and obtained the averaged quantities  $\langle Q \rangle$  by  $\langle Q \rangle =$  $\frac{1}{N}\sum_{i}^{N}Q_{i}$ , where N = 50000 is the number of simulations. In the simulations, we set  $\gamma = 0.1$  eV,  $\Omega_0 = 1.5$  eV and T = 100 K. Figure 1b shows that the main effect of the electronic friction is to induce slightly faster vibrational relaxation by enhancing the damping of the quantum dynamics. Figure 1c and Figure 1d which are obtained using the quantum kernel  $K(t-s) = 2\gamma_{eff}k_BT_{eff}\delta(t-s)$  and the classical one  $K(t-s) = 2\gamma_{eff}k_BT_{eff}\delta(t-s)$  $2\gamma_{eff}k_BT\delta(t-s)$ , respectively, show the probability distributions on top of the plot of the average. The peaks of density are not normalized and are plotted with N = 5000 between 0 and 1.0 for illustrative purposes. The figures show significant discrepancies existing between the classical and quantum simulations: although the average positions look similar, the probability distribution is much narrower and sharper for the classical case than for the

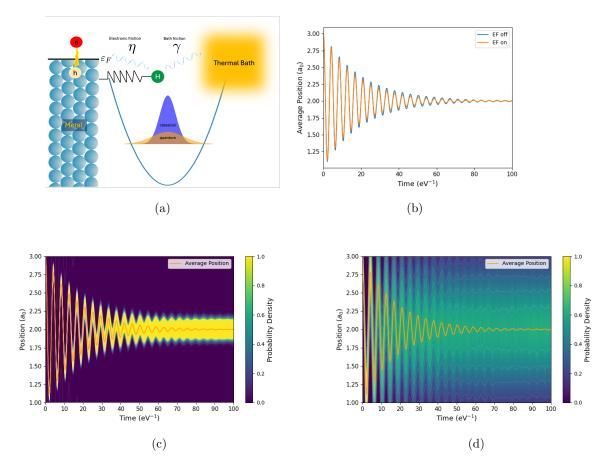


FIG. 1: (a) A hydrogen adsorbed on a metal surface displaced away from its equilibrium position  $R_0 = 2.0 \ a_0$  by  $R_d = 1.0 \ a_0$ . The kinetic energy is dissipated into the electronic and phonon degrees of freedom via frictions coefficients  $\eta$  and  $\gamma$ , respectively. (b) Ensemble averaged position of H evolving over time with and without the electronic friction (EF) effects. (c) Probability distribution of the positions of H calculated with the classical kernel  $K(t-s) = 2\gamma_{eff}k_BT\delta(t-s)$ . (d) The same as in (c) but using the quantum kernel  $K(t-s) = 2\gamma_{eff}k_BT_{eff}\delta(t-s)$ .

quantum case. For the quantum case, the probability distribution may be interpreted as  $|\Psi(R)|^2$  where  $\Psi(R)$  is the wavefunction of the H nuclear position. In terms of this, one can recognize that the quantum fluctuations, as introduced by using  $T_{eff}$  instead of T, affected the spread of wavefunction  $|\Psi(R)|^2$  as a purely quantum effect.

#### Proton Discharge on metal electrodes

Let us now consider the dynamics of electrochemical proton discharge which occurs on metal electrodes in the presence of solvents. We study the simplest case corresponding to the Volmer step[43] represented as  $H_3O^+ + e^- \rightarrow H^* + H_2O$ , which involves dissociation of  $H^+$ from  $H_3O^+$  and subsequent deposition on electrode surface as  $H^*$  after accepting an electron. As schematically presented in Figure 2a we use a potential energy surface  $V_{H^+}(R)$  with double minima  $(R_{m1} = 8.0 \ a_0 \text{ and } R_{m2} = 2.0 \ a_0)$  and a barrier  $(R_B = 6.02 \ a_0)$  to simulate a movement of H<sup>+</sup> across  $R_B$ . The electronic crossing point  $R_c$  at which  $V_{H^+}(R_c) = V(R_c)$ or equivalently,  $\tilde{\varepsilon}_a(R_c) = \varepsilon_F = 0$  is given by  $R_c = 4.67 a_0$  (see Figure 2a caption for details). The movement of H experiences a collective drag  $\gamma_{eff}(R) = \gamma + \eta(R)$  due to excitation of the solvent bath phonons ( $\gamma$ ) and creation of the e-h pairs in the metali ( $\eta(R)$ ). To describe the R-dependence of  $\eta(R)$ , we represent  $\Delta(R)$  and  $\varepsilon_a(R)$  as Gaussian functions [22, 44, 45] whose parameters were chosen so that their maxima are located at  $R_{m1}$ . We set  $\lambda =$  $\frac{1}{2}G_{solv}^e \approx 0.7$  eV, where  $G_{solv}^e$  is the electron solvation energy in water[46]. We note that in Eq. (12),  $\eta(R_c)$  diverges in proportion to  $[\tilde{\varepsilon}'_a(R)/\Delta(R_c)]^2$  for  $\Delta(R_c) \to 0$ , but for our chosen parameters,  $\eta(R)$  sharply peaked at  $R_c$  (see Figure 2a). We carried out N = 500000Langevin simulations at T = 300 K for the duration of  $t = 2500 \text{ eV}^{-1}$  ( $\approx 1600 \text{ fs}$ ), using the stochastic variable  $\xi(t)$  that satisfies  $\langle \xi(t)\xi(s)\rangle = 2\gamma_{eff}(R)k_BT\delta(t-s)$ , where we set  $\gamma = 2.5 \text{ eV} (\approx 3.8 \text{ fs}^{-1})$ . H<sup>+</sup> was placed initially at  $R_{m1}$  with a zero initial velocity. The resulting  $\langle R(t) \rangle$  depicted in Figure 2b shows that EF slightly delays the crossing towards  $R_{m2}$  due to  $\eta(R)$  being significant only within a narrow range of R. The distribution of the H position initially peaked at  $R_{m1}$  gradually approaches  $R_{m2}$  without destroying the peak structure for long t. This suggests that recrossing back to  $R_{m1}$  side of the PES is highly unlikely, and can be discerned from the extremely asymptric nature of  $V_{H^+}(R)$ . Using  $\langle R(t) \rangle$  and  $\langle v(t) \rangle$ , we evaluated the time evolution of the nonadiabatic electron occupation  $\langle n_a(t) \rangle$  as shown in Figure 2c for cases with and without EF. In slow particle motion limit,  $\langle n_a(t) \rangle$  can be decomposed[27] as  $\langle n_a(t) \rangle = \langle n_a^{ad}(t) \rangle + \langle \delta n_a(t) \rangle$ , where,  $\langle n_a^{ad}(t) \rangle$ and  $\langle \delta n_a(t) \rangle \propto \langle v(t) \rangle$  are the adiabatic and nonadiabatic components, respectively. In both cases,  $\langle n_a(t) \rangle$  initially increases exponentially with time and then shows highly oscillatory overpopulation  $(\langle n_a(t) \rangle > 1)$  as manifested by the Langevin velocities. The amplitude of the oscillation is described by the shaded region, of which the width has been plotted in

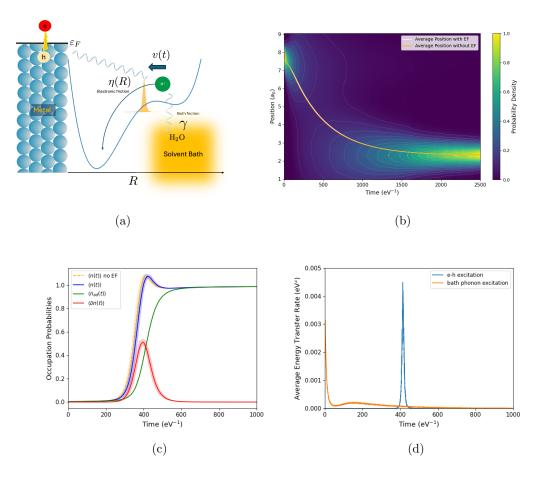


FIG. 2: (a) Schematic representation of the dynamics of H<sup>+</sup> discharge on metal electrodes. H<sup>+</sup> deposition on metal is described by an excited state PES  $V_{H^+}(R) = V(R) + \tilde{\varepsilon}_a(R)$  where  $V(R) = A \left\{ [s(R - \sigma)]^4 - [s(R - \sigma)]^2 + a(R - \sigma) \right\}$  is a standard double well function. The parameters A = 1.5 eV,  $s = 0.25 a_0^{-1}$ ,  $\sigma = 5.0 a_0$  and  $a = -0.05 a_0^{-1}$  are chosen such that the assymetric  $V_{H^+}(R)$  well depths are at  $R_{m1} = 8.0 a_0$  and  $R_{m2} = 2.0 a_0$ . (b) The time evolution of the average position and probability density. (c) Electron occupation probabilities of H<sup>+</sup> as functions of time. The adiabatic and nonadiabatic components of occupation are also shown along with the effects of electronic friction. (d) The average rate of energy dissipation to the electron-hole pairs and bath phonons excitations as functions of time.

proportion to the variance of the density distribution. The oscillatory overpopulation quickly decays to the equilibrium after crossing the Fermi level mainly due to the nonadiabatic effect, or by  $\langle \delta n_a(t) \rangle$ . Thereafter, the charge transfer occurs over a short time, as represented by

the partial occupation occurring as early as  $t \approx 300 eV^{-1}$  (197 fs). It is worth pointing out that  $\langle n_a(t) \rangle$  deviates from  $\langle n_a^{ad}(t) \rangle$  even at slow speeds, whereas the effect of the electronic friction (EF), is seen to slightly delay the change in the occupation of the energy level. The delay effect can be also seen in Figure 2b wherein the time evolution of  $\langle R(t) \rangle$  is suppressed by an additional drag due to EF. Finally, we show in Figure 2d the average energy dissipation rate  $\dot{E}_{\gamma}(t) = \gamma \langle v(t) \rangle^2$  and  $\dot{E}_{\eta}(t) = \eta(R) \langle v(t) \rangle^2$  to the bath phonon and e-h pair excitations, respectively, as functions of t. The dissipation to the bath phonon excitations is seen to take effect immediately after the particle starts moving and persists over a wide range of t.  $\dot{E}_{\gamma}(t) \to 0$  as  $\langle v(t) \rangle^2 \to 0$  at  $t \to \infty$ . In contrast,  $\dot{E}_{\eta}(t)$  is highly localized within the time interval when  $\tilde{\varepsilon}_a(t)$  crosses FL and  $\eta(R)$  is peaked. In other words, the energy dissipation towards e-h excitations only occurs within this short range of t. The total average dissipated energy  $\bar{E}_t = \bar{E}_{\gamma} + \bar{E}_{\eta} = 0.145$  eV where the individual contributions are  $\bar{E}_{\gamma} = 0.091$  eV and  $\bar{E}_{\eta} = 0.054$  eV.  $\bar{E}_t$  can be thought as the (average) energy gained by the particle from thermal fluctuations generated by K(t - s), allowing it to overcome the potential barrier of 0.144 eV at  $R_B$  and move to  $R_{m2}$ .

#### DISCUSSIONS AND CONCLUSIONS

Using the influence function method[21], we have derived a non-phenomenological equation of motion for a particle accounting for simultaneous interactions with bosonic and fermionic thermal reservoirs. As an example of the fermionic reservoir, we take electrons in a metal electrode, which dissipate the particle energy into the creation of electron-hole pairs thereby causing electronic friction (EF). An explicit expression for the local dissipation kernel (Markovian kernel) is given in the limit of slow particle motion providing thereby a way to compute the rate of energy transfer via a stochastic simulation. For demonstration purposes, we applied the framework to prototypical electrochemical systems where a hydrogen (H) atom moves in contact with a metal electrode and a solvent and investigated the interplay of the reservoirs using two setups: (1) quantum vibrational relaxation of a hydrogen (H) confined on a metal surface and (2) solvated electrochemical proton discharge. In the former case we have seen that the electronic friction enhances the vibrational friction, and in addition, quantum fluctuation effect manifests as a spread of the wave function of H within the Gaussian white noise approximation[41]. In the latter case, we have seen that, contrary to the phononic friction, the electronic friction is active at a short time interval of electronic level crossing and contributes to delaying of the electron and proton transfers. On the other hand, the average energy dissipation is comparable between the two reservoirs despite the electronic friction being local near the level crossing. This work marks the first explicit consideration of friction from b oth solvent modes and electronic excitations in the metal during electrochemical proton discharge. Although initially motivated by electrochemistry, the presented framework is be broadly applicable to systems where interactions with multiple thermal baths play a significant role.

#### ACKNOWLEGMENTS

This research is supported by the New Energy and Industrial Technology Development Organization (NEDO) project, MEXT as "Program for Promoting Researches on the Supercomputer Fugaku" (Fugaku battery & Fuel Cell Project) (Grant No. JPMXP1020200301, Project No.: hp220177, hp210173, hp200131), Digital Transformation Initiative for Green Energy Materials (DX-GEM) and JSPS Grants-in-Aid for Scientific Research (Young Scientists) No. 19K15397. Some calculations were done using the supercomputing facilities of the Institute for Solid State Physics, The University of Tokyo.

- [1] P. Langevin, C. R. Acad. Sci. Paris 146, 530 (1908).
- [2] D. S. Lemons and A. Gythiel, American Journal of Physics 65, 1079 (1997).
- [3] G. W. Ford and M. Kac, Journal of Statistical Physics 46 (1987).
- [4] G. W. Ford, J. T. Lewis, and R. F. O. Connell, Physical Review A 37, 4419 (1988).
- [5] G. W. Ford, M. Kac, and P. Mazur, Journal of Mathematical Physics 6, 504 (1965).
- [6] A. Schmid, Journal of Low Temperature Physics 5 (1982).
- [7] A. O. Caldeira and A. J. Leggett, ANNALS OF PHYSICS 149, 374 (1983).
- [8] H. Metiu and G. Schon, Physical Review Letters 53, 13 (1984).
- [9] D. M. Newns, Surface Science **154**, 658 (1985).
- [10] K. L. Sebastian, Proc. Indian Acad. Sci. (Chem. Sci.) 99, 53 (1987).
- [11] R. Brako and D. M. Newns, Solid State Communications 33, 713 (1980).

- [12] K. Schonhammer and O. Gunnarsson, Physical Review B 22, 1622 (1980).
- [13] M. Brandbyge, P. Hedegård, T. F. Heinz, J. A. Misewich, and D. M. Newns, Phys. Rev. B 52, 6042 (1995).
- [14] M. Head-Gordon and J. C. Tully, The Journal of Chemical Physics 103, 10137 (1995).
- [15] M. Plihal and D. C. Langreth, Physical Review B 58, 2191 (1998).
- [16] W. Dou, G. Miao, and J. E. Subotnik, Phys. Rev. Lett. 119, 046001 (2017).
- [17] R. Martinazzo and I. Burghardt, Physical Review Letters **128** (2022), 10.1103/Phys-RevLett.128.206002.
- [18] P. Hedegård and A. O. Caldeira, Physica Scripta 35, 609 (1987).
- [19] T. Kumeda, L. Laverdure, K. Honkala, M. M. Melander, and K. Sakaushi, Angewandte Chemie International Edition 62, e202312841 (2023).
- [20] P. Li, Y. Jiang, Y. Hu, Y. Men, Y. Liu, W. Cai, and S. Chen, Nature Catalysis 5, 900 (2022).
- [21] R. P. Feynman and F. L. Vernon, Annals of Physics 281, 547 (2000).
- [22] See Supplemental Material at URL-will-be-inserted-by-publisher.
- [23] R. P. Feynman and A. R. Hibbs, *Quantum Mechanics and Path Integrals*, emended edition ed., edited by D. F. Styer, Vol. 3 (McGraw-Hill, 2005).
- [24] A. Kamenev, Field theory of nonequilibrium systems (Cambridge University Press, 2011).
- [25] A. Caldeira and A. Leggett, Physica A: Statistical Mechanics and its Applications 121, 587 (1983).
- [26] W. Schmickler, J. Electroanal. Chem **204**, 31 (1986).
- [27] E. F. Arguelles and O. Sugino, The Journal of Chemical Physics 160, 144102 (2024).
- [28] P. W. Anderson, Phys. Rev. **124**, 41 (1961).
- [29] T. Holstein, Annals of Physics 8, 325 (1959).
- [30] R. Brako and D. M. Newns, J. Phys. C: Solid State Phys 14, 3065 (1981).
- [31] R. Brako and D. M. Newns, Rep. Prog. Phys **52**, 655 (1989).
- [32] S. Tomonaga, Progress of Theoretical Physics 5, 544 (1950).
- [33] G. D. Mahan, Many-particles physics, 3rd ed., Vol. II (Plenum, 2000).
- [34] Nourtier, A., J. Phys. France **38**, 479 (1977).
- [35] K. Makoshi, J. Phys. C: Solid State Phys, 3617 (1983).
- [36] J. R. Trail, D. M. Bird, M. Persson, and S. Holloway, Journal of Chemical Physics 119, 4539 (2003).

- [37] M. S. Mizielinski, D. M. Bird, M. Persson, and S. Holloway, Journal of Chemical Physics 122 (2005), 10.1063/1.1854623.
- [38] M. Alducin, R. Díez Muiño, and J. Juaristi, Progress in Surface Science 92, 317 (2017).
- [39] D. J. Auerbach, J. C. Tully, and A. M. Wodtke, Natural Sciences 1, e10005 (2021), https://onlinelibrary.wiley.com/doi/pdf/10.1002/ntls.10005.
- [40] K. Furutani and L. Salasnich, Physical Review B 104 (2021), 10.1103/PhysRevB.104.014519.
- [41] K. Furutani and L. Salasnich, AAPPS Bulletin 33 (2023), 10.1007/s43673-023-00087-2.
- [42] B. Leimkuhler and C. Matthews, The Journal of Chemical Physics 138, 174102 (2013).
- [43] V. Levich, Physical Chemistry. An Advanced Treatise, edited by H. Eyring, D. Henderson, and W. Jost, Vol. Xb (Academic Press, 1970).
- [44] A. Yoshimori and K. Makoshi, Progress in Surface Science 21, 251 (1986).
- [45] H. Nakanishi, H. Kasai, and A. Okiji, Surface Science 197, 515 (1988).
- [46] C. G. Zhan and D. A. Dixon, Journal of Physical Chemistry B 107, 4403 (2003).

### Supplementary File:

# Dynamics with Simultaneous Interactions with Bosonic and Fermionic Reservoirs

Elvis F. Arguelles<sup>1</sup> and Osamu Sugino<sup>1</sup>

<sup>1</sup>Institute for Solid State Physics, The University of Tokyo (Dated: January 31, 2025)

#### S1. COMPOSITE BOSONIC BATH HAMILTONIAN

The interacting composite reservoirs Hamiltonian is expressed as

$$H_{\mathcal{R}} = \sum_{j} \left( \frac{P_{j}^{2}}{2M_{1}} + \frac{1}{2} M_{1} \Omega_{1j}^{2} X_{j}^{2} \right) + \sum_{q} \left( \frac{P_{q}^{2}}{2M_{2}} + \frac{1}{2} M_{2} \Omega_{2q}^{2} X_{q}^{2} \right) + \sum_{jq} \beta_{jq} X_{j} X_{q}, \quad (S1)$$

where,  $\beta_{jq}$  is the coupling strength,  $X_{j(q)}$  are the coordinates of harmonic oscillators and  $P_{j(q)} = -i \frac{\partial}{\partial X_{j(q)}}$  are the corresponding momenta. Introducing a transformation  $\tilde{X}_j = X_j + \sum_q \frac{\beta_{jq} X_q}{M_1 \Omega_{1j}^2}$  results in

$$H_{\mathcal{R}} = \sum_{j} \left( \frac{\tilde{P}_{j}^{2}}{2M_{1}} + \frac{1}{2} M_{1} \Omega_{1j}^{2} \tilde{X}_{j}^{2} \right) + \sum_{q} \left( \frac{P_{q}^{2}}{2M_{2}} + \frac{1}{2} M_{2} \tilde{\Omega}_{2q}^{2} X_{q}^{2} \right),$$
(S2)

where  $\tilde{\Omega}_{2q} = \left(\Omega_{2q}^2 - \sum_j \frac{\beta_{jq}^2}{M_1 M_2 \Omega_{1j}^2}\right)^{1/2}$ . In second quantized notation we arrive at

$$H_{\mathcal{R}} = \sum_{j} \Omega_{1j} B_j^{\dagger} B_j + \sum_{q} \Omega_{2q} b_q^{\dagger} b_q, \qquad (S3)$$

where the dressing in  $B_j^{\dagger}(B_j)$  operators due to the inter-reservoir coupling is implied. Further we drop the tilde on the frequency in the main text.

#### S2. THERMAL AVERAGE OF THE INFLUENCE FUNCTIONAL

Let us now evaluate the thermal average in Eq. (5). For brevity we let  $Q \equiv \mathscr{F}_{\alpha}[x, y]$ 

$$Q = \left\langle \tilde{\mathcal{T}} \exp\left\{ i \int dt \sum_{j} \left[ c_{j}(x(t))e^{-i\Omega_{1j}t}B_{j} + c_{j}^{*}(x(t))e^{i\Omega_{1j}t}B_{j}^{\dagger} \right] \right\} \times \mathcal{T} \exp\left\{ -i \int ds \sum_{j} \left[ h_{j}(y(s))e^{-i\Omega_{1j}t}B_{j} + h_{j}^{*}(y(s))e^{i\Omega_{1j}t}B_{j}^{\dagger} \right] \right\} \right\rangle,$$
(S4)

Let us first drop the summation over j and "1" in  $\Omega_1$  and express the anti-time ordered expression  $\tilde{\mathcal{T}}(\ldots)$  as[1] ( $\hbar = 1$ )

$$\exp\left(i\int_{-\infty}^{\tau} dt c_t^* e^{i\Omega t} B^{\dagger}\right) \exp\left(i\int_{-\infty}^{\infty} d\tau c_{\tau} e^{-i\Omega \tau} B\right) \exp\left(i\int_{\tau}^{\infty} dt c_t^* e^{i\Omega t} B^{\dagger}\right).$$
(S5)

To reorder the last two factors, we make use of  $e^A e^B = e^B e^A e^{[A,B]}$  with

$$[A, B] = -\int_{-\infty}^{\infty} d\tau c_{\tau} e^{-i\Omega\tau} \int_{\tau}^{\infty} dt c_{t}^{*} e^{i\Omega t} \equiv -P.$$
 (S6)

Expression S5 becomes

$$\exp\left(i\int_{-\infty}^{\infty} dt F_t^* e^{i\omega t} b_{\alpha}^{\dagger}\right) \exp\left(i\int_{-\infty}^{\infty} d\tau F_{\tau} e^{-i\omega \tau} b_{\alpha}\right) \exp(-P).$$
(S7)

Similarly for the time-ordered expression  $\mathcal{T}(\ldots)$  (earliest time to the right),

$$\exp\left(-i\int_{\tau}^{\infty} dth_t^* e^{i\Omega t} B^{\dagger}\right) \exp\left(-i\int_{-\infty}^{\infty} d\tau h_{\tau} e^{-i\Omega \tau} B\right) \exp\left(-i\int_{-\infty}^{\tau} dth_t^* e^{i\Omega t} B^{\dagger}\right)$$
(S8)

with

$$[A,B] = -\int_{-\infty}^{\infty} d\tau h_{\tau} e^{-i\Omega\tau} \int_{-\infty}^{\tau} dt h_t^* e^{i\Omega t} \equiv -D, \qquad (S9)$$

so that

$$\exp\left(i\int_{-\infty}^{\infty} dt h_t^* e^{i\Omega t} B^{\dagger}\right) \exp\left(i\int_{-\infty}^{\infty} d\tau h_{\tau} e^{-i\Omega \tau} B\right) \exp(-D).$$
(S10)

For compact notation, let us define

$$\int_{-\infty}^{\infty} d\tau c_{\tau} e^{-i\Omega\tau} \equiv c_{\Omega}$$
$$\int_{-\infty}^{\infty} d\tau h_{\tau} e^{-i\Omega\tau} \equiv h_{\Omega}.$$

The thermal average is then written as

$$Q = \left\langle e^{-(P+D)} e^{\left(ic_{\Omega}^{*}B^{\dagger} + ic_{\Omega}B\right)} e^{\left(-ih_{\Omega}^{*}b^{\dagger} + ih_{\Omega}B\right)} \right\rangle,$$
(S11)

which can also be written in terms of trace over the boson states

$$Q = e^{\beta\Omega_{bos}} \operatorname{Tr} \left[ e^{-\beta\sum_{j}\Omega_{j}n_{j}} e^{-(P+D)} e^{\left(ic_{\Omega}^{*}B^{\dagger}+ic_{\Omega}B\right)} e^{\left(-ih_{\Omega}^{*}B^{\dagger}+ih_{\Omega}B\right)} \right],$$
  
$$= \Pi_{j} e^{\beta\Omega_{j}} \sum_{n_{j}=0}^{\infty} e^{-\beta\sum_{j}\Omega_{j}n_{j}} \langle n_{j} | e^{-(P_{j}+D_{j})} e^{\left(ic_{\Omega_{j}}^{*}B_{j}^{\dagger}+ic_{\Omega_{j}}B_{j}\right)} e^{\left(-ih_{\Omega_{j}}^{*}B_{j}^{\dagger}+ih_{\Omega_{j}}B_{j}\right)} |n_{j}\rangle \qquad (S12)$$
  
$$= \Pi_{j} \mathcal{Q}_{j},$$

where we have reintroduced (temporarily) the j dependence for clarity with the prefactor

$$e^{\beta\Omega_j} = \left(\sum_{n_j=0}^{\infty} e^{-\beta n_j \Omega_j}\right)^{-1} = 1 - e^{-\beta\Omega_j}.$$
 (S13)

Let us again drop js in such a way that

$$\mathcal{Q} = e^{-(P+D)} \left(1 - e^{-\beta\Omega}\right) \sum_{n=0}^{\infty} e^{-\beta\Omega n} \left\langle n | e^{ic_{\Omega}^{*}B^{\dagger}} e^{ic_{\Omega}B} e^{-ih_{\Omega}^{*}B^{\dagger}} e^{-ih_{\Omega}B} | n \right\rangle$$
(S14)

The next step is to rearrange the operators so that the annihilation operators are on the right and the creation operators are on the left. This means we need to reorder the two operators in the middle of Eq. (S14). Since they do not commute, the rearrangement yields a phase factor giving

$$e^{ic_{\Omega}B}e^{-ic_{\Omega}^{*}B^{\dagger}} = e^{-ih_{\Omega}^{*}B^{\dagger}} \left[ e^{ih_{\Omega}^{*}B^{\dagger}}e^{ic_{\Omega}B}e^{-ih_{\Omega}^{*}B^{\dagger}} \right].$$
(S15)

The factors in the bracket may be written as

$$e^{ih_{\Omega}^{*}B^{\dagger}}e^{ic_{\Omega}B}e^{-ih_{\Omega}^{*}B^{\dagger}} = e^{ic_{\Omega}B}\exp\left(h_{\Omega}^{*}c_{\Omega}\right), \qquad (S16)$$

such that

$$\mathcal{Q} = e^{-\left(P+D-h_{\Omega}^*c_{\Omega}\right)} \left(1-e^{-\beta\Omega}\right) \sum_{n=0}^{\infty} e^{-\beta\Omega n} \langle n|e^{\left(ic_{\Omega}^*-ih_{\Omega}^*\right)B^{\dagger}} e^{\left(ic_{\Omega}-ih_{\Omega}\right)B}|n\rangle.$$
(S17)

Let  $u = -(ic_{\Omega}^* - ih_{\Omega}^*)$  and  $v = ic_{\Omega} - ig_{\Omega}$  and write Eq. (S17) as

$$\mathcal{Q} = e^{-\left(P+D-h_{\Omega}^{*}c_{\Omega}\right)} \left(1-e^{-\beta\Omega}\right) \sum_{n=0}^{\infty} e^{-\beta\Omega n} \langle n|e^{vB^{\dagger}}e^{-uB}|n\rangle,$$
(S18)

and expand  $e^{-uB}$  in power series so that

$$e^{-uB}|n\rangle = \sum_{l=0}^{\infty} \frac{(-u)^l}{l!} B^l |n\rangle.$$
(S19)

For annihilation operator B,

$$B^{l}|n\rangle = \left[\frac{n!}{(n-l)!}\right]^{1/2}|n-l\rangle, \qquad (S20)$$

with  $B^{l}|n\rangle = 0$  for l > n. We can terminate the series at l = n and write Eq. (S19) as

$$e^{-uB}|n\rangle = \sum_{l=0}^{n} \frac{(-u)^{l}}{l!} \left[\frac{n!}{(n-l)!}\right]^{1/2} |n-l\rangle.$$
 (S21)

Similarly for operator  $B^{\dagger}$ ,

$$\langle n|e^{vB^{\dagger}} = \sum_{m=0}^{n} \frac{(v)^m}{m!} \left[\frac{n!}{(n-m)!}\right]^{1/2} \langle n-m|,$$
 (S22)

so that

$$\langle n|e^{vB^{\dagger}}e^{-uB}|n\rangle = \sum_{l=0}^{n} \sum_{m=0}^{n} \frac{(-u)^{l}}{l!} \frac{(v)^{m}}{m!} \left[\frac{n!}{(n-l)!}\right]^{1/2} \left[\frac{n!}{(n-m)!}\right]^{1/2} \delta_{m=l}$$
  
$$= \sum_{l=0}^{n} \frac{(-uv)^{l}}{(l!)^{2}} \frac{n!}{(n-l)!} = L_{n}(x).$$
 (S23)

Here,  $L_n(x)$  is the Laguerre polynomial of order n whose generating function is

$$\sum_{n}^{\infty} L_n(x)t^n = \frac{1}{1-t}e^{-tx/(t-1)}$$

$$(1-t)\sum_{n}^{\infty} L_n(x)t^n = e^{-tx/(t-1)}.$$
(S24)

By inspection of Eq. (S18), we identify  $t = e^{-\beta\Omega}$  and  $\frac{e^{-\beta\Omega}}{e^{-\beta\Omega}-1} = -\frac{1}{e^{\beta\Omega}-1} = -N$ , with

$$x = -uv = -c_{\Omega}^* c_{\Omega} + c_{\Omega}^* h_{\Omega} + h_{\Omega}^* c_{\Omega} - h_{\Omega}^* h_{\Omega}.$$
 (S25)

We can therefore write

$$\left(1 - e^{-\beta\Omega}\right) \sum_{n=0}^{\infty} e^{-\beta\Omega n} \langle n | e^{vB^{\dagger}} e^{-uB} | n \rangle = e^{-\left(c_{\Omega}^* c_{\Omega} - c_{\Omega}^* h_{\Omega} - h_{\Omega}^* c_{\Omega} + h_{\Omega}^* h_{\Omega}\right)N},$$
(S26)

so that Eq. (S18) reads

$$Q = e^{-\left(P+D-g_{\Omega}^{*}c_{\Omega}\right)} e^{-\left(c_{\Omega}^{*}c_{\Omega}-c_{\Omega}^{*}h_{\Omega}-h_{\Omega}^{*}c_{\Omega}+h_{\Omega}^{*}h_{\Omega}\right)N}$$
(S27)

Putting back the j's and rewriting the above in terms of time integrations,

$$Q = \Pi_j \mathcal{Q}_j = \exp\left(-\sum_j \phi_j\right),\tag{S28}$$

where

$$\phi_{j} = \int dt \int ds \left\{ e^{-i\Omega_{j}(t-s)} \left[ c_{j}[x(t)]c_{j}^{*}[x(s)]\theta(s-t) + c_{j}^{*}[y(s)]c_{j}[y(t)]\theta(t-s) - c_{j}^{*}[y(s)]c_{j}[x(t)] \right] (N_{j}+1) - e^{-i\Omega_{j}(s-t)}c_{j}[y(s)]c_{j}^{*}[x(t)]N_{j} \right\}.$$
(S29)

Consequently, the influence phase is given by

$$\Phi[x, y] = -i\ln(Q). \tag{S30}$$

#### S3. FUNCTIONAL TAYLOR EXPANSIONS

#### A. Particle Action

We first perform the functional Taylor expansion for the particle action  $S_p[R, r] = -[S_p(R+r/2) - S_p(R-r/2)]$ . Expanding up to  $\mathcal{O}(\tilde{r}^3)$  $S_p(R+r/2) = S_p(R,0) + \frac{1}{2} \int dt_1 \frac{\delta S_p[r]}{\delta r(t_1)} \Big|_{r=0} r(t_1) + \frac{1}{4} \frac{1}{2!} \int dt_1 \int dt_2 \frac{\delta^2 S_p[r]}{\delta r(t_1) \delta r(t_2)} \Big|_{r=0} r(t_1) r(t_2) + \mathcal{O}(r^3).$ (S31) Similar expansion can be performed for  $S_p(R - r/2)$ . These result in

$$S_{p}(R+r/2) = \int dt \left[ \frac{1}{2}m\dot{R}^{2} + \frac{1}{2}m\dot{R}\dot{r} + \frac{1}{8}m\dot{r}^{2} - V(R) - \frac{1}{2}V'(R)r - \frac{1}{8}V''(R)r^{2} - \frac{1}{48}V'''(R)r^{3} \right]$$

$$S_{p}(R-r/2) = \int dt \left[ \frac{1}{2}m\dot{R}^{2} - \frac{1}{2}m\dot{R}\dot{r} + \frac{1}{8}m\dot{r}^{2} - V(R) + \frac{1}{2}V'(R)r - \frac{1}{8}V''(R)r^{2} + \frac{1}{48}V'''(R)r^{3} \right].$$
(S32)

Several terms in Eq. (S32) cancel each other giving

$$S_p(R,r) = -\int dt \left[ m\dot{R}\dot{r} - V'(R)r - \frac{1}{24}V'''(R)r^3 \right],$$
(S33)

which is Eq. (6) of the main text.

#### **B.** Influence Phase

The influence phase is written as  $\Phi[R, r] = \Pi[R, r] + i\Sigma[R, r]$  where  $\Pi \equiv \operatorname{Re}[\Phi]$  and  $\Sigma \equiv \operatorname{Im}[\Phi]$  are the real and imaginary parts, respectively. Due to their symmetries, some terms of the expansion vanish. Writing only the surviving terms after  $\mathcal{O}(r^2)$  expansion gives

$$\Pi[R,r] \approx \frac{1}{2} \int dt_1 \frac{\delta \Pi[R,r]}{\delta r(t_1)} \Big|_{r=0} r(t_1) \equiv \Pi^{(1)}[R,r]$$
  

$$\Sigma[R,r] \approx \Sigma[R,0] + \frac{1}{4} \frac{1}{2!} \int dt_1 \int dt_2 \frac{\delta^2 S_p[r]}{\delta r(t_1) \delta r(t_2)} \Big|_{r=0} r(t_1) r(t_2) \equiv \Sigma^{(0)}[R,0] + \Sigma^{(2)}[R,r].$$
(S34)

 $\Sigma^{(0)}[R,0]$  is irrelevant in the transition amplitude and can be reintroduced in the full evaluation of  $\rho_{red}(t_f)$ . The remaining expansion terms read

$$\Pi^{(1)}(R,r) = -\frac{1}{2} \sum_{j} \int dt \int ds r(t) c'_{j}(R(t)) c^{*}_{j}(R(s)) [\operatorname{sgn}(t-s)+1] \sin \Omega_{j}(t-s)$$
(S35)

$$\Sigma^{(2)}(R,r) = -\frac{1}{4} \sum_{j} \int dt \int ds r(t) r(s) c_j^{\prime*}(R(t)) c_j^{\prime}(R(s)) \coth\left(\frac{\Omega_j}{2k_B T}\right) \cos\Omega_j(t-s).$$
(S36)

To obtain the friction kernel Eq. (S62) in the main text, we integrate by parts Eq. (S35) giving

$$\Pi^{(1)}(R,r) = -\int dt \sum_{j} \frac{c'_{j}(R(t))c^{*}_{j}(R(t))}{\Omega_{j}}$$
$$+ \int dt \int ds \sum_{j} \frac{c'_{j}(R(t))c'^{*}_{j}(R(s))}{2\Omega_{j}} \left[ \operatorname{sgn}(t-s) + 1 \right] \cos \Omega_{j}(t-s)\dot{R}(s) \qquad (S37)$$
$$= -\int dt \frac{d\Delta\Omega(R)}{dR} + \int dt \int ds \Gamma(t-s)\dot{R}(s),$$

where  $\Delta\Omega(R) \equiv \sum_{j} \frac{|c_{j}(R)|^{2}}{2\Omega_{j}}$  is the potential shift that renormalizes V(R) and  $\Gamma(t-s)$  is the friction kernel (Eq. (S62)). On the other hand, the integrand in Eq. (S36) gives the autocorrelation function K(t-s) (Eq. (8)) in the main text.

#### S4. STOCHASTIC AVERAGE OVER THE RANDOM FORCE

For any propagator A(t, t'), the stochastic average of an operator O with respect to the Gaussian random force  $\xi$  may be written[2] as

$$\langle O \rangle = \frac{\int \mathcal{D}[\xi(t)] O[\xi(t)] e^{-\frac{1}{2}} \int dt \int dt' \xi(t) A^{-1}(t-t') \xi(t')}{\int \mathcal{D}[\xi(t)] e^{-\frac{1}{2}} \int dt \int dt' \xi(t) A^{-1}(t-t') \xi(t')}.$$
 (S38)

The above allows us to write Eq. (10) in terms of the random force  $\xi(t)$  as

$$\mathcal{J} = \int \mathcal{D}R \int \mathcal{D}r \left\langle \exp\left\{ i \int dt \left[ m\ddot{R}(t) + \tilde{V}'(R(t)) + \int ds \sum_{\alpha} \Gamma_{\alpha}(t-s)\dot{R}(s) - \xi(t) \right] r(t) \right\} \right\rangle$$
(S39)

where  $\langle ... \rangle$  denotes the stochastic average over  $\xi(t)$ . To this end, we first notice that the exponential term of Eq. (10) which becomes proportional to  $\frac{1}{2} \int dt \int ds r(t) K(t-s) r(s) + \frac{1}{2} \int dt \int ds \xi(t) K^{-1}(t-s) \xi(s)$ , where  $K^{-1}(t-s)$  is the inverse kernel satisfying

$$\int dt' K(t-t') K^{-1}(t'-t'') = \delta(t-t'').$$
(S40)

The integration variable may then be shifted as  $\xi(t) \rightarrow \xi(t) + i \int ds K(t-s)r(t)$ . After some simplifications and with the aid of Eq. (S40),  $\frac{1}{2} \int dt \int dsr(t)K(t-s)r(s) + \frac{1}{2} \int dt \int ds\xi(t)K^{-1}(t-s)\xi(s) \rightarrow \frac{1}{2} \int dt \int ds\xi(t)K^{-1}(t-s)\xi(s) - i \int dt\xi(t)r(t)$  which eventually leads to Eq. (S39). The *r* integration can then be performed to yield

$$\mathcal{J} = \int \mathcal{D}R \left\langle \delta \left[ m\ddot{R}(t) + \tilde{V}'(R(t)) + \int ds \sum_{\alpha} \Gamma_{\alpha}(t-s)\dot{R}(s) - \xi(t) \right] \right\rangle, \tag{S41}$$

where the Dirac delta functional gives Eq. (11) in the main text.

#### S5. PERTURBED METAL ELECTRON SYSTEM

To derive the effective Hamiltonian of the metal electrons perturbed by an approaching particle, we employ the time-dependent Newns-Anderson-Schmickler (NAS) model[3, 4] given by

$$H_{S}(t) = \sum_{k} \varepsilon_{k} c_{k}^{\dagger} c_{k} + \varepsilon_{a}(t) n_{a} + \sum_{k} \left[ V_{ak}(t) a^{\dagger} c_{k} + H.c. \right]$$

$$+ \sum_{j} \frac{P_{j}^{2}}{2M} + \sum_{j} \frac{1}{2} M \Omega_{j}^{2} R_{j}^{2} + (Z - n_{a}) \sum_{j} \lambda_{j} \Omega_{j} R_{j},$$
(S42)

where the first term corresponds to the unperturbed Hamiltonian of metal electrons,  $\varepsilon_a(t)$  is the particle's time-dependent energy level and  $n_a = a^{\dagger}a$  is its the electron occupancy in terms of  $a^{\dagger}(a)$  creation (annihilation) operators belonging to the valence electron orbital  $|a\rangle$ .  $V_{ak}(t)$ is the transfer integral between the metal and particle electrons, whose time-dependence we assume to be separable through  $V_{ak}(t) = V_{ak}u(t)$  where u(t) is some time-dependent function to be specified later. For practical purposes, we assume that the band of the metal electrons is infinitely wide so that the resonance width

$$\Delta = 2\pi \sum_{k} |V_{ak}|^2 \delta(\varepsilon - \varepsilon_k) \tag{S43}$$

is energy independent. The last three terms in Eq. (S42) are the Hamiltonians of the reservoir represented by a bath of harmonic oscillators, and the electron-bath oscillators (phonon) coupling of strength  $\lambda_j$ . Z is the charge of the ionized particle (Z = 1 and Z = 0 for proton and hydrogen, respectively). The NAS model describes the electronic interaction between adsorbates and the metal electrode submerged in a solvent which is represented by a bath of harmonic oscillators. When Z = 0, this model reduces to the Anderson-Holstein model where the reservoir is not necessarily restricted to a solvent. It is advantageous to eliminate the electron-phonon (e-ph) coupling in Eq. (S42) using the canonical Lang-Firsov transformation. This is conveniently achieved in the second quantized notation of the bath phonon momenta and coordinates, i.e., in terms of phonon operators  $B_j^{\dagger}$  and  $B_j$ . The transformation  $\tilde{H}_S(t) = e^S H_S e^{-S}$  where  $S = \sum_j \lambda_j n_a \left( B_j^{\dagger} - B_j \right)$  results in

$$\tilde{H}_{S}(t) = \tilde{\varepsilon}_{a}(t)n_{a} + \sum_{k} \left[ \tilde{V}_{ak}(t)a^{\dagger}c_{k} + H.c. \right] + \sum_{j} \Omega_{j} \left[ B_{j}^{\dagger}B_{j} + Z\lambda_{j} \left( B_{j} + B_{j}^{\dagger} \right) \right] + \sum_{k} \varepsilon_{k}c_{k}^{\dagger}c_{k},$$
(S44)

where  $\tilde{\varepsilon}_a(t) = \varepsilon_a(t) + (2Z - 1)\lambda$  is the particle energy level renormalized by total e-ph coupling  $\lambda \equiv \sum_j \lambda_j^2 \Omega_j$  and  $\tilde{V}_{ak}(t) = V_{ak}(t)X^{\dagger}$  is the dressed electronic overlap integral with the phonon operator  $X^{\dagger} = e^{\sum_j \lambda_j (B_j^{\dagger} - B_j)}$ .  $\lambda$  is called the solvent reorganizational energy in electrochemical literatures. We replace  $X^{\dagger} \approx \langle X^{\dagger} \rangle = \exp\left[\sum_j \lambda_j^2 (N_j + 1/2)\right]$ where  $N_j = \left(e^{\beta\Omega_j} - 1\right)^{-1}$  is the phonon population and  $\beta = \frac{1}{k_BT}$ . This is justified as long as  $V_{ak} \ll \lambda[5, 6]$ . Most physical systems of interest satisfy this condition. As shown in Eq. (S44), the canonical transformation leaves the metal electron Hamiltonian unchanged while  $H_R$  acquires an additional term due to e-ph interaction.

#### A. Effective electron-hole excitation Hamiltonian

Having obtained Eq. (S44), we are now in a position to derive the effective Hamiltonian of the metal electrons in the presence of a slowly approaching particle. We follow the procedure outlined by Brako and Newns[7, 8]. Let us first write the Hamiltonian of metal electrons as

$$H_M = \sum_k \varepsilon_k c_k^{\dagger}(t) c_k(t), \qquad (S45)$$

The Heisenberg equations of motion for the particle and metal electron operators are

$$\dot{a}(t) = i[\tilde{H}_s, a] = i\tilde{\varepsilon}_a(t)a(t) + i\sum_k \tilde{V}_{ak}(t)c_k(t), \qquad (S46)$$

$$\dot{c}_k(t) = i[\tilde{H}_s, c_k] = i\varepsilon_k(t)c_k(t) + i\tilde{V}_{ak}^*(t)a(t).$$
(S47)

The integration of Eq. (S47) gives  $c_k(t)$  which when inserted into Eq. (S46) and integrated yields a(t). Insertion of the solution a(t) into Eq. (S47) followed by an integration gives

$$e^{i\varepsilon_{k}t}c_{k}(t) = e^{i\varepsilon_{k}t}c_{k}(t_{0}) - i\sum_{k'}\int_{t_{0}}^{t}dt' \ e^{i\varepsilon_{k}t'}\tilde{V}_{ak}^{*}(t')\int_{t_{0}}^{t'}dt''e^{-i\varepsilon_{k'}t''}\tilde{V}_{ak'}(t'')$$

$$\times \exp\left\{-i\int_{t''}^{t'}d\tau \left[\tilde{\varepsilon}_{a}(\tau) - i\Delta(\tau)\right]\right\}e^{i\varepsilon_{k}t}c_{k}(t_{0})$$

$$-i\int_{t_{0}}^{t}dt'e^{i\varepsilon_{k}t'}\tilde{V}_{ak}^{*}(t') \ \exp\left\{-i\int_{t_{0}}^{t'}dt''\left[\tilde{\varepsilon}_{a}(t'') - i\Delta(t'')\right]\right\}a(t_{0})$$
(S48)

where  $\Delta(t) = \Delta u^2(t)$ . To this end the wide band approximation is employed so that Eq. (S43) may be written as  $\Delta = 2\pi \sum_k |V_{ak}|^2 \langle X \rangle \langle X^{\dagger} \rangle \delta(\varepsilon - \varepsilon_k) \approx 2\pi |V_{ak}|^2 \rho(\varepsilon_k)$ , where  $\rho(\varepsilon_k)$  is the metal electrons density of states (DOS). Eq. (S48) is greatly simplified in the limit of slow particle motion. In this limit,

$$\exp\left\{-i\int_{t''}^{t'}d\tau\left[\tilde{\varepsilon}_{a}(\tau)-i\Delta(\tau)\right]\right\}$$

is nontrivial only if  $t' - t'' \lesssim \Delta(t)^{-1}$  so we may approximate it as

$$\exp\left\{-i\int_{t''}^{t'} d\tau \left[\tilde{\varepsilon}_a(\tau) - i\Delta(\tau)\right]\right\} \approx \exp\left\{-i\left[\tilde{\varepsilon}_a(t') - i\Delta(t')\right](t' - t'')\right\}$$
(S49)

and replace t'' with t' in the second term of Eq. (S48), while the last term vanishes[9]. The nonzero terms may be written as

$$e^{i\varepsilon_{k}t}c_{k}(t) = \sum_{k'} e^{i\varepsilon_{k'}t_{0}}c_{k'}(t_{0}) \left[ \delta_{k,k'} - i \int_{t_{0}}^{t} dt' \ e^{i(\varepsilon_{k} - \varepsilon_{k'})t'} \tilde{V}_{ak}^{*}(t') \tilde{V}_{ak'}(t') \right. \\ \left. \times \int_{t_{0}}^{t'} dt'' \exp\left\{ -i\left[\tilde{\varepsilon}_{a}(t') - i\Delta(t')\right] \right\} (t' - t'') \right].$$
(S50)

The time integral inside the exponential may be performed explicitly giving

$$e^{i\varepsilon_k t}c_k(t) = \sum_{k'} \int_{t_0}^t dt' \frac{e^{i(\varepsilon_k - \varepsilon_{k'})t'}}{2\pi\rho(\varepsilon_{k'})} \left[ 1 - \frac{\Delta(t')}{\Delta(t') - i\left[\varepsilon_{k'} - \tilde{\varepsilon}_a(t')\right]} \right] e^{i\varepsilon_k t_0}c_k(t_0).$$
(S51)

Introducing the phase shift

$$\delta_k(t) = \arctan\left[\frac{\Delta(t)}{\varepsilon_k - \tilde{\varepsilon}_a(t)}\right],\tag{S52}$$

Eq. (S51) further simplifies to

$$e^{i\varepsilon_k t}c_k(t) = \sum_{k'} \int_{t_0}^t dt' \frac{e^{i(\varepsilon_k - \varepsilon_{k'})t'}}{2\pi\rho(\varepsilon_{k'})} \ e^{-2i\delta_{k'}(t')} \ e^{i\varepsilon_k t_0}c_k(t_0).$$
(S53)

The slow motion limit also implies that the time scale  $\tau$  of the perturbation is large, meaning that only  $\varepsilon_k \approx \varepsilon_{k'}$  contribute to the integration above. In other words,  $\varepsilon_k - \varepsilon_{k'} \approx \frac{\hbar}{\tau}$ . It is therefore reasonable to write  $\varepsilon_k$  for  $\varepsilon_{k'}$  in  $\delta_{k'}(t')$  and take  $\rho(\varepsilon_k) \approx \rho(\varepsilon_{k'})$ . Taking into account these considerations, we insert  $c_k(t)$  and its corresponding conjugate into Eq. (S45) giving

$$H_M = \sum_k \frac{\varepsilon_k}{4\pi^2 \rho^2(\varepsilon_k)} \sum_{k'} \sum_{k''} \int_{-\infty}^{\infty} dt \int_{-\infty}^{\infty} ds e^{i\varepsilon_k(t-s)} e^{i\varepsilon_{k''}s} e^{-i\varepsilon_{k'}t} e^{-2i[\delta_k(t)-\delta_k(s)]} c_{k''}^{\dagger}(t_0) c_{k'}(t_0),$$
(S54)

where we have formally introduced the integration limits  $t = \infty$  and  $t_0 = -\infty$ . Performing the k summation and lifting the time-dependence of the operators results in

$$H_{M} = [2i\pi\rho(\varepsilon_{k})]^{-1} \sum_{k'} \sum_{k''} \int_{-\infty}^{\infty} dt \int_{-\infty}^{\infty} ds \delta'(t-s) e^{i\varepsilon_{k''}s} e^{-i\varepsilon_{k'}t} e^{-2i[\delta(\varepsilon_{k},t)-\delta(\varepsilon_{k},s)]} c_{k''}^{\dagger} c_{k'}$$

$$= - [2i\pi\rho(\varepsilon_{k})]^{-1} \sum_{k'} \sum_{k''} \int_{-\infty}^{\infty} dt \int_{-\infty}^{\infty} ds \delta(t-s) \frac{dF_{k'',k'}(t,s)}{dt} c_{k''}^{\dagger} c_{k'},$$
(S55)

where  $\delta'(t-s)$  is the derivative of the Dirac delta function and

$$F_{k'',k'}(t,s) = e^{i\varepsilon_{k''}s}e^{-i\varepsilon_{k'}t}e^{-2i[\delta_k(t)-\delta_k(s)]}.$$

One of the time integrals may be evaluated to give

$$H_{M} = \sum_{k'} \sum_{k''} \left[ \frac{\varepsilon_{k'}}{2\pi\rho(\varepsilon_{k})} \int_{-\infty}^{\infty} dt e^{i(\varepsilon_{k''} - \varepsilon_{k'})t} c_{k''}^{\dagger} c_{k'} + \frac{1}{\pi\rho(\varepsilon_{k})} \int_{-\infty}^{\infty} dt \dot{\delta}_{k}(t) e^{i(\varepsilon_{k''} - \varepsilon_{k'})t} c_{k''}^{\dagger} c_{k'} \right],$$
(S56)

which can be expressed in the desired form as

$$H_{eh} \equiv H_M = \sum_k \varepsilon_k c_k^{\dagger} c_k + \sum_k \sum_{k'} W_{k,k'} c_k^{\dagger} c_{k'}, \qquad (S57)$$

where

$$W_{k,k'} = \frac{1}{\pi \rho(\varepsilon_k)} \int_{-\infty}^{\infty} dt \dot{\delta}_k(t) \ e^{i(\varepsilon_k - \varepsilon_{k'})t}.$$
 (S58)

We bosonize Eq. (S57) using the standard (Tomonaga or Lutinger bosonizations) methods[10]. We begin by recognizing that only transitions from occupied to unnoccupied states are allowed. Hence, since  $\varepsilon_k \approx \varepsilon_{k'}$ , we are therefore restricted to states close to the Fermi level  $\varepsilon_F$ . We may approximate  $\dot{\delta}_k(t) = \dot{\delta}(v_F k, t) \approx \dot{\delta}(\varepsilon_F, t)$ . Let us denote L as the length of our effectively one-dimensional system and let  $\varepsilon_k = v_F k$  and  $\rho(\varepsilon_k) \approx \rho(\varepsilon_F) = \frac{L}{\pi v_F}$  giving

$$H_{eh} = \sum_{k} v_F k c_k^{\dagger} c_k + \frac{1}{\pi \rho(\varepsilon_F)} \sum_{k,p} \int dt \dot{\delta}(\varepsilon_F, t) \exp(iv_F p t) c_k^{\dagger} c_{k-p}, \tag{S59}$$

By defining the coherent e-h pairs boson operators

$$b_q = \left(\frac{2\pi}{qL}\right)^{-1/2} \sum_k c_k^{\dagger} c_{k-q}$$
$$b_q^{\dagger} = \left(\frac{2\pi}{qL}\right)^{-1/2} \sum_k c_{k-q}^{\dagger} c_k,$$

Eq. (S59) may be expressed in the boson representation as

$$H_{eh} = \sum_{q} \omega_{q} b_{q}^{\dagger} b_{q} + \sum_{q} \left[ f_{q}(x) b_{q} + f_{q}^{*}(x) b_{q}^{\dagger} \right],$$
(S60)

where  $\omega_q = v_F q$  and

$$f_q = \left[\frac{2\omega_q}{\pi^2 \rho(\varepsilon_F)}\right]^{1/2} \int dt \dot{\delta}(\varepsilon_F, x(t)) \exp(i\omega_q t).$$
(S61)

The time-dependence of the phase shift is formally indicated through the particle coordinate x(t) (R(t) in the main text) by  $\delta(t) \rightarrow \delta(x(t))$ .

#### S6. FRICTIONAL FORCE KERNELS

The frictional force term of Eq. (11) may be written as

$$\int ds \left[\Gamma_1(t-s) + \Gamma_2(t-s)\right] \dot{R}(s) \tag{S62}$$

where

$$\int ds \Gamma_1(t-s) \dot{R}(s) = \frac{1}{2} \int ds \sum_j \frac{c'_j(R(t))c'^*_j(R(s))}{\Omega_j} \left[ \text{sgn}(t-s) + 1 \right] \cos \Omega_j(t-s) \dot{R}(s), \quad (S63)$$

and

$$\int ds \Gamma_2(t-s)\dot{R}(s) = \frac{1}{2} \int ds \sum_q \frac{f'_q(R(t))f'^*_q(R(s))}{\omega_q} \left[ \text{sgn}(t-s) + 1 \right] \cos \omega_1(t-s)\dot{R}(s).$$
(S64)

We may express Eq. (S63) as

$$\int ds \Gamma_1(t-s)\dot{R}(s) = \frac{1}{\pi} \int ds \int d\Omega \frac{\mathscr{I}(\Omega)}{\Omega} \dot{R}(s) \left[\operatorname{sgn}(t-s) + 1\right] \cos \Omega(t-s), \quad (S65)$$

where the spectral density  $\mathscr{J}(\Omega)$  is defined as  $\mathscr{J}(\Omega) = \pi \sum_{j} \frac{c'_{j}(R(t))c'_{j}^{*}(R(s))}{2} \delta(\Omega - \Omega_{j})$ . We assume the particle coupling with the bosonic bath is linear  $c_{j}(R) = Rc_{j}$ , so that  $\mathscr{J}(\Omega) = \pi \sum_{j} \frac{c_{j}c_{j}^{*}}{2} \delta(\Omega - \Omega_{j})$ . We choose  $\mathscr{J}(\Omega) = \gamma \Omega$ , where  $\gamma$  is the bosonic bath coefficient of friction, Eq. (S65) is simplified as

$$\int ds \Gamma_1(t-s)\dot{R}(s) = \gamma \dot{R}(t)$$
(S66)

For the electronic frictional force, we insert Eq. (S61)  $(x(t) \rightarrow R(t))$  into Eq. (S64), and change the sum over q to an integral over  $\omega$  yielding

$$\int ds \Gamma_2(t-s)\dot{R}(s) = \int ds \int d\omega \,\,\delta(\omega)\delta(-\omega) \,\left[\operatorname{sgn}(t-s)+1\right]\cos\omega(t-s)\dot{R}(s),\qquad(S67)$$

where

$$\delta(\omega) = \frac{1}{\pi} \int dt \dot{\delta}(\varepsilon_F, R(t)) e^{i\omega t}, \qquad (S68)$$

with  $\delta(\varepsilon_F, R(t))$  being the phase shift (Eq. (S52)). The integrand in Eq. (S67) is peaked at t = s and can be replaced by a delta function of the same area[1, 11] giving

$$\int ds \Gamma_2(t-s)\dot{R}(s) = \left|\frac{d\delta(\varepsilon_F, R)}{dR}\right|^2 \dot{R}(t),$$

$$= \eta(R)\dot{R}(t),$$
(S69)

where the electronic friction coefficient  $\eta(R)$  is given by

$$\eta(R) = \pi \left\{ \frac{d\Delta(R)}{dR} \frac{[\varepsilon_F - \tilde{\varepsilon}_a(R)]}{\Delta(R)} + \frac{d\tilde{\varepsilon}_a(R)}{dR} \right\}^2 \rho_a^2(\varepsilon_F, R),$$
(S70)

(Eq. (12) in the main text).

#### S7. SIMULATION PARAMETERS

In both numerically worked out problems, we set m = 1 and  $\hbar = 1$  in the Langevin simulations. In the solvated proton discharge problem, we represent the resonance width and the proton energy levels as Gaussian functions of R,  $\Delta(R) = \Delta_0 \exp[-\alpha(R-R_0)^2]$  and  $\varepsilon_a(R) = (\varepsilon_0 - \varepsilon_\infty) \exp[-\kappa(R-R_0)^2] + \varepsilon_\infty$  where  $\Delta_0 = 0.01$  eV,  $\alpha = 0.015 a_0^{-2}$ ,  $\kappa = 0.05 a_0^{-2}$  $\varepsilon_\infty = \varepsilon_F = 0.0$  eV,  $\varepsilon_0 = -1.0$  eV, and  $R_0 = 2.0 a_0$ . Here,  $\alpha$  is proportional to the surface wavefunction decay into the solvent and  $\kappa$  is chosen in such a way that the energy level crosses  $\varepsilon_F$  near the barrier of the following excited state potential energy surface (PES)

$$V_{H^+}(R) = V(R) + \tilde{\varepsilon}_a(R). \tag{S71}$$

Here,  $V(R) = A \{ [s(R - \sigma)]^4 - [s(R - \sigma)]^2 + a(R - \sigma) \}$ , where A = 1.5 eV,  $s = 0.25 a_0^{-1}$ ,  $\sigma = 5.0 a_0$  and  $a = -0.05 a_0^{-1}$  and  $\tilde{\varepsilon}_a(R)$  is the proton energy level. Figure S1 shows the plots of  $V_{H^+}(R)$ , V(R) and  $\tilde{\varepsilon}_a(R)$ . V(R) is an asymmetric double well potential with a deeper well at  $R_{m1} = 8.0 a_0$  and a shallower well at  $R_{m2} = 2.0 a_0$ . This shape is typical of a Volmer process obtained from ground state ab initio calculations. As we are dealing with a charged particle, we consider the excited state PES of the proton described by  $V_{H^+}(R) = V(R) + \tilde{\varepsilon}_a(R)$  instead of V(R). The addition of  $\tilde{\varepsilon}_a(R)$  causes the substantial deepening and shallowing of the PES wells at  $R_{m2}$  and  $R_{m1}$ , respectively. As we have seen

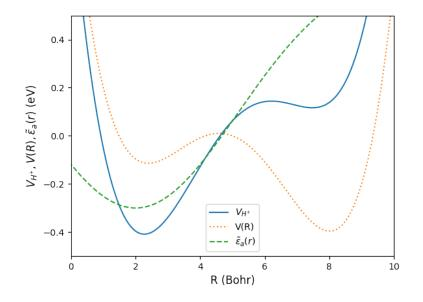


FIG. S1: Plots of  $V_{H^+}(R), V(R)$  and  $\tilde{\varepsilon}_a(R)$ 

in the formulations, the PES should be renormalized by the couplings to the solvent baths and the electronic system. We have absorbed these renormalizations in the definitions of the parameters above to simplify the simulations.

- [1] D. M. Newns, Surface Science **154**, 658 (1985).
- [2] K. Furutani and L. Salasnich, AAPPS Bulletin 33 (2023), 10.1007/s43673-023-00087-2.
- [3] W. Schmickler, J. Electroanal. Chem **204**, 31 (1986).
- [4] E. F. Arguelles and O. Sugino, The Journal of Chemical Physics 160, 144102 (2024).
- [5] A. C. Hewson and D. M. Newns, Japanese Journal of Applied Physics 13, 121 (1974).
- [6] P. H. Citrin and D. R. Hamann, Physical Review B 15, 2923 (1977).
- [7] R. Brako and D. M. Newns, J. Phys. C: Solid State Phys 14, 3065 (1981).
- [8] R. Brako and D. M. Newns, Rep. Prog. Phys 52, 655 (1989).
- [9] R. Brako and D. M. Newns, Solid State Communications 33, 713 (1980).
- [10] G. D. Mahan, Many-particles physics, 3rd ed., Vol. II (Plenum, 2000).
- [11] M. Brandbyge, P. Hedegård, T. F. Heinz, J. A. Misewich, and D. M. Newns, Phys. Rev. B 52, 6042 (1995).