FROM INTENTION TO IMPLEMENTATION: AUTOMATING BIOMEDICAL RESEARCH VIA LLMS

Yi Luo¹, Linghang Shi², Yihao Li², Aobo Zhuang³, Yeyun Gong^{4*}, Ling Liu^{5†}, Lin Chen^{1*} ¹School of Informatics, Xiamen University

²National Institute for Data Science in Health and Medicine, Xiamen University

³School of Medicine, Xiamen University, ⁴Microsoft Research Asia

⁵College of Computing, Georgia Institute of Technology

ABSTRACT

Conventional biomedical research is increasingly labor-intensive due to the exponential growth of scientific literature and datasets. Artificial intelligence (AI), particularly Large Language Models (LLMs), has the potential to revolutionize this process by automating various steps. Still, significant challenges remain, including the need for multidisciplinary expertise, logicality of experimental design, and performance measurements. This paper introduces BioResearcher, the first end-to-end automated system designed to streamline the entire biomedical research process involving dry lab experiments. BioResearcher employs a modular multi-agent architecture, integrating specialized agents for search, literature processing, experimental design, and programming. By decomposing complex tasks into logically related sub-tasks and utilizing a hierarchical learning approach, BioResearcher effectively addresses the challenges of multidisciplinary requirements and logical complexity. Furthermore, BioResearcher incorporates an LLM-based reviewer for in-process quality control and introduces novel evaluation metrics to assess the quality and automation of experimental protocols. **BioResearcher** successfully achieves an average execution success rate of 63.07% across eight previously unmet research objectives. The generated protocols averagely outperform typical agent systems by 22.0% on five quality metrics. The system demonstrates significant potential to reduce researchers' workloads and accelerate biomedical discoveries, paving the way for future innovations in automated research systems.

1 INTRODUCTION

Biomedical research is a fundamental driving force behind human development. By uncovering the underlying mechanisms of diseases (Council et al., 2005), biomedical research improves global health, extends life expectancy, and enhances the quality of life. It also fuels economic growth, scientific advancements, and overall societal well-being.

Traditional biomedical research relies heavily on labor-intensive processes like manual data collection, comprehensive literature reviews, complex experimental designs, and extensive data analysis. Although the conventional approach has facilitated notable breakthroughs in disease prevention (Huang et al., 2023; Wang et al., 2023d; Agarwal et al., 2024), diagnosis (Therriault et al., 2024; Zheng et al., 2024; Sepahi et al., 2024), and treatment (Chang et al., 2024; Apperloo et al., 2024; Douvaras et al., 2024), it struggles to keep

^{*} Corresponding author. (email: yegong@microsoft.com, lingliu@cc.gatech.edu, chenlin@xmu.edu.cn)

[†] lingliu@cc.gatech.edu

pace with the data explosion. For example, PubMed now hosts over 37 million citations¹, overwhelming researchers and making it challenging to stay updated with the latest findings. Moreover, traditional research often demands repetitive tasks or interdisciplinary skills, such as coding, hindering research efficiency.

Artificial intelligence (AI) is emerging as a valuable tool in biomedical research, enhancing specific steps in the research pipeline. For instance, novel machine learning models are designed to analyze data and make decisions, including predicting drug-target from compound-protein interactions (Gupta et al., 2021; Zhu et al., 2021; Mak et al., 2023), detecting the presence of cancer from medical images(Bizzo et al., 2021; of Radiology, ESR), estimating patient outcomes from medical history (Li et al., 2023a; Nordin et al., 2023; Malibari, 2023), and so on. The advancement of Large Language Models (LLMs) further supports AI's role in academic writing (Bom, 2023; Lingard, 2023) and literature summarizing (Sami et al., 2024). However, biomedical research is still time-consuming. The potential for automating the entire biomedical research process remains largely unexplored (Gao et al., 2024), which allows researchers to concentrate on innovation and strategic decision-making.

Despite the potential of AI, several critical challenges must be overcome to build a fully automated biomedical research assistant.

Firstly, biomedical research demands a **multidisciplinary skill set**, including a fundamental understanding of biology and medicine, comprehension of literature for available datasets and effective approaches, proficiency in programming languages to write code, knowledge of statistics to interpret results, etc. General-purpose LLMs like OpenAI's GPT-40 lack the domain-specific expertise needed for these tasks. For instance, as illustrated in Figure 1(a), when GPT-40 is asked to design a biomedical protocol for a specific research objective, the response is not executable due to missing details such as datasets and operational guidance.

Secondly, biomedical research is **logically complex**. On the one hand, it requires a coherent understanding of literature with intricate logical structures, yet existing LLMs perform poorly on critical literature analysis. For example, irrelevant information in lengthy research papers causes catastrophic forgetting of important facts. On the other hand, biomedical research involves breaking down complex problems into logically related sub-tasks. For example, studying pyroptosis in dedifferentiated liposarcoma (DDL) involves multiple interconnected tasks like analyzing the expression variation and genetic changes of PRGs, performing immune infiltration analyses, identifying PRG-related clusters, characterizing the tumor microenvironment within these clusters, and developing a prognostic gene model based on these clusters (Chen et al., 2024). Each task is logically interdependent, making planning and execution by LLMs challenging.

Lastly, it is crucial to **measure the performance** of the research assistant. From the quality control perspective, assessing the results of intermediate steps ensures that the research assistant provides reliable final output. From the evaluation perspective, detecting the errors of end-to-end responses helps to identify the weaknesses and strengths of different systems and sheds insight for future improvements. Due to the complexity of biomedical research tasks, manually conducting fine-grained evaluation is infeasible; for example, researchers are not patient in labeling errors in an experimental protocol line by line. Current automatic evaluations such as ROUGE (Lin, 2004) and BLEU (Papineni et al., 2002) compute the overlap between the LLM's generation and the ground-truth answer, which is unavailable. Furthermore, they focus on textual quality while ignoring aspects such as technical completeness and correctness, which are more important in assessing the quality of experiment protocols.

This paper introduces **BioResearcher**, an intelligent research assistant designed to **automate the entire biomedical research process**. **BioResearcher** can take any research objective and conditions the user pro-

¹https://pubmed.ncbi.nlm.nih.gov/?Db=pubmed

Liser Input:

You are a biomedical researcher.

Research objective: "Classification of the Immune Microenvironment and Identification of Key Genes in Liposarcoma Based on Transcriptomics."

Research conditions: "Available Resources: Frozen samples, sarcoma cell lines, and paraffin sections. Data Sources: RNA sequencing data from 80 cases and single-cell sequencing data from 10 cases, along with any publicly available datasets..."

Please design an experimental protocol to achieve the objective.

(a) A protocol generated directly by GPT-40.	(b) A protocol generated by BioResearcher.
1. Data Preparation	1. Data Preprocessing and Normalization
1.1 Sample processing	1.1 Data Collection from RNA sequencing and single-cell
	sequencing datasets
1.2 Library Preparation and Sequencing	I. Collect RNA sequencing data from the following datasets:
	- GSE205492: RNA sequencing analysis of NK cells, T cells, and
1.3 Data Acquisition	tumor from matched soft tissue sarcoma
 Download publicly available datasets relevant 	- GSE21122: Whole-transcript expression data for soft-tissue
to liposarcoma or similar sarcomas.	sarcoma tumors and control normal fat specimens.
Missing description of specific available datasets.	Specific datasets ID and descriptions.
	1.2 Quality Control using FastQC for RNA-seq and Seurat for
2. Data Preprocessing	scRNA-seq
2.1 Quality Control	I. Perform quality control on RNA sequencing data using FastQC:
 For bulk RNA-seq: Use tools like FastQC and 	- Check for read quality, GC content, and presence of adapters or
Trim Galore to remove low-quality reads and	contaminants
adapters.	II. Perform quality control on single-cell RNA sequencing data using
 For scRNA-seq: Use CellRanger to preprocess 	Seurat:
raw data.	- Exclude cells with mitochondrial gene expression exceeding 15%.
Missing specific operational guidance and standards.	- Exclude cells with an abnormal number of expressed genes
	(\leq 200 or \geq 9,000). Specific methodology and standards.
L7	

Figure 1: Example of experimental protocol generation. For the same user input, (a) illustrates an experimental protocol generated by a single LLM (GPT-40), while (b) demonstrates a protocol generated by **BioResearcher**.

vides, survey relevant literature, design an appropriate experiment protocol², write programs to implement the protocol and derive meaningful conclusions. **BioResearcher** develops novel techniques to address the three challenges above.

BioResearcher employs a modular multi-agent architecture based on LLMs to integrate multidisciplinary skills. It comprises four modules: *Search, Literature Processing, Experimental Design*, and *Programming*, each containing multiple specialized agents. These agents specialize in distinct tasks, including literature and dataset search, filtering, reports generation from literature, reports analysis, experimental protocol design, dry lab experiment extraction, code writing and execution, and review. The specialization adapts LLMs to different task requirements, e.g., a search agent is more professional in retrieving relevant literature than a general purposed LLM. The collaboration among multiple agents and modules increases the overall performance. As illustrated in Figure 1(b), the *Experimental Design* module generates a comprehensive experimental protocol detailing specific datasets, methodologies, and standards. This achievement is facil-

²Our effort primarily focuses on dry lab experiments, which rely on computational methods to conduct bioinformatics analysis. Future research endeavors may extend to wet lab experiments.

itated by the effective collection, processing, and analysis of relevant literature and datasets by the *Search* and *Literature Processing* modules.

BioResearcher adopts a hierarchical learning approach to decompose the complex logical structure. The *Literature Processing* module standardizes relevant papers into experimental reports to minimize unimportant information and provides analyses. The *Experimental Design* module then uses the Retrieval-Augmented Generation (RAG) (Gao et al., 2023) technique aided by the analyses to learn knowledge at different levels of granularity, including relevant headings, outlines, and experimental details, thereby facilitating the design of new protocols in a stepwise manner.

BioResearcher introduces an LLM-based reviewer to provide feedback and refine itself for in-process quality control. This approach allows for the ongoing assessment of the generated content, ensuring it meets quality standards and aligns with research objectives. Moreover, we propose new evaluation metrics to assess the quality of the end-to-end performance, including five dimensions for protocol quality—completeness, level of detail, correctness, logical soundness, and structural soundness—and two metrics for experimental automation: execution success rate and error level.

Our contributions are summarized as follows:

- We introduce the first end-to-end automated system tailored explicitly for biomedical research, significantly reducing researchers' manual workloads and enhancing efficiency.
- We propose new evaluation metrics to assess the quality of the end-to-end performance, including five dimensions for protocol quality and two metrics for experimental automation.
- Our system successfully achieves an average execution success rate of 63.07% across eight previously unmet research objectives composed by senior researchers, with protocols outperforming typical agent systems by 22.0% regarding the proposed quality metrics.
- By exploring the potential of **BioResearcher** in automating biomedical research, this study lays the groundwork for future innovations in automated research systems, thereby accelerating biomedical discoveries.

2 RELATED WORK

Artificial intelligence (AI) has improved biomedical applications about processing different textual data (Jin et al., 2024; Li et al., 2023b; Sudarshan et al., 2024). Conventionally, small-scale language models like BERT (Devlin, 2018) were used, but scaling laws indicate that increasing model parameters brings enhanced performance, leading to superior reasoning capability and higher answer accuracy. Therefore, we have seen large amounts of applications based on large language models (LLMs) (Singhal et al., 2023; Zhang et al., 2023; Chen et al., 2023; Bolton et al., 2024; Li et al., 2023c).

2.1 **BIOMEDICAL LLMS**

Large language models (LLMs) are generally pre-trained on vast open-domain corpora but lack domainspecific knowledge. To enhance domain-specific performance, several techniques are used: (1) Fine-tuning optimizes the total or a part of parameters to improve the model performance on a small, specific dataset (Hu et al., 2021; Singhal et al., 2023; Chen et al., 2023; Bolton et al., 2024). (2) Reinforcement learning with human feedback (RLHF) or AI feedback (RLAIF) updates the model parameters to align LLM's responses with responses from humans or a teacher-model via a reinforcement learning framework (Ouyang et al., 2022; Zhang et al., 2023; Li et al., 2023c). (3) Prompt engineering(White et al., 2023) involves giving instructions or examples to LLM to enforce rules or enhance reasoning(Maharjan et al., 2024; Nachane et al., 2024; Wang et al., 2023b). These methods mainly focus on question-answering tasks, like answering medical consultations (Zhang et al., 2023), taking medical examinations (Singhal et al., 2023) and summarizing clinical reports (Sudarshan et al., 2024). However, LLMs still struggle with complex tasks requiring deeper understanding and reasoning(Gao et al., 2024). For scientific research tasks like generating executable experimental protocols, model responses are much longer and professional and involve intricate, long logical chains. Fine-tuning and RLHF are infeasible due to the lack of instruction data, and simple prompt engineering cannot empower LLM with deep logical reasoning for professional topics.

2.2 LLM-BASED AGENTS FOR RESEARCH

LLM-based agents offer significant advantages over the direct use of LLMs, such as actively acquiring information, interacting with environments, and stronger reasoning and planning(Gao et al., 2024). LLMs can function as a *single agent* by being assigned with specific roles through in-domain fine-tuning (Weng et al., 2024) or role-specific prompts(Boiko et al., 2023; Nori et al., 2023; Park et al., 2023; Wang et al., 2023a; Sudarshan et al., 2024; Fernando et al., 2023; Yang et al., 2023). In contrast, a *Multi-Agent System (MAS)* comprises multiple LLM-based agents, enabling task completion through various cooperative methods. One approach involves assigning distinct roles to agents, who then reach consensus through negotiation, like discussing clinical diagnosis via multi medical experts(Tang et al., 2024; Fan et al., 2024; Li et al., 2024). However, the consensus can be unreliable due to potential instability and hallucinations from LLMs. Alternatively, MAS can distribute complex tasks into sub-tasks among agents, such as dividing a scientific discovery process into creating idea, experimentation, and writing (Lu et al., 2024). MAS is promising for tasks with complex logical chains and highly detailed requirements. After decomposing tasks and assigning them to agents, we can synthesize the results effectively. Furthermore, employing a professional and rigorous workflow framework helps constrain the agents' generative processes, ensuring highly reliable outcomes.

Due to the robust performance of LLM-based multi-agent systems (MAS), AI for Research (AI4Research), with MAS at its core, has gained significant attention, particularly in automating scientific workflows. A survey categorizes AI agents into four automation levels based on their proficiency in experimental design and execution (Gao et al., 2024). Level 0 agents can only perform specific predefined tasks (Lim et al., 2023). Level 1 agents can design simple experimental protocols and use in-silico or lab tools (Boiko et al., 2023; Zhou et al., 2023). Level 2 agents, which include our work, are capable of developing rigorous experimental protocols and employing ex-silico tools and statistical methods for hypothesis evaluation (Lu et al., 2024; M. Bran et al., 2024). Level 3 agents, which remain undeveloped, are envisioned to discover new methods and employ diverse techniques to measure biological phenomena.

Current AI4Research systems are infeasible for the biomedical field. Firstly, most systems are designed for computer science (CS) (Weng et al., 2024; Baek et al., 2024; Lu et al., 2024; Su et al., 2024; Yang et al., 2024), where public datasets like OpenReview are available, facilitating training and evaluation. Such extensive review data is lacking in the biomedical domain. Moreover, existing studies emphasize novelty based on literature summaries rather than reliability. Our goal, however, is to design experimental protocols with a focus on reliability and feasibility, necessitating fine-grained literature analysis. Additionally, the focus on experimental design differs across disciplines, further complicating the application of current systems to the biomedical field. For example, in AI, a recent study introduced an AI Scientist (Lu et al., 2024) to enhance and improve existing solutions based on a given task and initial experimental code. Conversely, **BioResearcher** often designs a series of customized experiments for a new research subject rather than improving existing solutions.

Recently, some studies have proposed AI assistants for specific subfields of biomedical research. For instance, Genesis (Tiukova et al., 2024) focuses on systems biology but requires manual maintenance of a specialized database and the definition of specialized templates, thereby limiting its level of automation. Additionally, CRISPR-GPT (Huang et al., 2024) automates gene editing experiment design with a highly customized workflow, addressing only a segment of the biomedical research process. These systems are challenging to extend to other biomedical research fields. In contrast, our system automates the entire process of biomedical research regardless of the specific field.

3 BIORESEARCHER

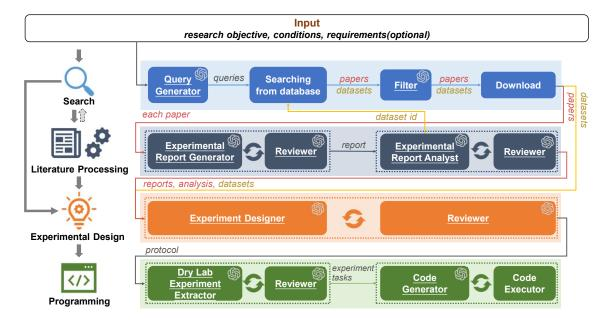


Figure 2: The flowchart of **BioResearcher**. On the left, the system is divided into four main modules: Search, Literature Processing, Experimental Design, and Programming. The right side illustrates the system's workflow: it initiates with the Search module that retrieves pertinent literature and datasets based on the user input. The Literature Processing module then converts obtained literature into standardized experimental reports, analyzing them against the research objective, conditions, and requirements. It also works with the Search module to evaluate the applicability of the datasets mentioned in the reports. These processed reports, analyses, and suitable datasets are then sent to the Experimental Design module, which designs an experimental protocol aligned with the research objective. Finally, the Programming module extracts the dry lab experimental tasks from the protocol and generates executable code to perform these tasks. Components underlined are agents based on LLMs.

3.1 FRAMEWORK OVERVIEW

BioResearcher is designed to automate the research process for biomedical studies. Users provide a research objective³ and the conditions under which the experiments will be conducted. Users can also specify the research requirements, such as desired experimental steps or outcomes. All user input is in natural language.

³Since our goal is to automate the entire research process, **BioResearcher** currently only supports studies involving only dry lab experiments. Studies that require wet experiments are out of the scope because wet experiments generally require human operation, e.g., hands-on tasks in a laboratory setting, and can not be fully automated.

To emulate the workflow of human researchers, **BioResearcher** consists of four primary modules: Search, Literature Processing, Experimental Design, and Programming. As shown in Figure 2, the research process begins with the Search module, which comprehends the user input, generates appropriate queries and searches for relevant research papers and datasets from online repositories. The retrieved literature is then filtered, downloaded, and forwarded to the Literature Processing module. Here, each research paper is standardized into an experimental report, and each report is analyzed in light of the user-specified objective, conditions, and requirements. This module also interacts with the Search module to identify the usability of the datasets mentioned in the reports. The processed reports, analyses, and datasets are then forwarded to the Experimental Design module, which constructs an experimental protocol. Finally, the Programming module extracts a sequence of dry lab experiment tasks from the protocol and generates accurate and executable codes for these tasks.

3.2 SEARCH

Scientific research initiates with a thorough review of related literature. Literature searching is especially important in **BioResearcher** because, unlike previous studies that use literature surveys to identify research gaps and propose novel ideas, BioResearcher ensures the process is built upon existing knowledge and preserves the reliability of the output. The Search module comprehensively explores pertinent literature and datasets throughout various research phases. Its internal procedure is as follows:

(1) Query Generation: Searching directly with the user input can yield imprecise results for two reasons. Firstly, the user describes the research objective and conditions in natural language, while most databases use Boolean query logic, making it difficult to retrieve results that completely match the lengthy user input. Secondly, the user intention is provided with key high-level concepts, while the literature may use a more detailed description or synonyms, making it challenging to obtain all relevant materials. Thus, query rewriting is crucial (Clark, 2013). However, manually crafting effective queries costs a lot of expertise, labor, and time (Scells et al., 2020). To address this, the Search module in BioResearcher employs an LLM-based query generator agent to create Boolean queries based on the user input. As displayed in Figure 3, the query generator extracts keywords to improve the retrieval accuracy. It also performs synonym expansion (e.g., expanding "Single-cell sequencing" with "scRNA-seq") to improve the retrieval recall. These structured queries allow the module to interpret the research objective effectively and focus on the most relevant materials.

Research objective: Classification of the Immune Microenvironment and Identification of Key Genes in Liposarcoma Based on Transcriptomics. Research conditions: ...

'(Liposarcoma OR adipocytic sarcoma) AND (immune microenvironment OR tumor microenvironment) AND (classification OR profiling)',

\$ '(Liposarcoma OR adipocytic sarcoma) AND (RNA sequencing OR transcriptomics) AND (key genes OR biomarkers)',

'(Single-cell sequencing OR scRNA-seq) AND (Liposarcoma OR adipocytic sarcoma) AND (immune cells OR immune profiling)', Query '(Liposarcoma OR adipocytic sarcoma) AND (immune microenvironment OR tumor microenvironment) AND TCGA OR GEO)', Generator

'(Liposarcoma OR adipocytic sarcoma) AND (animal models OR murine models) AND (immune response OR tumor immunity)'.

Figure 3: An example of query generation. The query generator generates five Boolean queries for each user input.

(2) Retrieval: The module interfaces with databases through their APIs, enabling the retrieval of relevant literature and datasets from established repositories such as PubMed Central (PMC), PubMed, and GEO. Additional databases can be integrated as needed to expand the system's capabilities.

(3) Filtration: To retain only the most relevant and useful materials for further stages, our system employs an LLM-based filter agent to filter the returned research articles and datasets. For the research articles, we define a set of criteria detailed in Table 1. The filter examines the titles and abstracts of each article to determine their potential contribution to the research objectives. Each article receives a helpfulness score ranging from one to five. Articles scoring above four are downloaded and forwarded to the Literature Processing module. For the *datasets*, the filter assesses its usefulness based on the meta-data (i.e., the attached online descriptions) of datasets and assigns a binary usability score. The useful datasets' descriptions are forwarded to the Experimental Design module.

Rating	Description
1	Not Helpful at All: -The title and abstract of the paper are completely unrelated to the research objective, condi- tions, and requirementsProvides no valuable information or insights.
2	Slightly Helpful: -The title and abstract of the paper have some minor relevance to the research objective, con- ditions, and requirementsProvides very limited information and insights, making it difficult to contribute significantly to the research objective.
3	Moderately Helpful: -The title and abstract of the paper are somewhat relevant to the research objective, conditions, and requirementsProvides some useful information and insights, but additional information or research may be needed to fully utilize it.
4	Very Helpful: -The title and abstract of the paper are highly relevant to the research objective, conditions, and requirementsProvides a substantial amount of useful information and insights, making a significant contribution to the research objective.
5	Extremely Helpful: -The title and abstract of the paper perfectly align with the research objective, conditions, and requirementsProvides critical information and insights that directly and significantly advance the research objective.

The Search module thus ensures that subsequent stages of **BioResearcher** are provided with high-quality, targeted resources, establishing a robust foundation for further processes.

3.3 LITERATURE PROCESSING

Literature comprehension can be challenging for both researchers and LLMs due to the massive, lengthy, unstructured, and logically complex nature of research papers. To address this, we introduce the Literature Processing module, which streamlines comprehension and aids in experimental design. This module first standardizes research papers into structured experimental reports and systematically analyzes them. It then interacts with the Search module to assess the usability of datasets mentioned in these reports. The module operates in two main phases: report generation and report analysis. Figure 4 demonstrates the module in action.

Report Generation Each biomedical research paper contains experiment-related contents scattered across various sections. We aim to extract and reorganize these contents into a condensed, highly structured *experimental report*. Doing so brings three advantages. Firstly, the experimental report is shorter than the original paper, enhancing the efficiency of LLMs. Secondly, uniform formatting across reports provides logical structure coherence and format consistency, ensuring the LLMs grasp a big-picture idea of the most commonly acknowledged methods. Finally, the report is modularized with sections focusing on different aspects of the

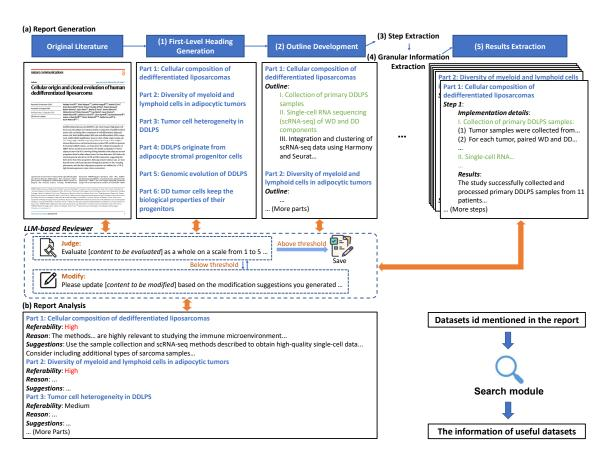


Figure 4: An example of Literature Processing. (a) illustrates the workflow for Report Generation, and (b) presents an example of Report Analysis. An LLM-based reviewer agent is involved in both processes.

experiments, making it inherently suitable as a unit of analysis and a segment within retrieval-augmented generation (RAG) techniques.

Consequently, we first introduce the hierarchical report generation process in this module, which consists of the following steps, carried out by an LLM-based report generator agent: (1) First-Level Heading Generation: The first-level headings for the experimental report are generated based on the paper's content, establishing the foundation for the report's overall structure. (2) Outline Development: A comprehensive outline of the experimental report is developed, guided by the first-level headings and the paper's content, offering a structured framework for detailing experimental procedures. (3) Step Extraction: Experimental steps are extracted from the paper and organized according to the generated outline. (4) Granular Information Extraction: Detailed information about each experimental step is extracted from the paper. This step is critical for refining the experimental report and ensuring that all essential details are included for a thorough understanding of the experimental procedures. (5) Results Extraction: Results related to each experimental step are extracted, facilitating the interpretation of outcomes and their relevance to the research objective.

To mitigate potential performance degradation caused by excessively long input contextsBai et al. (2024), the report is divided into sections corresponding to the first-level headings, allowing parallel processing and enhancing efficiency.

Report Analysis Drawing inspiration from the Chain of Thought (COT) framework (Wei et al., 2022), which emphasizes step-by-step reasoning, we recognize that analyzing reports in relation to research objectives is a critical step in designing new experiments. Consequently, we introduce a report analysis process following report generation. Specifically, an LLM-based analyst agent evaluates each section of the experimental report for its referability, considering the research objective, conditions, and requirements. The analyst also provides suggestions for references and modifications, akin to proposing innovations on existing methods. Additionally, this module interfaces with the Search module to identify usable datasets within the report, using regular expressions to extract dataset IDs for retrieval from the database while bypassing the query generation step. As mentioned above, the usefulness of each dataset is determined based on its description, and useful datasets are then integrated with previously collected ones.

To ensure the quality and accuracy of the generated outputs, an LLM-based reviewer agent is introduced to interact with the experimental report generator and analyst agents at each step. Outputs are refined based on the reviewer's feedback until final approval.

To provide fine-grained retrieval that eliminates irrelevant information, upon a comprehensive review of the relevant literature, we extract and integrate the sections deemed highly referential during the analysis phase, along with their corresponding analysis content from all reports. This consolidated information serves as a reference for the Experimental Design module.

3.4 EXPERIMENTAL DESIGN

Scientific findings in biomedical research frequently face reproducibility issues, wasting resources and time while undermining the credibility of scientific outcomes (Begley & Ioannidis, 2015). A well-designed experimental protocol is crucial for obtaining reliable results and optimizing resource use (Larijani et al., 2020). Therefore, we develop the Experimental Design module, which uses an LLM-based experiment designer agent to create scientific and reproducible protocols. We propose a hierarchical learning approach to ensure the rationality of the logical structure of the generated experimental protocols. This method employs the Retrieval-Augmented Generation (RAG) technique aided by the analysis (i.e., using relevant reports' sections with high referability as reference materials), enabling the model to subsequently learn first-level headings independently, then outlines, and then experimental details from the reorganized reports. The design process is structured into three essential steps, as demonstrated in Figure 5.

(1) First-Level Heading Design: The designer begins by reviewing the first-level headings and corresponding analyses of relevant experimental reports, paying particular attention to the reference and modification suggestions. Integrating this information with the research objective, conditions, and requirements, the designer crafts first-level headings for the new protocol. Additionally, for each section, the designer provides a rationale detailing the section's purpose, design reason, and reference source. This step is crucial as it lays the foundation for the experimental framework, ensuring alignment with the research objective.

(2) **Outline Generation:** The designer then constructs a brief protocol outline, referencing the outlines of pertinent reports and analyses. The designer also includes the sources of reference following the outlines. The generated outline serves as a framework for organizing the protocol.

(3) Generation of Implementation Details: Finally, the designer generates complete and specific implementation details for each part of the experimental protocol. Relevant sections of experimental reports and corresponding analyses are extracted based on the reference sources provided in the previous step. This information, along with the useful datasets, the protocol outline, and the summaries from earlier sections, is

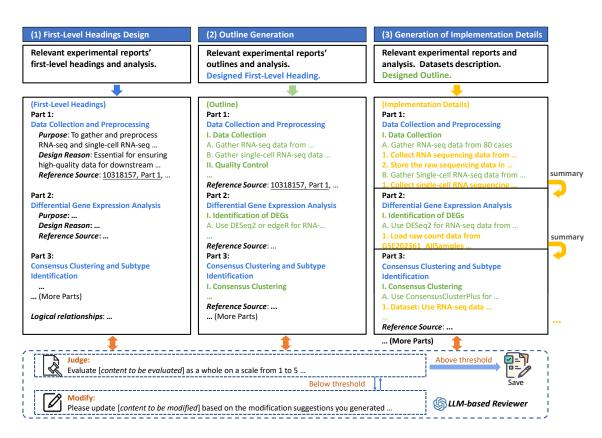


Figure 5: Demonstration of experimental design. The design process consists of three steps: (1) First-Level Headings Design, (2) Outline Generation, and (3) Generation of Implementation Details. An LLM-based reviewer agent is involved in each step.

incorporated to produce a detailed protocol. The emphasis on detail and specificity ensures the reproducibility of the experiments, enabling researchers to follow the protocol precisely in subsequent studies.

Furthermore, an LLM-based reviewer agent, like in the Literature Processing module, is involved at each stage, providing continuous feedback to refine the design. This iterative process ensures the quality and accuracy of the final experimental design, thus contributing to the overall robustness of the research.

3.5 PROGRAMMING

Programming in biomedical research presents a unique challenge to researchers, necessitating a combination of programming proficiency and domain-specific knowledge. To address this, we propose the Programming module, which is crucial in enhancing the reproducibility of experimental designs and automating systems.

To reduce the complexity of coding and debugging, the Programming module employs an LLM-based dry lab experiment extractor agent to derive a series of dry experiment tasks from the designed experimental protocol. Each task includes a task ID, a description of the task, and the types and descriptions of the input and output.

Subsequently, this module utilizes an LLM-based code generator agent to create R language code for each task. More programming languages will be supported in future work. To ensure code executability, a code execution within a Docker container is employed, which provides a controlled, isolated environment. Execution results-whether error reports or successful outputs-are fed back to the code generator. Based on these results, the code generator determines the next course of action: either further modification of the original code or termination of the generation process. Through this iterative cycle, the system refines the code until it achieves correctness and operational validity.

By systematically bridging the gap between experimental design and execution, this module significantly contributes to the efficiency and efficacy of the research workflow, making it a critical module of the system's overall functionality.

4 EVALUATION METRICS

Quantitative evaluation metrics are demanded to fully reflect a research assistant's ability to advance the automation of biomedical research. However, no existing study has proposed such metrics. In this context, we propose a comprehensive method for assessing the quality of the resulting experimental protocols and programs.

4.1 PROTOCOL EVALUATION

We evaluate experimental protocols from five dimensions: completeness, level of detail, correctness, logical soundness, and structural soundness. The definitions and formulas for these five metrics are as follows.

Completeness Completeness assesses how thoroughly each section of the protocol is described, considering the necessary steps that should be added to achieve the design purpose of this part. The formula for completeness is given by:

$$\text{Completeness} = \frac{\sum_{i=1}^{m} n_{es}^i}{\sum_{i=1}^{m} n_{ns}^i} = \frac{n_{ts}}{n_{ts} + n_{as}},\tag{1}$$

where *m* represents the number of sections in a protocol. Here, n_{es}^i refers to the number of existing steps in the *i*-th section, while n_{ns}^i denotes the total necessary steps for that section. Additionally, n_{ts} indicates the total number of steps in a protocol, and n_{as} represents the number of steps that need to be added.

Level of Detail The level of detail measures the degree to which a protocol provides sufficient information for each step, ranging from 0 (no detail) to 1 (fully detailed).

Correctness Correctness assesses the proportion of protocol steps that are free from factual errors. Our analysis reveals that protocols with shorter steps tend to exhibit higher correctness scores, as the probability of factual errors increases with longer and more detailed steps. Drawing inspiration from the BLEU (Papineni et al., 2002) metric in machine translation, we also introduce a brevity penalty (BP) for shorter steps. The BP is constrained to a minimum of 0.5, and the formula is as follows:

$$BP = \begin{cases} 1, & \text{if } l_{steps} > L\\ max(e^{(1 - \frac{L}{l_{steps}})}, 0.5), & \text{if } l_{steps} \le L \end{cases}$$
(2)

Where l_{step} represents the length of steps, quantified by the number of sentences containing more than six words within each step (this criterion is employed to exclude steps' titles from the count). The parameter L denotes the average number of sentences within a step, calculated to be 4.42 from 315 protocols generated by different methods.

Then, the formula for Correctness is defined as:

$$Correctness = BP \cdot \frac{n_{cs}}{n_{ts}},\tag{3}$$

where n_{cs} denotes the number of the correct steps.

Logical Soundness Logical soundness evaluates the proportion of steps that are placed in a reasonable order within a protocol. Reasonable steps are those that are logically ordered and appropriately positioned. The formula for Logical Soundness is given by:

$$\text{Logical Soundness} = \frac{n_{rs}}{n_{ts}},\tag{4}$$

where n_{rs} denotes the number of reasonable steps.

Structural Soundness Structural soundness evaluates the logical coherence and organizational integrity of a protocol's overall framework, with scores from 0 (completely unsound) to 1 (perfectly sound).

To speed up evaluation, we employ an LLM (GPT-40) as the judge to evaluate the experimental protocols and obtain the above five metrics independently. For completeness, the LLM generates the additional steps required to achieve the design purpose of each section. For correctness and logical soundness, it evaluates the accuracy and coherence of each step. We then calculate these three metrics using their respective formulas. For the remaining two metrics—level of detail and structural soundness—the LLM directly generates the corresponding scores. Ultimately, the overall score for the experimental protocol is determined by summing the scores of all five dimensions.

4.2 PROGRAM EVALUATION

As a critical component of research automation, the extent to which the Programming module can augment research efficiency deserves attention. As detailed in Section 3.5, this module generates tailored code for each dry lab experiment task. To assess its effectiveness, we propose two scoring systems. The first computes the execution success rate, reflecting the percentage of successfully completed tasks per protocol. The second metric assigns error levels to the tasks that remain incomplete, reflecting the severity of errors encountered during code execution. The detailed grading criteria are outlined in Table 2.

Level	Description	Example Error Types
1	Minor Errors	Missing or incorrect file paths, missing necessary libraries or packages, net- work timeouts
2	Moderate Errors	Syntax errors, incorrect function or variable names, data type mismatches
3	Major Errors	Parameter mismatches, index out of bounds or invalid index, out of memory
4	Severe Errors	Incorrect algorithms or logic, disorganized code structure, key components missing or incorrect

Table 2: Grading criteria and error types for R code execution.

5 **EXPERIMENT**

In this section, we design comprehensive experiments to answer the following research questions:

1. How does **BioResearcher** perform in automating the entire biomedical research process?

- 2. How does the performance of the query generator and filter agents compare to that of humans?
- 3. How effective is our hierarchical report generation method?
- 4. What are the impacts of our **hierarchical learning approach**, as well as the **reviewer** and **report analyst** agents, on the experimental design?

5.1 EXPERIMENT SETUP

In our experiments, we utilize the GPT-40 model as the foundational LLM for all the agents in **BioRe-searcher**. The temperature settings for various agents within the system are as follows: the query generator is configured with a temperature of 0.7 to introduce a moderate level of variability in the generated queries. Conversely, the reviewer and the LLM used for evaluation are set to a lower temperature of 0.1 to ensure more deterministic and consistent evaluations. All other agents operate at a temperature of 0.5, balancing between randomness and determinism to maintain overall coherence and reliability in the agents' outputs. Additionally, the query generator generates five queries for each user input, with a maximum retrieval quantity of 10 per query for each database. The maximum number of interaction rounds for the LLM reviewer in a single session is 6.

Baselines We evaluate **BioResearcher** by comparing it with three well-known agent systems. (1) **Re-Act** (Yao et al., 2023), which integrates reasoning and action within LLMs to effectively manage complex reasoning and decision-making tasks. (2) **Plan-and-Execute** (Wang et al., 2023c), which utilizes an iterative framework to accomplish tasks through sequential planning and execution. (3) **A naive RAG-based LLM system**, which employs a naive RAG module to search for relevant content and generates the answer in a single step. Section A provides a detailed description of the implementation of these baseline systems.

5.2 Performance of End-To-End Automation

We collect eight ongoing research objectives from a biomedical laboratory to ensure that no published work has addressed these research objectives, as detailed in Table 9. Each objective is respectively processed for three runs to minimize randomness. We evaluate three baseline systems and our system for designing and executing experiments for these objectives. We equip the React and Plan-and-Execute systems with four tools: (1) a search tool utilizing the NCBI API ⁴ to retrieve descriptions of relevant papers, (2) a download tool for acquiring these papers and storing them in a chunked and vectorized format, (3) a search tool using the NCBI API to obtain descriptions of relevant datasets and storing them in a chunked and vectorized format, and (4) a search tool that extracts pertinent content from the resulting vector database.

	10010 5. Qu	unity of en	jernnentar	protocolo general	eu og vario	us system	5.	
Method	Completeness	Detail	Correctness	Logical Soundness	Structure	Overall	l _{steps}	$n_{total \ steps}$
Naïve RAG LLM	0.392	0.765	0.470	0.991	0.952	3.570	1.286	9.167
ReAct	0.361	0.617	0.487	0.972	0.950	3.387	1.237	5.792
Plan and Execute	0.366	0.617	0.487	1.000	0.935	3.405	1.194	6.375
BioResearcher	$0.612_{\uparrow 0.220}$	$0.902_{\uparrow 0.137}$	$0.944_{\uparrow 0.457}$	$0.987_{\downarrow 0.013}$	$0.910_{\downarrow 0.042}$	4.355 ^{↑0.785}	7.327	33.958

Table 3: Quality of experimental protocols generated by various systems.

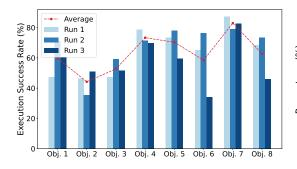
5.2.1 Results

Table 3 presents the average scores for protocols generated by different systems, including Completeness, Level of Detail, Correctness, Logical Soundness, and Structural Soundness. We also calculate the overall

⁴https://www.ncbi.nlm.nih.gov/home/develop/api/

performance, the average number of sentences per step (l_{steps}), and the average number of steps per protocol ($n_{total steps}$). (1) The results highlight **BioResearcher**'s exceptional performance in Completeness, Level of Detail, and Correctness, surpassing the best baseline by 0.220 (56.1%), 0.137 (17.9%), and 0.457 (93.8%), respectively. (2) Our system is comparable to the best baseline in Logical Soundness and Structural Soundness, both exceeding 0.9, consistently maintaining a high standard in these areas. (3) Furthermore, the protocols generated by **BioResearcher** have significantly more sentences per step and steps per protocol, $5.9 \times$ and $4.8 \times$ greater than the average performance of different baselines, respectively, indicating the generation of more detailed and comprehensive protocols. (4) The comparative analysis of the three baselines indicates that the Naive RAG LLM outperforms the other two iterative agent systems. This superiority can be attributed to the fact that, in the long-context environment characterized by iteration and lengthy retrieved information, the summarization and integration capabilities of the latter two systems degrade, resulting in the loss of substantial amounts of valuable information in the final generated protocol. In contrast, we design tailored workflows to effectively integrate results from multiple modules and steps, thereby preserving critical information throughout the integration process. A case comparison of protocols from the four systems is illustrated in Figure 10.

Notably, the first three metrics are crucial for the feasibility of protocols. Consequently, in subsequent code generation and execution, our experiments reveal that the baselines almost invariably fail to produce executable code, with success rates near zero. Our approach, however, achieves an average execution success rate of 63.07% across eight topics, with a maximum of 87.50%, as detailed in Figure 6.



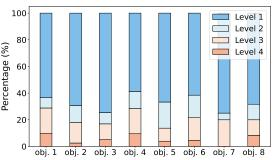


Figure 6: Execution success rate.

Figure 7: Score frequency distribution.

Furthermore, we conduct an error analysis of tasks that failed during code execution. We assess the corresponding code using the criteria in Table 2 and the error messages. Figure 7 illustrates the distribution of error levels. Across eight objectives, the majority of errors are minor errors (Level 1 errors), with an average portion of 67.19%, while severe errors requiring significant manual correction account for only 5.46%. This indicates that even when some tasks are not executed successfully, they can be corrected with minimal human intervention.

These findings suggest that the programming module has significant potential to enhance research efficiency. While some tasks still experience errors, the majority are successfully completed without the need for human intervention. This greatly reduces the time researchers spend on coding and debugging. By further optimizing the module to reduce error rates, research automation can be improved, thereby substantially increasing overall research productivity.

5.2.2 THE QUALITY OF LLM EVALUATION

To testify whether the evaluation gained by the LLM judge is truthful, we engage both human experts and the LLM to evaluate 18 protocols using consistent criteria focused on a single research objective. By con-

centrating on a single objective, we reduce the evaluation difficulty for human experts, thereby enhancing the accuracy of their assessments due to their deeper understanding of the specific context. Subsequently, human experts review the LLM-generated evaluations to verify their precision. The premise of this experiment is based on the assumption that while human experts might not identify all issues, any issues they do identify are accurate, and they can reliably judge the validity of issues identified by the model.

				in Experts Evaluation		
Metrics (%)	Completeness	Detail	Correctness	Logical Soundness	Structure	Avg.
LLM's Precision	81.4	100.0	74.0	83.3	79.6	83.6
LLM's Recall	100.0	-	51.5	74.4	-	75.3
Experts' Recall	44.2	-	70.7	75.6	-	63.5

Table 4: Performance of LLM and Human Experts' Evaluation

We use two commonly adopted metrics for classification: Precision and Recall. In this context, precision is defined as the ratio of true positive results to the total number of positive predictions made by the LLM, where a true positive is an issue identified by the LLM and confirmed as valid by human experts. Recall is defined as the ratio of true positive results to the total number of actual positive cases. The total actual positive cases are the union of two sets: (1) issues identified by the LLM and validated by human experts, and (2) issues independently identified by human experts.

The results are summarized in Table 4. Specifically, the LLM reviewer achieves an average precision of 83.6% across five dimensions, with a remarkable precision of 100.0% in the level of detail, indicating the reliability of LLM assessments. Additionally, we find that the LLM's average recall in completeness, correctness, and logical soundness exceeds that of human experts by 11.8%. Notably, in terms of completeness, the LLM successfully identifies all sections of protocols with missing steps. This suggests that the LLM has a superior ability to identify errors and omissions when evaluating protocols step-by-step compared to human experts. In summary, the above results verify that LLMs can evaluate the automation performance more thoroughly, accurately, and quickly.

5.3 PERFORMANCE OF SEARCH MODULE

5.3.1 THE EFFECT OF GENERATED QUERIES

We conduct a comparative experiment to assess the effectiveness of LLM-generated queries. An LLM and three human participants independently generate five queries for each user input, which specifies a research objective, conditions, and requirements. The evaluation metric is the number of relevant papers or datasets retained after retrieval and filtering. The LLM generates queries three times, with the results averaged, and a similar average is calculated across the three human participants. This experiment, covering ten research objectives listed in Table 10, presents its results in Figure 8.

LLM-generated queries generally outperform human-generated ones across most objectives. (1) In Figure 8(a), which compares the number of useful papers retrieved, the LLM-generated queries show significantly stronger performance in objectives 3 and 7, but the increases are modest on objectives 2, 5, 6, and 9. Human-generated queries perform slightly better in three objectives, suggesting that human intuition can offer an edge in certain cases. (2) Figure 8(b) presents a similar pattern in dataset retrieval. The LLM outperforms human participants in retrieving useful datasets for eight objectives, particularly Objective 3, where the LLM retrieved an average of six datasets compared to the human average of one-third. This indicates that only one human participant successfully generated queries that retrieved one useful dataset. Conversely, for objectives such as Objective 2 and Objective 10, human-generated queries show a slight advantage.

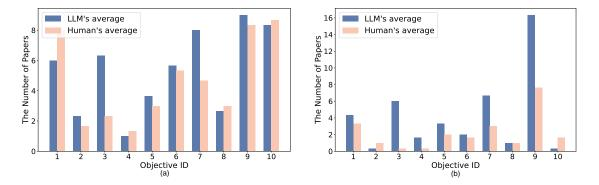


Figure 8: Comparison of the effects of LLM-generated queries and human-generated queries. (a) Comparison of the number of useful papers retrieved by LLM- and human-generated queries. (b) Comparison of the number of useful datasets retrieved by LLM- and human-generated queries.

However, a key advantage of LLMs lies in their efficiency and scalability. Unlike human participants, who may take longer to generate queries and may experience fatigue, LLMs can quickly generate multiple queries with minimal effort. Furthermore, LLMs can mitigate performance gaps in challenging objectives by repeating query generation to increase the chances of retrieving relevant papers and datasets. This iterative capability allows LLMs to adapt and improve results, making them highly effective for large-scale or repetitive search tasks.

5.3.2 THE EFFECT OF LLM-BASED FILTER AGENT

To assess the precision of the ratings assigned by the LLM-based filter agent, we engage human reviewers to undertake a parallel assessment using the scoring criteria outlined in Table 1. Both the filter agent and human reviewers evaluate the same set of papers and datasets, with their ratings based solely on each paper's title and abstract or the dataset's description. We use Kendall's W to assess agreement for the ordinal ratings of 150 papers, as it is suitable for measuring concordance in ordinal data. For the binary ratings of 50 datasets, we apply Fleiss' kappa, which evaluates inter-rater agreement for categorical data among multiple raters. These papers and datasets are sampled from the search results of 10 topics listed in Table 10. Higher values in both metrics indicate stronger agreement, enhancing the reliability of the human ratings. A majority voting mechanism establishes the ground truth for human ratings, which serves as the benchmark for calculating the model's accuracy. For papers, those with scores of 4 or higher are classified as useful, while others are deemed not useful, and the accuracy is calculated based on this binary classification. The results of this study are represented in Table 5.

The results indicate strong consistency among human reviewers and notable accuracy of the LLM-based filter. For paper reviews, human consistency, measured by Kendall's W, shows an overall concordance of 0.82, reflecting substantial agreement. Based on the established human ground truth, the filter achieves an average accuracy of 84% in classifying papers as useful or not. The filter's accuracy peaks at 93% for several objectives, underscoring its effectiveness in aligning with human assessments. In dataset reviews, human consistency, assessed using Fleiss' kappa, exhibits strong agreement with a value of 0.84. The filter maintains an average accuracy of 84%, with perfect accuracy in specific objectives, highlighting its reliability in dataset classification. The statistical significance of these results, confirmed by p-values less than 0.05, reinforces the robustness of the filter in achieving high concordance with human evaluations across both domains.

Objective ID	1	2	3	4	5	6	7	8	9	10	Total
					Pap	ers Rev	view				
Human's consistency LLM's Accuracy	0.67 80%	0.80 73%	$0.84 \\ 80\%$	0.91 93%	0.86 93%	0.80 93%	0.75 80%	0.75 80%	0.80 87%	0.68 80%	0.82 84%
					Data	isets Re	view				
Human's consistency LLM's Accuracy	0.66 80%	0.7 80%	0.66 80%	1.00 80%	0.70 60%	0.70 80%	1.00 100%	1.00 80%	1.00 100%	0.73 100%	0.84 84%

Table 5: Evaluation results of the LLM-based filter agent. Human consistency in paper reviews is measured by Kendall's W, and in dataset reviews, Fleiss' kappa is employed. All p-values are less than 0.05, indicating statistical significance. LLM accuracy is calculated using the ground truth from the majority of human ratings.

5.4 PERFORMANCE OF REPORT GENERATION

	Table 6: Scoring Criteria for Experimental Reports.
Dimension	Criterion
Logical Soundness	 5: Completely logical arguments and conclusions, clear reasoning, no gaps. 4: Mostly logical, minor unclear points or leaps. 3: Generally logical, some noticeable gaps or inconsistencies. 2: Many logical flaws, disorganized logic. 1: Lacks coherence, severe flaws undermining arguments.
Detail Level	 5: All necessary details, comprehensive descriptions. 4: Most necessary details, some areas brief. 3: Some necessary details, lacks important information. 2: Lacks many details, unclear descriptions. 1: Almost no details, difficult to understand.
Consistency with Original Paper	 5: Entirely faithful, no misunderstandings. 4: Mostly faithful, minor misunderstandings. 3: Generally faithful, noticeable misunderstandings. 2: Many inconsistencies, significant deviations. 1: Severely inconsistent, obvious misunderstandings.
Readability of Re- port Structure	 5: Clear structure, logical organization, easy to read. 4: Mostly well-structured, minor section issues. 3: Generally clear, some poorly arranged sections. 2: Quite disorganized, poor reading experience. 1: Very disorganized, extremely difficult to read.

To test the impact of our hierarchical report generation method, we compare its reports against those produced by ReAct, Plan-and-Execute, and a single-step LLM approach. Specifically, we standardized 20 papers into an experimental report format using each method. None of the methods are equipped with any additional tools. We prompt an LLM to evaluate the reports across four dimensions: logical soundness, level of detail, consistency with the original paper, and readability. The model assigns a score ranging from 1 to 5 for each dimension, with the scoring criteria detailed in Table 6. The final score is calculated as the average across these four dimensions. Figure 9 presents a box plot of the scores for reports generated by the four different methods.

As illustrated in Figure 9, our method consistently outperforms the others, demonstrating significantly higher median values and narrower interquartile ranges, indicative of both superior performance and stability. Conversely, the three baseline models fail to generate high-quality reports. Among them, the Naive LLM shows the greatest score variability, ranging from 2.92 to 4.17, underscoring its instability. In contrast, the results for ReAct and Plan-and-Execute are concentrated around 3.5 points and do not exceed 4 points, reflecting their limited potential. We attribute the poor performance of the baselines to their failure to generate high-quality, longlength outputs when handling the extensive context of an entire paper. Our method, employing a hierarchical approach, enables the model to iteratively generate shorter outputs, which are then integrated into coherent, high-quality reports. These detailed,

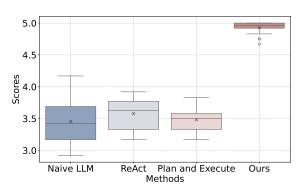


Figure 9: Boxplot of scores for experimental reports generated by different methods.

accurate, and well-structured reports provide excellent references for subsequent experimental design.

5.5 PERFORMANCE OF EXPERIMENTAL DESIGN

To validate the efficacy of the experimental design module, we construct a comparison experiment against the three baselines introduced in Section 5.1. We employ the search module and Literature Processing module of **BioResearcher** for 15 research objectives listed in Table 11, thereby obtaining reports and analyses that serve as a knowledge base. The three baselines can invoke search tools to retrieve relevant content from this knowledge base. All experiments are repeated three times, and the evaluation results are averaged and presented in Table 7.

Method	Completeness	Detail	Correctness	Logical Soundness	Structure	Overall $ l_{steps}$	$n_{total \ steps}$
Naïve RAG LLM	0.451	0.843	0.506	0.970	0.941	3.711 2.005	10.178
ReAct	0.445	0.778	0.516	0.972	0.926	3.636 1.949	9.244
Plan and Execute	0.388	0.727	0.544	0.965	0.920	3.544 1.987	8.133
Our Method	0.582	0.901	0.946	0.979	0.913	4.321 6.477	15.289

Table 7: Scores of experimental protocols generated by various methods.

The results in Table 7 show that our methodology surpasses the three baseline methods in all metrics except Structural Soundness. Specifically, our approach exhibits superior performance in Completeness, Level of Detail, Correctness, and Logical Soundness, exceeding the best baseline scores by 0.131 (29.0%), 0.058 (6.9%), 0.402 (73.9%), and 0.007 (0.7%), respectively. This indicates a more comprehensive, detailed, accurate, and logically sound generation of experimental protocols. Although our method does not lead in the Structural Soundness metric, it still achieves a commendable score of 0.913, and its overall performance is the highest among all methods. These findings confirm that our hierarchical learning approach, which incrementally designs experimental protocols, effectively addresses the challenges posed by lengthy inputs and outputs, resulting in higher-quality experimental protocols.

Referring to Table 3, we observe an improvement in the average performance of all three baseline methods, particularly in Completeness (0.373 to 0.428), Level of Detail (0.666 to 0.783), and Correctness (0.481 to 0.522). Their average l_{steps} and $n_{\text{total steps}}$ also increase, with the averages rising from 1.239 to 1.980 and 7.111 to 9.185, respectively. The complexity of the research objectives discussed in this section is consistent with those in Table 3, rendering this comparison meaningful. It also underscores the significant role of our report generation in reducing irrelevant information and providing a valuable reference for experimental design.

Table 8: Scores of experimental protocols generated by **BioResearcher** without experimental report analyst or reviewer.

Method	Completeness	Detail	Correctness	Logical Soundness	Structure	Overall	l_{steps}	$n_{total \ steps}$
Our Method	0.582	0.901	0.946	0.979	0.913	4.321	6.477	15.289
w/o Reviewers w/o Analyst	0.550 0.559	0.884 0.901	0.901 0.947	0.970 0.982	0.918 0.919	4.223 4.308	4.583 6.586	15.333 14.978

Additionally, we assess the role of the LLM Reviewers in quality control for the automation of biomedical research. Removing the reviewers from both the literature processing and experimental design modules leads to a decline in performance across most metrics, as shown in Table 8. Specifically, the inclusion of the LLM Reviewers results in an overall score increase of 0.098, with the most notable improvement of 0.045 in Correctness. This indicates that the LLM reviewers effectively identify and correct errors in literature processing and experimental design, thereby enhancing the accuracy of the output. Moreover, our system with reviewers generates more detailed and comprehensive protocols, as evidenced by higher scores in Completeness, Level of Detail, and the average number of sentences per step.

To evaluate the impact of the report analyst agent within the Literature Processing module, we remove this agent from **BioResearcher**. Instead, we use the same retrieval model employed in the baselines to extract relevant content from reports as references for protocol generation. As shown in Table 8, the Completeness score significantly declines from 0.582 to 0.559. This drop is due to the analyst providing specific references and modification suggestions that enhance protocol completeness. However, in the other four dimensions, removing the report analyst does not negatively affect outcomes and even results in slight improvements. These minor improvements, averaging an increase of only 0.0025, can be considered normal fluctuations. Furthermore, from the perspectives of system interpretability and user-friendliness, the report analyst helps users understand how the system designs new experimental protocols based on relevant materials.

6 LIMITATIONS AND FUTURE WORKS

Limitations In this paper, **BioResearcher** effectively automates the entire biomedical research process, from literature and dataset searches to experimental design and execution, given a research objective and specified conditions. However, the system does not achieve complete success in executing experiments without manual intervention. This limitation is partly due to the need for further enhancement of the code generator agent's performance. Additionally, certain anomalies, such as the unavailability of resources specified in the experimental protocols, also hinder fully automated execution. It highlights the necessity of anticipating a broader range of exceptional scenarios and developing corresponding solutions in future work. Moreover, during our practice, we observed that excessively long inputs often result in LLMs producing shorter, more generalized outputs. To enable LLMs to generate detailed and comprehensive experimental protocols, we employed the multi-step, section-wise processing approach at various stages, including experimental report generation and experimental design. However, this iterative method increases the overall cost.

Future Works To further enhance and expand the capabilities of **BioResearcher**, we propose two future research directions. Firstly, **BioResearcher** currently supports only dry lab experiments. Future research could explore integrating automated wet lab technologies, such as Cloud Labs (Arnold, 2022), to extend the system's applicability to include wet lab studies. Additionally, the system's utility could be broadened to encompass other scientific disciplines, e.g., computer science, physics, and chemistry. Secondly, hallucination remains a significant challenge in applications based on large language models (LLMs), where the model may generate content that is factually incorrect. In scientific research contexts, this problem can be exacerbated due to the model's lack of specific domain knowledge. Consequently, addressing LLM hallucination continues to be a crucial area for future research.

7 CONCLUSION

In this study, we introduced **BioResearcher**, an intelligent research assistant that automates the biomedical research process. Utilizing a modular LLM-based multi-agent architecture, **BioResearcher** addresses the multidisciplinary demands, logical complexities, and performance evaluation challenges of biomedical research. It automates tasks such as literature review, experimental protocol design, and code implementation, significantly improving research efficiency and reducing manual workload. We developed novel evaluation metrics focusing on protocol quality and experimental automation, providing a robust framework for assessing performance. Our results show that **BioResearcher** designs executable experimental protocols with a high success rate, outperforming existing typical agent systems.

The practical significance of **BioResearcher** lies in its ability to automate the research pipeline, allowing researchers to focus on strategic decision-making and innovation. This advancement accelerates biomedical discoveries and future developments in automated research systems. By potentially extending its capabilities to wet lab experiments, **BioResearcher** promises broader applications. This study lays the groundwork for enhancing automated research technologies, contributing to global health and scientific progress.

ACKNOWLEDGMENTS

Yeyun Gong and Chen Lin are the corresponding authors. Chen Lin is supported by the Natural Science Foundation of China (No. 62432011).

REFERENCES

- Anubha Agarwal, Priya M Mehta, Tyler Jacobson, Nilay S Shah, Jiancheng Ye, JingJing Zhu, Q Eileen Wafford, Ehete Bahiru, Angharad N de Cates, Shah Ebrahim, et al. Fixed-dose combination therapy for the prevention of atherosclerotic cardiovascular disease. *Nature medicine*, 30(4):1199–1209, 2024.
- Ellen M Apperloo, Jose L Gorriz, Maria Jose Soler, Secundino Cigarrán Guldris, Josep M Cruzado, Maria Jesús Puchades, Marina López-Martínez, Femke Waanders, Gozewijn D Laverman, Annemarie van der Aart-van der Beek, et al. Semaglutide in patients with overweight or obesity and chronic kidney disease without diabetes: a randomized double-blind placebo-controlled clinical trial. *Nature Medicine*, pp. 1–8, 2024.

Carrie Arnold. Cloud labs: where robots do the research. Nature, 606:612 - 613, 2022.

- Jinheon Baek, Sujay Kumar Jauhar, Silviu Cucerzan, and Sung Ju Hwang. Researchagent: Iterative research idea generation over scientific literature with large language models. *arXiv preprint arXiv:2404.07738*, 2024.
- Yu Shi Bai, Xin Lv, Jia Jie Zhang, Hong chang Lyu, Jian kai Tang, Zhidian Huang, Zhengxiao Du, Xiao Liu, Aohan Zeng, Lei Hou, Yuxiao Dong, Jie Tang, and Juanzi Li. Longbench: A bilingual, multitask

benchmark for long context understanding. In *Proceedings of the 62nd Annual Meeting of the Association for Computational Linguistics (Volume 1: Long Papers), ACL 2024, Bangkok, Thailand, August 11-16, 2024*, pp. 3119–3137. Association for Computational Linguistics, 2024.

- C Glenn Begley and John PA Ioannidis. Reproducibility in science: improving the standard for basic and preclinical research. *Circulation research*, 116(1):116–126, 2015.
- Bernardo C Bizzo, Renata R Almeida, and Tarik K Alkasab. Artificial intelligence enabling radiology reporting. *Radiol. Clin. N. Am*, 59:1045–1052, 2021.
- Daniil A Boiko, Robert MacKnight, Ben Kline, and Gabe Gomes. Autonomous chemical research with large language models. *Nature*, 624(7992):570–578, 2023.
- Elliot Bolton, Abhinav Venigalla, Michihiro Yasunaga, David Hall, Betty Xiong, Tony Lee, Roxana Daneshjou, Jonathan Frankle, Percy Liang, Michael Carbin, et al. Biomedlm: A 2.7 b parameter language model trained on biomedical text. *arXiv preprint arXiv:2403.18421*, 2024.
- Hee-Seung Henry Bom. Exploring the opportunities and challenges of chatgpt in academic writing: a roundtable discussion. *Nuclear medicine and molecular imaging*, 57(4):165–167, 2023.
- Vincent K Chang, Marjorie Z Imperial, Patrick PJ Phillips, Gustavo E Velásquez, Payam Nahid, Andrew Vernon, Ekaterina V Kurbatova, Susan Swindells, Richard E Chaisson, Susan E Dorman, et al. Riskstratified treatment for drug-susceptible pulmonary tuberculosis. *Nature Communications*, 15(1):9400, 2024.
- Wen Jing Chen, Jun Cheng, Yi Qi Cai, Pengfei Wang, and Jinji Jin. The pyroptosis-related signature predicts prognosis and influences the tumor immune microenvironment in dedifferentiated liposarcoma. Open Medicine, 19(1):20230886, 2024.
- Yi Rong Chen, Zhen Yu Wang, Xiao Fen Xing, Zhipei Xu, Kai Fang, Junhong Wang, Sihang Li, Jieling Wu, Qi Liu, Xiangmin Xu, et al. Bianque: Balancing the questioning and suggestion ability of health llms with multi-turn health conversations polished by chatgpt. *arXiv preprint arXiv:2310.15896*, 2023.
- Justin Clark. *Systematic Reviewing*, pp. 187–211. Springer Berlin Heidelberg, Berlin, Heidelberg, 2013. ISBN 978-3-642-37131-8.
- National Research Council, Policy, Global Affairs, Board on Higher Education, Committee for Monitoring the Nation's Changing Needs for Biomedical, and Clinical Personnel. Advancing the nation's health needs: NIH research training programs. National Academies Press, 2005.
- Jacob Devlin. Bert: Pre-training of deep bidirectional transformers for language understanding. arXiv preprint arXiv:1810.04805, 2018.
- Panagiotis Douvaras, Diego F Buenaventura, Bruce Sun, Ashley Lepack, Elizabeth Baker, Elizabeth Simpson, Mark Ebel, Gregory Lallos, Deven LoSchiavo, Nicholas Stitt, et al. Ready-to-use ipsc-derived microglia progenitors for the treatment of cns disease in mouse models of neuropathic mucopolysaccharidoses. *Nature Communications*, 15(1):8132, 2024.
- Zhi Hao Fan, Jia Long Tang, Wei Chen, Siyuan Wang, Zhongyu Wei, Jun Xi, Fei Huang, and Jingren Zhou. Ai hospital: Interactive evaluation and collaboration of llms as intern doctors for clinical diagnosis. arXiv preprint arXiv:2402.09742, 2024.
- Chrisantha Fernando, Dylan Banarse, Henryk Michalewski, Simon Osindero, and Tim Rocktäschel. Promptbreeder: Self-referential self-improvement via prompt evolution. arXiv preprint arXiv:2309.16797, 2023.

- Shang Hua Gao, Ada Fang, Ye Peng Huang, Valentina Giunchiglia, Ayush Noori, Jonathan Richard Schwarz, Yasha Ektefaie, Jovana Kondic, and Marinka Zitnik. Empowering biomedical discovery with ai agents. *Cell*, 187(22):6125–6151, 2024.
- Yun Fan Gao, Yun Xiong, Xin Yu Gao, Kangxiang Jia, Jinliu Pan, Yuxi Bi, Yi Dai, Jiawei Sun, Meng Wang, and Haofen Wang. Retrieval-augmented generation for large language models: A survey. arXiv preprint arXiv:2312.10997, 2023.
- Rohan Gupta, Devesh Srivastava, Mehar Sahu, Swati Tiwari, Rashmi K Ambasta, and Pravir Kumar. Artificial intelligence to deep learning: machine intelligence approach for drug discovery. *Molecular diversity*, 25:1315–1360, 2021.
- Edward J Hu, Yelong Shen, Phillip Wallis, Zeyuan Allen-Zhu, Yuanzhi Li, Shean Wang, Lu Wang, and Weizhu Chen. Lora: Low-rank adaptation of large language models. *arXiv preprint arXiv:2106.09685*, 2021.
- Kaixuan Huang, Yuanhao Qu, Henry Cousins, William A Johnson, Di Yin, Mihir Shah, Denny Zhou, Russ Altman, Mengdi Wang, and Le Cong. Crispr-gpt: An llm agent for automated design of gene-editing experiments. arXiv preprint arXiv:2404.18021, 2024.
- Yue Huang, Yuan Liu, Nil Kanatha Pandey, Shrey Shah, Aurea Simon-Soro, Jessica C Hsu, Zhi Ren, Zhenting Xiang, Dongyeop Kim, Tatsuro Ito, et al. Iron oxide nanozymes stabilize stannous fluoride for targeted biofilm killing and synergistic oral disease prevention. *Nature communications*, 14(1):6087, 2023.
- Qiao Jin, Robert Leaman, and Zhiyong Lu. Pubmed and beyond: biomedical literature search in the age of artificial intelligence. *EBioMedicine*, 100, 2024.
- Bagher Larijani, Akram Tayanloo-Beik, Moloud Payab, Mahdi Gholami, Motahareh Sheikh-Hosseini, and Mehran Nematizadeh. *Design of Experimental Studies in Biomedical Sciences*, pp. 37–47. Springer International Publishing, Cham, 2020. ISBN 978-3-030-35626-2.
- Cheng Tai Li, Yi Ming Zhang, Ying Weng, Boding Wang, and Zhenzhu Li. Natural language processing applications for computer-aided diagnosis in oncology. *Diagnostics*, 13(2):286, 2023a.
- Jianquan Li, Xidong Wang, Xiangbo Wu, Zhiyi Zhang, Xiaolong Xu, Jie Fu, Prayag Tiwari, Xiang Wan, and Benyou Wang. Huatuo-26m, a large-scale chinese medical qa dataset. *arXiv preprint arXiv:2305.01526*, 2023b.
- Jun Kai Li, Si Yu Wang, Meng Zhang, Weitao Li, Yunghwei Lai, Xinhui Kang, Weizhi Ma, and Yang Liu. Agent hospital: A simulacrum of hospital with evolvable medical agents. arXiv preprint arXiv:2405.02957, 2024.
- Qiang Li, Xiao Yan Yang, Hao Wen Wang, Qin Wang, Lei Liu, Junjie Wang, Yang Zhang, Mingyuan Chu, Sen Hu, Yicheng Chen, et al. From beginner to expert: Modeling medical knowledge into general llms. arXiv preprint arXiv:2312.01040, 2023c.
- Yang Lim, Lukas Tamayo-Orrego, Ernst Schmid, Zygimante Tarnauskaite, Olga V Kochenova, Rhian Gruar, Sachiko Muramatsu, Luke Lynch, Aitana Verdu Schlie, Paula L Carroll, et al. In silico protein interaction screening uncovers donson's role in replication initiation. *Science*, 381(6664):eadi3448, 2023.
- Chin-Yew Lin. ROUGE: A package for automatic evaluation of summaries. In *Text Summarization Branches Out*, pp. 74–81, Barcelona, Spain, July 2004. Association for Computational Linguistics. URL https: //aclanthology.org/W04–1013.

- Lorelei Lingard. Writing with chatgpt: An illustration of its capacity, limitations & implications for academic writers. *Perspectives on medical education*, 12(1):261, 2023.
- Chris Lu, Cong Lu, Robert Tjarko Lange, Jakob Foerster, Jeff Clune, and David Ha. The ai scientist: Towards fully automated open-ended scientific discovery. *arXiv preprint arXiv:2408.06292*, 2024.
- Andres M. Bran, Sam Cox, Oliver Schilter, Carlo Baldassari, Andrew D White, and Philippe Schwaller. Augmenting large language models with chemistry tools. *Nature Machine Intelligence*, pp. 1–11, 2024.
- Jenish Maharjan, Anurag Garikipati, Navan Preet Singh, Leo Cyrus, Mayank Sharma, Madalina Ciobanu, Gina Barnes, Rahul Thapa, Qingqing Mao, and Ritankar Das. Openmedlm: prompt engineering can outperform fine-tuning in medical question-answering with open-source large language models. *Scientific Reports*, 14(1):14156, 2024.
- Kit-Kay Mak, Yi-Hang Wong, and Mallikarjuna Rao Pichika. Artificial intelligence in drug discovery and development. Drug Discovery and Evaluation: Safety and Pharmacokinetic Assays, pp. 1–38, 2023.
- Areej A Malibari. An efficient iot-artificial intelligence-based disease prediction using lightweight cnn in healthcare system. *Measurement: Sensors*, 26:100695, 2023.
- Saeel Sandeep Nachane, Ojas Gramopadhye, Prateek Chanda, Ganesh Ramakrishnan, Kshitij Sharad Jadhav, Yatin Nandwani, Dinesh Raghu, and Sachindra Joshi. Few shot chain-of-thought driven reasoning to prompt llms for open ended medical question answering. arXiv preprint arXiv:2403.04890, 2024.
- Noratikah Nordin, Zurinahni Zainol, Mohd Halim Mohd Noor, and Lai Fong Chan. An explainable predictive model for suicide attempt risk using an ensemble learning and shapley additive explanations (shap) approach. *Asian journal of psychiatry*, 79:103316, 2023.
- Harsha Nori, Yin Tat Lee, Sheng Zhang, Dean Carignan, Richard Edgar, Nicolo Fusi, Nicholas King, Jonathan Larson, Yuanzhi Li, Weishung Liu, et al. Can generalist foundation models outcompete specialpurpose tuning? case study in medicine. arXiv preprint arXiv:2311.16452, 2023.
- European Society of Radiology (ESR) communications@ myesr. org Neri Emanuele de Souza Nandita Brady Adrian Bayarri Angel Alberich Becker Christoph D. Coppola Francesca Visser Jacob. What the radiologist should know about artificial intelligence–an esr white paper. *Insights into imaging*, 10(1):44, 2019.
- Long Ouyang, Jeffrey Wu, Xu Jiang, Diogo Almeida, Carroll Wainwright, Pamela Mishkin, Chong Zhang, Sandhini Agarwal, Katarina Slama, Alex Ray, et al. Training language models to follow instructions with human feedback. *Advances in neural information processing systems*, 35:27730–27744, 2022.
- Kishore Papineni, Salim Roukos, Todd Ward, and Wei-Jing Zhu. Bleu: a method for automatic evaluation of machine translation. In *Proceedings of the 40th Annual Meeting of the Association for Computational Linguistics, July 6-12, 2002, Philadelphia, PA, USA*, pp. 311–318. ACL, 2002.
- Joon Sung Park, Joseph O'Brien, Carrie Jun Cai, Meredith Ringel Morris, Percy Liang, and Michael S Bernstein. Generative agents: Interactive simulacra of human behavior. In Proceedings of the 36th annual acm symposium on user interface software and technology, pp. 1–22, 2023.
- Malik Abdul Sami, Zeeshan Rasheed, Kai-Kristian Kemell, Muhammad Waseem, Terhi Kilamo, Mika Saari, Anh Nguyen-Duc, Kari Systä, and Pekka Abrahamsson. System for systematic literature review using multiple AI agents: Concept and an empirical evaluation. *CoRR*, abs/2403.08399, 2024.

- Harrisen Scells, Guido Zuccon, Bevan Koopman, and Justin Clark. Automatic boolean query formulation for systematic review literature search. In WWW '20: The Web Conference 2020, Taipei, Taiwan, April 20-24, 2020, pp. 1071–1081. ACM / IW3C2, 2020.
- Neda Sepahi, Sahar Samsami, Yaser Mansoori, Maryam Chenari, Negin Namavari, Ava Yazdanpanah, Abdolmajid Ghasemian, Zahra Montaseri, Mahboobeh Sharifzadeh, Razie Ranjbar, et al. Development of a novel colorimetric assay for the rapid diagnosis of coronavirus disease 2019 from nasopharyngeal samples. *Scientific Reports*, 14(1):12125, 2024.
- Karan Singhal, Shekoofeh Azizi, Tao Tu, S Sara Mahdavi, Jason Wei, Hyung Won Chung, Nathan Scales, Ajay Tanwani, Heather Cole-Lewis, Stephen Pfohl, et al. Large language models encode clinical knowledge. *Nature*, 620(7972):172–180, 2023.
- Haoyang Su, Renqi Chen, Shixiang Tang, Xinzhe Zheng, Jingzhe Li, Zhenfei Yin, Wanli Ouyang, and Nanqing Dong. Two heads are better than one: A multi-agent system has the potential to improve scientific idea generation. arXiv preprint arXiv:2410.09403, 2024.
- Malavikha Sudarshan, Sophie Shih, Estella Yee, Alina Yang, John Zou, Cathy Chen, Quan Zhou, Leon Chen, Chinmay Singhal, and George Shih. Agentic llm workflows for generating patient-friendly medical reports. *arXiv preprint arXiv:2408.01112*, 2024.
- Xiang Ru Tang, An Ni Zou, Zhuo Sheng Zhang, Ziming Li, Yilun Zhao, Xingyao Zhang, Arman Cohan, and Mark Gerstein. Medagents: Large language models as collaborators for zero-shot medical reasoning. In *Findings of the Association for Computational Linguistics, ACL 2024, Bangkok, Thailand and virtual meeting, August 11-16, 2024*, pp. 599–621. Association for Computational Linguistics, 2024.
- Joseph Therriault, Shorena Janelidze, Andréa Lessa Benedet, Nicholas J Ashton, Javier Arranz Martínez, Armand Gonzalez-Escalante, Bruna Bellaver, Daniel Alcolea, Agathe Vrillon, Helmet Karim, et al. Diagnosis of alzheimer's disease using plasma biomarkers adjusted to clinical probability. *Nature Aging*, pp. 1–9, 2024.
- Ievgeniia A. Tiukova, Daniel Brunnsåker, Erik Y. Bjurström, Alexander H. Gower, Filip Kronström, Gabriel K. Reder, Ronald S. Reiserer, Konstantin Korovin, Larisa N. Soldatova, John P. Wikswo, and Ross D. King. Genesis: Towards the automation of systems biology research. *CoRR*, abs/2408.10689, 2024.
- Guanzhi Wang, Yuqi Xie, Yunfan Jiang, Ajay Mandlekar, Chaowei Xiao, Yuke Zhu, Linxi Fan, and Anima Anandkumar. Voyager: An open-ended embodied agent with large language models. *arXiv preprint arXiv:2305.16291*, 2023a.
- Jiaqi Wang, Enze Shi, Sigang Yu, Zihao Wu, Chong Ma, Haixing Dai, Qiushi Yang, Yanqing Kang, Jinru Wu, Huawen Hu, et al. Prompt engineering for healthcare: Methodologies and applications. arXiv preprint arXiv:2304.14670, 2023b.
- Lei Wang, Wan Yu Xu, Yi Huai Lan, Zhi Qiang Hu, Yunshi Lan, Roy Ka-Wei Lee, and Ee-Peng Lim. Plan-and-solve prompting: Improving zero-shot chain-of-thought reasoning by large language models. In Proceedings of the 61st Annual Meeting of the Association for Computational Linguistics (Volume 1: Long Papers), ACL 2023, Toronto, Canada, July 9-14, 2023, pp. 2609–2634. Association for Computational Linguistics, 2023c.
- Peilu Wang, Mingyang Song, A Heather Eliassen, Molin Wang, Teresa T Fung, Steven K Clinton, Eric B Rimm, Frank B Hu, Walter C Willett, Fred K Tabung, et al. Optimal dietary patterns for prevention of chronic disease. *Nature medicine*, 29(3):719–728, 2023d.

- Jason Wei, Xue Zhi Wang, Dale Schuurmans, Maarten Bosma, Brian Ichter, Fei Xia, Ed H. Chi, Quoc V. Le, and Denny Zhou. Chain-of-thought prompting elicits reasoning in large language models. In Advances in Neural Information Processing Systems 35: Annual Conference on Neural Information Processing Systems 2022, NeurIPS 2022, New Orleans, LA, USA, November 28 - December 9, 2022, 2022.
- Yixuan Weng, Minjun Zhu, Guangsheng Bao, Hongbo Zhang, Jindong Wang, Yue Zhang, and Linyi Yang. Cycleresearcher: Improving automated research via automated review. arXiv preprint arXiv:2411.00816, 2024.
- Jules White, Quchen Fu, Sam Hays, Michael Sandborn, Carlos Olea, Henry Gilbert, Ashraf Elnashar, Jesse Spencer-Smith, and Douglas C Schmidt. A prompt pattern catalog to enhance prompt engineering with chatgpt. arXiv preprint arXiv:2302.11382, 2023.
- Qing Yun Wu, Gagan Bansal, Jie Yu Zhang, Yiran Wu, Shaokun Zhang, Erkang Zhu, Beibin Li, Li Jiang, Xiaoyun Zhang, and Chi Wang. Autogen: Enabling next-gen LLM applications via multi-agent conversation framework. CoRR, abs/2308.08155, 2023.
- Chengrun Yang, Xuezhi Wang, Yifeng Lu, Hanxiao Liu, Quoc V Le, Denny Zhou, and Xinyun Chen. Large language models as optimizers. 2023. Accessed on, 1, 2023.
- Xu Yang, Haotian Chen, Wenjun Feng, Haoxue Wang, Zeqi Ye, Xinjie Shen, Xiao Yang, Shizhao Sun, Weiqing Liu, and Jiang Bian. Collaborative evolving strategy for automatic data-centric development. arXiv preprint arXiv:2407.18690, 2024.
- Shun Yu Yao, Jeffrey Zhao, Dian Yu, Nan Du, Izhak Shafran, Karthik R. Narasimhan, and Yuan Cao. React: Synergizing reasoning and acting in language models. In *The Eleventh International Conference* on Learning Representations, ICLR 2023, Kigali, Rwanda, May 1-5, 2023. OpenReview.net, 2023.
- Hongbo Zhang, Junying Chen, Feng Jiang, Fei Yu, Zhihong Chen, Guiming Chen, Jianquan Li, Xiangbo Wu, Zhiyi Zhang, Qingying Xiao, Xiang Wan, Benyou Wang, and Haizhou Li. Huatuogpt, towards taming language model to be a doctor. In *Findings of the Association for Computational Linguistics: EMNLP 2023, Singapore, December 6-10, 2023*, pp. 10859–10885. Association for Computational Linguistics, 2023.
- Jiaying Zheng, Qianru Sun, Mengjing Zhang, Chengyu Liu, Qi Su, Lin Zhang, Zhilu Xu, Wenqi Lu, Jessica Ching, Whitney Tang, et al. Noninvasive, microbiome-based diagnosis of inflammatory bowel disease. *Nature Medicine*, pp. 1–13, 2024.
- Juexiao Zhou, Bin Zhang, Xiuying Chen, Haoyang Li, Xiaopeng Xu, Siyuan Chen, and Xin Gao. Automated bioinformatics analysis via autoba. *arXiv preprint arXiv:2309.03242*, 2023.
- Jie Zhu, Jing Xiang Wang, Xin Wang, Mingjing Gao, Bingbing Guo, Miaomiao Gao, Jiarui Liu, Yanqiu Yu, Liang Wang, Weikaixin Kong, et al. Prediction of drug efficacy from transcriptional profiles with deep learning. *Nature biotechnology*, 39(11):1444–1452, 2021.

A DETAILS OF BASELINES IMPLEMENTATIONS

In Section 5.2, due to the NCBI databases' limitations in semantic similarity searches, directly using the user's input objective poses challenges in retrieving relevant papers and datasets. Thus, we provide the naive RAG-based LLM system with unfiltered papers and datasets from our Search module, enabling it to extract relevant datasets and content to generate a comprehensive protocol and corresponding code in a single step.

In Section 5.4, we directly supply the literature to be processed to the three systems, thereby not equipping them with any tools.

In Section 5.5, we equip the three systems with the aforementioned fourth tool. Here, we chunk each report and analysis by parts, rather than using the semantic similarity approach employed for chunking the papers in Section 5.2, and then store them in a vectorized format for the search tool.

We implement all baselines using the AutoGen framework (Wu et al., 2023) and adopt OpenAI's textembedding-ada-002 as the embedding model in RAG applications.

B DETAILS OF RESEARCH OBJECTIVES

Table 9: 8 Research Object	ves Used for End-to-End Automation Experiment.

ID	Research Objective
1	Classification of the Immune Microenvironment and Identification of Key Genes in Liposarcoma Based on Transcriptomics.
2	RNA-seq-based analysis of differences in metabolic characteristics between Well-differentiated and dedif- ferentiated Liposarcoma.
3	Comprehensive analysis of gene expression and immune microenvironment differences between retroperi- toneal and limb liposarcoma.
4	Prognostic and Gene Expression Differences between Well-Differentiated and dedifferentiated Liposar- coma.
5	Differences in molecular expression and microenvironment between primary and recurrent liposarcoma.
6	Study on the recurrence mechanism of liposarcoma based on transcriptome and establishment of a predic- tion model.
7	Key Genes and Pathways for Evaluating the Efficacy of MDM2 Inhibitor Therapy in Liposarcoma.

8 Critical Genes and Pathways Associated with Radiotherapy Sensitivity in Retroperitoneal Well-Differentiated and Dedifferentiated Liposarcoma.

C COST ANALYSIS

Below we illustrate the average number of tokens and the associated costs involved in generating an experimental protocol and its corresponding R code based on specified research targets, conditions, and requirements, using various large language models (LLMs) in Table 12. The process also encompasses the execution and verification of the code. In addition, after investigation, for a biomedical research cycle from the research target to the final dry experimental results, we compared the approximate manual time obtained from our survey with the time consumed by BioResearcher in Table 13.

D COMPARISON OF PROTOCOLS GENERATED BY 4 SYSTEMS.

Figure 10 shows a comparison of a part of the experimental protocols generated by four different systems: **BioResearcher**, Plan-and-execute, React, and Naïve RAG-based LLM. Notably, the protocol produced by **BioResearcher** is both detailed and accurate. In contrast, the protocols generated by the other systems lack essential details, rendering them impractical for implementation.

Table 10: 10 Research Objectives Used in The Evaluation of Search module.

ID	Research Objective
1	Identify populations that are sensitive to immunotherapy for liposarcoma and explore the mechanisms of therapeutic sensitivity to guide the treatment of those whose immune quality is not sensitive.
2	To investigate the expression characteristics of the TBC1D4 activating protein molecule and identify key module genes for preventing the progression of thyroid cancer. Through bioinformatics analysis, elucidate the role of TBC1D4 in thyroid cancer and its regulated gene network to provide new molecular targets and research directions for early prevention and treatment of thyroid cancer.
3	To explore malignant cell characteristics related to microvascular invasion (MVI) in hepatocellular carci- noma (HCC) through multi-omics transcriptomic analysis and develop a machine learning prognostic model based on MVI-related genes.
4	To develop a machine learning classifier based on host immune response mRNA to accurately distinguish between acute viral respiratory infections (viral ARI) and non-viral respiratory infections (non-viral ARI). Identify and validate gene expression characteristics that can aid in clinical diagnosis using host gene expression data from nasal swab samples through a multi-omics analysis framework.
5	To identify preventive biomarkers related to DNA replication in ovarian cancer through gene expression analysis and bioinformatics analysis, particularly focusing on the expression of MCM2 protein and its role in ovarian cancer progression.
6	To analyze coagulation-related genes in hepatocellular carcinoma (HCC) and explore their relationship with the tumor immune microenvironment (TME) and clinical prognosis.
7	To systematically analyze long non-coding RNAs (lncRNAs) related to immune checkpoints (ICP) and explore their functions in cancer, as well as their potential as biomarkers for predicting immune therapy responses and prognosis.
8	To reveal the transcriptional patterns of HER2 through a pan-cancer analysis of HER2 indices, facilitating more precise selection of patients suitable for HER2-targeted therapy.
9	To construct an immune-related gene prognostic index (IRGPI) to predict the prognosis of head and neck squamous cell carcinoma (HNSCC) patients and clarify the molecular and immune characteristics of different HNSCC subgroups defined by IRGPI, as well as the efficacy of immune checkpoint inhibitor (ICI) therapy.
10	To reveal the heterogeneity of T cell exhaustion (TEX) in the tumor microenvironment (TME) of different cancer types, depict the hierarchical functional dysfunction process of T cell exhaustion through pan-cancer analysis, and investigate its association with prognosis and immune therapy efficacy.

ID	Research Objective
1	Analysis of differential expression characteristics of TBC1D4 gene in different stages of thyroid cancer progression.
2	Construction of TBC1D4-related gene co-expression modules and functional annotation.
3	Identification of differentially expressed genes in thyroid-related lesions.
4	Screening of core genes in key modules of thyroid cancer based on LASSO algorithm.
5	Identification of malignant cell subpopulations in hepatocellular carcinoma by single-cell RNA sequencing.
6	Pseudo-time analysis to explore the differentiation trajectory of malignant cells in hepatocellular carcinoma.
7	Exploring the communication pathways of cells related to microvascular invasion in hepatocellular carcinoma based on intercellular communication analysis.
8	Using GO and KEGG pathway analysis to reveal the functional enrichment of MCM2-related differentially expressed genes in ovarian cancer.
9	Analysis of the relationship between the expression level of MCM2 gene in ovarian cancer and clinical prognosis.
10	Analysis of the functional status of CD4+ T cell subsets in rheumatoid arthritis.
11	Analysis of key immune cell type composition characteristics in pancreatic ductal adenocarcinoma immune cell death-related gene subtypes.
12	Analysis of immune checkpoint expression patterns in high and low subtypes of immune cell death-related genes in pancreatic ductal adenocarcinoma.
13	Analysis of tumor microenvironment characteristics of pancreatic ductal adenocarcinoma based on high and low expression subtypes of immune cell death-related genes.
14	Screening of potential anti-tumor drugs based on the expression pattern of ribosome production genes.
15	Identification of ribosome production genes with high-frequency copy number variation in cancer.

 Table 11: 15 Research Objectives Used in The Evaluation of Literature Processing, Experimental Design

 Module, and LLM Reviewers.

Phase	Input Toktens	Output Toktens	GPT-4o-mini	GPT-40-2024-08-06	GPT-40 cost
Search	0.09M	0.02M	0.03\$	0.45\$	0.91\$
Literature Processing	49.62M	1.74M	8.49\$	141.48\$	282.96\$
Design	0.77M	0.06M	0.15\$	2.48\$	4.96\$
Program	61.08M	2.57M	10.70\$	178.39\$	344.07\$
Total	111.55M	4.39M	19.37\$	322.81\$	632.90\$

Table 12: Cost of **BioResearcher**

Table 13: Time comparison between Human and BioResearcher with GPT-40

Phase	Human	BioResearcher
Search	1-3 Weeks	0.37 hours
Literature Processing	1-2 Weeks	5.03 hours
Design	1 Weeks	0.16 hours
Program	4-8 Week	2.6 hours
Total	7-14 Weeks	8.16 hours

~							
Experimental Target: Identification of differentially expressed genes in thyroid-related lesions.							
Experimental Conditions:							
Available Resources: Any publicly available datasets.							
Animal Experiments: All necessary materials are available if required.							
Funding: The total funding for the experiment is 200,000 RMB.							
Computing Resources: Sufficient computing resources are accessible for data analysis.							
BioResearcher: Part 2 Identification of Differentially Expressed Genes Step 1: Implementation details: Begin by performing statistical analysis using the Limma package to identify differentially expressed genes (DEGs) between benign and malignant thyroid lesions. Use the preprocessed datasets GSE165724, GSE266999, and TCGA-THCA, which include both benign and malignant samples. Ensure that the data is normalized using the 'affy' R package and batch effects are removed using the 'sva' package. Construct a design matrix that specifies the conditions for comparison, clearly defining the benign and malignant groups. Fit a linear model to the data using Limma's ImFit function and apply empirical Bayes moderation to the standard errors using the eBayes function. Specify the parameters used for p-value adjustment, such as the method for multiple testing correction. Provide specific commands or functions used in the analysis to enhance replicability. Reference Source: ('7068514': ('Part 1': ['step 3']), '8795894': ('Part 3': ['step 1']), '5084448': {'Part 1': ['step 4']}} Step 2: Implementation details: Apply the criteria for identifying DEGs: a p-value < 0.05 and a log fold change (logFC) > 2 for upregulated genes, and a logFC < -2 for downregulated genes. Adjust these significance thresholds based on the characteristics of the datasets used, ensuring they are appropriate for the specific data distribution and sample size. Document the number of DEGs identified, and categorize them into upregulated and downregulated groups. Provide a brief rationale for the chosen thresholds and any adjustments made, to ensure clarity and reproducibility. Clearly state any modifications made to the original methods or datasets to tailor them to the current research context.							
Step 3: Implementation details: Visualize the identified DEGs using volcano plots to illustrate the distribution of gene expression changes. Use software such as ggplot2 in R to create the plots, highlighting significant genes with color coding—upregulated genes in one color and downregulated genes in another. Set horizontal lines to indicate the p-value threshold and vertical lines for the logFC cutoffs. This visualization helps in quickly identifying the most significant DEGs. Provide a brief explanation of how the visualization aids in understanding the data, and any specific settings used in the plot creation. Include details on the software and parameters used to generate the plots. Reference Source : 8795894 Part 3 step 2							
Plan-and-execute	React						
Part 2 Genes Differentiating Benign from Malignant Thyroid Nodules step 1: Implementation details: RNA Isolation from Tissue Samples: Use TRIzol reagent for RNA extraction from frozen thyroid tissues. Assess RNA integrity through spectrophotometry. Reference Source: {'1867621': {'protocol': [1]}} step 2: Implementation details: Data Normalization and Statistical Analysis: Normalize data using RMA and analyze statistically using Genetraffic UNO. Compare benign and malignant tissue samples to identify differentially expressed genes. Reference Source: {'1867621': {'protocol': [2]}} step 3: Implementation details: Validation of Differentially Expressed Genes: Perform qPCR on selected genes from test set. Use hierarchical clustering for comparison with cytology results. Reference Source: {'1867621': {'protocol': [4]}}	Part 2 Bioinformatics Analysis and Identification of Differentially Expressed Genes step 1: Implementation details: IV. Filtering and Mapping: 1. Remove low-quality reads from sequencing data. 2. Align clean reads to the human genome using MapSplice program. Reference Source: Pubmed ID: XXXXXX step 2: Implementation details: V. Statistical Analysis: 1. Use the DESeq2 package in R for normalization and statistical evaluation. Identify differentially expressed genes based on specific criteria. Reference Source: Pubmed ID: XXXXXX						
Naïve Rag							
Part 2 Differential Expression Analysis step 1: Implementation details: Use the Limma package for analyzing microarray data, setting p-value < 0.05 and logFC > 2 or < -2 as the criteria for identifying DEGs. For RNA-Seq data, use DESeq2 to perform differential expression analysis. Reference Source: {'Differentially Expressed Genes': {'Part 1': [3], 'Part 3': [2]}} step 2: Implementation details: Perform quality control by removing outliers and low-quality samples before conducting the differential expression analysis. Document any normalization and preprocessing steps undertaken. Reference Source: {'Differentially Expressed Genes': {'Part 1': [3], 'Part 2': [2]}} step 3:							
implementation details: Utilize visual analysis tools such as volcano plots and heatmaps to represent DEGs and their expression patterns across sample groups. Reference Source: {'Differentially Expressed Genes': {'Part 6': [2]}}							
L							

Figure 10: A comparison of **BioResearcher**, Plan, and-Execute, React, and Naïve Rag in generating protocols.