# Selfish Evolution: Making Discoveries in Extreme Label Noise with the Help of Overfitting Dynamics

Nima Sedaghat<sup>1,2\*</sup> Tanawan Chatchadanoraset<sup>1,2</sup> Colin Orion Chandler<sup>1,2</sup> Ashish Mahabal<sup>3</sup> Maryam Eslami<sup>4</sup>

<sup>1</sup>Department of Astronomy, University of Washington, Seattle, WA


<sup>2</sup>Raw Data Speaks, Seattle, WA

<sup>3</sup>California Institute of Technology (Caltech), Pasadena, CA

<sup>4</sup>Azad University, Tehran, Iran

## **Abstract**

Motivated by the scarcity of proper labels in an astrophysical application, we have developed a novel technique, called Selfish Evolution, which allows for the detection and correction of corrupted labels in a weakly supervised fashion. Unlike methods based on early stopping, we let the model train on the noisy dataset. Only then do we intervene and allow the model to overfit to individual samples. The "evolution" of the model during this process reveals patterns with enough information about the noisiness of the label, as well as its correct version. We train a secondary network on these spatiotemporal "evolution cubes" to correct potentially corrupted labels. We incorporate the technique in a closed-loop fashion, allowing for automatic convergence towards a mostly clean dataset, without presumptions about the state of the network in which we intervene. We evaluate on the main task of the Supernova-hunting dataset but also demonstrate efficiency on the more standard MNIST dataset.



## 1. Introduction

Deep learning and computer vision techniques have made significant inroads in various domains of science, including astronomy, where they are used to enhance data analysis and discovery processes [6, 7, 30]. In the field of astronomy, one prominent application is the detection of celestial phenomena such as supernovae. By leveraging deep learning models, astronomers can analyze vast amounts of astronomical data efficiently and accurately, facilitating the identification of these explosive events. However, coming up with high-quality ground truth in the target, real domain, is extremely

Figure 1. Capturing the evolution of the model output during individual overfitting processes results in data volumes encapsulating a good amount of information about the presence of label noise, and potentially the noise-free label. Here we depict an exemplar "evolution cube" for a special approach to the task of supernova detection in which labels are 2D images. The third axis, representing the evolution steps, is aligned with the (dis)appearing objects in the above illustration.

more difficult than typical earthly vision applications.

Tackling this issue is of high importance, as the scarcity of

<sup>\*</sup>nimaseda@uw.edu

good labels not only impedes the model's ability to learn and generalize well but also the missed samples in the training set are potentially interesting objects. Specifically, a missed supernova in the training set, apart from contaminating the training process, may mean a missed, important discovery.

The state-of-the-art in the task of supernova detection is an image-generating approach called TransiNet—[29]. The method generates images in which it tries to "paint" the detections on a blank canvas. In practical scenarios, there exists a high number of undetected true objects in the ground truth data, which substantially hinders the training process—[22, 26–28]. Due to the pixel-wise nature of the method, each missed object is virtually more than a single missed object: each pixel belonging to the missed object contributes to training the network on wrong labels.

In this work, we propose a method for detecting *and* recovering these missed discoveries. We cast the problem as one of label noise, where the noise presents itself as a false negative: a supernova that has occurred in the past but has not been discovered yet. We extract subtle information out of the model dynamics while it is overfitting to each sample to get hints about the noisiness of the samples.

Label noise has a wide and well-studied body of literature—[32, 35]. This aspect of machine learning research emphasizes the impact of incorrect labels on model performance, highlighting the need for robust techniques to mitigate its effects. Most existing studies often focus on developing algorithms that can withstand noisy labels, whether it is by dropping bad labels or weighting good labels—[11] and [3]. As a result, a new sub-field under the name Learning with Noisy Labels, LNL, has emerged. The field focuses on the development of models capable of effectively learning from datasets contaminated with label noise.

Research in the area of LNL can be broadly categorized into two main approaches: robust algorithms and noise detection strategies. Robust algorithms are designed to enhance the resilience of the learning process without directly addressing the noise in individual data instances. These methods incorporate specific mechanisms to ensure that neural networks can be trained effectively despite the presence of label noise [10]. Robust algorithms for LNL do not focus on specific noisy instances but rather aim to design specific modules or mechanisms that allow networks to be well-trained despite the presence of label noise. These algorithms often employ techniques such as regularization, loss correction [24], and robust optimization to mitigate the effects of noise on the learning process [37].

On the other hand, noise detection strategies aim at identifying and mitigating the impact of noisy data, thereby facilitating the training of more accurate models [5]. Noise detection methods specifically target the erroneous labels within the dataset. These methods typically involve two stages: noise identification and data cleansing or reweight-

ing. By accurately identifying noisy instances, these strategies enable the exclusion or correction of such data, thereby improving the overall quality of the training dataset [32].

We, on the contrary, focus on the correction of noisy labels after their detection. This is mainly due to the scientific application behind the idea, where each missed object is a potential discovery and valuable.

From another perspective, most of the existing methods focus on typical classification tasks and benchmarks, where the labels (and their respective noise) are of a categorical nature. Das and Sanghavi [8], dos Santos and Izbicki [9] discuss linear regression in the context of Self Distillation, with a look at label noise. However, they do not cover more sophisticated models and/or non-categorical outputs. Ponti et al. [25] focus on tabular data and use training dynamics of Gradient Boosting Decision Trees. Our application involves image generation (pixel-level regression) and is thus substantially different. We also test and show results on typical classification benchmarks and discuss how the original task is different, calling for a relatively more sophisticated technique.

A group of methods that rely on the specific state of the model throughout different stages of training, such as early stopping—[20]. Arpit et al. [4] suggest that DNNs first learn simple patterns and subsequently memorize noisy data. Liu et al. [21] suggest that deep neural networks, when trained on noisy labels, initially fit the data with clean labels during an "early learning" phase and later begin to memorize the data with incorrect labels.

In contrast, we are network-state agnostic. Our method is, by design, able to learn the overfitting profiles, regardless of the stage at which we have stopped the training. This methodological choice is inspired by the fact that, in many real-world scenarios, one is not training a network from scratch, but fine-tuning a network already quite "familiar" with the task at hand. This also allows for the utilization of the technique in a closed-loop multi-cycle configuration, allowing the ecosystem to converge to the right answer.

Many studies have exploited the training dynamics of the models to tackle label noise. Köhler et al. [17] detect noisy label data by analyzing the variations in predictive uncertainty distributions of a DNN between clean and noisy datasets. They use heuristically set rules to interpret the behavior of the curves, in their no-ground-truth setting. Jia et al. [13] explore training dynamics by training an LSTM, emphasizing the detection of label noise. While they highlight the idea of correction, they do not present a concrete correction algorithm.

Tanaka et al. [34] addresses the problem in the semisupervised learning context, where one knows which data is labeled or not and only needs to assign pseudo-labels to unlabeled data. Zhuo et al. [38] address the problem of noisy labels in the context of domain adaptation, by sample selection and reweighting.

MentorNet [14], Co-teaching [12], Co-teaching+ [36] all use dual network architectures in which the two networks interact with each other during the training. They essentially focus on the (dis)agreements of the losses of the two networks for implicit sample selection. None of these focuses on the correction of the corrupted labels. Shi et al. [31] study the application of label noise detection in pediatric heart transplantation and rare disease detection.

Dataset Cartography [33] uses training dynamics to characterize and diagnose datasets for natural language processing classification tasks. They leverage two main measures derived from training dynamics - confidence (mean probability of true label) and variability (standard deviation of true label probability) - to plot instances on a 2D map, revealing regions of easy-to-learn, hard-to-learn, and ambiguous examples. Their idea is quite close to the underlying concept of our method. However, our method does not need to capture the training dynamics of the network from scratch and starts capturing "evolution history" off a pre-trained state. Moreover, we do not stop at the detection of the label noise but emphasize correcting each of the erroneous labels as valuable elements of our special application.

#### **Our contributions**

- We use overfitting dynamics instead of training dynamics.
- We prioritize noisy label correction as a main objective.
- We are network state-agnostic: we do not assume any network states (early stopping, fully trained, etc.).
- We address label noise in image-like labels—the literature is almost always classification.

## 2. Problem formulation

Assume our dataset consists of two parts: a small 'gold subset' with clean labels,  $\mathcal{G}$ , and a larger main subset,  $\mathcal{D}$ , with possibly noised labels. For problem formulation, we proceed with  $\mathcal{D}$  alone and come back to  $\mathcal{G}$  for elaboration of the method in the next section.

Let  $\mathcal{D} = \{(\mathbf{x}_i, \tilde{y}_i)\}_{i=1}^N$  denote the dataset, where  $\mathbf{x}_i \in \mathbb{R}^d$  is the *i*-th input feature vector and  $\tilde{y}_i \in \mathcal{Y}$  is the corresponding noisy label. In this paper, the label space  $\mathcal{Y}$  is kept as flexible as possible.  $\tilde{y}_i$  is a sample from the noisy labels, which may not reflect the true underlying labels  $y_i^*$ .

Label noise is often represented by  $P(\tilde{y}_i \mid y_i^*)$ : the probability of observing  $\tilde{y}_i$  given the true label  $y_i^*$ . A common model, in typical classification tasks, is the symmetric noise model where

$$P(\tilde{y}_i = y_i^* \mid y_i^*) = 1 - \eta \tag{1}$$

and

$$P(\tilde{y}_i \neq y_i^* \mid y_i^*) = \frac{\eta}{C - 1} \quad \forall \tilde{y}_i \left( \tilde{y}_i \neq y_i^* \right)$$
 (2)

with  $\eta \in [0,1)$  representing the noise level and C the number of classes. To keep the formulation as general as possible, we follow the same "instance-independent" formulation of label noise without any further assumptions, even though in the experiments we showcase the applicability of our method on datasets with more specific types of label noise too.

Let  $f(\mathbf{x}; \theta)$  be the deep neural network model parameterized by  $\theta$ , which maps an input  $\mathbf{x}$  to an output  $\hat{y} = f(\mathbf{x}; \theta)$ . The loss function, which can be applied to the entire training dataset or individual mini-batches, is defined as follows:

$$\mathcal{L}(\theta) = \frac{1}{N} \sum_{i=1}^{N} \ell(f(\mathbf{x}_i; \theta), \tilde{y}_i),$$

where  $\ell(\hat{y}, \tilde{y})$  denotes a chosen loss function that measures the discrepancy between the predicted label  $\hat{y}$  and the noisy label  $\tilde{y}$ , and N represents the total count of samples in the dataset or mini-batch.

### 3. Selfish Evolution: the method

**Step 1 – Initial training:** The model  $f(\mathbf{x}; \theta)$  is trained on the main, noisy dataset  $\mathcal{D}$  for an arbitrary number of epochs:

$$\theta = \arg\min_{\theta} \mathcal{L}(\theta; x, \tilde{y}).$$

Let us refer to the intermittent state of the network after the interruption as  $\dot{\theta}$ 

**Step 2 – Overfitting and evolution:** In this step, we resume training the model off  $\theta$ , but continue training only on an individual sample to overfit. Mathematically, this can be expressed as:

$$\hat{\theta} = \arg\min_{\theta} \mathcal{L}(\theta; x_i, \tilde{y_i}) \tag{3}$$

which at each epoch (which consists of a single iteration), can be stated as:

$$\theta_i^t = \text{update}(\theta_i^{t-1}, \mathbf{x}_i, \tilde{y}_i), \quad t = 1, \dots, T, \tag{4}$$

$$y_i^t = f(\mathbf{x}_i; \theta_i^t), \quad t = 1, \dots, T$$
 (5)

where T is the number of overfitting steps (epochs), and  $\theta_i^t$  represents the model parameters at step t for sample i. This allows us to capture the "evolution" dynamics of the model:

$$\mathcal{E}_i = \{y_i^t\}_{t=1}^T \tag{6}$$

In our specific application where the labels are image-like tensors,  $\mathcal{E}_i$  are spatiotemporal, 3-D tensors and so are called "evolution cubes".

We repeat the same overfitting process of this step for each of the samples in the subset at hand, indexed by i. For each sample, we restart off the  $\theta$  state.

As we will show in the experiments, one can use a more generalized version of this step, where the overfitting target is not just a single sample, but a whole mini-batch, or a combination of them.

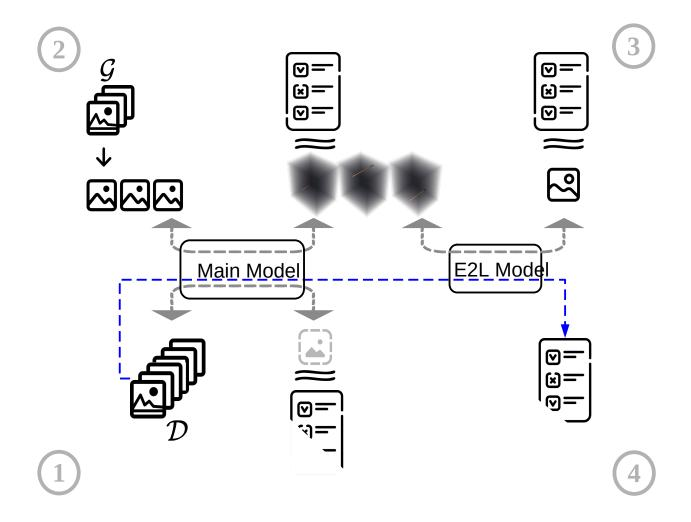


Figure 2. Illustration of various stages of a complete super-epoch. At step 1 (bottom left), the main model is trained on the training subset  $\mathcal{D}$  with the original noised labels. In step 2 (top left), individual samples from the gold subset  $\mathcal{G}$  are used to train the model to generate evolution cubes. During step 3 (top right), the E2L model is trained from scratch to learn to map evolution cubes of this super-epoch to clean labels. Finally, at step 4 (dashed blue arrow), the main subset  $\mathcal{D}$  is passed through the main and E2L models to give a cleaned-up version of the labels – evolution cubes are generated on the fly.




Figure 3. Image-based redefinition of the task of supernova detection. On the left, two images of the same region of the sky are passed to the network, and the output is defined as an image of the same size, containing only the reconstructed desired object [29]

Step 3 – Training of the Evolution-to-Label model: We train a secondary network  $g(\mathcal{E};\phi)$  parameterized by  $\phi$  on these evolution cubes to detect and correct corrupted labels:

$$\phi^* = \arg\min_{\phi} \ell(g(\mathcal{E}_i; \phi), y_i^*),$$

where  $y_i^*$  are the true labels (or high-confidence corrected labels).

# 3.1. Closed Loop Correction

The trained secondary network, "Evolution-to-Label", maps the cubes, generated based on the current version of the labels, to a new set of labels—hopefully cleaner. We can optionally iterate the process in a closed-loop fashion, aiming for a mostly clean dataset:

$$\tilde{y}_i^{(k+1)} = g(\mathcal{E}_i; \phi^{(k)}),$$

where k is the iteration index. We use this iteration scheme in some of the simpler experiments of the next section, where each cycle is referred to as a "super-epoch".

# 4. Experiments

# 4.1. Supernova detection

Image-based supernova hunting is a pivotal task in astronomy. The de-facto way is to collect images of the same region of the sky, register, and co-add (average) them to get a template image. Then upon capturing each new image, a subtraction is performed, followed by noise removal, detection, etc.

Sedaghat and Mahabal [29] redefine the task as an image generation task in which the output contains only the image of the supernova and nothing else - Fig. 3. ML-wise, it is close to the task of segmentation, in the sense that we essentially assign the value zero to pixels corresponding to unwanted objects. However, it is not just segmentation in the sense that the pixel values are not typical categorical values, but rather continuous scalars. It is also not a simple pixellevel regression task, in the sense that spatial coherence is important, especially in the presence of a supernova, where the shape needs to be preserved. The pixel values, at least in the original implementation of the method, represent the exact 'flux' values of an ideally subtracted supernova. All these make it a spatiotemporal regression task. Something not often considered in typical label-noise research. In the below experiments, for the sake of comparability, we normalize all the target amplitudes, such that the idea output becomes a mere localization heat map.

#### 4.1.1. Data

We use data from the Dark Energy Science Collaboration (DESC) DC2 dataset: a simulated dataset covering a wide range of astrophysical phenomena with realistic simulations of the sky, containing billions of galaxies over a large area of the sky [1, 2]. Our dataset consists of 3712 cutouts of size  $256 \times 256$  randomly centered around 373 unique supernovae. The relatively low number of images is, in part, chosen on purpose to emulate the challenging conditions of lack of labeled data in real-world astrophysical applications.

We carefully split the dataset to prevent any object from leaking across subsets, resulting in  $3205\ train$  images and  $507\ gold$  samples. We also created several label-noised versions of the ground truth images: 20%, 50%, and 100% noise.

#### 4.1.2. Initial training

We use the exact same non-probabilistic, encoder-decoder architecture, as introduced in the original work of Sedaghat and Mahabal [29], to train the model on our training subset. We use a solver based on the ADAM optimizer [16] and with an initial learning rate of 1e-4.

#### 4.1.3. Evolution

We use a mixed overfitting strategy to induce a race condition in the model dynamics: the model is pushed to overfit to a single clean mini-batch for the first half of the process. Then we switch the overfitting target to the single target label. The implementation consists of the below steps:

- Initialize the main model with pre-trained weights.
- Pick one sample from the dataset (depending on the stage we are in)—the 'Selfish Sample' hereafter.
- Pick a random batch from the clean dataset—the 'Support Batch' hereafter.
- Initialize an empty cube.
- Continue training the model with the support batch, for a predefined number of epochs.
- Infer on the Selfish Sample at the end of each epoch and append the output to the evolution cube.
- Switch to training of the model with the Selfish Sample for a predefined number of epochs.
- Infer on the Selfish Sample at the end of each epoch and append the output to the evolution cube.
- Start over includes reinitialization of the model with the pre-trained weights.

The last item is particularly important, since we want to capture comparable dynamics for each of the samples in the dataset, off of a fixed model state. Also note that throughout the evolution process, regardless of which half we are in, there is only a single mini-batch involved. Therefore each epoch corresponds to a single iteration. When we are using the support batch, though, we need one extra forward pass with the Selfish Sample.

We use an ADAM solver [16] with the parameters mentioned in Tab. 2. The subtle difference between the two sections is due to the different behaviors we expect from the network: during tuning with the support batch, we want the gradients not to deviate too much from their last state, with the hope that in case of a noisy label, the model can lean towards the clean answer. In the second half, though, we want to allow the model to try to overfit to the 'Selfish Sample'—[15, 23].

For this experiment, we set the number of evolution epochs,  $N_e$ , to 60.

#### 4.1.4. Denoising

For denoising, we do not separate the tasks of noise detection and correction. These steps take place implicitly and in conjunction with each other when we train a secondary model that directly maps the evolution cubes to clean labels;

<sup>&</sup>lt;sup>1</sup>A proxy of the apparent brightness of the object.




Figure 4. Results of denoising on one exemplar pair of inputs. The top row is the full image crop, while in the second row, we zoom in to have a clearer view of the target object. "noised target" is the blank target we have trained the primary network on. "denoised target" is the output of our algorithm, where the correct truth label is recovered.

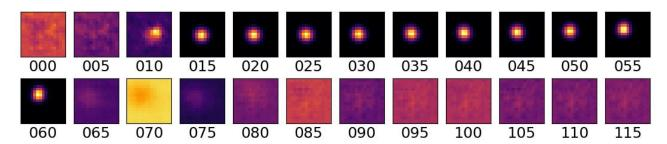


Figure 5. Exemplar illustration of a down-sampled, unrolled, evolution cube. The first half (top row) is the first half of the evolution, where the network tries to overfit the support batch. In the second half, overfitting happens towards the single noised target. The race between the two overfitting schemes reveals subtle information about the clean label, which is exploited by our E2L model later on.

Table 1. Noise correction quantitative results – supernova detection

Variant	Init. Clean Labels (%)	Clean-Denoised Sim. (cosine,%)	Clean-Denoised Sim. Hard. (%)	Discovered objects
Baseline (full)	20.0	68.1	73.0	-
Selfish Evolution (full)	20.0	75.6	82.7	-
Baseline (500)	50.0	8.9	0.0	0
Selfish Evolution (500)	50.0	13.4	8.4	10
Baseline (full)	50.0	9.1	4.7	7
Selfish Evolution (full)	50.0	31.8	50.1	817

Hyperparameter	Support	Selfish
Learning Rate $(\alpha)$	1e-4	1e-4
Weight Decay	0.1	0
$\beta_1$	0.99	0.9
$\beta_2$	0.999	0.999

Table 2. Solver parameters used for the two parts of the evolution.

we refer to this model as the Evolution-to-Label mapper, or  ${\tt E2L}$  in short.

Practically speaking, although the input data to E2L is a sequence in nature, it also matches the input to the main model – it is only deeper. Therefore, given that the expected

output is exactly of the same type, and to keep homogeneity in our implementations, we use the same architecture for  $\mathbb{E}2\mathbb{L}$  – noting that a sequence-based model, like an RNN, may well replace our implementation.

Moreover, since the number of gold samples, whose cubes are used for training of E2L, is too small, we use a 'thinner' version of TransiNet with only half of the output channels in each hidden layer to avoid overfitting. We also use other regular measures such as image flipping (with a 50% chance in each image dimension) and shifting (with a uniform probability between 0 and 20 pixels in each image dimension) during training.

E2L is trained on the evolution cubes obtained from the

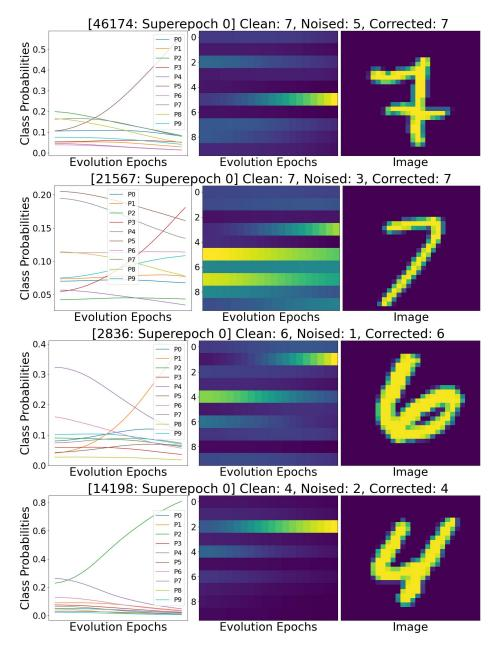


Figure 6. (left) Evolution histories of some exemplar noised samples in MNIST training set. (middle) Image-like presentation of the evolution histories. (right) The input images. Note how the clean label is not immediately distinguishable in the evolution patterns of the likelihoods—what our E2L model manages to exploit for inferring the clean label.

gold dataset. It is indeed trained on a combination of two versions of it: cubes from the clean version, and cubes from a 100% noised version. This way we try to maximize the types of the evolutions E2L sees, even those that do not need to be corrected!

#### **4.1.5.** Results

We pass the evolution cubes through the E2L network and infer estimates for the corrected labels. We define and compute multiple evaluation metrics:

- a soft similarity metric: simple cosine distance between clean and denoised.
- a hard similarity metric: thresholded version of the soft similarity metric.
- Discovery rate/count: the number of recovered objects (above threshold).

As stated throughout the paper, our main objective is *label noise correction*. Therefore, unlike many studies, we do not evaluate the performance on a clean validation set, but

directly on the training set. Tab. 1 summarizes the quantitative results. We ran several experiments with various noise levels and hyperparameters, but only bring the three main representative ones in the table. 'Baseline' is the output of the primary network, directly trained on the noised dataset—no correction. The setup designated by '500' is one in which we set extremely hard conditions by only using the first 500 samples from the training set. In contrast, in the 'full' version, we used all the training samples. We recovered 817 supernovae that were previously missed!

Figures 4 and 5 depict how the evolution cube and the corrected label look like in an exemplar case.

# 4.2. Standard image classification—MNIST

We test our method on MNIST [19], mainly to illustrate the underlying mechanisms of our proposed method, in a more manageable application. We prepare three datasets by modifying the labels of the MNIST dataset: (1) the clean dataset identical to the original MNIST dataset, (2) the noised dataset whose 80% of its labels have been randomly changed, and (3) the noised dataset whose all of the labels have been randomly altered. We then separate the 60,000 images of the train MNIST dataset into two groups, the first 51,000 being the training set and the last 9,000 images being the gold set.

We use the train set of the partially noised dataset to train the primary network, after which we feed each image in the gold set into the model individually. In other words, we continue training the trained primary model using only a single image from the gold set. For each forward pass in a single iteration, we record the output. At the end of the training, we obtain an evolution history, i.e., a temporal strip (i.e., cube) of the likelihood of the prediction over iterations. We then reset the primary model to its original state before we fed another image from the gold set. The procedure is repeated for every image in the set. Thus, we obtain another dataset consisting of evolution histories corresponding to each image in the gold set. In this step, this procedure is performed for (1) the gold clean subset, and (2) the gold noisy subset. Thus, we obtained two sets of evolution histories.

In Figure 6, we can see the class probability corresponding to the noised label increases over the iterations. For example, the image index 46174 has a clean label of "7" and a noised label of "5." Over the iterations, the model predicts that the image is "5" as we assigned its noised label to be "5" although it initially predicted that "2" is most likely in the first iteration.

The gold evolution histories are combined and fed into the secondary network (E2L). Instead of images and their corresponding labels, the dataset is the evolution history, and the target is the *clean* label of the original image of the evolution history. The gold clean evolution histories can be fed into the model directly. However, in gold noisy evolution histories, the noised labels were corrected before being fed into the model.

After training the E2L model, we evolved the *train* subset of the MNIST train set (i.e., the 51,000 images with partially noised labels) and obtained their evolution histories. Then, we fed these train subset evolution histories into the trained E2L model. The output of this stage would be used to update the original noised dataset from the first step.

The two models we utilized in this MNIST experiment are LeNet[19]. This LeNet model consists of 2 CONV-RELU-POOL layers, 2 fully connected layers, and one softmax.

The results on MNIST are shown in Table 3. We ran experiments on 50% and 80% noised datasets. The results consist of 10-super-epoch runs and 1-super-epoch runs in comparison with baselines. Our baseline is the performance of the primary model itself. Additionally, we also include the performance of the Co-teaching algorithm for comparison purposes. Note though that this method is originally evaluated on a clean validation set. For us to be able to make a fair comparison, we ran the noisy training set through the final version of the trained model. Even though Co-teaching uses a much larger network architecture, we still perform on par.

## 5. Discussion and future work

We introduced the novel idea of detecting and correcting noisy labels based on overfitting dynamics. Apart from its novelty, the proposed method helped us recover (discover) more than fifty percent of the missed supernovae in an exemplar dataset, which is beyond significant in the field of astronomy. We make the source code and the supernova dataset available to the public upon acceptance of the paper. Furthermore, the method has the potential for utilization in domain-adaptation scenarios: a dataset from another domain with all-blank labels is a perfect fit for the algorithm. Although we were focused on the specific task, we showcased the efficiency of the method on the rather typical classification task. We showed that the mere use of the 'Selfish' part of the evolution suffices in the case of this simple task. We bring the results of the same experiments on the CIFAR [18] dataset in the supplementary material.

Table 3. Noise correction quantitative results – MNIST

Variant	Init. Noise Levels (%)	Clean Percentage (%)	Final Noise Levels (%)	Learnable Parameters
Baseline	50.0	91.3	8.7	431,080
Selfish Evolution (1 super-epoch)	50.0	89.7	10.3	431,080
Selfish Evolution (10 super-epochs)	50.0	93.9	6.1	431,080
Baseline	80.0	58.7	41.3	431,080
Selfish Evolution (1 super-epoch)	80.0	63.6	36.4	431,080
Selfish Evolution (10 super-epochs)	80.0	78.8	21.2	431,080
Co-teaching	80.0	78.3	21.7	4,432,266

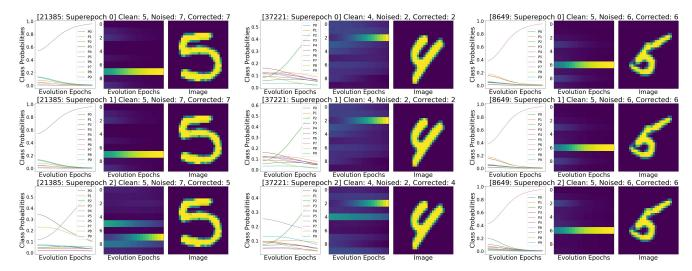


Figure 7. Exemplar evolution histories of noised data points in the MNIST train set. The first and second columns show that the labels are corrected only after a few iterations. The third column shows a failed example.

# References

- [1] Bela Abolfathi, David Alonso, Robert Armstrong, Éric Aubourg, Humna Awan, Yadu N Babuji, Franz Erik Bauer, Rachel Bean, George Beckett, Rahul Biswas, et al. The lsst desc dc2 simulated sky survey. *The Astrophysical Journal Supplement Series*, 253(1):31, 2021. 5
- [2] Bela Abolfathi, Robert Armstrong, Humna Awan, Yadu N Babuji, Franz Erik Bauer, George Beckett, Rahul Biswas, Joanne R Bogart, Dominique Boutigny, Kyle Chard, et al. Desc dc2 data release note. *arXiv* preprint arXiv:2101.04855, 2021. 5
- [3] Gorkem Algan and Ilkay Ulusoy. Image classification with deep learning in the presence of noisy labels: A survey. *Knowl. Based Syst.*, 215:106771, 2019. 2
- [4] Devansh Arpit, Stanisław Jastrzębski, Nicolas Ballas, David Krueger, Emmanuel Bengio, Maxinder S Kanwal, Tegan Maharaj, Asja Fischer, Aaron Courville, Yoshua Bengio, et al. A closer look at memorization in deep networks. In *International conference on machine*

- learning, pages 233–242. PMLR, 2017. 2
- [5] Carla E Brodley and Mark A Friedl. Identifying mislabeled training data. *Journal of artificial intelligence* research, 11:131–167, 1999. 2
- [6] Colin Orion Chandler, Nima Sedaghat, William J Oldroyd, Chadwick A Trujillo, William A Burris, Henry H Hsieh, Jay K Kueny, Kennedy A Farrell, Jarod A DeSpain, Mark Jesus Mendoza Magbanua, et al. Ai-enhanced citizen science discovery of an active asteroid:(410590) 2008 gb140. Research Notes of the AAS, 8(2):50, 2024. 1
- [7] Colin Orion Chandler, Chadwick A Trujillo, William J Oldroyd, Jay K Kueny, William A Burris, Henry H Hsieh, Jarod A DeSpain, Nima Sedaghat, Scott S Sheppard, Kennedy A Farrell, et al. The active asteroids citizen science program: Overview and first results. The Astronomical Journal, 167(4):156, 2024. 1
- [8] Rudrajit Das and Sujay Sanghavi. Understanding self-distillation in the presence of label noise. *ArXiv*, abs/2301.13304, 2023. 2
- [9] Milene Regina dos Santos and Rafael Izbicki.

- Expertise-based weighting for regression models with noisy labels. *ArXiv*, abs/2305.07430, 2023. 2
- [10] Benoît Frenay and Michel Verleysen. Classification in the presence of label noise: a survey. *IEEE transactions on neural networks and learning systems*, 25(5):845–869, 2013. 2
- [11] Benoît Frénay and Michel Verleysen. Classification in the presence of label noise: A survey. *IEEE Transactions on Neural Networks and Learning Systems*, 25: 845–869, 2014. 2
- [12] Bo Han, Quanming Yao, Xingrui Yu, Gang Niu, Miao Xu, Weihua Hu, Ivor Wai-Hung Tsang, and Masashi Sugiyama. Co-teaching: Robust training of deep neural networks with extremely noisy labels. In *Neural Information Processing Systems*, 2018. 3
- [13] Qingrui Jia, Xuhong Li, Lei Yu, Jiang Bian, Penghao Zhao, Shupeng Li, Haoyi Xiong, and Dejing Dou. Learning from training dynamics: Identifying mislabeled data beyond manually designed features. *ArXiv*, abs/2212.09321, 2022. 2
- [14] Lu Jiang, Zhengyuan Zhou, Thomas Leung, Li-Jia Li, and Li Fei-Fei. Mentornet: Learning data-driven curriculum for very deep neural networks on corrupted labels. In *International Conference on Machine Learn*ing, 2017. 3
- [15] Nitish Shirish Keskar and Richard Socher. Improving generalization performance by switching from adam to sgd. *arXiv preprint arXiv:1712.07628*, 2017. 5
- [16] Diederik P Kingma and Jimmy Ba. Adam: A method for stochastic optimization. *arXiv preprint arXiv:1412.6980*, 2014. 5
- [17] Jan M Köhler, Maximilian Autenrieth, and William H Beluch. Uncertainty based detection and relabeling of noisy image labels. In *CVPR workshops*, pages 33–37, 2019. 2
- [18] Alex Krizhevsky and Geoffrey Hinton. Learning multiple layers of features from tiny images. Technical report, University of Toronto, 2009. 8
- [19] Yann LeCun and Corinna Cortes. Mnist handwritten digit database, 2010. URL http://yann.lecun.com/exdb/mnist. 8
- [20] Mingchen Li, Mahdi Soltanolkotabi, and Samet Oymak. Gradient descent with early stopping is provably robust to label noise for overparameterized neural networks. *ArXiv*, abs/1903.11680, 2019. 2
- [21] Sheng Liu, Jonathan Niles-Weed, Narges Razavian, and Carlos Fernandez-Granda. Early-learning regularization prevents memorization of noisy labels. *Advances in neural information processing systems*, 33: 20331–20342, 2020. 2
- [22] Ashish Mahabal, Umaa Rebbapragada, Richard Walters, Frank J Masci, Nadejda Blagorodnova, Jan van Roestel, Quan-Zhi Ye, Rahul Biswas, Kevin Burdge,

- Chan-Kao Chang, et al. Machine learning for the zwicky transient facility. *Publications of the Astronomical Society of the Pacific*, 131(997):038002, 2019.
- [23] M Mohammadi, A Mohammadpour, and H Ogata. Towards theoretically understanding why sgd. In Proceedings of the Conference on Neural Information Processing Systems, 2020. 5
- [24] Giorgio Patrini, Alessandro Rozza, Aditya Krishna Menon, Richard Nock, and Lizhen Qu. Making deep neural networks robust to label noise: A loss correction approach. 2017 IEEE Conference on Computer Vision and Pattern Recognition (CVPR), pages 2233–2241, 2016. 2
- [25] Moacir Antonelli Ponti, Lucas de Angelis Oliveira, Juan Mart'in Rom'an, and Luis Argerich. Improving data quality with training dynamics of gradient boosting decision trees. *ArXiv*, abs/2210.11327, 2022. 2
- [26] Nima Sedaghat. Deep learning approach to real-bogus classification for lsst alert production. DMTN 216, LSST Data Management, Jul 2023. URL https://dmtn-216.lsst.io/. Version 2023-07-10. 2
- [27] Nima Sedaghat. Report on the performance of image differencing from the perspective of the learning-based classifier task. DMTN 274, LSST, October 2023. URL https://dmtn-274.lsst.io/DMTN-274.pdf.
- [28] Nima Sedaghat. Real-bogus classifier status report. DMTN 272, LSST, April 2024. URL https://dmtn-272.lsst.io/DMTN-272.pdf. 2
- [29] Nima Sedaghat and Ashish Mahabal. Effective image differencing with convolutional neural networks for real-time transient hunting. *Monthly Notices of the Royal Astronomical Society*, 476(4):5365–5376, 2018. 2, 4, 5
- [30] Nima Sedaghat, Colin Orion Chandler, William J Oldroyd, Chadwick A Trujillo, William A Burris, Henry H Hsieh, Jay K Kueny, Kennedy A Farrell, Jarod A DeSpain, Mark Jesus Mendoza Magbanua, et al. 2016 uu121: An active asteroid discovery via aienhanced citizen science. Research Notes of the AAS, 8(2):51, 2024. 1
- [31] Wenqi Shi, Benoit Louis Marteau, Felipe Giuste, and May Dongmei Wang. Choice over effort: Mapping and diagnosing augmented whole slide image datasets with training dynamics. In *Proceedings of the 14th ACM International Conference on Bioinformatics, Computational Biology, and Health Informatics*, pages 1–6, 2023. 3
- [32] Hwanjun Song, Minseok Kim, Dongmin Park, Yooju Shin, and Jae-Gil Lee. Learning from noisy labels with deep neural networks: A survey. *IEEE transactions on neural networks and learning systems*, 2022. 2

- [33] Swabha Swayamdipta, Roy Schwartz, Nicholas Lourie, Yizhong Wang, Hannaneh Hajishirzi, Noah A. Smith, and Yejin Choi. Dataset cartography: Mapping and diagnosing datasets with training dynamics. In *Conference on Empirical Methods in Natural Language Processing*, 2020. 3
- [34] Daiki Tanaka, Daiki Ikami, Toshihiko Yamasaki, and Kiyoharu Aizawa. Joint optimization framework for learning with noisy labels. In *Proceedings of the IEEE conference on computer vision and pattern recognition*, pages 5552–5560, 2018. 2
- [35] Jiaheng Wei, Zhaowei Zhu, Hao Cheng, Tongliang Liu, Gang Niu, and Yang Liu. Learning with noisy labels revisited: A study using real-world human annotations. *ArXiv*, abs/2110.12088, 2021. 2
- [36] Xingrui Yu, Bo Han, Jiangchao Yao, Gang Niu, Ivor Wai-Hung Tsang, and Masashi Sugiyama. How does disagreement help generalization against label corruption? In *International Conference on Machine Learn*ing, 2019. 3
- [37] Zhilu Zhang and Mert R Sabuncu. Generalized cross entropy loss for training deep neural networks with noisy labels. In *Advances in neural information processing systems*, pages 8778–8788, 2018. 2
- [38] Junbao Zhuo, Shuhui Wang, and Qingming Huang. Uncertainty modeling for robust domain adaptation under noisy environments. *IEEE Transactions on Multimedia*, 2022. 2