Boosted Dark Matter Driven by Cosmic Rays and Diffuse Supernova Neutrinos

Dilip Kumar Ghosh $^{\scriptsize \bigcirc}$,1,* Tushar Gupta $^{\scriptsize \bigcirc}$,2,† Matti Heikinheimo $^{\scriptsize \bigcirc}$,2,‡ Katri Huitu $^{\scriptsize \bigcirc}$,2,§ and Sk Jeesun $^{\scriptsize \bigcirc}$ 1,¶

¹School of Physical Sciences, Indian Association for the Cultivation of Science, 2A & 2B Raja S.C. Mullick Road, Kolkata 700032, India ²Department of Physics, and Helsinki Institute of Physics, University of Helsinki, P.O. Box 64, 00014 Helsinki, Finland

Abstract

Direct detection of light dark matter can be significantly enhanced by up-scattering of dark matter with energetic particles in the cosmic ambient. This boosted dark matter flux can reach kinetic energies up to tens of MeV, while the typical kinetic energies of GeV mass dark matter particles in the Milky Way halo are of the order of keV. Dark matter boosted by energetic diffuse supernova background neutrinos can be detected only through nuclear or electron scattering in ground-based detectors requiring a non-zero interaction of dark matter with nucleon or electron, in addition to its interaction with neutrino. However, in the presence of dark matter-nucleon (electron) interaction, the scattering of dark matter with cosmic rays is unavoidable. Thus, we consider boosted dark matter resulting from diffuse supernova neutrinos as well as cosmic protons (electrons) considering both energy-dependent and energy-independent scattering cross-sections between dark matter and standard model particles. We explore this scenario in dark matter direct detection detectors such as XENONnT and neutrino detectors like Super-Kamiokande.

^{*}Electronic address: tpdkg@iacs.res.in

[†]Electronic address: tushar.gupta@helsinki.fi

[‡]Electronic address: matti.heikinheimo@helsinki.fi

 $[\]$ Electronic address: katri.huitu@helsinki.fi

[¶]Electronic address: skjeesun48@gmail.com

I. INTRODUCTION

The presence of a non-baryonic, non-luminous dark matter (DM) component in our universe has been suggested by numerous astrophysical and cosmological observations [1–4]. The cold DM component in the late universe is also crucially important in the large-scale structure formation [4]. Despite all the observations of DM based on its gravitational interaction, the particle nature of DM remains an intriguing puzzle for both theoretical and experimental particle physics. In general, DM production mechanisms in the early universe require sizeable interaction strength with standard model (SM) particles [5–11]. The possible connection between SM and DM has motivated the community to explore the signature of DM in various direct detection experiments [12–14]. As the solar system moves in the DM halo, the Earth is expected to encounter the DM flux, which may scatter the target particle in the underground detectors producing detectable signals. Scientists are building increasingly sensitive detectors to capture these interactions and unravel the dark matter puzzle. Examples of such experiments include XENONnT [15–17], LUX-ZEPLIN (LZ) [18–20], Panda X-II [21], LUX [22], DEAP-360 [23], DarkSide-50 [24]. Such experiments use liquid inert elements like xenon or argon and consider nucleons or electrons as target particles depending on specific DM scenarios. These experiments have reached the sensitivity to probe cross-sections well below the electro-weak (EW) strength at DM mass $\sim \mathcal{O}(10-100)$ GeV posing a strong question mark on the popular weakly interacting massive particle (WIMP) scenario [13]. Experiments like XENONnT[17] and LZ [18, 20] has excluded DM-nucleon cross-section $\sigma_{\chi n} \gtrsim 10^{-47}~{\rm cm}^2$ at masses around $\sim 30~{\rm GeV}.$

Direct detection of light DM ($M_\chi \lesssim 1$ GeV) is challenging due to the small energy transfer in DM-nucleus scattering. For such a small energy transfer, the recoil energy of the nucleus can be so small that it falls below the threshold of many conventional detectors. Most of the DM detectors are insensitive to energy deposits below $\mathcal{O}(\text{keV})$, and the typical lab-frame velocities of DM particles in the Milky Way (MW) halo are $\mathcal{O}(10^{-3})$ in natural units. This implies non-relativistic kinetic energy $\frac{1}{2}M_\chi v_\chi^2 \sim 10^{-6}M_\chi$ so that DM particles below the GeV scale bound to the MW halo are invisible to these detectors. However, for DM-electron scattering, the existing detectors are sensitive to DM mass $\sim \mathcal{O}(\text{MeV})$ due to comparatively smaller target mass [15]. Despite that, sub-MeV DM remains elusive to electron recoil experiments, requiring new strategies to search for low-mass DM. While there

are many active avenues of development for low-threshold detectors that would be sensitive to much smaller energy deposits (e.g. SuperCDMS [25, 26], CRESST [27]), another possibility for observing light DM in conventional direct detection experiments is the existence of a potential sub-population of DM particles not gravitationally bound to the MW halo, with speeds greatly exceeding those of the halo particles. The presence of high-energy cosmic rays (CR) (protons, electrons, and light nuclei) can be extremely helpful in this regard [28]. As was initially discussed in [29], a fraction of the DM population can be boosted to very high velocities due to DM scattering with energetic particles in the cosmic ambient. These boosted DM (BDM) particles may have sufficient energy to generate recoil energies above the threshold [29]. Since then, several BDM scenarios have been extensively investigated in the literature [29–42]. Severalworks have also explored the BDM signature considering different interactions, like scalar or vector-mediated, for both nuclear recoil [33, 34] and electron recoil [36, 37]. Since only a fraction of the total DM population gets boosted, the most stringent constraints on BDM come from large-size neutrino detectors [33, 34, 36, 37].

Previous works have considered BDM due to CR protons [29, 30, 38–42], cosmic electrons [31, 32, 35–37] and the diffuse supernova neutrino background (DSNB) [43–46] separately. DSNB is the predicted energetic diffuse neutrino flux from supernova core-collapse throughout the evolution of the universe. Although such DSNB has not yet been detected, it is predicted to be isotropic in all three neutrino flavours. DM with non-zero neutrino interaction may also lead to high-energy DM boosted by such DSNB. However, to detect such DSNB-boosted DM, a non-zero interaction of DM with either nucleon or electron is necessary, as the detectors are sensitive to these two recoils only [43–46]. Importantly, a non-zero nucleon (electron) interaction of DM will also lead to DM up-scattering by CR, thus potentially changing the constraints. In this paper, we present combined constraints due to each of these two sources (CR and DSNB), updated with the most recent results from the relevant direct detection experiments. For this, we consider two scenarios of DM: (i) electrophilic DM where DM interacts with electrons and neutrinos; and (ii) nucleophilic DM where DM interacts with nucleons and neutrinos. We then perform a model agnostic analysis of DM recoil signature in experiments like XENONnT and Super Kamiokande considering the DM is boosted by both CR and DSNB. Leveraging on non-observation of any signal events, we put the combined joint constraints on DM neutrino and DM nucleon (electron) cross-sections. The inclusion of a DSNB boost significantly enhances the DM flux, leading to more stringent constraints. Since, considering light mediator for BDM scenario does not exclude any new parameter space [37], we restrict our analysis to heavy mediators only. Furthermore, we discuss the effect of energy-dependent cross-sections, such as heavy scalar and vector mediators, which lead to stronger constraints. The effect of energy-dependent cross-sections with combined CR and DSNB boosted DM has not been performed till today to the best of our knowledge. There are several UV complete models like $L_e - L_\tau$, $B - 3L_\mu$ [47] etc., where such electrophilic or nucleophilic DM models can be constructed. Instead of confining our study to a particular UV complete model, we adopt a model-independent approach. This allows us to explore a broader range of possible DM scenarios, without being limited by the assumptions and predictions of any specific model. By focusing on the phenomenological implications of DM interactions, we aim to derive general constraints that apply to a wide variety of dark matter models.

We organize the paper as follows. In Section II, we discuss the calculations of CR and DSNB boosted DM flux. The possible recoil signatures in detectors have been analysed in Section III. After showing the results in Section IV, we conclude in Section V.

II. BOOSTED DM FROM COSMIC RAYS

This section presents the key assumptions and formalism to obtain the BDM flux. The DM is assumed to be contained in the halo with a Maxwell-Boltzmann velocity distribution with non-relativistic velocity dispersion ($\sigma_{v_{\chi}} \sim 10^{-3}$). These DM particles (χ) will gain much kinetic energy upon scattering with high energy (\sim GeV) cosmic particles. Since the DM velocities are small, one may assume DM to be at rest initially while computing the scattering with high-energy CRs.

A. Cosmic ray scattering

The BDM flux from the collision with cosmic ray particles (either electron (CRe) or proton (CRp)) is given by [29],

$$\frac{d\Phi_{\chi}}{dT_{\chi}} = D_{\text{eff}} \frac{\rho_{\chi}}{M_{\chi}} \int_{T_{i}^{\min}(T_{\chi})}^{\infty} \frac{d\Phi_{i}^{\text{LIS}}}{dT_{i}} \frac{d\sigma_{\chi i}}{dT_{\chi}} dT_{i}, \tag{1}$$

where $\rho_{\chi} = 0.3 \text{ GeV/cm}^3$ is the local DM density, M_{χ} is the DM mass, $\sigma_{\chi i}$ denotes the elastic DM-i scattering cross-section where i stands for e (CRe) and p (CRp). D_{eff} is the effective distance within which the effects of CR particles have been accounted [29, 36, 37] ¹. Though there is uncertainty in D_{eff} , for simplicity, we have taken $D_{\text{eff}} = 1$ kpc to obtain conservative limits [37]. Changing D_{eff} by a factor of few will not change the limits dramatically, as later we will see that the constraints on $\sigma_{\chi i} \propto \sqrt{D_{\text{eff}}}$. The kinetic energy of DM (CR particle i) is depicted by T_{χ} (T_i). T_i^{min} is the minimum kinetic energy required to upscatter a non-relativistic DM to energy T_{χ} and is given by [29, 37],

$$T_i^{\min}(T_{\chi}) = \left(\frac{T_{\chi}}{2} - m_i\right) \left[1 \pm \sqrt{1 + \frac{2T_{\chi}(m_i + M_{\chi})^2}{M_{\chi}(2m_e - T_{\chi})^2}}\right],\tag{2}$$

where $m_i = m_p(m_e)$, for collision with CRp (CRe). Here (+) or (-) sign is applicable when $T_{\chi} > 2m_i$ or $T_{\chi} < 2m_i$, respectively. The remaining key input in Eq. (1) is the local interstellar flux (LIS) of the cosmic particles. The local CR flux is generally obtained in literature by fitting the observations in Voyager [49], Fermi-Lat [50], PAMELA [51], AMS-02 [52] ². For CRe, we use the parametrization used in [37] and the flux $(d\Phi_e/dT_e d\Omega)$ is given by,

$$\frac{d\Phi_e}{dT_e d\Omega} = \begin{cases}
\frac{1.799 \times 10^{44} T_e^{-12.061}}{1 + 2.762 \times 10^{36} T_e^{-9.269} + 3.853 \times 10^{40} T_e^{-10.697}} & \text{if } T_e < 6880 \text{ MeV} \\
3.259 \times 10^{10} T_e^{-3.505} + 3.204 \times 10^5 T_e^{-2.620} & \text{if } T_e \ge 6880 \text{ MeV}
\end{cases}$$
(3)

in units of sr⁻¹m⁻²s⁻¹MeV⁻¹, where T_e is given in MeV. Whereas for the CRp, we use the flux given in [28, 53]. Apart from protons, there is an abundant number of helium nuclei in the CRs, which may also interact with DM if their nuclear interaction is allowed. Hence, in CRp BDM flux, two dominant contributions come from proton and helium nuclei (⁴He). This leads us to explore specific details of the scattering cross-section between dark matter (DM) and cosmic rays (CR). In the rest frame of χ , the energy-independent differential cross-section between CR particle i and χ , as commonly done in the literature, is given

¹ Since the DM density distribution in the Milky Way is well known, the contribution is considered up to a few kpc from the galactic center [48]. Assuming a homogeneous CR flux and performing the line of sight integration up to 1 kpc (10 kpc) leads to $D_{\text{eff}} = 0.998 \text{ kpc}$ (8.02 kpc)[29, 45].

 $^{^{2}}$ See ref.[28] for a detailed review on reproducing CR flux from measurements using propagation packages.

by [29],

$$\frac{d\sigma_{\chi i}}{dT_{\chi}} = \frac{\sigma_{\chi i}}{T_{\chi}^{\text{max}}}, \quad \text{where} \quad T_{\chi}^{\text{max}} = \frac{T_i^2 + 2m_i T_i}{T_i + (m_i + M_{\chi})^2 / (2M_{\chi})}.$$
 (4)

However, this relation is valid for constant amplitudes in non-relativistic limits and the results change in the presence of energy-dependent cross-sections as shown in [37]. This discrepancy leads to a slightly stronger bound for energy-dependent cross-sections for heavy mediators and a weaker bound for light mediators [37]. The energy-dependent differential cross-sections for heavy mediators are given by,

$$\left(\frac{d\sigma_{\chi i}}{dT_{\chi}}\right)_{\text{scal}} = \sigma_{\chi i} \left(\frac{M_{\chi}}{4\mu_{i\chi}^2}\right) \frac{(2M_{\chi} + T_{\chi})(2m_i^2 + M_{\chi}T_{\chi})}{s_{\text{CR}}T_{\chi}^{\text{max}}} \tag{5}$$

$$\left(\frac{dT_{\chi}}{dT_{\chi}}\right)_{\text{scal}} = \sigma_{\chi i} \left(\frac{4\mu_{i\chi}^{2}}{2\mu_{i\chi}^{2}}\right) \frac{s_{\text{CR}}T_{\chi}^{\text{max}}}{(2M_{\chi}(m_{i}+T_{i})^{2}-T_{\chi}((m_{i}+M_{\chi})^{2}+2M_{\chi}T_{e})+M_{\chi}T_{\chi}^{2})}{s_{\text{CR}}T_{\chi}^{\text{max}}}, \quad (6)$$

where the first (second) one describes the heavy scalar (vector) mediated $\chi - i$ interaction. s_{CR} signifies the center of momentum energy of $\chi - i$ collisions, whereas $\mu_{i\chi}$ is the reduced mass of $\chi - i$ system.

Eqs. (4) and (6) straightforwardly applies for $\chi - e$ scattering with the obvious replacements. In contrast to the $\chi - e$ scattering, one has to include the scattering form factor $G_i^2(q^2)$ for DM-nucleon interactions, where q is the momentum transfer $(q^2 = 2M_\chi T_\chi)$. Thus for CRp boosted scenario, the DM flux is obtained from Eq. (1) multiplied with an additional factor of $G_i^2(q^2)$ using cross-sections computed in point-like limit [29]. For simplicity, we consider the dipole form factor,

$$G_i(q^2) = \frac{1}{(1 + \Lambda_i^2)^2},$$
 (7)

where, we take $\Lambda_p = 770$ MeV ($\Lambda_{\rm He} = 410$ MeV) for proton (⁴He) [29, 38, 54]. We further simplify the scenario assuming that, for spin-independent scattering, DM couples with protons and neutrons with similar strength ($\sigma_{\chi p} = \sigma_{\chi n}$). Hence, the total cross-section can be taken as $\sim A^2 \sigma_{\chi n} (\mu_{\chi n}/\mu_{\chi N})^2$ for χ -He scattering, where $\mu_{\chi N}$ is DM-nucleus reduced mass. Throughout this work, we assume that DM couples to either electrons or nucleons. Analysis of the situation where both cross-sections are relevant will be reported in our future work.

B. Diffuse Supernova neutrino background scattering

So far we have discussed DM having nuclear or electronic interactions. On the other hand, if one allows DM to couple with neutrinos (ν), the DSNB constituting an abundant neutrino flux with energy $\lesssim 100$ MeV can significantly enhance the DM kinetic energy [44, 55]. Thus, while computing the BDM flux, the contributions from neutrino interactions should also be explored. The theoretical prediction for the DSNB flux from the core-collapse supernova events for each flavour $\alpha(\alpha \equiv e, \mu, \tau)$ of ν can be obtained as [56, 57],

$$\frac{d\Phi^{\alpha}_{\nu_{\alpha}}}{dE_{\nu}} = \int_{0}^{z_{\text{max}}} dz \frac{R_{\text{CCSN}}}{H(z)} F_{\nu_{\alpha}}(E_{\nu_{\alpha}})|_{E_{\nu}=(1+z)E^{s}_{\nu}},\tag{8}$$

where R_{CCSN} is the rate of core collapse supernova (CCSN) events dependent on the star formation rate. R_{CCSN} can be obtained by the empirical formula from ref.[58], assuming stars are in equilibrium i.e. their birth and death rates are equal. The expansion rate of the Universe is denoted by the Hubble parameter, $H(z) = H_0 \sqrt{\Omega_{\Lambda} + \Omega_m (1+z)^3}$, where $\Omega_{\Lambda} = 0.68$, $\Omega_m = 0.3$ and $H_0 = 67.45 \text{ Km s}^{-1}\text{Mpc}^{-1}$ [4]. $F_{\nu_{\alpha}}(T_{\nu_{\alpha}})$ signify the energy spectrum of the emitted neutrino of flavour α from a single CCSN. Assuming a Fermi Dirac distribution, it is given by³ [56, 57],

$$F_{\nu_{\alpha}}(E_{\nu_{\alpha}}) = \frac{E_{\nu}^{\text{tot}}}{6} \frac{120}{7\pi^4} \frac{E_{\nu}^2}{T_{\nu}^4} \frac{1}{e^{E_{\nu}/T_{\nu_{\alpha}}} + 1},\tag{9}$$

where total neutrino energy emitted from a supernova is depicted by $E_{\nu}^{\rm tot} \approx 10^{53}$ erg and $T_{\nu_{\alpha}}$ is the temperature (not to be confused with kinetic energy) of the neutrinos of each flavour (electron neutrino (ν_e) , muon neutrino (ν_{μ}) and tau neutrino (ν_{τ})) [57]. As suggested by Super Kamiokande observations, we take $T_{\nu_e} = 6.6$ MeV, $T_{\bar{\nu}_e} = 7$ MeV and $T_{\nu_{\mu/\tau}} = 10$ MeV (and also their antiparticles) [59]. E_{ν} is the energy of the neutrino. Finally, to account for the total number of CCSN events throughout cosmic history, we integrate it over red-shift z from the present (z=0) to the maximum red-shift for star formation, $z_{\rm max} \sim 6$ [44]. E_{ν} is the red-shifted neutrino energy, while E_{ν}^{s} is the neutrino energy at the source. The main uncertainty in the predicted rate $R_{\rm CCSN}$ is indeed reflected in the DSNB flux with overall 40% uncertainty, which should be taken care of while estimating the exclusion bounds [45].

 $[\]overline{\ }^3$ The E independent prefactors come from normalising the total energy emitted.

The predicted DSNB differential flux with neutrino energy E_{ν} is shown in Fig. 1. The red solid, blue dashed, and orange dashed-dot lines signify the differential flux contributions from ν_e , $\bar{\nu}_e$, and $\nu_{\mu/\tau}$ (and $\bar{\nu}_{\mu/\tau}$) respectively. Since $\nu_{\mu/\tau}$ (and their anti-particles) have been reported to have the same temperature by Super Kamiokande [59], we treat them identically denoted by ν_x . The behavior of the differential flux for all three flavours is mainly governed by the distribution function in Eq. (9). In the low-energy limit, $E_{\nu} \ll T_{\nu}$, the flux grows quadratically with E_{ν} ; whereas, in high-energy, it goes as $\exp(-E_{\nu}/T_{\nu})$, leading to a peak like a pattern at around $E_{\nu} \sim T_{\nu}$. The lines are drawn assuming the mean value of the normalization in R_{CCSN} [56, 57]. However, the respective bands represent the uncertainties in the differential flux for each flavour after including the uncertainty in R_{CCSN} .

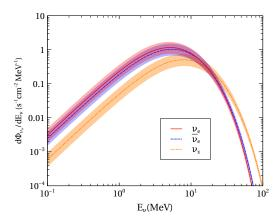


FIG. 1: Predicted differential flux of DSNB with respect to E_{ν} for each flavour of neutrinos [45]. The red solid, blue dashed, and orange dashed-dot lines signify the differential flux due to ν_e , $\bar{\nu_e}$ and both $\nu_{\mu/\tau}$ (and their antiparticle). $\nu_{\mu/\tau}$ and $\bar{\nu}_{\mu/\tau}$ are depicted by ν_x .

The DSNB-boosted DM flux is obtained from the same Eq. (1) with the obvious replacements: $d\Phi_i^{\text{LIS}}/dT_i \to d\Phi_{\nu}^{\text{tot}}/dE_{\nu}$, $T_i \to E_{\nu}$, where Φ_{ν}^{tot} denotes the total DSNB flux of all three neutrino flavours and their antiparticles. The corresponding cross-section in Eq. (1) is replaced as,

$$\frac{d\sigma_{\chi\nu}}{dT_{\chi}} = \frac{\sigma_{\chi\nu}}{T_{\chi}^{\text{max}}(E_{\nu})} \Theta(T_{\chi}^{\text{max}}(E_{\nu}) - T_{\chi}), \tag{10}$$

where, $T_{\chi}^{\text{max}} = E_{\nu}^2/(E_{\nu} + M_{\chi}/2)$ [44, 45].

We now return to our previous discussion of BDM flux. As hinted earlier, we assume that DM can interact either with both electron and neutrino ($\sigma_{\chi N} = 0$) or with both nucleon and neutrino ($\sigma_{\chi e} = 0$). We identify the first scenario as electrophilic DM and the second

scenario as nucleophilic DM. We consider both CR and DSNB effects in calculating total BDM flux, i.e.

$$\frac{d\Phi_{\chi}^{\text{tot}}}{dT_{\chi}} = \left(\frac{d\Phi_{\chi}}{dT_{\chi}}\right)_{CR} + \left(\frac{d\Phi_{\chi}}{dT_{\chi}}\right)_{DSNB}.$$
(11)

In Figs. 2(a) and 2(b), we display the differential fluxes of boosted electrophilic and nucleophilic DM scenarios, respectively. Fig. 2(a) shows fluxes corresponding to DM masses $M_{\chi}=1$ keV (magenta), $M_{\chi}=1$ MeV (blue), and $M_{\chi}=100$ MeV (red) for a fixed value of cross-section, $\sigma_{\chi e}=\sigma_{\chi \nu}=10^{-30}$ cm². The dashed, dash-dotted, and solid lines indicate that the considered cross-sections are constant, scalar-mediated, and vector-mediated, respectively. The DSNB fluxes obtain their peak value at $E_{\nu}\sim(1-10)$ (MeV) leading to a bump around $T_{\chi}\sim(0.1-10)$ (MeV) for a constant cross-section. In contrast, the CRe BDM fluxes for energy-dependent cross-sections (scalar and vector-mediated), the CRe BDM fluxes overshoot those with constant cross-section at $T_{\chi}\gtrsim0.1$ (MeV) [37]. For this reason, CRe dominates over DSNB for energy-dependent cross-sections, especially in the low masses.

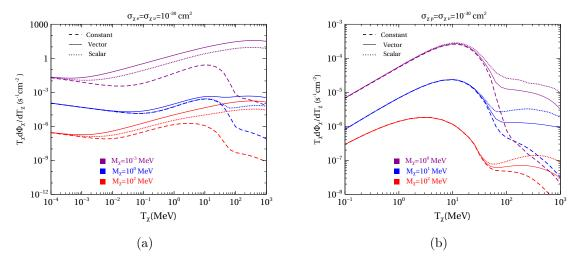


FIG. 2: Boosted DM flux considering (a) cosmic ray electron and DSNB; (b) cosmic ray nucleon and DSNB. We assume the same cross-section [44] in both plots.

On the other hand, for nucleophilic DM in Fig. 2(b), the magenta, blue, and red signify $M_{\chi} = 1$ MeV, $M_{\chi} = 10$ MeV, and $M_{\chi} = 100$ MeV. We use the same convention to indicate the fluxes with energy-dependent and -independent cross-sections as shown in Fig. 2(a). However, as the cosmic proton and He are less abundant than the predicted DSNB flux [29], we observe that the shape of differential flux is mostly dominated by DSNB flux. As DSNB

has maximum flux at E_{ν} around ~ 10 MeV, we see that up to $T_{\chi} \sim 10$ MeV, the lines with all types of cross-section overlap for a fixed M_{χ} . Since, DSNB flux is suppressed at $T_{\nu} \gtrsim 10^2$ MeV, at $T_{\chi} \gtrsim 10^2$ MeV, the CRp flux dominates. Also, the differential flux starts to differ depending on the type of cross-sections in that particular region.

After calculating the incoming BDM flux from different sources like CRe, CRp, and DSNB, we are now set to investigate the potential recoil rate of such DM particles in ground-based detectors. In the next section, we discuss the recoil in dedicated experiments due to BDM for both electrophilic and nucleophilic cases.

III. BDM SCATTERING IN DETECTORS

After the BDM reaches the ground-based detectors, it will scatter with electrons or nucleons depending on the scenario considered. The differential recoil rate is given by,

$$\frac{dR}{dE_R} = t_{\exp} N_{\mathrm{T}} \mathcal{E}(E_R) \int_{T_{\chi}^{\min}(E_R)}^{\infty} \frac{d\Phi_{\chi}^{\mathrm{tot}}}{dT_{\chi}} \frac{d\sigma_{\chi i}}{dE_R} dT_{\chi}, \tag{12}$$

where E_R is the recoil energy, t_{exp} is the time of exposure and N_T denotes the number of target particles. T_{χ}^{min} is the minimum kinetic energy of χ required to generate a recoil energy E_R and is given by [29, 37],

$$T_{\chi}^{\min}(E_R) = \left(\frac{E_R}{2} - M_{\chi}\right) \left[1 \pm \sqrt{1 + \frac{2E_R(m_i + M_{\chi})^2}{m_i(2M_{\chi} - E_R)^2}}\right],\tag{13}$$

where (+) or (-) sign is applicable when $E_R > 2M_{\chi}$ or $E_R < 2M_{\chi}$, respectively. $\mathcal{E}(E_R)$ is the efficiency factor of the experiment and m_i stands for the mass of the nucleus or electron depending on the scenario. The differential scattering cross-section in the target is given by,

$$\left(\frac{d\sigma_{\chi i}}{dE_R}\right)_{\text{cons.}} = \frac{\sigma_{\chi i}}{E_R^{\text{max}}(T_\chi)},$$
(14)

$$\left(\frac{d\sigma_{\chi i}}{dE_R}\right)_{\text{scal.}} = \sigma_{\chi i} \left(\frac{m_i}{4\mu_{i\chi}^2}\right) \frac{(2m_i + E_R)(2M_\chi^2 + m_i E_R)}{s_\chi E_R^{\text{max}}},\tag{15}$$

$$\left(\frac{d\sigma_{\chi i}}{dE_R}\right)_{\text{vect.}} = \sigma_{\chi i} \left(\frac{4\mu_{i\chi}}{2\mu_{i\chi}^2}\right) \frac{s_{\chi} E_R}{\left[2m_i(M_{\chi} + E_R)^2 - E_R\left((m_i + M_{\chi})^2 + 2m_i T_{\chi}\right) + m_i E_R^2\right]}{s_{\chi} E_R^{\text{max}}}, \quad (16)$$

for constant cross-section, scalar-mediated cross-section, and vector-mediated cross-section, respectively. Here s_{χ} is the center of mass energy squared of the DM-target particle system and $E_R^{\rm max}$ is the maximum recoil energy possible. They are given by

$$E_R^{\text{max}} = \frac{T_\chi^2 + 2M_\chi T_\chi}{T_\chi + (M_\chi + m_i)^2 / (2m_i)}, \quad s_\chi = (M_\chi + m_i)^2 + 2m_i T_\chi.$$
 (17)

For electronic recoil in XENONnT [17] to account for the binding energies of the bound electron, N_T is given by,

$$N_T = N_A \sum_{i=1}^{Z} \Theta(E_R - E_{B_i}), \tag{18}$$

where Z and N_A signify the number of electrons in an atom and the total number of atoms in the detector, respectively. E_{B_i} stands for the binding energy of the i^{th} electron in xenon atom. The Heaviside function dictates the number of electrons that can be ionized with recoil energy, E_R . The binding energies of the single bound electrons are provided in [60], which uses the Hartree-Fock method. With these N_T , we consider the electron as a free particle to evaluate the scattering cross-section [45, 55, 60]. Since the threshold energy for Super-Kamiokande is well above the binding energies, there we can simply treat electrons as free particles with $N_T = Z \times N_A$ [61].

However, computing the nuclear recoil rate (for nucleophilic DM) is slightly less straightforward. To compare with the observed data, it is customary to express the nuclear recoil rate in terms of electron equivalent energy [38, 45]. The nuclear recoil energy (E_N) is related to equivalent electron recoil energy (E_R) as [62]

$$E_R = \mathcal{Q}(E_N)E_N,\tag{19}$$

where $Q(E_R^N)$ is the nuclear quenching factor. For this work, we take the Lindhard quenching factor given by [63]

$$Q(E_N) = \frac{k(1 + 3\epsilon^{0.15} + 0.7\epsilon^{0.6} + \epsilon)}{1 + k(1 + 3\epsilon^{0.15} + 0.7\epsilon^{0.6} + \epsilon)},$$
(20)

where $\epsilon = 11.5 Z^{-7/3} (E_N/\text{KeV})$ (Z atomic number) and the value of k used in literature is k = 0.145 [38]. Using the formula of partial derivatives, the differential recoil rate with

respect to the electron equivalent energy is given by [38, 45],

$$\frac{dR}{dE_R} = \frac{dR}{dE_N} \frac{1}{Q(E_N) + E_N \frac{dQ}{dE_N}}.$$
(21)

Note that to evaluate dR/dE_N , Eq. (12) can be used with the obvious replacement $E_R \to E_N$, and the efficiency factor is also considered as a function of E_N [17]. N_T is given by simply the number of nucleons in the detector.

In Fig. 3, we show the differential event rate as a function of electron equivalent recoil energy, E_R for electrophilic and nucleophilic DM for $M_{DM} = 100$ MeV. The plots in the left and right columns contain results for electrophilic ($\sigma_{\chi n}=0$) and nucleophilic ($\sigma_{\chi e}=0$) DM, respectively. For all plots, black dots and blue lines indicate the observed data with 1σ error bars and background, respectively. Moreover, the red solid lines signify the event rate for DM boosted by both CR and DSNB (benchmark: $\sigma_{\chi\nu} = \sigma_{\chi e}$ for electrophilic and $\sigma_{\chi\nu} = \sigma_{\chi n}$ for nucleophilic DM). On the other hand, green lines stand for the event rate generated by DM boosted by CR only ($\sigma_{\chi\nu}=0$). As mentioned earlier both CRe boosted DM flux as well as constraints differ significantly while considering energy-dependent interactions (scalar and vector-mediated) compared to constant cross-section [37]. Motivated by this, we also consider different interactions like constant, vector, and scalar cross-sections. The results for DM with constant cross-sections, heavy vector-mediated interactions, and heavy scalar-mediated interactions are shown in the top, middle, and bottom rows, respectively. Note that, with an increase in incoming DM energy T_{χ} , the DM flux decreases as shown in Fig. 2. On the other hand, producing higher recoil energy, E_R requires high incoming DM energy, T_{χ} as discussed earlier in this section. For this reason, with an increase in E_R , the event rate decreases for all the plots in Fig. 3 as the event rate is proportional to the incoming flux (see Eq. (12)). However, apart from the incoming flux another crucial input that governs the event rate in Eq. (12) is the detector efficiency factor \mathcal{E} . For both electron and nucleon, the efficiency factor drops and tends to zero at $E_R \lesssim 0.5$ keV [16, 17]. The combined effect of incoming flux and efficiency leads to a peak-like behaviour in the event rate at low E_R for all the plots in Fig. 3.

We first discuss the plots in the left panel of Fig. 3, the electrophilic DM scenario. The event rates increase significantly for all three types of interactions i.e. constant, vector, and scalar when the effect of DSNB is included as shown in Figs. 3(a), 3(c) and 3(e), respectively.

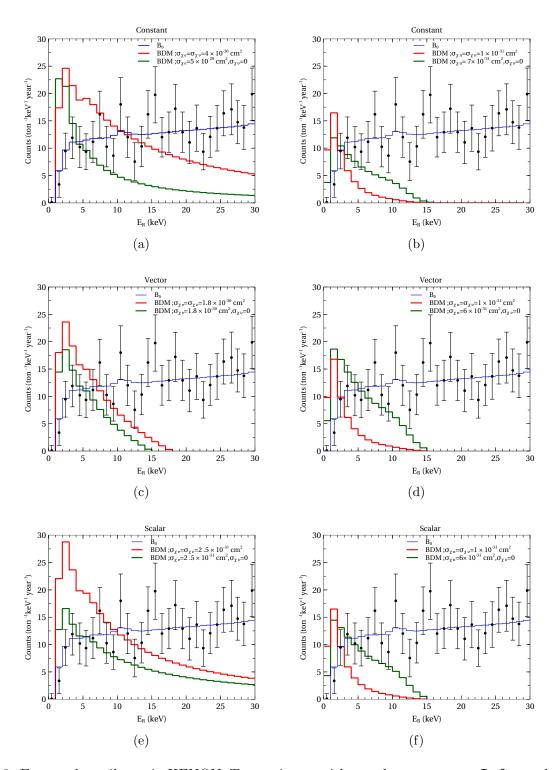


FIG. 3: Expected recoil rate in XENONnT experiment with year long exposure. **Left** panels show the signal for electrophilic DM, whereas **right** panels show the case for nucleophilic DM. The Blue curve is the expected background event rate and the black dots with 1σ error bars are the observed event rate from [16].

For example, in Fig. 3(a), we plot the DM signal boosted by CRe only (green line) with

the benchmark cross-section, $\sigma_{\chi e} = 5 \times 10^{-29}$ cm² (and $\sigma_{\chi \nu} = 0$), which corresponds to the existing constraint on constant $\sigma_{\chi e}$ for $M_{\chi} = 100$ MeV, as analyzed in [37]. Despite having an order smaller cross-sections ($\sigma_{\chi \nu} = \sigma_{\chi e} = 4 \times 10^{-30}$ cm²) along with both DSNB and CRe, the BDM signal rate (red line) remains competitive with signals from CRe-boosted DM. Thus, we expect that DM interactions mediated by both DSNB and CRe, with similar interaction strengths, can access unexplored regions of parameter space. We consider $\sigma_{\chi e} = 1.8 \times 10^{-30}$ cm² for vector- (Fig. 3(c)) and $\sigma_{\chi e} = 2.5 \times 10^{-31}$ cm² (Fig. 3(e)) for scalar-mediated interaction. The event rates are substantially modified by the combined effects of DSNB and CRe boosts, for both vector- and scalar-mediated DM interactions, as seen in Fig. 3(c) and Fig. 3(e), respectively.

Now we turn our attention to the right panel of Fig. 3, the nucleophilic DM scenario. Including the DSNB effect also leads to higher events for nucleophilic DM, as shown in Figs. 3(b), 3(d) and 3(f). We compare the quenched nuclear recoil spectrum to the observed spectrum in the XENONnT electron recoil analysis [16]. The electron recoil search ignores events in the nuclear recoil band. However, the observed event rate in the nuclear recoil band [17] is very low compared to the electron recoil search. Consequently, the limit we obtain with this method is conservative. For DSNB and CRp BDM, we consider $\sigma_{\chi\nu}=\sigma_{\chi e}=1$ × $10^{-31}~{\rm cm}^2$ for three plots in right panel. For DM boosted by CRp only $(\sigma_{\chi\nu}=0)$, we consider $\sigma_{\chi e} = 7 \times 10^{-31} \ {\rm cm^2}, \ 6 \times 10^{-31} \ {\rm cm^2} \ {\rm and} \ 6 \times 10^{-30} \ {\rm cm^2}, \ {\rm respectively} \ {\rm for \ constant} \ ({\rm Fig. \ 3(b)}),$ vector-mediated (Fig. 3(d)) and scalar-mediated (Fig. 3(f)) interactions, respectively. Again, for all three cases even with smaller cross-sections the event rates due to both CRp and DSNB boosted DM are competitive to events with CRp effects only. The enhanced rate after including the boost, by both CRp and DSNB, will lead to stronger constraints on cross-sections as we will see later. However, for the nucleophilic case, for $M_{\rm DM}=100~{\rm MeV}$ the BDM flux is mostly dominated by the contribution from DSNB (see Fig. 2(b)). For this reason, we see no significant change in the event rates for energy-dependent cross-sections when $\sigma_{\chi\nu}=\sigma_{\chi n}$ (red lines) in the right column. It is worth noting that while we use the mean value for the DSNB flux, the DSNB-boosted event rate may vary in the presence of uncertainty. In our analysis, we account for this uncertainty in the predicted DSNB flux when generating the parameter space exclusion plots.

Thus, including the DM- ν cross-section ($\sigma_{\chi\nu} \neq 0$) may open the possibility of DM being scattered by DSNB apart from the CR particles which may lead to the enhanced event

rate. Also, with energy-dependent cross-sections, the DM signals change significantly for electrophilic DM and are indifferent to nucleophilic DM. Keeping this in mind, in the next section, we display the constraints on the parameter space of DM boosted by CR and DSNB.

IV. RESULTS

In this section, we perform a χ^2 analysis and showcase the exclusion region in DM parameter space from the two ground based detectors: XENONnT and Super-Kamiokande (Super-K). To carry out the χ^2 analysis for XENONnT, we use the following expression for χ^2 as defined in [45, 64],

$$\chi^2 = \sum_{i} \left(\frac{R_{\text{pred}}^i(\beta) - R_{\text{exp}}^i}{\sigma_i} \right)^2 + \left(\frac{\beta}{\sigma_\beta} \right)^2, \tag{22}$$

where, $R_{\text{pred}}^i = (1+\beta)R_{\text{BDM}}^i + B_0^i$ with R_{BDM}^i and B_0^i signifying the predicted recoil rate and simulated background, respectively in the i^{th} energy bin. Meanwhile, R_{exp}^i denotes the experimentally observed event rate, and σ_i is the associated uncertainty in the observed data in i^{th} energy bin. The parameter β is the nuisance parameter to account for the associated uncertainty in the DSNB flux given by $\sigma_{\beta} = 40\%$. For each new physics parameter sets, denoted by $\{\sigma_{\chi i}, M_{\text{DM}}\}$, χ^2 values are marginalized. For each set of parameter points, the nuisance parameter β is varied to obtain the minimum values of χ^2 for each set $\{\sigma_{\chi i}, M_{\text{DM}}\}$. Now, from the list of $\{\sigma_{\chi i}, M_{\text{DM}}, \chi^2\}$ the minimum value of χ^2 is referred as χ^2_{min} and $\Delta\chi^2 = (\chi^2 - \chi^2_{min})$ is obtained corresponding to each set of parameter points. The 90% confidence level (C.L.) exclusion region is found by the criterion $\Delta\chi^2 > 2.71$ [38, 65]. For XENONnT, the observed data and background are taken from ref.[16].

For Super-K, we follow a similar approach with experimental inputs taken from ref.[61]. In contrast to XENONnT, Super-K has reported their observed event rate with a bin size of 4 MeV starting at $E_R = 16$ MeV. Since, for Super-K, the estimate of background B_0^i is not found, we assume it to be equal to the observed rate $R_{\rm exp}^i$, as commonly done in literature [37]. Even though Super-K is sensitive at higher recoil energy (\sim MeV) compared to XENONnT, with the large detector size, Super-K places stringent constraints on DM as will be shown in this section.

In Fig. 4, we show the constraints on M_{DM} vs. $\sigma_{\chi e}$ plane for the electrophilic DM case.

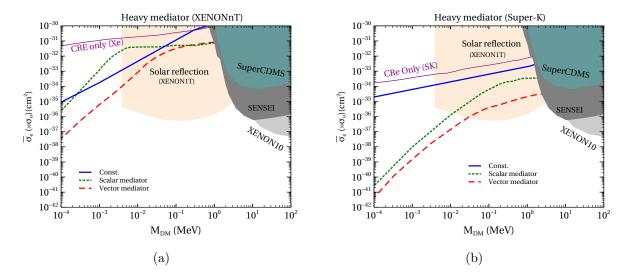


FIG. 4: Constraints on M_{DM} vs. $\sigma_{\chi e} (= \sigma_{\chi \nu})$ plane at 90% C.L from (a) XENONnT (b) Super-Kamiokande assuming heavy mediator. Limits corresponding to constant cross-section as well as scalar, and vector-mediated cross-sections are shown in blue, green, and red, respectively.

We have taken the effects of both CRe and DSNB assuming $\sigma_{\chi e} = \sigma_{\chi \nu}$. The constraints obtained with our analysis from XENONnT and Super-K are shown in Fig. 4(a) (left) and Fig. 4(b) (right), respectively. Blue, green, and red lines depict the constraints considering constant (energy-independent), scalar-mediated, and vector-mediated (energy-dependent) cross-sections. The other existing constraints from SuperCDMS [26], SENSEI [66], and XENON10 [67] are also portrayed for comparison. Electron recoil experiments have a relatively lower threshold compared to nuclear recoil experiments, and hence, we observe that the existing constraints are sensitive up to 1 MeV. Despite all the stringent constraints, our obtained bounds exclude some new parameter space and are tighter compared to the bounds obtained when only one of the two effects: CRe and DSNB is considered. The constraints are competitive to the bound obtained assuming BDM from solar reflection with the light orange shaded region [68]. Finally, we highlight that considering energy dependent cross-sections may lead to more sensitivity for heavy mediators as shown in Fig. 4 compared to the existing literature [44]. The situation is more promising for Super-K (Fig. 4(b)) where it can exclude a significant amount of new parameter space due to its larger detector volume.

In Fig. 5, we display the 90% C.L. constraints on the $\sigma_{\chi\nu}$ vs. $\sigma_{\chi}e$ plane for individual M_{χ} from XENONnT (Fig. 5(a)) and Super Kamiokande (Fig. 5(b)). The constraints corresponding to different interactions: constant, vector-, and scalar-mediated are depicted by

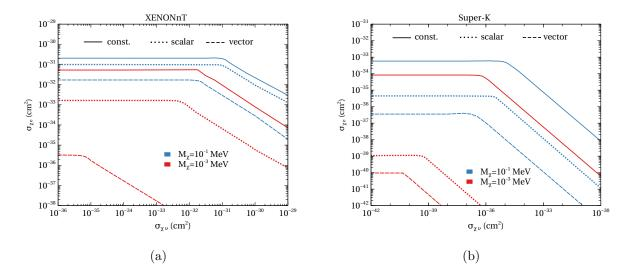


FIG. 5: Contour lines of 90% C.L. constraints on the $\sigma_{\chi\nu}$ vs. $\sigma_{\chi e}$ plane for different values of M_{χ} from (a) XENONnT and (b) Super-Kamiokande. The solid, dashed, and dotted lines represent constant, vector, and scalar cross-sections. The constraints corresponding to different $M_{\chi} \in \{10^{-3}, 10^{-1}\}$ MeV are shown by red and light blue colour, respectively.

solid, dashed, and dotted lines, respectively. The different values of $M_{\chi} \in \{10^{-3}, 10^{-1}\}$ MeV are shown in red and light blue colour, respectively. To roughly understand the pattern of the contour lines we refer to Eq. (12), where we see that the recoil rate is dependent on the cross-sections like,

$$R \propto \Phi_{CRe} \sigma_{\chi e}^2 + \Phi_{DSNB} \sigma_{\chi e} \sigma_{\chi \nu}. \tag{23}$$

 Φ_{CRe} , and Φ_{DSNB} represents CRe and DSNB flux, respectively. It should be emphasized that, since DSNB flux is higher than the CRe flux by only factor ~ 10 (in the MeV energy [37]), in the limit $\sigma_{\chi\nu} \ll \sigma_{\chi e}$, the first term in Eq. (23) dominates over the second term. For this reason, the contour becomes flat at a very small value of $\sigma_{\chi\nu}$. At this limit, the constraints on $\sigma_{\chi e}$ are solely due to CRe boosted DM and agree well with the existing literature [37]. However, when $\sigma_{\chi\nu}$ is high ($\gg \sigma_{\chi e}$), the second term dominates in Eq. (23) leading to a constraint on the product $\sigma_{\chi e}\sigma_{\chi\nu}$ shown by the tilted part of the curves. We must highlight that even moderate values of $\sigma_{\chi\nu}(\sim 10 \times \sigma_{\chi e})$ help to obtain stronger constraints on $\sigma_{\chi e}$ compared to the existing constraints from CRe-boosted DM alone. This improvement in constraints is the main focus of our work. With lower DM mass, the higher flux leads to stronger constraints on the cross-sections. A key finding of our work is that energy-dependent cross-section leads to different constraints for the same M_{χ} . The difference is

more prominent for lower DM masses. Again, Super-K gives the best sensitivity for DM-e interaction (due to its larger volume) as is also evident in the figure above.

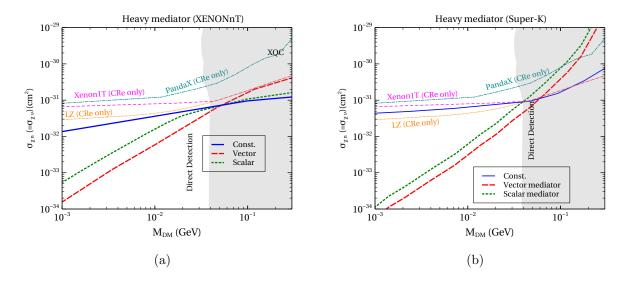


FIG. 6: Constraints on M_{DM} vs. $\sigma_{\chi n} (= \sigma_{\nu \chi})$ plane with 90% C.L from (a) XENONnT (b) Super-Kamiokande assuming heavy mediator assuming only constant cross-sections.

Now, we turn our attention to the nucleophilic case and show the constraints in the M_{DM} vs. $\sigma_{\chi n}$ plane. Once again, we consider both CRp and DSNB effects considering $\sigma_{\chi n} = \sigma_{\chi \nu}$. The results for XENONnT and Super-K are shown in Figs. 6(a) and 6(b), respectively by the blue dashed dotted line. We showcase the existing direct detection constraints on $\sigma_{\chi n}$ for galactic DM coming mainly from SuperCDMS [26], DAMIC [69], NEWS-G [70], CRESST [27], CDEX [71], XENON [15], EDELWEISS [72], and DarkSide [73]. The combined exclusion region is shown in gray colour. Constraint from space based experiment XQC [74] is also displayed. We also portray the constraints for DM boosted only by CR nucleons from XENON1T [29], LZ [38], and PandaX-II [75]. After including the DSNB effects, our obtained constraints are stronger than them. After including the DSNB effects the constraints do not modify significantly for Super-K with low mass DM for nucleon scattering compared to the electron scattering. The reason is simply the higher target mass for nucleon recoil. Since Super-K has a threshold at $E_R \sim \mathcal{O}(1)$ MeV, the minimum kinetic energy required to generate recoil signal for $\mathcal{O}(\text{MeV})$ DM is around $T_{\chi}^{\text{min}} \sim \mathcal{O}(100)$ MeV. At this energy, the boosted DM flux is mostly dominated by CRp up-scattered components. However, assuming DM boosted after scattering with CR particles and DSNB can lead to new constraints on the previously allowed parameter space for low threshold experiments like XENONnT.

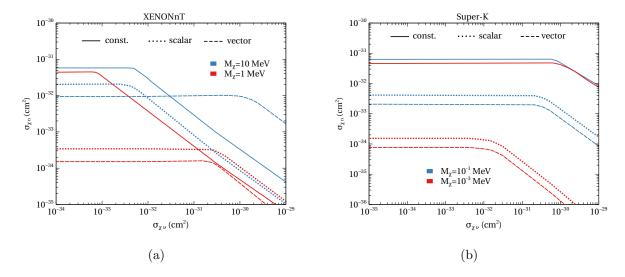


FIG. 7: Contour lines of 90% C.L. constraints on the $\sigma_{\chi\nu}$ vs. $\sigma_{\chi n}$ plane for different values of M_{χ} from (a) XENONnT and (b) Super Kamiokande. The solid, dashed, and dotted lines represent constant, vector, and scalar cross-sections. The constraints corresponding to different $M_{\chi} \in \{1, 10\}$ MeV are shown by red and light blue colour, respectively.

In Fig. 7, we portray the 90% C.L. constraints on the $\sigma_{\chi\nu}$ vs. $\sigma_{\chi n}$ plane for individual M_{χ} from XENONnT (Fig. 5(a)) and Super Kamiokande (Fig. 5(b)). The constraints corresponding to different interactions: constant, vector-, and scalar- mediated are depicted by solid, dashed, and dotted lines. The different values of $M_{\chi} \in \{1, 10\}$ MeV are shown in red and light blue colour, respectively. The behaviour of the contours can be easily understood as analogous to the electrophilic scenario from the discussion in the context of Fig. 7.

Throughout this work, we do not portray the possible upper bound in the exclusion regions which may come from the attenuation of DM particles in the earth's core. Because the detectors are placed deep underground, a significant fraction of DM particles may scatter off nucleons (electrons) in the earth's crust and deplete their kinetic energy in this process. The exact treatment of attenuation requires an exhaustive study and understanding of the composition of the earth's crust [45], which is beyond the scope of this work. However, a simple qualitative argument (see ref.[33, 37]) reveals that the upper-bound from attenuation is quite high ($\sigma_{\chi n,e} \sim 10^{-28} \text{ cm}^2$) and is already within the exclusion region of other existing constraints. Thus, despite the simplified approach, this work brings a new understanding of DM-neutrino interactions and indeed explores new parameter space.

V. CONCLUSION

DM particles with low masses have very limited kinetic energy, leading to extremely small energy transfers (in the sub-keV range) when they interact with SM particles. It is extremely difficult to detect such small energy signals because this requires detectors with exceptionally low-energy thresholds and high sensitivity. To achieve this, especially without background noise interfering, is a humongous task. Despite extensive efforts, the nuclear interactions of sub-GeV DM remain largely unexplored in current direct detection experiments. While DM masses up to $\sim \mathcal{O}(1)$ MeV can be probed in existing direct detection experiments via DM-electron interactions, sub-MeV DM-electron interactions remain inaccessible. In recent years, boosted low-mass DM, specifically DM up-scattering by ultra high-energy CR flux, has attracted considerable attention and has been studied to impose limits on $\sigma_{\chi-e}$ or $\sigma_{\chi-n}$. This paper explores a minimal scenario with DM- ν interaction alongside either $\chi - e$ or $\chi-p$ interaction. Apart from CR particles, theories also predict abundant DSNB flux in the universe and a non-zero $\sigma_{\chi\nu}$ allows DM to be boosted by DSNB as well. This additional contribution helps to achieve stronger constraints on the cross-sections from experiments like XENONnT and Super-K. We also consider the energy-dependent cross-sections like scalar and vector mediators which have not been considered to date, taking contributions from both CR and DSNB. We show the constraints differ significantly for electrophilic DM assuming the energy-dependent cross-sections. We perform a model-independent analysis of electrophilic and nucleophilic DM with a non-zero neutrino scattering cross-section $(\sigma_{\chi\nu})$. Super-K currently has the most stringent constraints in this scenario due to its larger target size. The combined effects of the DSNB and CR particles could potentially open up new parameter space in the low-mass region. Apart from the DM-electron (nucleon) interactions this work also explores the possibility of probing the DM-neutrino interactions. For a fixed DM mass, we vary $\sigma_{\chi\nu}$ and $\sigma_{\chi e}$ ($\sigma_{\chi n}$) to obtain the constraints in the cross-section plane. With the combined effect of CR and DSNB, the proposed multiton experiments like DUNE, Hyper-Kamiokande, JUNO, etc. should probe even smaller cross-sections of DM in sub-MeV mass region and may provide further insights into low-mass DM-SM interactions.

Acknowledgement

TG acknowledges Magnus Ehrnrooth Foundation for funding his doctoral studies. MH acknowledges support from the Research Council of Finland (grant #342777). SJ is indebted to Anirban Majumdar for invaluable discussions and Vikramaditya Mondal for providing computational support. SJ also acknowledges CSIR, Government of India for financial support under the NET JRF fellowship scheme with Award file No. 09/080(1172)/2020-EMR-I.

[1] F. Zwicky, Die Rotverschiebung von extragalaktischen Nebeln, Helv. Phys. Acta 6 (1933) 110.

- [2] V.C. Rubin and W.K. Ford, Jr., Rotation of the Andromeda Nebula from a Spectroscopic Survey of Emission Regions, Astrophys. J. 159 (1970) 379.
- [3] D. Clowe, M. Bradac, A.H. Gonzalez, M. Markevitch, S.W. Randall, C. Jones et al., A direct empirical proof of the existence of dark matter, Astrophys. J. Lett. 648 (2006) L109 [astro-ph/0608407].
- [4] Planck collaboration, Planck 2018 results. VI. Cosmological parameters, Astron. Astrophys. 641 (2020) A6 [1807.06209].
- [5] B.W. Lee and S. Weinberg, Cosmological Lower Bound on Heavy Neutrino Masses, Phys. Rev. Lett. 39 (1977) 165.
- [6] R.J. Scherrer and M.S. Turner, On the Relic, Cosmic Abundance of Stable Weakly Interacting Massive Particles, Phys. Rev. D 33 (1986) 1585.
- [7] G. Jungman, M. Kamionkowski and K. Griest, Supersymmetric dark matter, Phys. Rept. 267 (1996) 195 [hep-ph/9506380].
- [8] M. Srednicki, R. Watkins and K.A. Olive, Calculations of Relic Densities in the Early Universe, Nucl. Phys. B 310 (1988) 693.
- [9] G. Arcadi, M. Dutra, P. Ghosh, M. Lindner, Y. Mambrini, M. Pierre et al., The waning of the WIMP? A review of models, searches, and constraints, Eur. Phys. J. C 78 (2018) 203 [1703.07364].
- [10] L. Roszkowski, E.M. Sessolo and S. Trojanowski, WIMP dark matter candidates and searches—current status and future prospects, Rept. Prog. Phys. 81 (2018) 066201

- [1707.06277].
- [11] G. Bertone, D. Hooper and J. Silk, Particle dark matter: Evidence, candidates and constraints, Phys. Rept. 405 (2005) 279 [hep-ph/0404175].
- [12] J.L. Feng, Dark Matter Candidates from Particle Physics and Methods of Detection, Ann. Rev. Astron. Astrophys. 48 (2010) 495 [1003.0904].
- [13] T. Lin, Dark matter models and direct detection, PoS 333 (2019) 009 [1904.07915].
- [14] J. Billard et al., Direct detection of dark matter—APPEC committee report*, Rept. Prog. Phys. 85 (2022) 056201 [2104.07634].
- [15] XENON collaboration, Search for Light Dark Matter Interactions Enhanced by the Migdal Effect or Bremsstrahlung in XENON1T, Phys. Rev. Lett. 123 (2019) 241803 [1907.12771].
- [16] XENON collaboration, Search for New Physics in Electronic Recoil Data from XENONnT, Phys. Rev. Lett. 129 (2022) 161805 [2207.11330].
- [17] XENON collaboration, First Dark Matter Search with Nuclear Recoils from the XENONnT Experiment, Phys. Rev. Lett. 131 (2023) 041003 [2303.14729].
- [18] LZ collaboration, First Dark Matter Search Results from the LUX-ZEPLIN (LZ) Experiment, Phys. Rev. Lett. 131 (2023) 041002 [2207.03764].
- [19] LZ collaboration, Search for new physics in low-energy electron recoils from the first LZ exposure, Phys. Rev. D 108 (2023) 072006 [2307.15753].
- [20] LZ COLLABORATION collaboration, Dark Matter Search Results from 4.2 Tonne-Years of Exposure of the LUX-ZEPLIN (LZ) Experiment, 2410.17036.
- [21] PANDAX-II collaboration, Results of dark matter search using the full PandaX-II exposure, Chin. Phys. C 44 (2020) 125001 [2007.15469].
- [22] LUX collaboration, Results from a search for dark matter in the complete LUX exposure, Phys. Rev. Lett. 118 (2017) 021303 [1608.07648].
- [23] DEAP collaboration, Search for dark matter with a 231-day exposure of liquid argon using DEAP-3600 at SNOLAB, Phys. Rev. D 100 (2019) 022004 [1902.04048].
- [24] DarkSide collaboration, DarkSide-50 532-day Dark Matter Search with Low-Radioactivity Argon, Phys. Rev. D 98 (2018) 102006 [1802.07198].
- [25] SuperCDMS collaboration, Results from the Super Cryogenic Dark Matter Search Experiment at Soudan, Phys. Rev. Lett. 120 (2018) 061802 [1708.08869].
- [26] SuperCDMS collaboration, First Dark Matter Constraints from a SuperCDMS

- Single-Charge Sensitive Detector, Phys. Rev. Lett. 121 (2018) 051301 [1804.10697].
- [27] CRESST collaboration, First results from the CRESST-III low-mass dark matter program, Phys. Rev. D 100 (2019) 102002 [1904.00498].
- [28] M.J. Boschini et al., Solution of heliospheric propagation: unveiling the local interstellar spectra of cosmic ray species, Astrophys. J. 840 (2017) 115 [1704.06337].
- [29] T. Bringmann and M. Pospelov, Novel direct detection constraints on light dark matter, Phys. Rev. Lett. 122 (2019) 171801 [1810.10543].
- [30] J. Alvey, M. Campos, M. Fairbairn and T. You, Detecting Light Dark Matter via Inelastic Cosmic Ray Collisions, Phys. Rev. Lett. 123 (2019) 261802 [1905.05776].
- [31] Y. Ema, F. Sala and R. Sato, Light Dark Matter at Neutrino Experiments, Phys. Rev. Lett.
 122 (2019) 181802 [1811.00520].
- [32] C.V. Cappiello, K.C.Y. Ng and J.F. Beacom, Reverse Direct Detection: Cosmic Ray Scattering With Light Dark Matter, Phys. Rev. D 99 (2019) 063004 [1810.07705].
- [33] J.B. Dent, B. Dutta, J.L. Newstead and I.M. Shoemaker, Bounds on Cosmic Ray-Boosted Dark Matter in Simplified Models and its Corresponding Neutrino-Floor, Phys. Rev. D 101 (2020) 116007 [1907.03782].
- [34] Y. Ema, F. Sala and R. Sato, Neutrino experiments probe hadrophilic light dark matter, SciPost Phys. 10 (2021) 072 [2011.01939].
- [35] Y. Jho, J.-C. Park, S.C. Park and P.-Y. Tseng, Leptonic New Force and Cosmic-ray Boosted Dark Matter for the XENON1T Excess, Phys. Lett. B 811 (2020) 135863 [2006.13910].
- [36] J.B. Dent, B. Dutta, J.L. Newstead, I.M. Shoemaker and N.T. Arellano, Present and future status of light dark matter models from cosmic-ray electron upscattering, Phys. Rev. D 103 (2021) 095015 [2010.09749].
- [37] D. Bardhan, S. Bhowmick, D. Ghosh, A. Guha and D. Sachdeva, Bounds on boosted dark matter from direct detection: The role of energy-dependent cross sections, Phys. Rev. D 107 (2023) 015010 [2208.09405].
- [38] T.N. Maity and R. Laha, Cosmic-ray boosted dark matter in Xe-based direct detection experiments, Eur. Phys. J. C 84 (2024) 117 [2210.01815].
- [39] J. Alvey, T. Bringmann and H. Kolesova, No room to hide: implications of cosmic-ray upscattering for GeV-scale dark matter, JHEP 01 (2023) 123 [2209.03360].
- [40] CDEX collaboration, Constraints on sub-GeV dark matter boosted by cosmic rays from the

- CDEX-10 experiment at the China Jinping Underground Laboratory, Phys. Rev. D 106 (2022) 052008 [2201.01704].
- [41] N.F. Bell, J.L. Newstead and I. Shaukat-Ali, Cosmic-ray boosted dark matter confronted by constraints on new light mediators, Phys. Rev. D 109 (2024) 063034 [2309.11003].
- [42] B. Dutta, W.-C. Huang, D. Kim, J.L. Newstead, J.-C. Park and I.S. Ali, Prospects for Light Dark Matter Searches at Large-Volume Neutrino Detectors, Phys. Rev. Lett. 133 (2024) 161801 [2402.04184].
- [43] A. Das and M. Sen, Boosted dark matter from diffuse supernova neutrinos, Phys. Rev. D 104 (2021) 075029 [2104.00027].
- [44] D. Ghosh, A. Guha and D. Sachdeva, Exclusion limits on dark matter-neutrino scattering cross section, Phys. Rev. D 105 (2022) 103029 [2110.00025].
- [45] V. De Romeri, A. Majumdar, D.K. Papoulias and R. Srivastava, XENONnT and LUX-ZEPLIN constraints on DSNB-boosted dark matter, JCAP 03 (2024) 028 [2309.04117].
- [46] A. Das, T. Herbermann, M. Sen and V. Takhistov, Energy-dependent boosted dark matter from diffuse supernova neutrino background, JCAP 07 (2024) 045 [2403.15367].
- [47] D.K. Ghosh, P. Ghosh, S. Jeesun and R. Srivastava, The N_{eff} at CMB challenges $U(1)_X$ light gauge boson scenarios, 2404.10077.
- [48] R. Catena and P. Ullio, A novel determination of the local dark matter density, JCAP 08 (2010) 004 [0907.0018].
- [49] A.C. Cummings, E.C. Stone, B.C. Heikkila, N. Lal, W.R. Webber, G. Jóhannesson et al., Galactic Cosmic Rays in the Local Interstellar Medium: Voyager 1 Observations and Model Results, Astrophys. J. 831 (2016) 18.
- [50] Fermi-Lat collaboration, Measurement of separate cosmic-ray electron and positron spectra with the Fermi Large Area Telescope, Phys. Rev. Lett. 108 (2012) 011103 [1109.0521].
- [51] PAMELA collaboration, The cosmic-ray electron flux measured by the PAMELA experiment between 1 and 625 GeV, Phys. Rev. Lett. 106 (2011) 201101 [1103.2880].
- [52] AMS collaboration, Precision Measurement of the $(e^+ + e^-)$ Flux in Primary Cosmic Rays from 0.5 GeV to 1 TeV with the Alpha Magnetic Spectrometer on the International Space Station, Phys. Rev. Lett. 113 (2014) 221102.
- [53] S. Della Torre et al., From Observations near the Earth to the Local Interstellar Spectra, in 25th European Cosmic Ray Symposium, 12, 2016 [1701.02363].

- [54] I. Angeli, A consistent set of nuclear rms charge radii: properties of the radius surface R(N,Z), Atom. Data Nucl. Data Tabl. 87 (2004) 185.
- [55] A. Majumdar, D.K. Papoulias and R. Srivastava, Dark matter detectors as a novel probe for light new physics, Phys. Rev. D 106 (2022) 013001 [2112.03309].
- [56] A. De Gouvêa, I. Martinez-Soler, Y.F. Perez-Gonzalez and M. Sen, Fundamental physics with the diffuse supernova background neutrinos, Phys. Rev. D 102 (2020) 123012 [2007.13748].
- [57] J.F. Beacom, The Diffuse Supernova Neutrino Background, Ann. Rev. Nucl. Part. Sci. 60 (2010) 439 [1004.3311].
- [58] S. Horiuchi, J.F. Beacom and E. Dwek, The Diffuse Supernova Neutrino Background is detectable in Super-Kamiokande, Phys. Rev. D 79 (2009) 083013 [0812.3157].
- [59] Super-Kamiokande collaboration, Supernova Relic Neutrino Search with Neutron Tagging at Super-Kamiokande-IV, Astropart. Phys. 60 (2015) 41 [1311.3738].
- [60] J.-W. Chen, H.-C. Chi, C.P. Liu and C.-P. Wu, Low-energy electronic recoil in xenon detectors by solar neutrinos, Phys. Lett. B 774 (2017) 656 [1610.04177].
- [61] Super-Kamiokande collaboration, Supernova Relic Neutrino Search at Super-Kamiokande, Phys. Rev. D 85 (2012) 052007 [1111.5031].
- [62] R. Essig, M. Sholapurkar and T.-T. Yu, Solar Neutrinos as a Signal and Background in Direct-Detection Experiments Searching for Sub-GeV Dark Matter With Electron Recoils, Phys. Rev. D 97 (2018) 095029 [1801.10159].
- [63] J. Lindhard, V. Nielsen, M. Scharff and P.V. Thomsen, Integral equations governing radiation effects. (notes on atomic collisions, iii), Kgl. Danske Videnskab., Selskab. Mat. Fys. Medd. 33 (1963).
- [64] F.M.L. Almeida, Jr., M. Barbi and M.A.B. do Vale, A Proposal for a different chi square function for Poisson distributions, Nucl. Instrum. Meth. A 449 (2000) 383 [hep-ex/9911042].
- [65] R. Reid, Chi-squared distribution table with sigma values, www.reid.ai/2012/09/chi-squared-distribution-table-with.html .
- [66] SENSEI collaboration, SENSEI: First Direct-Detection Constraints on sub-GeV Dark Matter from a Surface Run, Phys. Rev. Lett. 121 (2018) 061803 [1804.00088].
- [67] R. Essig, A. Manalaysay, J. Mardon, P. Sorensen and T. Volansky, First Direct Detection Limits on sub-GeV Dark Matter from XENON10, Phys. Rev. Lett. 109 (2012) 021301

- [1206.2644].
- [68] H. An, M. Pospelov, J. Pradler and A. Ritz, Directly Detecting MeV-scale Dark Matter via Solar Reflection, Phys. Rev. Lett. 120 (2018) 141801 [1708.03642].
- [69] DAMIC collaboration, Search for low-mass WIMPs in a 0.6 kg day exposure of the DAMIC experiment at SNOLAB, Phys. Rev. D 94 (2016) 082006 [1607.07410].
- [70] NEWS-G collaboration, First results from the NEWS-G direct dark matter search experiment at the LSM, Astropart. Phys. 97 (2018) 54 [1706.04934].
- [71] CDEX collaboration, Constraints on Spin-Independent Nucleus Scattering with sub-GeV Weakly Interacting Massive Particle Dark Matter from the CDEX-1B Experiment at the China Jinping Underground Laboratory, Phys. Rev. Lett. 123 (2019) 161301 [1905.00354].
- [72] EDELWEISS collaboration, Search for sub-gev dark matter via the migdal effect with an edelweiss germanium detector with nbsi transition-edge sensors, Physical Review D 106 (2022).
- [73] DarkSide collaboration, Search for Dark-Matter-Nucleon Interactions via Migdal Effect with DarkSide-50, Phys. Rev. Lett. 130 (2023) 101001 [2207.11967].
- [74] M.S. Mahdawi and G.R. Farrar, Constraints on Dark Matter with a moderately large and velocity-dependent DM-nucleon cross-section, JCAP 10 (2018) 007 [1804.03073].
- [75] PANDAX-II collaboration, Search for Cosmic-Ray Boosted Sub-GeV Dark Matter at the PandaX-II Experiment, Phys. Rev. Lett. 128 (2022) 171801 [2112.08957].