# Simulation of Quantum Transduction Strategies for Quantum Networks

Laura d'Avossa\*, Caitao Zhan<sup>†</sup>, Joaquin Chung<sup>†</sup>,
Rajkumar Kettimuthu<sup>†</sup>, Angela Sara Cacciapuoti\*, Marcello Caleffi\*
\*University of Naples Federico II (FLY: Future Communications Laboratory), <sup>†</sup>Argonne National Lab (USA)

Abstract—The Quantum Internet would likely be composed of diverse qubit technologies that interact through a heterogeneous quantum network. Thus, quantum transduction has been identified as a key enabler of the Quantum Internet. To better study heterogeneous quantum networks, the integration of a quantum transducer component into quantum networks simulators has become crucial. In this paper, we extend SeQUeNCe, a discrete-event simulator of quantum networks, with a quantum transduction component. Moreover, we explore two protocols for transmitting quantum information between superconducting nodes via optical channels, with a focus on the impact of quantum transduction on the transmission process. The performance of these protocols is analyzed and compared through simulations conducted using SeQUeNCe. Our preliminary results align with theoretical predictions, offering simulation-based validation of the protocols.

Index Terms—Quantum Internet, Quantum Transduction, Entanglement, Teleportation.

#### I. INTRODUCTION

The numerous challenges in the realization of the Quantum Internet have led the scientific community to converge toward the realization of a heterogeneous network that leverages different technologies with complementary features [1]–[4]. Indeed, qubits can be implemented with different platforms, each of them exhibiting advantages and disadvantages. Superconducting technology is regarded as a very promising quantum computing platform, because superconducting qubits can be easily fabricated and their gate implementation operates at fast speed. However, communication between superconducting qubits is enabled by microwave photons at cryogenic temperatures, which impedes the realization of large scale quantum networks of this technology [5]. Conversely, photonic technology is recognized as the most suitable technology to realize quantum communications at room temperature. Indeed, optical photons weakly interact with the environment that results in low decoherence and the possibility of preserving the quantum state in long distance transmission without relying on cryogenic temperatures [1]. Therefore, a realization of the Quantum Internet may consist of superconducting quantum

Angela Sara Cacciapuoti acknowledge PNRR MUR NQSTI-PE00000023, Marcello Caleffi acknowledges PNRR MUR project RESTART-PE00000001.

This material is based upon work supported by the U.S. Department of Energy, Office Science, Advanced Scientific Computing Research (ASCR) program under contract number DE-AC02-06CH11357 as part of the InterQuet quantum networking project.

nodes and optical quantum channels. However, superconducting qubits that communicate via microwave photons, cannot directly interact with optical photons due to the enormous gap among the frequency domains. Thus, it is mandatory to use a *quantum transducer*, which is a quantum interface that converts microwave photons into optical photons and vice-versa, effectively enabling the interaction between superconducting qubit platforms via optical technologies [6], [7].

However, quantum transducer hardware development is still at an early stage and their current efficiencies are very low. Meanwhile, quantum network simulators [8], [9] have played a crucial role in studying quantum network hardware [10], [11], protocols [12], [13], and applications [14], [15]. Thus, it is meaningful to leverage quantum network simulators to study the expected performance of quantum transducers in large-scale, heterogeneous quantum networks. Motivated by the above, this paper makes the following contributions:

- We design and implement a new quantum transducer module in a discrete-event quantum network simulator named SeQUeNCe [8], making SeQUeNCe the first quantum network simulator to have a quantum transducer hardware module.
- We implement two communication protocols for quantum transducers in SeQUeNCe that enable point-to-point quantum information transfer between superconducting nodes via an optical quantum channel.
- Given the quantum transducer module and two protocols in SeQUeNCe, we evaluate and compare their performance via extensive simulation studies. The studies focus on the impact of quantum transduction on quantum information transmission.

The paper is organized as follows. In Sec. II we introduce our quantum transduction protocols, while in Sec. III we present the design and implementation of the quantum transducer module in SeQUeNCe. In Sec. IV we show the results of our simulation analysis. Finally, in Sec. V we discuss the protocols performance and conclude the paper offering a glimpse into the future direction of this research topic.

# II. DIRECT VS. ENTANGLEMENT-BASED QUANTUM TRANSDUCTION

In a heterogeneous quantum network of superconducting nodes and optical channels, the transmission of quantum information via quantum transduction can be implemented by the following strategies: Direct Quantum Transduction (DQT) and Entanglement-based Quantum Transduction (EQT). In DQT, as suggested by the name, a direct transmission of quantum information is performed and the qubits are converted from one frequency to another. Conversely, the EQT strategy exploits quantum transduction for hybrid EPR generation (i.e., generation of entanglement between microwave and optical photons). Once the entanglement is successfully generated and distributed, the quantum teleportation protocol is performed.

# A. DQT: Protocol Description

For a quantum information transfer in DOT protocol, two frequency conversions are required: (1) up-conversion at the source node that converts a qubit from microwave to optical frequencies, and (2) down-conversion at the destination node that converts the optical qubit back to microwave. However, both these processes are not deterministic (i.e., there exists a non-zero probability that either or both conversion processes fail) [16], [17]. The quantum transducer exhibits successful conversion probability, also defined as conversion efficiency  $\eta$ , that strictly depends on the characteristic of the transducer hardware. Specifically, we denote by  $\eta_{\uparrow}$  the up-conversion efficiency and by  $\eta_{\downarrow}$  the down-conversion efficiency. Despite big efforts in the realization of quantum transducers, the conversion efficiency values of current hardware platforms are in the order of  $10^{-2}$  [18], [19]. Thus, obtaining high efficiency values remains an open and crucial challenge [20]. Added to the limitations given by no-deterministic conversions are the losses of the quantum channel through which the information is transmitted. Indeed, if quantum information is lost or damaged by channel noise, it cannot be recovered with a copy made earlier due to the no-cloning theorem. For these reasons, DOT is not the optimal strategy for quantum information transmission.

# B. EQT: Protocol Description

As mentioned above, the EQT strategy exploits quantum transduction for hybrid EPR generation, instead of converting the information qubit from one frequency to another as done in DQT. Indeed, while the state-of-the-art technology does not enable the achievement of high values of conversion efficiency, it is possible to generate hybrid entanglement, i.e., entanglement between two different (optical and microwave) domains [16], [17]. In the proposed EQT protocol, hybrid entanglement is generated at both source and destination therefore the entanglement generation occurs "at both ends" [21], [22]. Specifically, two different interactions can lead to the generation of entanglement. On the one hand, a spontaneous parametric down-conversion<sup>1</sup> (SPDC) of an input pump field (blue detuned pump) can generate entanglement between optical and microwave fields within the transducer [16], [24]. On the other hand, with a specific initialization of a microwave field inside the transducer, a beam splitter interaction enabled by a different frequency input pump (red detuning) can led the conversion of a microwave photon into an optical photon [24]. In this second scenario, assuming that the generated bipartite entanglement is an EPR pair formed by two photons, it can be expressed with *Fock* state notation as:

$$|\Psi_{MO}^{s}\rangle = \frac{1}{\sqrt{2}}(|0_{M}^{s}1_{O}^{s}\rangle + |1_{M}^{s}0_{O}^{s}\rangle).$$
 (1)

with the subscripts  $(\cdot_M)$  and  $(\cdot_O)$  denoting the photon domain (i.e., microwave and optical), and the superscript  $(\cdot^s)$  denoting the "location" of each ebit at the source. Specifically, in (1) the term  $|0_M^s 1_O^s\rangle$  denotes the event when the microwave photon is successfully converted into an optical photon, while the term  $|1_M^s 0_O^s\rangle$  denotes the event when the microwave photon is not converted into an optical photon.

**Remark.** In case of SPDC, the generated hybrid entanglement is in the form  $|\Phi^s_{MO}\rangle = \frac{1}{\sqrt{2}}(|0^s_M0^s_O\rangle + |1^s_M1^s_O\rangle)$ , which is equivalent to (1) up to a basis change. However, in the network simulator, we model the transducer as a component able to perform beam splitter interaction, as described in Sec.III. With this strategy, a single component model can simulate both direct conversion and hybrid entanglement generation.

**Remark.** The assumption of an EPR state – i.e., a maximally entangled state in (1) – depends on a careful setting of the transduction hardware parameters [24]. For instance, in the case of beam splitter interaction, having  $\eta_{\uparrow} = 0.5$  is necessary for maximizing the entanglement [2].

Once the entanglement generation process is performed within the source and destination transducers, the optical photons of each generated EPR are transmitted through optical quantum channels to a beam splitter in the middle of the link followed by two detectors. This setup is unable to distinguish the which-path information [24], [25]. When one of the two detectors clicks, it indicates that at least one optical photon has been generated. However, due to path erasure, we cannot determine whether this photon was generated by conversion from the microwave-initialized state at the source or at the destination. As a result, we are unable to determine if there is a microwave photon present at either location. This generates a path-entanglement [26] between the microwave photon at the source and the one at the destination [24], thus the overall effect of the beam splitter and detectors performs entanglement swapping [27]. Specifically, the detectors project the received optical photons into a Bell state and the heralded signal (i.e., the detector-click) indicates the distribution of entanglement between the remote superconducting processors [28]:

$$\left|\Psi_{MM}^{sd}\right\rangle = \frac{1}{\sqrt{2}} (\left|0_M^s 1_M^d\right\rangle + \left|1_M^s 0_M^d\right\rangle). \tag{2}$$

Once entanglement between source s and the destination d nodes is heralded, the teleportation of the information qubit can now be performed. One of the advantages of EQT over DQT is the fact that the quantum information to be transferred is never directly converted from one frequency to another. On the contrary, the frequency conversion acts on the entanglement only, which, being a communication resource

<sup>&</sup>lt;sup>1</sup>Spontaneous parametric down-conversion is a non-linear optical process where a photon spontaneously splits into two photons of lower energies [23].

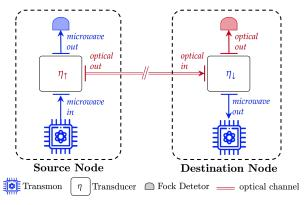


Fig. 1: DQT system setup.

rather than information, it is not constrained by the no-cloning theorem [29]. Thus, even if the photon encoding the quantum correlation is lost during the transmission through optical channels, it can be re-transmitted multiple times, as many as needed.

**Remark.** The proposed scheme assumes that microwave photon conversion into optical is successful in only one end (either source or destination). On the contrary, it may happen that both conversion processes succeed, resulting in two emitted optical photons arriving at the beam-splitter and detectors setup. As a result, the state shared between source and destination is  $|0_M^s\rangle |0_M^d\rangle$  and it is not the entangled state in Eq. (2). However, due to path-erasure, if the detectors used are not photon-counting, one detector click is triggered despite two photons reaching the beam-splitter and detectors setup, resulting in the erroneous heralding of entanglement between the remote nodes.

#### III. SEQUENCE MODULE DESIGN

In this section, we show our design and implementation of the DOT and EOT modules in SeQUeNCe, a customizable discrete event simulator of quantum networks [8]. The software framework of SeQUeNCe abstracts a simplified quantum network architecture composed of several modules. Among them, the hardware module is used to model elementary hardware building blocks of quantum networks including quantum gates, quantum memories, quantum channels, and classical channels. Our contribution extends the hardware module of SeQUeNCe with the first quantum transducer component that models the conversion of a microwave photon into an optical photon and vice-versa via a beam splitter interaction. As mentioned in Sec. II-A, the conversion probability is determined by the system's conversion efficiency, which is an adjustable parameter in our transducer component. The transducer has one input that can be microwave or optical depending on the "direction" of the desired conversion, and two outputs, one optical and one microwave, indicating whether the direct conversion is successful or not. While a quantum transducer can have different physical implementations [7] (e.g., optoelectro-mechanical and electro-optical), the proposed model is

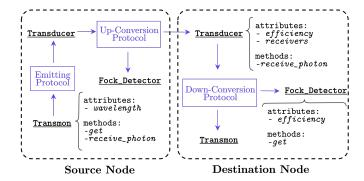


Fig. 2: DQT high-level design. Attributes can be manually set while methods are called within the protocols.

independent from the physical transducer realization allowing the proposed study to be abstracted from specific hardware. As anticipated in the remark of Sec. II-B, the same component is exploited to model both the direct conversions of the quantum information to be transferred in the DQT protocol and the intrinsic path-entanglement generation to be distributed in the EQT protocol. In addition to the transducer, other custom components have been created within the hardware module of SeQUeNCe to implement the proposed protocols.

# A. DQT Module Design

- 1) Set-up: DQT protocol simulations aim to evaluate the probability of successful distribution of quantum information. Specifically, at the source node, a transmon – an example of superconducting qubit implementation - stores the quantum information to be transmitted, and it emits microwave photons to the transducer within the source node. Upon receiving a microwave photon, the transducer may or may not convert it into an optical photon. If the conversion fails, the unconverted microwave photon is detected by the click of a microwave detector within the source node. If the conversion is successful, microwave photons successfully converted to the optical domain are sent via optical fiber to the destination node where a second transducer performs a down-conversion. At the destination node, if the down-conversion fails, an optical detector within the receiver node is triggered. If the downconversion is successful, the microwave photon is sent to the destination transmon that can successfully update its quantum state. Fig. 1 shows the system setup.
- 2) Design: For the proposed point-to-point DQT communication scheme in SeQUeNCe, both Source and Destination nodes are inherited from the Node class, while the quantum channel is inherited from the OpticalChannel class. As depicted in Fig. 1, each node has three main hardware components: transmon, transducer, and Fock\_detector. The hardware components have the following attributes and methods:
  - Transmon
    - wavelength attribute: is the frequency of the output microwave photon,
    - get method: set transmon quantum state,

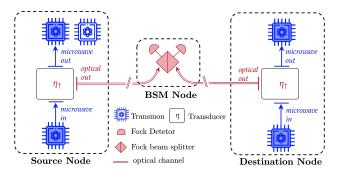


Fig. 3: EQT system setup. Classical channels for the teleportation protocol are omitted to maintain clarity.

- receive\_photon method: keeps track of received microwave photons
- Transducer:
  - efficiency attribute: set the bi-directional transducer conversion efficiency,
  - receiver attribute: list of transducer outputs.
  - receive\_photon method: keeps tracks of received photons in the Transducer.
- Fock\_Detector:
  - efficiency attribute: set Detectors efficiency
  - get method: keeps tracks of the number of received photons in the Fock\_Detector

The class structure of our implementation enables a modular approach that allows individual functional components to be easily reused for other cases of study. Attributes of each component have to be manually set within the software. After the custom components are initialized, the custom protocols are created to control and monitor hardware: *Emitting protocol*, *Up-Conversion protocol*, and *Down-conversion protocol*. A high-level block diagram (see Fig. 2) summarizes our custom components, highlighting some of their key attributes and methods and the implemented protocols. DQT protocol implementation is available in [30].

# B. EQT Module Design

1) Setup: For the EQT protocol, entanglement generation and distribution is the most complex process that requires detailed discussion. Therefore, in SeQUeNCe we study the entanglement distribution process and evaluate the percentage of successfully entangled pairs distributed, assuming that the teleportation protocol is noiseless. In other words, we can assume that if the entanglement is successfully generated and distributed the quantum information itself has been successfully transmitted from source to destination because of zeronoise local operation and classical communication (LOCC). Specifically, in the EQT protocol microwave photons are sent from two transmons – one at the Source Node and one at the Destination Node – to their respective transducers. It is important to highlight that, different from DQT, in EQT neither of the microwave photons sent by the transmons constitute the

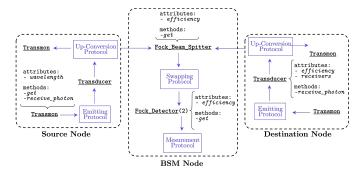


Fig. 4: EQT high-level design. Attributes can be manually set while methods are called within the protocols.

quantum information to be transmitted, but they are "ancilla" qubits that generate hybrid entanglement through transduction (depicted in shaded blue in Fig. 3). After receiving the microwave photons, both transducers implement an upconversion process sending the eventually converted optical photons to a Bell state measurement (BSM) node that performs the entanglement swapping as explained in detail in Sec. II-B. Fig. 3 shows the system setup, while Fig. 4 shows the highlevel design of the components in SeQUeNCe. Different from DQT, in EQT if the up-conversions fails, the non-converted microwave photons are sent to another transmon on each node rather than to microwave detectors. This is done for two key reasons: (1) a detection of the microwave photon measures the quantum state of the qubit, effectively destroying the entanglement itself; and (2) after the entanglement distribution process succeeds, the transmon at the source that receive or not the microwave photon has to interact with the transmon (the non-shaded transmon in Fig. 3) that stores the quantum information to perform quantum teleportation.

2) Design: In EQT, each node of the setup is customized with different hardware components. Besides the components presented in Sec. III-A, Fock\_Beam\_splitter is introduced:

Fock\_Beam\_splitter:

- receivers attributes are the output ports of the component
- *send\_photon method* send an optical photon into one of the two receivers.

The custom "protocols" created to perform EQT are *Up-Conversion protocol*, *Swapping protocol* and *Measurement protocol*. EQT protocol implementation is available in [30].

## IV. SIMULATION RESULTS

To compare the proposed protocols, we evaluate communication metrics using numerical simulations in SeQUeNCe.

# A. DQT Simulation Results

In SeQUeNCe, the emission of a microwave photon from the transmon is periodically simulated with a period in the order of a few tens of microseconds. The period takes into account the duration of the photon emission by the transom

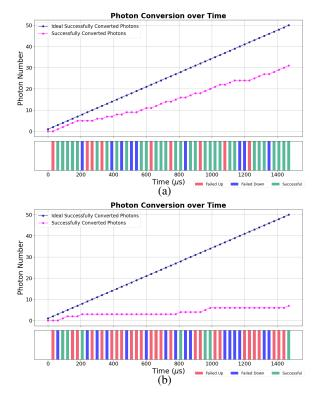


Fig. 5: Simulation of DQT over 1.5 ms of simulation time with  $\eta_{\uparrow} = \eta_{\downarrow} = 0.85$  in (a) and  $\eta_{\uparrow} = \eta_{\downarrow} = 0.5$  in (b).

and the frequency conversions<sup>2</sup>. Fig. 5a shows our simulation results when the conversion efficiency of both transducers is set to 85% with a simulation time of  $1.5\ ms\ (N=50)$ . Specifically, it presents the simulated  $(n_s)$  vs. the ideal  $(n_i)$  number of photons successfully transmitted, where  $n_i$  implies lossless transducers  $(\eta_{\uparrow}=\eta_{\downarrow}=1)$ , i.e., one successfully transmitted photon for each period:  $n_i=N$  tracking when the up and down conversions have failed. The probability of a successful quantum information transfer  $p=\frac{n_s}{N}$  in a point-to-point link can be expressed as a function of the transducers conversion efficiency as follows [2]:

$$p = \eta_{\uparrow}^s \eta_{\downarrow}^d \tag{3}$$

where the superscripts  $(\cdot^s)$  and  $(\cdot^d)$  denote the "location" of the transducer at the source and destination nodes respectively.

The simulation results show that it is possible to achieve p=0.62, a closer approximation to the expected value p=0.72 obtained from Eq. 3, by increasing the number of microwave samples or, equivalently, extending the duration of the simulation. However, 0.85 conversion efficiency is well beyond values that can be achieved with the current state-of-the-art technology and a reduction of this value leads to a significant worsening of the protocol performance. Fig. 5b

shows the simulation results with transducers conversion efficiency set to 50%. It is evident that the number of successfully transmitted microwave photons is lower than the previous case and the number of failed conversions dramatically increases. The maximum reachable value for p is 0.25 and the simulation results only give p=0.14. Furthermore, a conversion efficiency of 0.5 is still very high compared to the efficiencies currently achievable with existing technologies. These simulation results confirm that direct conversion is not a viable strategy for quantum information transmission.

## B. EQT Simulation Results

Similarly to DQT, the EQT simulation is performed for N=50 periods. Both transmons at source and destination nodes emit a microwave photon in each period and each period takes into account duration time of microwave photon emission, entanglement generation through transduction and BSM (simulation time of 2 ms). In this case, SeQUeNCe keeps track of the detectors clicks to identify successful entanglement generation and distribution for each period. Specifically, we call  $p_e = \frac{n_s^e}{n_s^e}$  the probability of entanglement distribution, where  $n_s^e$  and  $n_i^e$  constitute the simulated and ideal number of successfully distributed entangled photons, respectively; and  $n_i^e$  coincide with the number of periods N. In general  $p_e$ does not correspond to the probability of a detector click  $p_c$ because of the the noise introduced by the optical detectors. More into details, as anticipated in Sec. II-B it could happen that the BSM node is reached by two optical photons. This means that the up-conversion processes at both transducers have been successful and there is no entanglement between sender and receiver node. Fig 6 shows our simulation results utilizing different detector types with transducers conversion efficiency of 50%. With Photon Counting Detectors (PCD) the probability of a single click can be expressed as a function of the transducer conversion efficiency [2]:

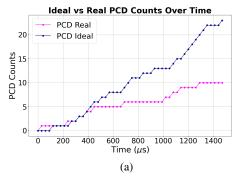
$$p_c^{PCD} = 2(\eta_{\uparrow} - \eta_{\uparrow}^2) \tag{4}$$

PCD are able to distinguish if the detector trigger is given by one or more optical photon. Therefore, the case of two successful conversion is not identified as an entangled state shared between source and destination. For this reason it results that  $p_c^{PCD} = p_e$ . On the other hand, if the detectors are not ideal (i.e., the detector efficiency is lower than one),  $p_c^{PCD}$  can be lower or higher than  $p_e$ . Indeed, the efficiency of real PCD could cause some entangled states to be lost or introduce erroneously herald entanglement and, therefore, dark counts. Fig 6a shows simulation results exploiting ideal and real PCD. Differently from photon counting detectors, Single Photon Detectors (SPD) are not able to distinguish if a detector click is triggered by one or two photons. In this case the probability of a single detector click is expressed as follows:

$$p_c^{SPD} = 2\eta_{\uparrow} - \eta_{\uparrow}^2 \tag{5}$$

In this case, only a fraction  $\frac{2\eta_{\uparrow}-2\eta_{\uparrow}^2}{2\eta_{\uparrow}-\eta_{\uparrow}^2}$  of clicks correspond to entanglement generation, with the remaining click fraction corresponding to a failed attempt [2].

<sup>&</sup>lt;sup>2</sup>In the proposed scenario the distance between source and destination is assumed smaller than the the attenuation length of the fiber and therefore the fiber effects on optical photon propagation are negligible.



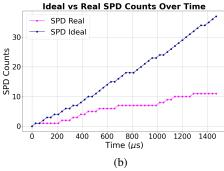


Fig. 6: Simulation results of EQT over 1.5 mssimulation time, with  $\eta_{\uparrow}=0.5$ .

Metric		Theoretical	Measured
Ideal	$p_c^{PCD}$	0.5	0.46
	$p_c^{SPD}$	0.75	0.74
Real	$p_c^{PCD}$	0.22	0.2
	$p_c^{SPD}$	0.28	0.22

TABLE I: Theoretical vs Measured values of probability of single detector click.

Finally, in case of non-ideal SPD, a lower detector efficiency  $\eta_d$  makes the detector count always lower than the ideal case. Fig 6b shows simulation results using both ideal and real SPD. Simulated vs expected theoretical values are reported in Tab. I.

#### V. DISCUSSION AND CONCLUSION

In this paper, we presented two different communication models for quantum information transmission via quantum transduction. We evaluated of the proposed strategies using SeQUeNCe; our simulations constitute an experimental validation of theoretical results. Indeed, the values obtained are consistent with the expected ones and the simulations results confirm that the EQT protocol is a preferable strategy over the DQT. Indeed, under the same conditions ( $\eta_{\uparrow}=0.5$ ) and assuming noiseless LOCC, the EQT protocol allows to have a probability of heralded distributed entanglement  $p_e$  higher than the probability of successfully transferring the information qubit p. Additionally, the software structure is modular and can be exploited for other protocols and larger network topologies. The transducer model can be easily extended by introducing additional noise within the transducer itself or in the proposed

network, allowing higher accuracy of the model. For these reasons, the implemented protocols in SeQUeNCe could be of significant interest to the scientific community.

#### REFERENCES

- [1] A. S. Cacciapuoti, M. Caleffi, F. Tafuri, F. S. Cataliotti, S. Gherardini, and G. Bianchi, "Quantum internet: Networking challenges in distributed quantum computing," *IEEE Network*, vol. 34, no. 1, pp. 137–143, 2020.
- [2] L. d'Avossa, A. S. Cacciapuoti, and M. Caleffi, "Modelling quantum transduction for multipartite entanglement distribution," arXiv preprint arXiv: 2407.04015, 2024.
- [3] —, "Quantum Transduction Models for Multipartite Entanglement Distribution," *IEEE QCNC 2024*, June 2024.
- [4] L. d'Avossa *et al.*, "Towards the quantum internet: entanglement rate analysis of high-efficiency electro-optic transducer," 9 2023.
- [5] G. Wendin, "Quantum information processing with superconducting circuits: a review," *Reports on Progress in Physics*, vol. 80, 2017.
- [6] M. Caleffi, A. S. Cacciapuoti, and G. Bianchi, "Quantum internet: From communication to distributed computing!" in ACM NANOCOM, 2018.
- [7] N. Lauk, N. Sinclair, S. Barzanjeh *et al.*, "Perspectives on quantum transduction," *Quantum Science and Technology*, vol. 5, 02 2020.
- [8] X. Wu et al., "SeQUeNCe: a customizable discrete-event simulator of quantum networks," Quantum Science and Technology, vol. 6, 2021.
- [9] T. Coopmans et al., "Netsquid, a network simulator for quantum information using discrete events," Communications Physics, vol. 4, no. 1, 2021.
- [10] A. Zang, A. Kolar, J. Chung et al., "Simulation of entanglement generation between absorptive quantum memories," in IEEE QCE, 2022.
- [11] K. S. Soon, N. Benchasattabuse et al., "Performance of quantum networks using heterogeneous link architectures," in IEEE QCE, 2024.
- [12] A. Dahlberg, M. Skrzypczyk, T. Coopmans et al., "A link layer protocol for quantum networks," in ACM SIGCOMM, Aug. 2019.
- [13] M. Ghaderibaneh, C. Zhan et al., "Efficient quantum network communication using optimized entanglement swapping trees," IEEE TQE, 2022.
- [14] M. Caleffi et al., "Distributed quantum computing: A survey," Computer Networks, vol. 254, p. 110672, 2024.
- [15] O. Bel and M. Kiran, "Simulators for quantum network modelling: A comprehensive review," 08 2024.
- [16] J. Wu, C. Cui, L. Fan et al., "Deterministic microwave-optical transduction based on quantum teleportation," Physical Review Applied, 2021.
- [17] M. Tsang, "Cavity quantum electro-optics. ii. input-output relations between traveling optical and microwave fields," *Physical Review A*, vol. 84, no. 4, p. 043845, 2011.
- [18] N. J. Lambert et al., "Coherent conversion between microwave and optical photons—an overview of physical implementations," Advanced Quantum Technologies, 2020.
- [19] L. Fan, C.-L. Zou, R. Cheng et al., "Superconducting cavity electrooptics: a platform for coherent photon conversion between superconducting and photonic circuits," *Science advances*, vol. 4, no. 8, 2018.
- [20] C. Zhong, X. Han, and L. Jiang, "Microwave and optical entanglement for quantum transduction with electro-optomechanics," *Phys. Rev. Appl.*, vol. 18, p. 054061, Nov 2022.
- [21] A. S. Cacciapuoti et al., "When entanglement meets classical communications: Quantum teleportation for the quantum internet," IEEE TCOM, 2020.
- [22] W. Kozlowski et al., "Architectural Principles for a Quantum Internet," RFC 9340, Mar. 2023.
- [23] C. Couteau, "Spontaneous parametric down-conversion," Contemporary Physics, vol. 59, no. 3, pp. 291–304, 2018.
- [24] S. Krastanov et al., "Optically heralded entanglement of superconducting systems in quantum networks," Phys. Rev. Lett., vol. 127, p. 040503, 2021
- [25] R. Pakniat, M. H. Zandi et al., "On the entanglement swapping by using the beam splitter," European Physical Journal Plus, vol. 132, 2017.
- [26] F. Monteiro, V. C. Vivoli, Guerreiro et al., "Revealing genuine optical-path entanglement," Phys. Rev. Lett., vol. 114, p. 170504, May 2015.
- [27] H.-J. Briegel et al., "Quantum repeaters: The role of imperfect local operations in quantum communication," Phys. Rev. Lett., vol. 81, 1998.
- [28] L. Duan et al., "Long-distance quantum communication with atomic ensembles and linear optics," *Nature*, vol. 414, pp. 413–8, 12 2001.
- [29] J. Illiano et al., "Quantum internet protocol stack: A comprehensive survey," Computer Networks, p. 109092, 2022.
- $[30] \ https://github.com/lauradavossa/SeQUeNCe/.$