Optical evolution of AT 2024wpp: the high-velocity outflows in Cow-like transients are consistent with high spherical symmetry

M. Pursiainen,^{1‡*} T. L. Killestein,^{2‡} H. Kuncarayakti,² P. Charalampopoulos,² J. Lyman,¹ R. Kotak,² G. Leloudas,³ D. Coppejans,¹ T. Kravtsov,² K. Maeda,⁴ T. Nagao,^{2,5,6} K. Taguchi,⁴ K. Ackley,¹ V. S. Dhillon,^{7,8} D. K. Galloway,⁹ A. Kumar,^{10,1} D. O'Neill,¹ G. Ramsay,¹¹ D. Steeghs¹

Accepted XXX. Received YYY; in original form ZZZ

ABSTRACT

We present the analysis of optical data of a bright and extremely-rapidly evolving transient, AT 2024wpp, whose properties are similar to the enigmatic AT 2018cow (aka the 'Cow'). AT 2024wpp rose to a peak brightness of $c=-21.9\,\mathrm{mag}$ in 4.3 d and remained above the half-maximum brightness for only 6.7 d. The blackbody fits to the multi-band photometry show that the event remained persistently hot ($T \geq 20000\,\mathrm{K}$) with a rapidly receding photosphere ($v \sim 11500\,\mathrm{km/s}$) until the end of the photometric dataset at +16.1 d post-discovery. This behaviour mimics that of AT 2018cow, albeit with a several times larger photosphere. The spectra are consistent with blackbody emission throughout our spectral sequence ending at +21.9 d, showing a tentative, very broad emission feature at $\sim 5500\,\mathrm{Å}$ – implying that the optical photosphere is likely within a near-relativistic outflow. Furthermore, reports of strong X-ray and radio emission cement the nature of AT 2024wpp as a likely Cow-like transient. AT 2024wpp is only the second event of the class with optical polarimetry. Our BVRI observations obtained from +6.1 to +14.4 d show a low polarisation of $P \lesssim 0.5\%$ across all bands, similar to AT 2018cow that was consistent with $P \sim 0\%$ during the same outflow-driven phase. In the absence of evidence for a preferential viewing angle, it is unlikely that both events would have shown low polarisation in the case that their photospheres were aspherical. As such, we conclude that the near-relativistic outflows launched in these events are likely highly spherical, but polarimetric observations of further events are crucial to constrain their ejecta geometry and stratification in detail.

Key words: stars: black hole – supernovae: general – supernova: individual: AT2024wpp

1 INTRODUCTION

Modern wide-field, high-cadence transient surveys have revolutionised the field of time-domain astronomy, by allowing the discovery of extragalactic phenomena that evolve faster than expected of standard supernovae (SNe). These were recognised as an abundant population in archival searches of surveys such as the Pan-STARRS1 Medium Deep Survey (Drout et al. 2014), and the Dark Energy Survey (Pursiainen et al. 2018; Wiseman et al. 2020), resulting in large samples of spectroscopically unclassified fast transients. Their light curves evolve too rapidly to be explained purely by the decay of radioactive ⁵⁶Ni, the canonical power source of standard SNe, and

alternative mechanisms have been sought to explain observed properties. It is now known that many of them are likely Type Ibn/Icn SNe (e.g. Ho et al. 2023b), powered by the interaction between their ejecta and surrounding H-poor circumstellar material (CSM). However, since 2018, a particularly luminous, engine-driven subclass of these events, dubbed 'Cow-like' transients after their prototype AT 2018cow, has held the spotlight.

AT 2018cow is one of the most remarkable extragalactic transients discovered in recent years. It rose to a peak brightness of ~ -20.5 mag in the optical in a mere 2.5 d, before hastily declining at 0.2 mag/d (e.g. Prentice et al. 2018; Perley et al. 2019). For the first ~ 15 d, its spectra were consistent with blackbody emission ($\gtrsim 20000$ K) with some extremely broad emission lines that were indicative of a high expansion velocity of $\sim 0.1c$. The subsequent spectra showed

¹Department of Physics, University of Warwick, Gibbet Hill Road, Coventry CV4 7AL, UK.

²Department of Physics and Astronomy, University of Turku, Vesilinnantie 5, Turku FI-20014, Finland.

³DTU Space, National Space Institute, Technical University of Denmark, Elektrovej 327, 2800 Kgs. Lyngby, Denmark.

⁴Department of Astronomy, Kyoto University, Kitashirakawa-Oiwake-cho, Sakyo-ku, Kyoto, 606-6 8502, Japan.

⁵Aalto University Metsähovi Radio Observatory, Metsähovintie 114, FI-02540 Kylmälä, Finland.

⁶Aalto University Department of Electronics and Nanoengineering, P.O. BOX 15500, FI-00076 Aalto, Finland.

⁷ Astrophysics Research Cluster, School of Mathematical and Physical Sciences, University of Sheffield, Sheffield, S3 7RH, UK.

⁸ Instituto de Astrofísica de Canarias, E-38205 La Laguna, Tenerife, Spain.

⁹ School of Physics & Astronomy, Monash University, Clayton VIC 3800, Australia.

¹⁰ Department of Physics, Royal Holloway, University of London Egham Hill, Surrey, TW20 0EX, UK

¹¹ Armagh Observatory & Planetarium, College Hill, Armagh, BT61 9DG.

E-mail: Miika.Pursiainen@warwick.ac.uk [‡] Joint first authorship

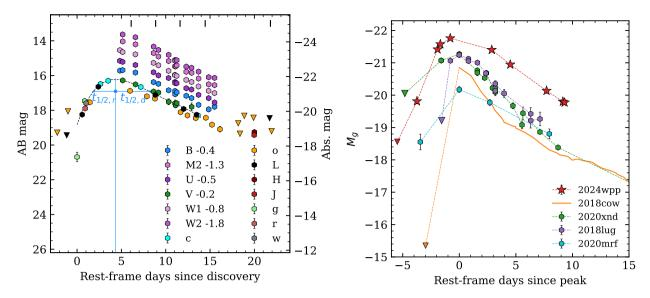


Figure 1. Left panel: Collated photometry of AT 2024wpp, corrected for Galactic reddening and shown in the transient rest-frame with respect to the ZTF first detection. Overplotted is a polynomial interpolation of ATLAS c and GOTO L bands to determine an approximate peak epoch and timescale – with these key parameters plotted. The vertical bars refer to the epochs of our spectra, but polarimetry was also obtained for the first four epochs. Offsets are applied to the *Swift* photometry for clarity. **Right panel:** comparison of AT 2024wpp to a number of literature Cow-like transients, with g-band photometric coverage: AT 2018cow (Perley et al. 2019), AT 2020xnd (Perley et al. 2021), AT 2018lug (Ho et al. 2020), and AT 2020mrf (Yao et al. 2022). Magnitudes are corrected for Galactic extinction, and distance moduli are computed from the host redshift using the same cosmology as for AT 2024wpp.

the emergence of skewed H and He emission at $v \sim 4000 \, \text{km/s}$, implying the presence of a relatively slowly expanding aspherical ejecta (Margutti et al. 2019). Despite first being discovered in the optical, AT 2018cow was remarkably luminous across all wavelength regimes from radio to gamma-rays (e.g. Sandoval et al. 2018; Ho et al. 2019; Margutti et al. 2019; Kuin et al. 2019; Nayana & Chandra 2021), further supporting the extreme outflows and suggesting a presence of a central source for the X-rays emission.

Following Margutti et al. (2019), who performed a multiwavelength analysis of AT 2018cow, the observed properties can be understood via a central engine, likely a compact object (e.g. Pasham et al. 2021), surrounded by a complex aspherical ejecta structure: with near-relativistic polar outflows, and a lower velocity (~ 3000 km/s) equatorial ring/torus. During the first ~ 15 d, when the spectra are blue and featureless, the optical emission arises from reprocessed X-ray emission through a photosphere formed in the high-velocity outflow (see also e.g. Piro & Lu 2020; Uno & Maeda 2020; Calderón et al. 2021; Chen & Shen 2022). This photosphere eventually recedes to the equatorial torus closer to the central engine, as the reprocessing becomes less efficient in time and the polar outflow dissipates, thus explaining the emerging narrow emission lines. While the ejecta profile is fairly well understood, the nature of the phenomena themselves is not, and the possible scenarios range from tidal disruption events (TDEs) with intermediate-mass black holes (e.g. Perley et al. 2019), engine-powered SNe (e.g. Prentice et al. 2018) and failed SNe with prompt accretion disk formation (Margutti et al. 2019), to a merger of a black hole and Wolf-Rayet star (Metzger 2022). There are now six transients reported in the literature that exhibit similar multi-wavelength properties to AT 2018cow. These are: AT 2018lug (ZTF18abvkwla; Ho et al. 2020), CSS161010 (Coppejans et al. 2020; Gutiérrez et al. 2024a), AT 2020xnd (ZTF20acigmel; Perley et al. 2021; Bright et al. 2022), AT 2020mrf (Yao et al. 2022), AT 2022tsd (Ho et al. 2023a; Matthews et al. 2023), and AT 2023fhn (Chrimes et al. 2023, 2024). Here, we refer to the events as 'Cow-like' transients after the prototype, AT 2018cow, but note that these events are also often referred to as luminous fast blue optical transients (LFBOTs; Metzger 2022).

Optical polarimetry is a powerful observational technique that can be used to constrain the geometry of events with electron scattering photospheres, such as SNe (e.g. Wang & Wheeler 2008) and TDEs (e.g. Leloudas et al. 2022). Out of the Cow-like events, only the prototype AT 2018cow has any optical polarimetry, though this shows intriguing results. Maund et al. (2023) report high (≤ 7%) wavelength-dependent polarisation at +5.7 d post-explosion that declined rapidly, attributed to a shock breakout through an optically thick, physically thin disk. The high polarisation is supported by multi-epoch spectral polarimetry obtained at the 2.3m Bok telescope, between phases +6.0 - 8.9 d (Smith et al. 2018). The last two epochs of Bok polarimetry (≥ 8 d) also constrained the polarisation to be consistent with Milky Way (MW) interstellar polarisation (ISP) with an error of $\delta P \sim 0.1\%$, implying that AT 2018cow showed zero polarisation and is consistent with a high degree of spherical symmetry at this phase. Obtaining polarimetry of other Cow-like transients is crucial to investigate the geometry of the two ejecta components, but as these events have an intrinsically low rate ($\leq 400 \,\mathrm{Gpc^{-3}yr^{-1}}$, ≤ 0.6% of core-collapse SNe; Coppejans et al. 2020), they are typically distant and too faint for high-quality polarimetry to be obtained.

AT 2024wpp, the newest candidate for the class, was first identified in ZTF survey data on 2024 Sept 26 (Ho et al. 2024), showing a fast rise of ~ 3 mag in a day. Subsequent follow-up observations showed strong X-ray emission in *Swift* (Srinivasaragavan et al. 2024) and *NuSTAR* (Margutti et al. 2024), strong radio emission at 10 and 15 GHz (Schroeder et al. 2024) and verified the transient's association with a diffuse, extended host galaxy at a separation of 3.1" at redshift z=0.0868 (Perley et al. 2024, approx 5.2 kpc). With a peak brightness of nearly -22 mag, rapid evolution timescale, and strong X-ray and radio detections, AT 2024wpp likely belongs to the herd of Cow-like transients.

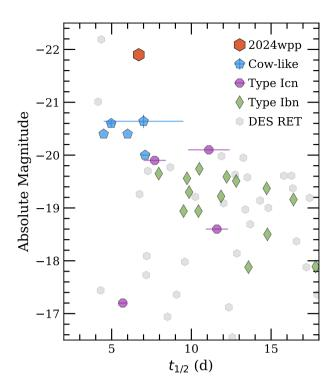


Figure 2. Absolute magnitude and time above half-maximum brightness for selected populations of fast-evolving extragalactic transients. The values for AT 2024wpp are estimated from the light curve fit presented in Figure 1. The comparison objects are shown in either observer-frame g- or r-band, as provided in the literature. The values are collected from following source: Cow-likes (Perley et al. 2019; Ho et al. 2020; Perley et al. 2021; Yao et al. 2022; Ho et al. 2023a); Type Icn SNe (Pellegrino et al. 2022), Type Ibn SNe (ZTF Bright Transient Survey; Fremling et al. 2020; Perley et al. 2020) and the Dark Energy Survey sample of rapidly evolving transients (RETs; Pursiainen et al. 2018). Uncertainties are shown if available. The bands of individual RETs (g, r, i or z) were chosen to be the closest to the GOTO L/ATLAS c used for AT 2024wpp in their respective rest frames.

In this paper, we present the analysis of optical photometry, spectroscopy and polarimetry of AT 2024wpp. The paper is structured as follows: In Section 2, we introduce the datasets and how they were reduced, in Sections 3-5 we present the analysis of the observations and discuss the implications for the class of Cow-like events, and in Section 6 we conclude our findings. Throughout this paper, we assume the Planck Collaboration et al. (2020) Λ CDM cosmology. Using the redshift z=0.0868 (Perley et al. 2024), this corresponds to a distance modulus to the host of AT 2024wpp of $\mu=38.06$ mag. All magnitudes are given in the AB system. The phases in this paper are given in the transient rest frame relative to the ZTF first detection at MJD = 60578.44 (Ho et al. 2024).

2 OBSERVATIONS AND DATA REDUCTION

We collated all available photometry on AT 2024wpp. AT-LAS (Tonry et al. 2018; Smith et al. 2020) o- and c-band photometry was retrieved via the ATLAS Forced Photometry Server (Shingles et al. 2021), and combined per-quad using the inverse-variance-weighted mean of forced flux, with sigma clipping to remove discrepant points. Upper limits were also re-computed based on the stacked fluxes and their uncertainties, with 5σ limits being used in practice. Photometry from the Gravitational-wave Optical Transient

Observer (GOTO; Steeghs et al. 2022; Dyer et al. 2024) in the Lband was retrieved via the GOTO Forced Photometry service (Jarvis et al., in prep.). We also collated all publicly-available photometry from relevant Transient Name Server¹ (TNS) AstroNotes and discovery reports. The Neil Gehrels Swift Observatory (Swift) observed AT 2024wpp as part of a number of target-of-opportunity programs (PIs: Margutti, Srinivasaragavan, Brown, Coughlin). The images from Swift Ultraviolet/Optical Telescope (UVOT; Roming et al. 2005) were reduced, and photometry in W1, M2, W2, U, B, V bands was performed following the methodology of Charalampopoulos et al. (2024). We do not consider Swift XRT observations in this work. Finally, we obtained one epoch of near-infrared (NIR) JH-band imaging with the Nordic Optical Telescope near-infrared Camera and spectrograph (NOTCAM) instrument mounted on the Nordic Optical Telescope (NOT) at +20 d. Observations were taken with a 9-position box dither pattern, reduced with standard procedures, and measured with aperture photometry, which was then calibrated using 2MASS stars in the field. Photometry is corrected for Galactic extinction assuming $E(B - V) = 0.0253 \pm 0.0025$ mag (Schlafly & Finkbeiner 2011) and $R_V = 3.1$, using the filter curves hosted at the SVO Filter Profile Service (Rodrigo et al. 2012; Rodrigo & Solano 2020). In lack of evidence for notable host extinction, we do not account for it in our analysis.

We obtained a sequence of optical spectra of AT 2024wpp using the Kyoto Okayama Optical Low-dispersion Spectrograph with optical-fiber Integral Field Unit (KOOLS-IFU; Matsubayashi et al. 2019) instrument on Seimei Telescope and Alhambra Faint Object Spectrograph and Camera (ALFOSC), mounted on the Nordic Optical Telescope (NOT). The observation logs, with salient details about the data, are provided in Table A1. The spectrum at +5.8 d taken with KOOLS-IFU was reduced using the Hydra package in IRAF (Barden et al. 1994) and a reduction software developed for KOOLS-IFU data², following the standard procedures (bias, sky subtraction, wavelength calibration with Arc lamps, and relative flux calibration). We used VPH-blue grism with a spectral resolution of ~ 500; while it officially gives the wavelength coverage of 4100–8900 Å, we cut the low-SNR portions of the spectrum, resulting in 4600–8000 Å in the final spectrum. Optical spectra obtained with NOT/ALFOSC starting at +6.1 d post-detection were reduced with PyNOT³ reduction pipeline. Spectra are corrected for Galactic reddening using the Fitzpatrick (1999) dust law, assuming $E(B-V) = 0.0253 \pm 0.0025$ mag (Schlafly & Finkbeiner 2011) and $R_V = 3.1$. We do not perform absolute flux calibration on the spectra with contemporaneous photometry owing to sparse multi-colour photometry available, but deem the relative flux calibration to be more than adequate to discuss the overall spectroscopic evolution.

We also obtained a sequence of multi-epoch *BVRI* polarimetry with NOT/ALFOSC. The imaging polarimetry was reduced with a custom-built reduction pipeline based on photutils (Bradley et al. 2024), using the reduction steps detailed in Pursiainen et al. (2023). The observations were taken during waxing moon, between lunar illumination 0–53%, and thus lunar phase should not influence the results (Pursiainen et al. 2023). The details of our polarimetry are given in A2.

¹ https://www.wis-tns.org/

http://www.o.kwasan.kyoto-u.ac.jp/inst/p-kools/

https://github.com/jkrogager/PyNOT

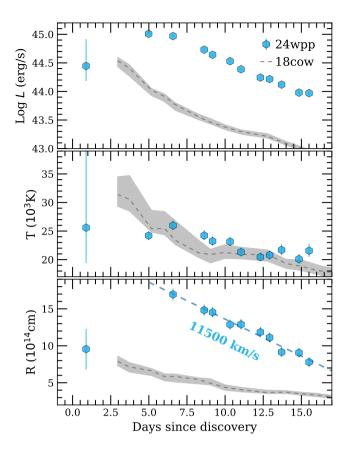


Figure 3. The evolution of bolometric luminosity, temperature and radius of AT 2024wpp based on the blackbody fits presented in Figure A1 against AT 2018cow (Perley et al. 2019). The temperature follows AT 2018cow closely and shows a persistently high value. The evolution of radius is similar to AT 2018cow in that it recedes rapidly, but the photosphere of AT 2024wpp is significantly larger, resulting in higher peak luminosity. The optical photosphere of the event appears to recede at $v \sim 11500 \, \mathrm{km/s}$, as shown by the dashed line.

3 LIGHT CURVE EVOLUTION

The collated light curves of AT 2024wpp are presented in Figure 1. The time of peak light and corresponding peak (absolute) magnitude are estimated via fitting Chebyshev polynomials to GOTO L and ATLAS c-band photometry – jointly providing the best-sampled light curve. Whilst there is a slight mismatch in bandpass between these two filters, considering the extreme blue colour of the source, and the bandpass differing only in the red, this treatment is adequate for the level of analysis we do here. The fit implies a rise to peak in the transient rest frame of 4.3 ± 0.1 d, with uncertainties estimated via bootstrap resampling. In the absence of any tightly-constraining non-detections, we assume the ZTF discovery is the explosion time. While this underestimates the actual rise time slightly, we note that given the fast rise of 3 mag in a day post-discovery (Ho et al. 2024), the explosion epoch has to be very close in time. The peak magnitude based on the fit is 16.3, corresponding to an absolute magnitude of -21.9 in ATLAS c/GOTO L under the assumed distance modulus, and correcting for Galactic extinction of approximately 0.078 mag. The post-peak decline of AT 2024wpp is rapid based on the fit evaluated at $+10 \,\mathrm{d}$: 0.24 mag d⁻¹ in GOTO L/ATLAS c. Based on the measured peak time and this peak magnitude, we compute the time above half-maximum $(t_{1/2})$ of the light curve using our fitted interpolant by computing the elapsed times before and after peak that the transient flux decreases by a factor of 2. This yields $t_{1/2,r} = 2.6 \,\mathrm{d}$ and $t_{1/2,d} = 4.1 \,\mathrm{d}$ for the rise and decline timescales respectively – implying an overall $t_{1/2}$ of 6.7 d in these bands.

In terms of the light curve evolution, AT 2024wpp lies firmly among other published Cow-like events, showing a high peak luminosity and rapid light curve evolution ($M \gtrsim -20$, $t_{1/2} \lesssim 7$ d; Ho et al. 2023b). We present a comparison of AT 2024wpp to other Cow-like transients from the literature in the right panel of Figure 1. Although a full light-curve driven comparison is left to future works with more comprehensive photometric datasets, the overall duration of AT 2024wpp is more comparable to AT 2020xnd (Perley et al. 2021, $t_{1/2} = 5.6 \pm 1.6$ d) than either AT 2018cow or AT 2018lug, however markedly more luminous by ~ 0.8 mag. The (J-H) colour of 0.18 ± 0.12 mag in AT 2024wpp is relatively bluer compared to that of AT 2018cow at a similar phase, (J-H) $\sim 0.30 \pm 0.04$ mag (e.g. Perley et al. 2019), although these are consistent with each other within the uncertainties.

In comparison, no other known phenomena exhibit such properties as a population. To emphasise this, in Figure 2 we compare the luminosities and timescales of the populations of rapidly-evolving transients with AT 2024wpp. Type Ibn and Icn SNe occasionally exhibit luminosities of up to $\sim -20\,\mathrm{mag}$ (e.g. Icn SNe 2021csp and 2021ckj; Fraser et al. 2021; Perley et al. 2022; Nagao et al. 2023), but are typically fainter and slower as a population (see e.g. Hosseinzadeh et al. 2017; Pursiainen & Leloudas 2023), and their spectra are dominated with line features arising from H-poor CSM, which AT 2024wpp does not exhibit. Similarly, the luminous fast-cooling transients, such as 'Dougie' (Vinkó et al. 2015), are extremely luminous ($\sim -22\,\mathrm{mag}$) in nature, but they are clearly slower evolving ($t_{1/2} \sim 20\,\mathrm{d}$; Nicholl et al. 2023) than Cow-like events, and occur solely in passive environments, inconsistent with star-forming host of AT 2024wpp (Perley et al. 2024).

To investigate the properties of the photosphere, we fit the multiband photometry of AT 2024wpp with a simple blackbody function. The resulting temperature, radius and bolometric luminosity curves are presented in Figure 3 and the fits themselves in Figure A1. AT 2024wpp a similar evolution to AT 2018cow. The event exhibits a high temperature of $T \gtrsim 20000\,\mathrm{K}$ throughout, accompanied by a rapidly receding photosphere ($v \sim 11500\,\mathrm{km/s}$) after peak brightness – evolution associated with AT 2018cow (e.g. Prentice et al. 2018; Perley et al. 2019). The photosphere of AT 2024wpp, however, has a several times larger radius than AT 2018cow, making it also significantly brighter. Furthermore, while the fit to the early ZTF gr epoch at +0.9 d is uncertain, it clearly implies that the event was hot, but small at the time, and that the photosphere was still expanding as the event grew brighter.

We note that the blackbody fits of the *Swift* six-band photometry appear to show a slight excess in the UV over the optical, despite being largely consistent with thermal emission (see Figure A1). This could be caused by significant downscattering of X-ray emission, as proposed for AT 2018cow (Margutti et al. 2019). Maund et al. (2023) argue that a resulting excess of blue emission could explain the wavelength dependency of the early polarisation of AT 2018cow. The observed polarisation peaks towards the red – a natural consequence if the polarisation carried by the thermal emission is diluted in the blue, thanks to the addition of downscattered unpolarised emission.

4 SPECTRAL SERIES AND EVOLUTION

As shown in Figure 4, the spectra of AT 2024wpp are consistent with AT 2018cow during our spectral series – blue and featureless

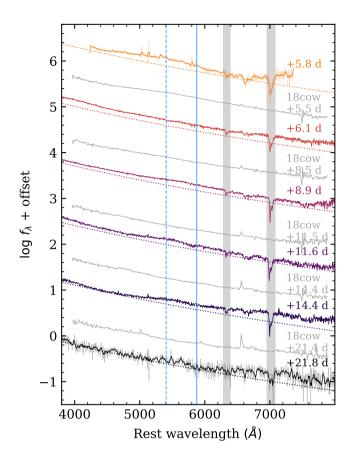


Figure 4. Spectral series of AT 2024wpp, spanning +5.8 to +21.8 days post-discovery in the transient rest frame. Spectra are plotted in the transient rest frame, and corrected for Galactic reddening. Shaded bands correspond to the most prominent telluric absorption lines. Interspersed between the AT 2024wpp spectra are the spectra of AT 2018cow presented in Prentice et al. (2018), retrieved via WISeREP (Yaron & Gal-Yam 2012). The solid line corresponds to He I λ 5876 at rest, with the dashed line denoting this ion at a velocity of $\sim 0.08c$. We also overplot a 23,000 K blackbody below each spectrum of AT 2024wpp to guide the eye. The first and final spectra are smoothed with a 30Å boxcar filter for clarity of visualisation, and cosmic rays are interpolated over.

throughout with no narrow emission or absorption lines present from the transient. The fact that our spectra remain consistently blue and featureless up to the end of the spectral sequence at $\sim +21$ d is a strong indicator for the presence of a central heating source in AT 2024wpp as expected for Cow-like transient, as without one the ejecta would cool quickly and ejecta-associated lines would emerge. Further, hints of extremely broad emission lines are visible in our spectra, as has been reported for Cow-like transients previously (e.g. Perley et al. 2019; Margutti et al. 2019) – with their spectra showing velocities $v \sim 0.1c$ at early times. The most prominent, a broad spectral feature around 5500 Å, is seen in AT 2024wpp growing in strength as the light curve of AT 2024wpp declines. Given prior Cow-like events have predominantly shown emission lines of H and He, this feature could be associated with He I λ 5876, highly broadened and offset from rest by $\sim 0.08c$. The next-closest possibility is H α which would require a velocity of $\sim 0.3c$, and as such we consider it less plausible. While the required helium velocity is high, it is still reasonable given the high-velocity outflows invoked in, for instance, AT 2018cow and CSS161010, to explain their observed high-energy properties (e.g. Margutti et al. 2019; Coppejans et al. 2020). Further, recent work on CSS161010 (Gutiérrez et al. 2024b) identified He II emission at comparable phase, with velocities of $\sim 0.1c$. Although this is different to the He I identification, it demonstrates He can be found at comparable velocities. This indeed hints that the photosphere at the phases covered by our spectral series lies within the near-relativistic outflow suggested for Cow-like events (e.g. Margutti et al. 2019). Following other Cow-like event, later spectroscopy of the event might show emerging narrow emission lines that are possibly skewed, as in AT 2018cow (Margutti et al. 2019).

5 MULTI-EPOCH IMAGING POLARIMETRY

Our NOT/ALFOSC imaging polarimetry is presented in Figure 5 and Table A3. The polarimetry is low at $P \leq 0.5\%$ regardless of wavelength and phase of observation, and the values are consistent with zero polarisation. The low value does not seem to be the result of destructive interstellar polarisation (ISP). The field of view of the NOT polarimetry does not include any bright stars, and therefore a direct measurement of MW ISP is not possible, but indirect means can be used to constrain its significance. The line-of-sight colour excess due to Galactic dust is very low, at $E(B - V) = 0.0253 \pm 0.0025$ mag (Schlafly & Finkbeiner 2011). Using the empirical Serkowski relation $P_{ISP} \le 9 \times E(B - V)$ (Serkowski et al. 1975), the MW dust content corresponds to an ISP of no greater than $P \sim 0.23\%$, well within our observational uncertainties. Low ISP is further supported by stars catalogued in Heiles (2000) near the line-of-sight of the event. There are four stars within 3 deg, all with P < 0.15%. The plausible extent of Galactic ISP based on the Serkowski relation is shown in Figure 5 with a filled red circle. Similarly, we can constrain the effect of host galaxy ISP using indirect methods. The spectra and photometry appear to be consistent with blue continua, with no obvious signs of dust scattering in the blue (see Figures 4 and A1). We also see no Na id absorption from the host galaxy, often used to estimate extinction in the host (Poznanski et al. 2012), indicating a low dust content. Finally, we note that it would be unlikely to have such a magnitude and orientation of host galaxy ISP that would be completely destructive, and cause the intrinsically polarised light from the event to appear consistent with P = 0%. As such, we conclude that the total ISP must be low, and that the event shows intrinsically low polarisation. In the case of an oblate photosphere, $P \sim 0.5\%$ implies an ellipticity of $b/a \sim 0.9$ (Hoflich 1991), and the polarimetry is consistent with a high degree of spherical symmetry.

AT 2024wpp is only the second Cow-like transient with optical polarimetry. The prototypical AT 2018cow showed high, wavelength-dependent polarisation of up to $\sim 7\%$ at +5.7 d post-explosion, attributed to a shock breakout in a disk of material (Maund et al. 2023). Our observations of AT 2024wpp do not show such a high value, but since our polarimetric sequence started +6.1 d after the first reported detection in ZTF (Ho et al. 2024), it is possible that this phase was not covered by our observing campaign, especially given the events show a range of evolution timescales despite being always fast (see Figure 1). However, from $\sim +8$ d onwards AT 2018cow is perfectly consistent with the inferred MW ISP to high accuracy ($\delta P \sim 0.1$; Smith et al. 2018), implying zero polarisation, similar to AT 2024wpp at a comparable epoch. Maund et al. (2023) also report a consequent increase of polarisation up to $P \sim 1.5\%$ at $\sim +13$ d in the bluer wavelengths, which we rule out for AT 2024wpp.

In the context of SNe, a low polarisation typically implies a near-spherical photosphere (e.g. Wang & Wheeler 2008). However, it is typically not possible to confirm it with only one event, as the projection of an aspherical geometry can be circular on the sky and thus

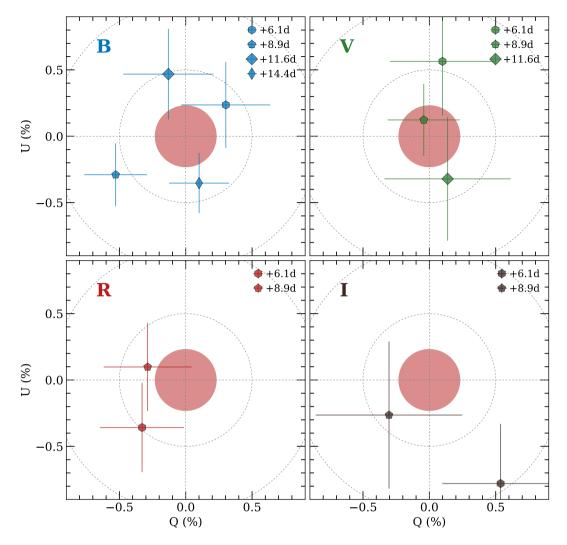


Figure 5. The Stokes Q-U planes of NOT/ALFOSC BVRI polarimetry of AT 2024wpp. The event shows low polarisation ($\lesssim 0.5\%$) and is consistent with zero polarisation regardless of the phase and band. The possible region of Galactic ISP ($\gtrsim 0.23\%$) is highlighted with a red, filled circle. The dashed lines mark Q, U=0% and P=0.5, 1.0%.

result in low polarisation. Now with AT 2024wpp, both events with optical polarimetry show low polarisation at a similar phase and their photospheres at this epoch are consistent with high spherical symmetry. At face-value, this is at odds with the conclusions made for other Cow-like events that imply a complex stratified ejecta profile, producing an intrinsically aspherical photosphere. Margutti et al. (2019) used multi-wavelength data to constrain the location of the optical photosphere of AT 2018cow to be in the near-relativistic polar outflow until about ~ 15 d post-discovery. The photosphere then receded to a dense equatorial torus, viewed close to edge-on, with the torus reprocessing hard X-rays arising from a central engine. The early (+5.7 d) high polarisation of AT 2018cow that was attributed to a disk-like geometry also supports a large viewing angle (Maund et al. 2023). Assuming that AT 2024wpp is powered by a similar mechanism and has an overall similar ejecta geometry to AT 2018cow, the optical polarimetry is likely taken when the optical photosphere is located in the high-velocity outflow as supported by the spectral properties (see Section 4). There are two possible reasons why the two events show low polarisation: 1) There is a preferential viewing angle to discover these phenomena related to the outflow direction so that projection of intrinsically aspherical photospheres would appear circular or 2) their outflows are at least nearly spherical.

A preferential viewing angle along the outflow axis could cause low polarisation. For instance, the low polarisation of the jetted TDE AT 2022cmc was argued to be consistent with viewing the relativistic jet directly pole-on (Cikota et al. 2023). However, despite the complex ejecta geometry, there is no discussion in the literature on a preferred viewing angle at which to discover Cow-like events, and instead, they appear to be observed at a range of orientations. The prototype AT 2018cow was likely viewed close to edge-on based on both spectroscopic (e.g. Margutti et al. 2019) and polarimetric properties (Maund et al. 2023), but on the other hand, the minutetimescale optical variability in AT 2022tsd has been used to suggest it is viewed more face-on (Ho et al. 2023a). As such, there is no a priori reason that suggests a preferential viewing angle that could explain the low observed polarisations, and in lack of it, it is unlikely that AT 2024wpp would have been viewed from a similar angle as AT 2018cow by pure coincidence. Therefore, the fact that both events show low polarisation at $\geq +8$ d implies that the optical photospheres in the near-relativistic outflows, often referred to as 'polar', show a

high degree of spherical symmetry. This in turn is a strong indication that the outflows themselves are at least nearly spherical in nature.

Such a configuration is consistent with the deduced ejecta geometry in AT 2018cow, as the lower-density ejecta profile in the polar direction only requires a separate dense equatorial disk/torus. While the torus undoubtedly affects the high-velocity outflow, given the velocity difference between the outflow ($\sim 0.1c$) and the torus (~ 4000 km/s), it is possible that the outflow could flow around it. The polarimetric evolution of AT 2018cow can be directly understood under such a scenario. The high initial polarisation could still arise from photosphere formed in a disk/torus of material, but once the photosphere carried by the high-velocity, spherical outflow overtakes it, the polarisation would suddenly decrease. A similar scenario has also been modelled in the context of SN surrounded by a disk of CSM (McDowell et al. 2018), which has already been invoked to explain the spectroscopic and polarimetric evolution of the superluminous SN 2018bsz (Pursiainen et al. 2022). The only genuine constraint for such a scenario is that in case the disk/torus is geometrically-thick and covers a large opening angle, the outflow could possibly be funnelled towards the poles and be suppressed in the equatorial direction. As such, the equatorial torus must be reasonably constrained in size to allow the outflow to largely engulf it, as proposed. However, polarimetry of a sample of Cow-like events from near explosion to late time is needed to investigate their ejecta stratification and overall geometry in detail.

6 CONCLUSIONS

Here we have presented the analysis of optical photometry, spectroscopy and polarimetry of the bright, rapidly-evolving transient AT 2024wpp. Multiple angles support this object being a Cow-like event. Its extreme brightness of -21.9 mag, fast-evolving light curve $(t_{1/2}=6.7\text{ d})$ and persistently hot $(T\gtrsim 20000\text{ K})$, but rapidly receding photosphere $(v\sim 11500\text{ km/s})$ are consistent with the population, but are extreme outliers for any other class of extragalactic events. Our NOT spectra are consistent with blackbody emission all the way to +22 d implying the presence of a central heating source, as well as showing tentative extremely broad emission features, consistent with a near-relativistic outflow. Furthermore, the event has shown strong X-ray and radio emission (Margutti et al. 2024; Schroeder et al. 2024; Srinivasaragavan et al. 2024) as expected of the class. As such, AT 2024wpp appears to be part of the growing herd of Cow-like transients.

AT 2024wpp is only the second Cow-like event with optical polarimetry. The NOT BVRI imaging polarimetry is low level $(\lesssim 0.5\%)$, and consistent with zero polarisation +6 – 14 d postdiscovery. The event does not show the early, high, wavelengthdependent polarisation seen in AT 2018cow (Smith et al. 2018; Maund et al. 2023), but given our first observation is taken after this was seen in AT 2018cow, it is plausibly not covered by our dataset. However, both events showed values consistent with zero polarisation at $\geq +8 \,\mathrm{d}$, during the phase when the optical photosphere is thought to be located in the near-relativistic outflow. With a lack of evidence for preferential orientation, it is unlikely that the two events would have been observed from similar viewing angles. As such, the fact that both of them show low polarisation implies that the highvelocity outflows in these systems are consistent with a high degree of spherical symmetry. While a number of Cow-like transients have shown evidence for highly aspherical ejecta geometry previously, it is possible that the outflow has flown around the suggested equatorial torus, thus explaining the spherical photospheres.

Obtaining high-quality optical polarimetry of more Cow-like transients is critical in investigating their ejecta geometry. These observations can be used to probe the spherical geometry of the outflow-dominated phase for the class at large, and also constrain the shape of the equatorial disk/torus. This will yield crucial (and novel) constraints on current models of Cow-like transients, making an important contribution to our understanding of the nature of these enigmatic objects.

ACKNOWLEDGEMENTS

MP, JL and DON acknowledge support from a UK Research and Innovation Fellowship (MR/T020784/1). TLK acknowledges support from the Turku University Foundation (grant no. 081810). HK and TN were funded by the Research Council of Finland projects 324504, 328898, and 353019. PC and RK acknowledge support via the Research Council of Finland (grant 340613). KM acknowledges support from the Japan Society for the Promotion of Science (JSPS) KAKENHI grant JP24KK0070 and 24H01810. The work is partly supported by the JSPS Open Partnership Bilateral Joint Research Projects between Japan and Finland (KM and HK; JPJSBP120229923). Based on observations made with the Nordic Optical Telescope, owned in collaboration by the University of Turku and Aarhus University, and operated jointly by Aarhus University, the University of Turku and the University of Oslo, representing Denmark, Finland and Norway, the University of Iceland and Stockholm University at the Observatorio del Roque de los Muchachos, La Palma, Spain, of the Instituto de Astrofisica de Canarias. The data presented here were obtained with ALFOSC, which is provided by the Instituto de Astrofisica de Andalucia (IAA) under a joint agreement with the University of Copenhagen and NOT. The data from the Seimei telescope were taken under the program 24B-N-CT14 within the KASTOR project. The Seimei telescope at the Okayama Observatory is jointly operated by Kyoto University and the Astronomical Observatory of Japan (NAOJ), with assistance provided by the Optical and Near-Infrared Astronomy Inter- University Cooperation Program. This research has made use of the SVO Filter Profile Service 'Carlos Rodrigo', funded by MCIN/AEI/10.13039/501100011033/ through grant PID2020-112949GB-I00. The Gravitational-wave Optical Transient Observer (GOTO) project acknowledges the support of the Monash-Warwick Alliance; University of Warwick; Monash University; University of Sheffield; University of Leicester; Armagh Observatory & Planetarium; the National Astronomical Research Institute of Thailand (NARIT); Instituto de Astrofísica de Canarias (IAC); University of Portsmouth; University of Turku. We acknowledge support from the Science and Technology Facilities Council (STFC, grant numbers ST/T007184/1, ST/T003103/1, ST/T000406/1, ST/X001121/1 and ST/Z000165/1). This work has made use of data from the Asteroid Terrestrial-impact Last Alert System (ATLAS) project. The Asteroid Terrestrial-impact Last Alert System (ATLAS) project is primarily funded to search for near earth asteroids through NASA grants NN12AR55G, 80NSSC18K0284, and 80NSSC18K1575; byproducts of the NEO search include images and catalogs from the survey area. This work was partially funded by Kepler/K2 grant J1944/80NSSC19K0112 and HST GO-15889, and STFC grants ST/T000198/1 and ST/S006109/1. The ATLAS science products have been made possible through the contributions of the University of Hawaii Institute for Astronomy, the Queen's University Belfast, the Space Telescope Science Institute, the South African Astronomical Observatory, and The Millennium Institute of Astrophysics (MAS), Chile.

DATA AVAILABILITY

Public datasets presented in this paper may be retrieved from their respective locations, referenced in the text. All other data is available from the corresponding author upon reasonable request. Upon acceptance, our spectral datasets will be uploaded to WISeREP⁴.

REFERENCES

Barden S. C., Armandroff T., Muller G., Rudeen A. C., Lewis J., Groves L., 1994, in Crawford D. L., Craine E. R., eds, Society of Photo-Optical Instrumentation Engineers (SPIE) Conference Series Vol. 2198, Instrumentation in Astronomy VIII. pp 87–97, doi:10.1117/12.176816

Bradley L., et al., 2024, astropy/photutils: 1.12.0, doi:10.5281/zenodo.7419741, https://doi.org/10.5281/zenodo. 10967176

Bright J. S., et al., 2022, ApJ, 926, 112

Calderón D., Pejcha O., Duffell P. C., 2021, MNRAS, 507, 1092

Charalampopoulos P., et al., 2024, A&A, 689, A350

Chen C., Shen R. F., 2022, Research in Astronomy and Astrophysics, 22, 035017

Chrimes A. A., et al., 2023, MNRAS: Letters, 527, L47

Chrimes A. A., Coppejans D. L., Jonker P. G., Levan A. J., Groot P. J., Mummery A., Stanway E. R., 2024, ArXiv eprint, p. 2406.13821

Cikota A., Leloudas G., Bulla M., Dai L., Maund J., Andreoni I., 2023, ApJ, 943, L18

Coppejans D. L., et al., 2020, ApJ, 895, L23

Drout M. R., et al., 2014, ApJ, 794, 23

Dyer M. J., et al., 2024, Proceedings of the SPIE, 13094, 71

Fitzpatrick E. L., 1999, PASP, 111, 63

Fraser M., et al., 2021, preprint, p. arXiv:2108.07278

Fremling C., et al., 2020, ApJ, 895, 32

Gutiérrez C. P., et al., 2024a, ArXiv eprint, 17, 2408.04698

Gutiérrez C. P., et al., 2024b, arXiv, 17, arXiv:2408.04698

Heiles C., 2000, AJ, 119, 923

Ho A. Y. Q., et al., 2019, ApJ, 871, 73

Ho A. Y. Q., et al., 2020, ApJ, 895, 49

Ho A. Y., et al., 2023a, Nature, 623, 927

Ho A. Y. Q., et al., 2023b, ApJ, 949, 120

Ho A. Y. Q., Srinivasaragavan G., Perley D., Andreoni I., Rehentulla N., Qin Y.-J., 2024, TNSAN, 272

Hoflich P., 1991, Astronomy and Astrophysics, 246, 481

Hosseinzadeh G., et al., 2017, ApJ, 836, 158

Kuin N. P. M., et al., 2019, MNRAS, 487, 2505

Leloudas G., et al., 2022, Nature Astronomy, 6, 1193

Margutti R., et al., 2019, ApJ, 872, 18

Margutti R., et al., 2024, TNSAN, 278

Matsubayashi K., et al., 2019, PASJ, 71, 102

Matthews D., et al., 2023, Research Notes of the AAS, Volume 7, Issue 6, id.126., 7, 126

Maund J. R., et al., 2023, MNRAS, 521, 3323

McDowell A. T., Duffell P. C., Kasen D., 2018, ApJ, 856, 29

Metzger B. D., 2022, ApJ, 932, 84

Nagao T., et al., 2023, A&A, 673, A27

Nayana A. J., Chandra P., 2021, ApJ, 912, L9

Nicholl M., et al., 2023, ApJ, 954, L28

Pasham D. R., et al., 2021, Nature Astronomy, 6, 249

Pellegrino C., et al., 2022, ApJ, 938, 73

Perley D. A., et al., 2019, MNRAS, 484, 1031

Perley D. A., et al., 2020, ApJ, 904, 35

Perley D. A., et al., 2021, MNRAS, 508, 5138

Perley D. A., et al., 2022, ApJ, 927, 180

Perley D., et al., 2024, TNSAN, 280

Piro A. L., Lu W., 2020, ApJ, 894, 2

Planck Collaboration et al., 2020, A&A, 641, A6

Poznanski D., Prochaska J. X., Bloom J. S., 2012, MNRAS, 426, 1465

Prentice S. J., et al., 2018, ApJ, 865, L3

Pursiainen M., Leloudas G., 2023, TNSAN, 88

Pursiainen M., et al., 2018, MNRAS, 481, 894

Pursiainen M., et al., 2022, A&A, 666, A30

Pursiainen M., et al., 2023, A&A, 674, A81

Rodrigo C., Solano E., 2020, in XIV.0 Scientific Meeting (virtual) of the Spanish Astronomical Society. p. 182

Rodrigo C., Solano E., Bayo A., 2012, SVO Filter Profile Service Version 1.0, IVOA Working Draft 15 October 2012, doi:10.5479/ADS/bib/2012ivoa.rept.1015R

Roming P. W. A., et al., 2005, Space Sci. Rev., 120, 95

Sandoval L. E. R., Maccarone T. J., Corsi A., Brown P. J., Pooley D., Wheeler J. C., 2018, MNRAS, 480, L146

Schlafly E. F., Finkbeiner D. P., 2011, ApJ, 737, 103

Schroeder G., Ho A. Y. Q., Perley D. A., 2024, TNSAN, 314

Serkowski K., Mathewson D. L., Ford V. L., 1975, ApJ, 196, 261

Shingles L., et al., 2021, TNSAN, 7, 1

Smith P. S., Leonard D. C., Bilinski C., Hoffman J. L., Dessart L., Smith N., Milne P., Williams G. G., 2018, The Astronomer's Telegram, No. 11789, 11789, 1

Smith K. W., et al., 2020, PASP, 132, 1

Srinivasaragavan G., Ho A., Perley D., Andreoni I., Rehentulla N., Qin Y.-J., Bellm E., 2024, TNSAN, 276

Steeghs D., et al., 2022, MNRAS, 511, 2405

Tonry J. L., et al., 2018, PASP, 130

Uno K., Maeda K., 2020, ApJ, 897, 156

Vinkó J., et al., 2015, ApJ, 798

Wang L., Wheeler J. C., 2008, ARAA, 46, 433

Wiseman P., et al., 2020, MNRAS, 498, 2575

Yao Y., et al., 2022, ApJ, 934, 104

Yaron O., Gal-Yam A., 2012, PASP, 124, 668

APPENDIX A: TABLES AND FIGURES

This paper has been typeset from a T_EX/I_E^2X file prepared by the author.

⁴ https://www.wiserep.org

Table A1. Log of spectra obtained of AT 2024wpp during our observing campaign. Resolving power and wavelength ranges for NOT are based on nominal instrument performance as tabulated in the ALFOSC documentation. The slit width for KOOLS-IFU is given as the fibre size, for completeness.

Instrument	Grism	Date (UT)	I		Airmass	Slit width (arcsec)	R	Range (Å)
Seimei/KOOLS-IFU	VPH-blue	2024 Oct 01 16:56:59	5.8	3×600	1.60	0.84	500	4600-8000
NOT/ALFOSC	4	2024 Oct 02 01:38:16	6.1	1200	1.61	1.3	277	3200-9600
NOT/ALFOSC	4	2024 Oct 05 01:37:01	8.9	1200	1.57	1.0	360	3200-9600
NOT/ALFOSC	4	2024 Oct 08 01:27:28	11.6	1800	1.58	1.0	360	3200-9600
NOT/ALFOSC	4	2024 Oct 11 03:25:08	14.4	1800	1.45	1.0	360	3200-9600
NOT/ALFOSC	4	2024 Oct 19 03:24:06	21.8	3600	1.47	1.3	277	3200-9600

Table A2. Log of NOT/ALFOSC imaging polarimetry observations presented in this paper.

Date (UT)	Phase (d)	Filters	Exp. time (s)	Airmass	Lunar Ill.
2024 Oct 02 01:50:31.53	6.1	BVRI	100	1.54	0
2024 Oct 05 01:49:11.63	8.9	BVRI	200	1.51	5
2024 Oct 08 01:44:42.89	11.6	BV	2×300	1.49	24
2024 Oct 11 02:01:29.83	14.4	B	2×450	1.45	53

Table A3. The results of the BVRI imaging polarimetry of AT 2024wpp.

Date	MJD (d)	Phase (d)	FWHM (pixel)	S/N	Q (%)	<i>U</i> (%)	P ^a (%)	θ (°)		
B-band										
2024 Oct 01	60585.1	6.1	7.50	218.18	0.30 ± 0.34	0.24 ± 0.32	0.28 ± 0.33	19.0 ± 24.7		
2024 Oct 04	60588.1	8.9	5.20	299.09	-0.53 ± 0.24	-0.29 ± 0.24	0.56 ± 0.24	-75.6 ± 11.2		
2024 Oct 07	60591.1	11.6	5.60	208.10	-0.13 ± 0.34	0.47 ± 0.34	0.38 ± 0.34	52.8 ± 20.1		
2024 Oct 10	60594.1	14.4	3.90	313.05	0.10 ± 0.23	-0.35 ± 0.23	0.30 ± 0.23	-37.0 ± 17.6		
	V-band									
2024 Oct 01	60585.1	6.1	7.50	178.82	0.10 ± 0.39	0.56 ± 0.41	0.45 ± 0.40	40.0 ± 20.4		
2024 Oct 04	60588.1	8.9	5.10	260.89	-0.04 ± 0.27	0.12 ± 0.27	0.07 ± 0.27	54.5 ± 59.7		
2024 Oct 07	60591.1	11.6	4.70	151.38	0.14 ± 0.48	-0.32 ± 0.47	0.21 ± 0.47	-33.4 ± 38.4		
R-band										
2024 Oct 01	60585.1	6.1	4.00	218.65	-0.33 ± 0.32	-0.36 ± 0.34	0.39 ± 0.33	-66.3 ± 19.3		
2024 Oct 04	60588.1	8.9	5.40	213.49	-0.29 ± 0.33	0.10 ± 0.33	0.20 ± 0.33	80.6 ± 31.3		
I-band										
2024 Oct 01	60585.1	6.1	3.90	160.40	0.54 ± 0.44	-0.78 ± 0.45	0.84 ± 0.44	-27.7 ± 13.5		
2024 Oct 04	60588.1	8.9	4.60	127.84	-0.30 ± 0.55	-0.26 ± 0.55	0.25 ± 0.55	-69.5 ± 39.4		

 $^{^{}a}$ Bias-corrected polarisation degree. Measurements whose error is larger than the value are 1σ consistent with zero polarisation.

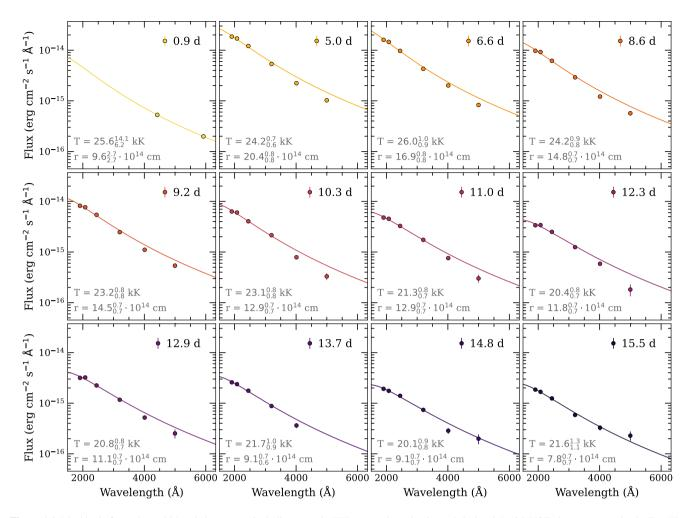


Figure A1. Blackbody fits to the multi-band photometry, including an early ZTF gr epoch on the rise and six-band Swift UVOT photometry on the decline. The shown temperature and radius errors are estimated via Monte Carlo sampling, with 10000 realisations of the data. The data is largely consistent with a blackbody of $T \gtrsim 20000$ K throughout, but the fits to Swift photometry appear to show a slight blue excess, especially at early times.