Time-Convolutionless Master Equation Applied to Adiabatic Elimination

Masaaki Tokieda*

Department of Chemistry, Graduate School of Science, Kyoto University, Kyoto, Japan

Angela Riva[†]

Laboratoire de Physique de l'Ecole normale supérieure, ENS-PSL, CNRS, Inria, Centre Automatique et Systèmes, Mines Paris, Université PSL, Sorbonne Université, Université Paris Cité, Paris, France

In open quantum systems theory, reduced models are invaluable for conceptual understanding and computational efficiency. Adiabatic elimination is a useful model reduction method for systems with separated timescales, where a reduced model is derived by discarding rapidly decaying degrees of freedom. So far, adiabatic elimination has been formulated using a geometric approach, which provides a versatile and general framework. This article introduces a reformulation of adiabatic elimination through the framework of the time-convolutionless (TCL) master equation, a widely recognized tool for computing projected time-evolution in open quantum systems. We show that the TCL master equation formulation yields results equivalent to those obtained from the geometric formulation. By applying the TCL master equation formulation to typical examples, we demonstrate a practical methodology for performing adiabatic elimination calculation. This study not only bridges two previously independent approaches, thereby making the adiabatic elimination method accessible to a broader audience, but also enables the analysis of complex cases that are challenging within the geometric formulation. Additionally, it reveals a novel geometric interpretation of the TCL master equation formalism.

I. INTRODUCTION

Every quantum system unavoidably interacts with its surrounding environment. Moreover, the ability to control a quantum system, to manipulate or to read out its state, relies precisely on the possibility to couple it to another system. These aspects necessitate the modeling of quantum dynamics as those of an open quantum system for a realistic description. In this article, we focus on the dynamics of open quantum systems dictated by a Lindblad equation [1, 2]. Lindblad equations are typically derived from Hamiltonian time evolution by tracing out environmental degrees of freedom, using the Born-Markov-Secular approximations [3]. However, their application extends further as they describe ensemble-averaged dynamics under classical white noises [4, 5] and provide an effective description of non-Markovian dynamics [6–8].

In this article, we explore the method of adiabatic elimination, which provides a reduced description for open quantum systems with distinct timescale separations by neglecting rapidly decaying degrees of freedom. A reduced description is helpful in analyzing systems with large dimensions. States of open quantum systems are represented by a density operator, which entails nearly twice the degrees of freedom as a wave function. This leads to significantly higher computational workload compared to isolated systems as the system dimension increases. Adiabatic elimination addresses this challenge by offering a reduced description of the full dynamics, facilitating the investigation of systems that would otherwise be intractable, while still capturing the essential physical behavior in the long-time domain, see e.g. Refs. [9–11]. Furthermore, a reduced model obtained through adiabatic elimination is crucial in reservoir engineering, where dissipation on the subsystem of interest is engineered by carefully designing the coupling within the open quantum system. The idea has been employed for diverse applications, including the control of the spin relaxation rate [12], the stabilization of the cat qubit manifold [13, 14], and the observation of a dissipation-induced cross-over in an optical lattice setup [15].

There exist various formulations of adiabatic elimination for Lindblad systems. On the one hand, numerous studies have extended techniques originally developed for Hamiltonian systems to address Lindblad systems. These approaches include those that essentially apply the Born-Markov approximation [10, 15–23], the application of the Laplace transform to the projected master equation [11, 24, 25], and the use of the Schrieffer-Wolff transformation [26–28]. On the other hand, other studies [29, 30] take advantage of the fact that, in contrast to Hamiltonian systems, the relaxation behavior is inherent in the spectral properties of the Lindblad generator and trajectories are attracted to a lower-dimensional subspace in the long-time domain. The idea of leveraging such a geometric picture for adiabatic elimination was further advanced in Ref. [31], which is the central focus of our study. The geometric approach is rooted in classical dynamical system theory, where it was first formulated in the context of singular perturbation theory [32], in particular through the Tikhonov approximation theorem [33] and Fenichel's generalization of it [34]. These classical results guarantee, for systems with a dis-

^{*}Electronic address: tokieda.masaaki.4e@kyoto-u.ac.jp

[†]Electronic address: angela.riva@inria.fr

tinct timescale separation, the existence of a subspace to which the dynamics converge after an initial fast relaxation phase. The reduced model of the long-time dynamics on the subspace is thus obtained by discarding the fast relaxation modes. The geometric approach in Ref. [31] establishes a comprehensive framework for calculating higher-order contributions in the timescale separation parameter. Furthermore, it offers the capability to evaluate the map linking the reduced description to the full density operator of the open quantum system under consideration. This is in marked contrast to the majority of the other approaches presented above, which primarily concentrate on analyzing the reduced dynamics alone.

This article aims to explore the connection between the geometric approach and the framework of the timeconvolutionless (TCL) master equation. The TCL master equation, developed in seminal works [35-38], is a well-established tool in the theory of open quantum systems. Utilizing a projection onto a subsystem of interest, the framework provides an exact time-local master equation governing the dynamics of the projected state. Traditionally, the TCL master equation is derived for Hamiltonian systems. However, in this study, we apply the projection techniques of the TCL master equation to Lindblad systems with distinct timescale separations. As a result, we prove that the TCL master equation framework yields results equivalent to those obtained through the geometric approach to adiabatic elimination, thus establishing a methodological equivalence between these two approaches.

This study bridges the conceptual gap between the two approaches. It consolidates model reduction techniques from classical perturbation theory for dynamical systems on the one hand, and projection methods for deriving reduced master equations on the other, into a unified theoretical framework. Furthermore, by reformulating adiabatic elimination within the TCL master equation framework that is widely recognized in the open quantum systems community, this study makes the adiabatic elimination method more accessible to a broader audience.

In addition to the aforementioned aspects, this study uncovers novel insights into both the geometric approach and the TCL master equation formalism. The projection techniques in the TCL master equation framework turn out to provide a notable simplification for scenarios previously challenging to address using only the geometric approach. Noteworthy examples include the occurrence of rapid unitary dynamics in the absence of perturbation, as well as instances where short-time dynamics preceding the decay of fast degrees of freedom influence the long-term dynamics. While the geometric approach requires new formulations to handle these scenarios [39, 40], the TCL master equation framework offers a consistent and straightforward solution, as demonstrated through an example in this article. Furthermore, the proof of the equivalence provides a new insight into the TCL master equation formalism. We show that a superoperator arising in the derivation of the TCL master equation corresponds to the projection onto the lower-dimensional subspace to which the full dynamics converge after an initial fast relaxation phase. Therefore, this study offers a geometric interpretation of the TCL master equation formalism, which has traditionally been formulated solely through analytical means.

The rest of this article is organized as follows. In Sec. II, we review the geometric formulation of adiabatic elimination. In Sec. III, we reformulate adiabatic elimation using the TCL master equation framework. We start by reviewing the TCL master equation in Sec. III A. We then show in Sec. III B that the TCL master equation formulation provides results consistent with the geometric formulation. Section IV is dedicated to practical demonstrations of our formulation. We consider a three level system to numerically verify the consistency in Sec. IV A. We then analyze the classic example of bipartite systems in Sec. IV B. Lastly, summary and concluding remarks are presented in Sec. V.

II. GEOMETRIC APPROACH TO ADIABATIC ELIMINATION

In this section, we present the geometric approach to adiabatic elimination, which was originally formulated for bipartite Lindblad systems in Ref. [31] and later extended to more general settings in Ref. [40]. We consider a Lindblad master equation,

$$\frac{d}{dt}\rho(t) = (\mathcal{L}_0 + \epsilon \mathcal{L}_1)\rho(t) \equiv \mathcal{L}\rho(t), \qquad (1)$$

where $\rho(t)$ is the density operator and ϵ is a small nonnegative parameter. The superoperators \mathcal{L}_0 and \mathcal{L}_1 are assumed to be Lindbladians, that is, they read

$$\mathcal{L}_{\sigma}\rho = -i[H_{\sigma},\rho] + \sum_{\nu} \mathcal{D}[L_{\sigma,\nu}]\rho \ (\sigma = 0,1),$$

with a Hamiltonian H_{σ} , jump operators $L_{\sigma,\nu}$, and the dissipator superoperator $\mathcal{D}[L]\rho = L\rho L^{\dagger} - (L^{\dagger}L\rho + \rho L^{\dagger}L)/2$. The superoperator \mathcal{L}_0 is assumed to be diagonalizable in this article.

We assume the presence of a gap Δ in the spectrum of \mathcal{L}_0 , as illustrated in Fig. 1. When $\epsilon = 0$, modes represented by the blue circles in Fig. 1 decay in the time regime $t \gg \Delta^{-1}$. Consequently, modes close to the imaginary axis (*i.e.* the vertical line corresponding to the zero real part), represented by the red crosses in the same figure, are the sole modes to survive asymptotically. For those surviving modes, we assume that the eigenvalue problem of \mathcal{L}_0 is solvable. The eigenvalue problem of \mathcal{L}_0 reads

$$\left(\mathcal{L}_{0}-\lambda_{i}\right)\left|r_{i}\right\rangle = 0, \quad \left\langle\left\langle l_{i}\right|\left(\mathcal{L}_{0}-\lambda_{i}\right)=0,\right.$$
(2)

where we have introduced $|A\rangle$ as a vector representation of an operator A and $\langle\!\langle A |$ as its Hermitian conjugate such that the inner product is given by the Hilbert-Schmidt inner product $\langle\!\langle A | B \rangle\!\rangle = \operatorname{tr}(A^{\dagger}B)$ with tr the

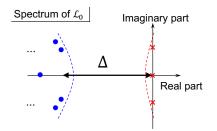


FIG. 1: Typical spectrum of \mathcal{L}_0 [see Eq. (1)] in adiabatic elimination. The presence of a gap Δ is assumed between surviving modes proximate to the imaginary axis (represented by the red crosses) and fast relaxation modes (represented by the blue circles).

trace operation. In the above equation, λ_i is the eigenvalue and $|r_i\rangle\rangle$ and $\langle\langle l_i|$ are the right and left eigenvectors, respectively, which are normalized as $\langle\langle l_i|r_j\rangle\rangle = \delta_{ij}\rangle$ with δ_{ij} the Kronecker delta. In what follows, we use the subscript *i* for arbitrary modes, *s* (surviving) for the surviving modes, and *f* (fast relaxation) for the other modes. With these notations, the gap Δ can be defined as $\Delta = \min_f \operatorname{Re}(-\lambda_f)$ with Re denoting the real part. As illustrated in Fig. 1, we assume $\operatorname{Re}\lambda_s = 0$ ($\forall s$). On the other hand, $\operatorname{Im}\lambda_s$, with Im denoting the imaginary part, need not be zero. In other words, the surviving modes allow rapid unitary dynamics, when $\operatorname{Im}\lambda_s$ has a substantial magnitude. Hence, the formulation in this article can be applied to a broader class of problems compared to those addressed in Ref. [40], where $\lambda_s = 0$ ($\forall s$) were assumed.

Adiabatic elimination achieves a reduction of the model space dimension by discarding fast relaxation modes in order to describe the long-time behavior. In the presence of a gap Δ in the spectrum of \mathcal{L}_0 , the dynamics generated by \mathcal{L}_0 typically begin with a rapid decaying phase described by the fast relaxation modes (the blue circles in Fig. 1). This phase is subsequently followed by an evolution dominated by the surviving modes (the red crosses in Fig. 1). At times t such that $\exp(-\Delta \cdot t)$ is negligible, hence, the dynamics are closed within a lowerdimensional subspace spanned by the surviving modes. This subspace is called invariant subspace, since it is preserved by the operation of \mathcal{L}_0 . As long as the matrix elements of $\epsilon \mathcal{L}_1$ with respect to the eigenvectors of \mathcal{L}_0 are sufficiently small compared to the gap Δ , this picture still holds true with non-zero ϵ [34]. That is, the state first experiences rapid relaxation toward the invariant subspace (hereafter denoted by $\mathcal{M}^{(\epsilon)}$), which is invariant under the operation of \mathcal{L} , and then exhibits a slower relaxation dynamics in it, as illustrated in Fig. 2. Given this picture, the goal of adiabatic elimination is to describe the dynamics in $\mathscr{M}^{(\epsilon)}$, which requires fewer degrees of freedom compared to the original problem Eq. (1).

To formulate the aforementioned picture, we parameterize the degrees of freedom in $\mathscr{M}^{(\epsilon)}$ and denote them by \vec{x} . We then calculate two maps that are assumed to be linear and time-independent. One, denoted by $\mathcal{K}^{(\epsilon)}$, re-

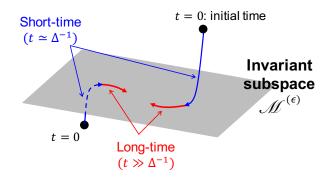


FIG. 2: Schematic illustration of the total state evolution in adiabatic elimination. The gray plane in the figure represents the invariant subspace $\mathscr{M}^{(\epsilon)}$, which is preserved by the operation of \mathcal{L} . Starting from an arbitrary initial state, in the short-time regime $(t \approx \Delta^{-1})$, the state is rapidly attracted to $\mathscr{M}^{(\epsilon)}$. In the long-time regime $(t \gg \Delta^{-1})$, the state is restricted within $\mathscr{M}^{(\epsilon)}$.

lates the parametrization to the solution to the Lindblad equation Eq. (1), $|\rho(t)\rangle\rangle = \mathcal{K}^{(\epsilon)}\vec{x}(t)$. The other, denoted by $\mathcal{F}^{(\epsilon)}$, describes the time evolution of the parameters \vec{x} , $(d/dt)\vec{x}(t) = \mathcal{F}^{(\epsilon)}\vec{x}(t)$. When $\epsilon = 0$, a state in $\mathscr{M}^{(\epsilon=0)}$ can be represented by a superposition of $\{|r_s\rangle\rangle\}$. Hence, we fix $\mathcal{K}^{(\epsilon=0)}$ as

$$\mathcal{K}^{(\epsilon=0)}\vec{x} = \sum_{s} x_s \left| r_s \right\rangle \cdot . \tag{3}$$

Inserting the definitions of the maps into Eq. (1), we obtain the invariance condition,

$$\mathcal{K}^{(\epsilon)}\mathcal{F}^{(\epsilon)} = \mathcal{L}\mathcal{K}^{(\epsilon)}.$$
(4)

The maps $\mathcal{K}^{(\epsilon)}$ and $\mathcal{F}^{(\epsilon)}$ can be determined from this equation. For instance, the authors of Ref. [41] found analytic solutions to the invariance condition for a dispersively coupled qubit-qubit system, which was later extended to qubit-qudit (*d*-dimensional system with any positive integer *d*) systems in Ref. [48]. In most examples, however, it is difficult to find the maps $\mathcal{K}^{(\epsilon)}$ and $\mathcal{F}^{(\epsilon)}$ satisfying Eq. (4) analytically. In such cases, one can perform the asymptotic expansion of those maps with respect to ϵ in order to find a solution approximately. We provide the details in Appendix A.

Note that the solution to Eq. (4) is not unique. To see this, let \mathcal{T} be an invertible map (not necessarily a unitary map) of the same dimension as $\mathcal{F}^{(\epsilon)}$. If $\mathcal{K}^{(\epsilon)}$ and $\mathcal{F}^{(\epsilon)}$ satisfy Eq. (4), then the maps defined by $\mathcal{K}^{(\epsilon)}\mathcal{T} \equiv \bar{\mathcal{K}}^{(\epsilon)}$ and $\mathcal{T}^{-1}\mathcal{F}^{(\epsilon)}\mathcal{T} \equiv \bar{\mathcal{F}}^{(\epsilon)}$ also satisfy the invariance condition. Given the definitions $|\rho(t)\rangle = \mathcal{K}^{(\epsilon)}\vec{x}(t)$ and $(d/dt)\vec{x}(t) = \mathcal{F}^{(\epsilon)}\vec{x}(t)$, we can show that $|\rho(t)\rangle = \bar{\mathcal{K}}^{(\epsilon)}\vec{y}(t)$ and $(d/dt)\vec{y}(t) = \bar{\mathcal{F}}^{(\epsilon)}\vec{y}(t)$ with $\vec{y}(t) = \mathcal{T}^{-1}\vec{x}(t)$. These identities indicate that the new solutions $\bar{\mathcal{K}}^{(\epsilon)}$ and $\bar{\mathcal{F}}^{(\epsilon)}$ are the maps for the different parametrization $\vec{y}(t)$. Thus, the gauge degree of freedom is associated with the non-uniqueness of the parametrization. In what follows, we only consider a gauge choice such that, with Eq. (3),

$$\langle\!\langle l_s | \left(\mathcal{K}^{(\epsilon)} - \mathcal{K}^{(\epsilon=0)} \right) \vec{x} = 0, \tag{5}$$

for any s and \vec{x} . This choice is equivalent to considering the parametrization given by $x_s(t) = \langle \langle l_s | \rho(t) \rangle \rangle$. As we discuss later, this is a natural representation in practice [see Eq. (36)].

III. ADIABATIC ELIMINATION THROUGH THE TCL MASTER EQUATION FRAMEWORK

In this section, we discuss that adiabatic elimination presented in Sec. II can be equivalently formulated using the TCL master equation. We first review the TCL master equation in Sec. III A. We then discuss the equivalence in Sec. III B.

A. TCL master equation

We begin by reviewing the TCL master equation, which has been widely applied to analyze effects of the environment on the relevant system dynamics, see e.g. Refs. [42–44] for recent contributions. Although the method has primarily been used to compute the reduced dynamics, the total density operator can also be extracted as shown in Ref. [45] and below.

We follow the derivation presented in Refs. [3, 37]. Let \mathcal{P} be a projection superoperator satisfying $\mathcal{P}^2 = \mathcal{P}$. The subsequent derivation is independent of the explicit form of \mathcal{P} . The specification of its precise form is thus deferred until the discussion on the equivalence to adiabatic elimination in Sec. III B. The superoperator projecting onto the complementary subspace is given by $\mathcal{Q} = 1 - \mathcal{P}$. From its construction, it is evident that \mathcal{Q} satisfies $\mathcal{Q}^2 = \mathcal{Q}$ and $\mathcal{P}\mathcal{Q} = \mathcal{Q}\mathcal{P} = 0$

The TCL master equation is an evolution equation for $\mathcal{P}\rho(t)$. From Eq. (1), the coupled equations for $\mathcal{P}\rho(t)$ and $\mathcal{Q}\rho(t)$ can be derived as

$$\frac{d}{dt}\mathcal{P}\rho(t) = \mathcal{P}\mathcal{L}(\mathcal{P} + \mathcal{Q})\rho(t),$$
$$\frac{d}{dt}\mathcal{Q}\rho(t) = \mathcal{Q}\mathcal{L}(\mathcal{P} + \mathcal{Q})\rho(t).$$

Solving the equation for $\mathcal{Q}\rho(t)$ formally, we obtain

$$Q\rho(t) = e^{\mathcal{QL}\mathcal{Q}t} \mathcal{Q}\rho(0) + \int_0^t ds \, e^{\mathcal{QL}\mathcal{Q}(t-s)} \mathcal{QLP}\rho(s),$$
(6)

where we have set the initial time to be t = 0. Inserting Eq. (6) into the equation for $\mathcal{P}\rho(t)$ yields the so called Nakajima-Zwanzig equation [46, 47];

$$\frac{d}{dt}\mathcal{P}\rho(t) = \mathcal{P}\mathcal{L}e^{\mathcal{Q}\mathcal{L}\mathcal{Q}t}\mathcal{Q}\rho(0) + \mathcal{P}\mathcal{L}\mathcal{P}\rho(t) + \int_0^t ds \,\mathcal{P}\mathcal{L}\mathcal{Q}e^{\mathcal{Q}\mathcal{L}\mathcal{Q}(t-s)}\mathcal{Q}\mathcal{L}\mathcal{P}\rho(s).$$
(7)

This equation contains the time-convolution integral (see the second term in the second line), which comes from the second line in Eq. (6). Hence, the time-convolution integral can be removed by replacing $\rho(s)$ in the integral with $\rho(t)$. To this end, we propagate $\rho(t)$ backward in time to $\rho(s)$,

$$\rho(s) = e^{\mathcal{L}(s-t)}\rho(t).$$

Inserting this into Eq. (6) then yields

$$[1 - \Sigma(t)]\mathcal{Q}\rho(t) = e^{\mathcal{QLQ}t}\mathcal{Q}\rho(0) + \Sigma(t)\mathcal{P}\rho(t),$$

with

$$\Sigma(t) = \int_0^t d\tau \, e^{\mathcal{QLQ\tau}} \mathcal{QLP} e^{-\mathcal{L\tau}}.$$
 (8)

We examine two distinct scenarios in this article. The first scenario is where $[\mathcal{P}, \mathcal{L}_0] = 0$. We can then replace \mathcal{QLP} by $\mathcal{QL}_1\mathcal{P}$ due to $\mathcal{QP} = 0$;

$$\Sigma(t) = \epsilon \int_0^t d\tau \, e^{\mathcal{QL}\mathcal{Q}\tau} \mathcal{QL}_1 \mathcal{P} e^{-\mathcal{L}\tau}.$$
(9)

Assuming the existence of $[1 - \Sigma(t)]^{-1}$, which is valid for small ϵ , we obtain an expression of $\mathcal{Q}\rho(t)$ without the time-convolution integral,

$$\mathcal{Q}\rho(t) = \mathcal{J}(t)\mathcal{Q}\rho(0) + \left\{ [1 - \Sigma(t)]^{-1} - 1 \right\} \mathcal{P}\rho(t),$$

where

$$\mathcal{J}(t) = [1 - \Sigma(t)]^{-1} e^{\mathcal{QLQ}t} \mathcal{Q}, \qquad (10)$$

and we have used $[1 - \Sigma(t)]^{-1}\Sigma(t) = [1 - \Sigma(t)]^{-1} - 1$. This equation indicates

$$\rho(t) = \mathcal{J}(t)\mathcal{Q}\rho(0) + \mathcal{P}(t)\rho(t), \qquad (11)$$

with

$$\mathcal{P}(t) = [1 - \Sigma(t)]^{-1} \mathcal{P}.$$
(12)

We can show $[\mathcal{P}(t)]^2 = \mathcal{P}(t)$ from $\mathcal{P}\Sigma(t) = 0$. Hence, $\mathcal{P}(t)$ is also a projection. Inserting Eq. (11) into the right hand side of $(d/dt)\mathcal{P}\rho(t) = \mathcal{PL}\rho(t)$, we obtain the TCL master equation

$$\frac{d}{dt}\mathcal{P}\rho(t) = \mathcal{PLJ}(t)\mathcal{Q}\rho(0) + \mathcal{PLP}(t)\rho(t).$$
(13)

Note that, in Eqs. (11) and (13), the terms involving $\mathcal{J}(t)$ explicitly depend on the initial condition in the complementary subspace $\mathcal{Q}\rho(0)$.

The second scenario is where $\Sigma(t) = 0$. We then obtain

$$\rho(t) = e^{\mathcal{QLQ}t} \mathcal{Q}\rho(0) + \mathcal{P}\rho(t), \qquad (14)$$

and

$$\frac{d}{dt}\mathcal{P}\rho(t) = \mathcal{P}\mathcal{L}e^{\mathcal{Q}\mathcal{L}\mathcal{Q}t}\mathcal{Q}\rho(0) + \mathcal{P}\mathcal{L}\mathcal{P}\rho(t).$$
(15)

B. Maps $\mathcal{K}^{(\epsilon)}$ and $\mathcal{F}^{(\epsilon)}$ from the TCL master equation

We here show that the TCL master equation framework developed above provides an alternative formulation of adiabatic elimination. For this purpose, the main task is to show that the maps $\mathcal{K}^{(\epsilon)}$ and $\mathcal{F}^{(\epsilon)}$ can be computed using quantities in the TCL master equation framework since the goal of adiabatic elimination is to evaluate those maps. In the geometric formulation, those maps are obtained as a solution to the invariance condition Eq. (4). The invariance condition is solved under two conditions; the boundary condition Eq. (3) and the gauge fixing condition Eq. (5). These conditions determine the parametrization of $\mathcal{M}^{(\epsilon)}$. Hence, we need to prove the existence of maps corresponding to $\mathcal{K}^{(\epsilon)}$ and $\mathcal{F}^{(\epsilon)}$ within the framework of the TCL master equation, which we denote as $\mathcal{K}_{\mathrm{TCL}}^{(\epsilon)}$ and $\mathcal{F}_{\mathrm{TCL}}^{(\epsilon)}$, respectively, such that $\mathcal{K}_{\mathrm{TCL}}^{(\epsilon)}$ satisfies the boundary condition and the gauge fixing condition and that $\mathcal{K}_{\text{TCL}}^{(\epsilon)}$ and $\mathcal{F}_{\text{TCL}}^{(\epsilon)}$ satisfy the invariance condition.

Initial states outside the invariant subspace $\mathscr{M}^{(\epsilon)}$

We first consider scenarios with $\rho(0) \notin \mathcal{M}^{(\epsilon)}$, that is, the initial state $\rho(0)$ is outside the invariant subspace with $\epsilon > 0$. The geometric formulation, which assumes that the initial state is in $\mathcal{M}^{(\epsilon)}$, provides an approximate description of the long-time behavior. In this case, we adopt $\mathcal{P} = \mathcal{P}_{inv}$ with

$$\mathcal{P}_{\rm inv} = \sum_{s} |r_s\rangle\!\rangle\!\langle\!\langle l_s|\,, \qquad (16)$$

the operation of which is given by $\mathcal{P}_{inv}\rho = \sum_s \operatorname{tr}(l_s^{\dagger}\rho)r_s$. This is a projection onto $\mathscr{M}^{(\epsilon=0)}$. In fact, the orthonormality condition of the eigenvectors ensures the property $\mathcal{P}_{inv}^2 = \mathcal{P}_{inv}$, which corroborates its nature as a projection. Furthermore, we have the commutation relation $[\mathcal{L}_0, \mathcal{P}_{inv}] = 0$, as expected from the fact that \mathcal{P}_{inv} is a projection onto eigenspaces of \mathcal{L}_0 . This implies that the corresponding $\Sigma(t)$ defined in Eq. (8), which we denote as $\Sigma_{inv}^{(\epsilon)}(t)$, is given by Eq. (9) with $\mathcal{P} = \mathcal{P}_{inv}$ and $\mathcal{Q} = 1 - \mathcal{P}_{inv} \equiv \mathcal{Q}_{inv}$. The corresponding $\mathcal{J}(t)$ (Eq. (10)) and $\mathcal{P}(t)$ (Eq. (12)), which we denote as $\mathcal{J}_{inv}^{(\epsilon)}(t)$ and $\mathcal{P}_{inv}^{(\epsilon)}(t)$, respectively, are given by

$$\mathcal{J}_{\rm inv}^{(\epsilon)}(t) = [1 - \Sigma_{\rm inv}^{(\epsilon)}(t)]^{-1} e^{\mathcal{Q}_{\rm inv} \mathcal{L} \mathcal{Q}_{\rm inv} t} \mathcal{Q}_{\rm inv}, \qquad (17)$$

and

$$\mathcal{P}_{\rm inv}^{(\epsilon)}(t) = [1 - \Sigma_{\rm inv}^{(\epsilon)}(t)]^{-1} \mathcal{P}_{\rm inv}.$$
 (18)

With these notations, Eqs. (11) and (13) read in the vector representation as

$$\begin{aligned} |\rho(t)\rangle &= \mathcal{J}_{\rm inv}^{(\epsilon)}(t) \left| \mathcal{Q}_{\rm inv} \rho(0) \right\rangle + \mathcal{P}_{\rm inv}^{(\epsilon)}(t) \left| \rho(t) \right\rangle ,\\ \frac{d}{dt} \mathcal{P}_{\rm inv} \left| \rho(t) \right\rangle &= \mathcal{P}_{\rm inv} \mathcal{L} \mathcal{J}_{\rm inv}^{(\epsilon)}(t) \left| \mathcal{Q}_{\rm inv} \rho(0) \right\rangle \\ + \mathcal{P}_{\rm inv} \mathcal{L} \mathcal{P}_{\rm inv}^{(\epsilon)}(t) \left| \rho(t) \right\rangle . \end{aligned}$$
(19)

Now we incorporate the gauge fixing condition Eq. (5). As discussed underneath Eq. (5), it is equivalent to $x_s(t) = \langle \langle l_s | \rho(t) \rangle \rangle$ for any surviving modes s. For a more compact description, let us introduce

$$\chi_R = [|r_{s=1}\rangle\rangle |r_{s=2}\rangle\rangle \cdots], \quad \chi_L^{\dagger} = \begin{bmatrix} \langle\langle l_{s=1}| \\ \langle\langle l_{s=2}| \\ \vdots \end{bmatrix}.$$
(20)

We find $\chi_R \chi_L^{\dagger} = \mathcal{P}_{inv}$, $\chi_L^{\dagger} \chi_R = 1$, and $\vec{x}(t) = \chi_L^{\dagger} |\rho(t)\rangle$. Inserting these into Eqs. (19), the equations can be expressed with $\vec{x}(t)$ as

$$\begin{aligned} |\rho(t)\rangle &= \mathcal{J}_{\rm inv}^{(\epsilon)}(t) \left| \mathcal{Q}_{\rm inv} \rho(0) \right\rangle + \mathcal{P}_{\rm inv}^{(\epsilon)}(t) \chi_R \vec{x}(t) \\ \frac{d}{dt} \vec{x}(t) &= \chi_L^{\dagger} \mathcal{L} \mathcal{J}_{\rm inv}^{(\epsilon)}(t) \left| \mathcal{Q}_{\rm inv} \rho(0) \right\rangle \\ &+ \chi_L^{\dagger} \mathcal{L} \mathcal{P}_{\rm inv}^{(\epsilon)}(t) \chi_R \vec{x}(t). \end{aligned}$$
(21)

Let us denote $\mathcal{P}_{\text{inv}}^{(\epsilon)}(t)$ in the asymptotic time limit as $\mathcal{P}_{\text{inv}}^{(\epsilon)} = \lim_{t \to \infty} \mathcal{P}_{\text{inv}}^{(\epsilon)}(t)$. To proceed, we note the following two properties of $\mathcal{J}_{\text{inv}}^{(\epsilon)}(t)$ and $\mathcal{P}_{\text{inv}}^{(\epsilon)}(t) - \mathcal{P}_{\text{inv}}^{(\epsilon)}$. Firstly, for small ϵ , these superoperators decay exponentially with time;

Proposition 1. It follows that

$$\|\mathcal{P}_{\rm inv}^{(\epsilon)}(t) - \mathcal{P}_{\rm inv}^{(\epsilon)}\| = O\left((\epsilon/\Delta)e^{-\Delta \cdot t}\right),\tag{22}$$

and

$$\|\mathcal{J}_{\rm inv}^{(\epsilon)}(t)\| = O\left(e^{-\Delta \cdot t}\right),\qquad(23)$$

as $\epsilon \to 0$, where $\| \bullet \|$ denotes a matrix norm.

For the second property, recall that $\mathcal{P}_{inv}^{(\epsilon)}(t)$ is a projection as shown underneath Eq. (12). In this regard, the projection in the asymptotic time limit $\mathcal{P}_{inv}^{(\epsilon)}$ has a distinct geometric interpretation as follows.

Proposition 2. The image of the projection $\mathcal{P}_{inv}^{(\epsilon)}$ is $\mathscr{M}^{(\epsilon)}$, that is, if $|r_s^{(\epsilon)}\rangle\rangle$ is the right eigenvector of \mathcal{L} associated with $|r_s\rangle\rangle$ in the limit $\epsilon \to 0$, the projection $\mathcal{P}_{inv}^{(\epsilon)}$ can be expressed as

$$\mathcal{P}_{\rm inv}^{(\epsilon)} = \sum_{ss'} |r_s^{(\epsilon)}\rangle\rangle [N^{-1}]_{ss'} \langle\langle l_{s'}|, \qquad (24)$$

with $N_{ss'} = \langle \langle l_s | r_{s'}^{(\epsilon)} \rangle \rangle$. In particular, it satisfies

$$(1 - \mathcal{P}_{\rm inv}^{(\epsilon)})\mathcal{L}\mathcal{P}_{\rm inv}^{(\epsilon)} = 0.$$
 (25)

The proofs of these propositions are provided in Appendix B. In the next section, we verify them numerically using a three-level system (see Fig. 3).

Now we replace $\mathcal{P}_{inv}^{(\epsilon)}(t)$ by $\mathcal{P}_{inv}^{(\epsilon)}$ and $\mathcal{J}_{inv}^{(\epsilon)}(t)$ by zero in Eqs. (21). As a result, we obtain

$$\begin{aligned} |\rho(t)\rangle &= \mathcal{K}_{\mathrm{TCL}}^{(\epsilon)} \vec{x}(t) + e_{\mathcal{K}}, \\ \frac{d}{dt} \vec{x}(t) &= \mathcal{F}_{\mathrm{TCL}}^{(\epsilon)} \vec{x}(t) + e_{\mathcal{F}}, \end{aligned}$$
(26)

where we have introduced

$$\mathcal{K}_{\text{TCL}}^{(\epsilon)} = \mathcal{P}_{\text{inv}}^{(\epsilon)} \chi_R, \text{ and } \mathcal{F}_{\text{TCL}}^{(\epsilon)} = \chi_L^{\dagger} \mathcal{L} \mathcal{P}_{\text{inv}}^{(\epsilon)} \chi_R.$$
 (27)

In Eqs. (26), $e_{\mathcal{K}}$ and $e_{\mathcal{F}}$ represent error terms due to the replacements. From the exponential decaying factors in Eqs. (22) and (23), those are negligibly small in the long-time regime $t \gg \Delta^{-1}$. Without the error terms, Eqs. (26) take similar forms to the equations defining $\mathcal{K}^{(\epsilon)}$ and $\mathcal{F}^{(\epsilon)}$, namely, $|\rho(t)\rangle = \mathcal{K}^{(\epsilon)}\vec{x}(t)$ and $(d/dt)\vec{x}(t) = \mathcal{F}^{(\epsilon)}\vec{x}(t)$. This similarity implies that $\mathcal{K}_{\text{TCL}}^{(\epsilon)}$ and $\mathcal{F}_{\text{TCL}}^{(\epsilon)}$ correspond to $\mathcal{K}^{(\epsilon)}$ and $\mathcal{F}^{(\epsilon)}$, respectively. When $\epsilon = 0$, we find $\mathcal{K}_{\text{TCL}}^{(\epsilon=0)} = \chi_R$, which yields $\mathcal{K}_{\text{TCL}}^{(\epsilon=0)}\vec{x} = \sum_s x_s |r_s\rangle$. This confirms that $\mathcal{K}_{\text{TCL}}^{(\epsilon=0)}$ adheres to the boundary condition Eq. (3). As outlined at the beginning, hence, the remaining task is to show the invariance condition Eq. (4), that is,

$$\mathcal{K}_{\mathrm{TCL}}^{(\epsilon)} \mathcal{F}_{\mathrm{TCL}}^{(\epsilon)} = \mathcal{L} \mathcal{K}_{\mathrm{TCL}}^{(\epsilon)}.$$
 (28)

Inserting the definitions of $\mathcal{K}_{\mathrm{TCL}}^{(\epsilon)}$ and $\mathcal{F}_{\mathrm{TCL}}^{(\epsilon)}$, we obtain

$$\mathcal{L}\mathcal{K}_{\text{TCL}}^{(\epsilon)} - \mathcal{K}_{\text{TCL}}^{(\epsilon)} \mathcal{F}_{\text{TCL}}^{(\epsilon)}$$
$$= \mathcal{L}\mathcal{P}_{\text{inv}}^{(\epsilon)} \chi_R - \mathcal{P}_{\text{inv}}^{(\epsilon)} \mathcal{L}\mathcal{P}_{\text{inv}}^{(\epsilon)} \chi_R$$
$$= (1 - \mathcal{P}_{\text{inv}}^{(\epsilon)}) \mathcal{L}\mathcal{P}_{\text{inv}}^{(\epsilon)} \chi_R = 0,$$

where we have used $\mathcal{P}_{inv}^{(\epsilon)}\mathcal{P}_{inv} = \mathcal{P}_{inv}^{(\epsilon)}$ in the first equality and Eq. (25) in the last equality. Consequently, we confirm the invariance condition Eq. (28), which ensures that $\mathcal{K}_{TCL}^{(\epsilon)}$ and $\mathcal{F}_{TCL}^{(\epsilon)}$ in the TCL master equation formulation agree with $\mathcal{K}^{(\epsilon)}$ and $\mathcal{F}^{(\epsilon)}$ in the geometrical formulation.

Initial states in the invariant subspace $\mathscr{M}^{(\epsilon)}$

Next we examine scenarios with $\rho(0) \in \mathscr{M}^{(\epsilon)}$; the initial state $\rho(0)$ is in the invariant subspace with $\epsilon > 0$. These scenarios are addressed in the geometric formulation, where the relations $|\rho(t)\rangle = \mathcal{K}^{(\epsilon)}\vec{x}(t)$ and $(d/dt)\vec{x}(t) = \mathcal{F}^{(\epsilon)}\vec{x}(t)$ hold for all times. We here confirm these relations in the TCL master equation formulation. To this end, we adopt $\mathcal{P} = \mathcal{P}_{inv}^{(\epsilon)}$. From Proposition 2, $\rho(0)$ in the present discussion satisfies $\rho(0) = \mathcal{P}_{inv}^{(\epsilon)}\rho(0)$ or, equivalently, $\mathcal{Q}_{inv}^{(\epsilon)}\rho(0) = 0$ with $\mathcal{Q}_{inv}^{(\epsilon)} = 1 - \mathcal{P}_{inv}^{(\epsilon)}$. Furthermore, the relation Eq. (25), which reads $\mathcal{Q}_{inv}^{(\epsilon)}\mathcal{L}\mathcal{P}_{inv}^{(\epsilon)} = 0$,

ensures that the corresponding $\Sigma(t)$ defined in Eq. (8) vanishes. We hence consider Eqs. (14) and (15), where the terms involving $Q_{inv}^{(\epsilon)}\rho(0)$ vanish from the above discussion. Consequently, Eqs. (14) and (15) in the vector representation simplify to $|\rho(t)\rangle = \mathcal{P}_{inv}^{(\epsilon)} |\rho(t)\rangle$ and

$$\frac{d}{dt}\mathcal{P}_{\rm inv}^{(\epsilon)}\left|\rho(t)\right\rangle = \mathcal{P}_{\rm inv}^{(\epsilon)}\mathcal{L}\mathcal{P}_{\rm inv}^{(\epsilon)}\left|\rho(t)\right\rangle,$$

respectively. Applying \mathcal{P}_{inv} from the left side to the latter equation and using $\mathcal{P}_{inv}\mathcal{P}_{inv}^{(\epsilon)} = \mathcal{P}_{inv}$, we obtain

$$\frac{d}{dt}\mathcal{P}_{\rm inv}\left|\rho(t)\right\rangle = \mathcal{P}_{\rm inv}\mathcal{L}\mathcal{P}_{\rm inv}^{(\epsilon)}\left|\rho(t)\right\rangle .$$
(29)

Expressing with the parameter $\vec{x}(t)$ and inserting the definitions of $\mathcal{K}_{\text{TCL}}^{(\epsilon)}$ and $\mathcal{F}_{\text{TCL}}^{(\epsilon)}$, we obtain

$$\begin{aligned} |\rho(t)\rangle &= \mathcal{K}_{\mathrm{TCL}}^{(\epsilon)} \vec{x}(t), \\ \frac{d}{dt} \vec{x}(t) &= \mathcal{F}_{\mathrm{TCL}}^{(\epsilon)} \vec{x}(t). \end{aligned}$$
(30)

In contrast to Eqs. (26), Eqs. (30) hold true for all times t without the error terms. This is due to the absence of the fast relaxation phase when initially placed in $\mathscr{M}^{(\epsilon)}$. This analysis confirms that the TCL master equation formulation offers a consistent description with the geometric formulation.

Remarks

Five remarks are in order.

- (a) Proposition 1 characterizes the relaxation behavior of $\mathcal{P}_{\text{inv}}^{(\epsilon)}(t) - \mathcal{P}_{\text{inv}}^{(\epsilon)}$ and $\mathcal{J}_{\text{inv}}^{(\epsilon)}(t)$ in the long-time regime. The former has been widely recognized in numerous practical applications. In contrast, studies on the latter remain scarce. This is primarily because $\mathcal{Q}\rho(0) = 0$ is commonly assumed in the literature. In the geometric picture, states invariably converge to $\mathcal{M}^{(\epsilon)}$, irrespective of the initial conditions. From this, it is expected that the terms that explicitly depend on the initial condition should disappear in the long-time regime. The exponential decaying factor in Eq. (23) provides a theoretical basis for this expectation. Proposition 2, on the other hand, offers a novel geometric interpretation of $\mathcal{P}_{inv}^{(\epsilon)}$, which has not been recognized in the literature to our knowledge. Equation (25) can be seen as an extension of the relation $Q_{inv} \mathcal{L}_0 \mathcal{P}_{inv} = 0$ to nonzero ϵ .
- (b) The geometric formulation has mostly been applied to the cases with $\lambda_s = 0$. This limitation is partly because of the complexities involved in solving the invariance condition when λ_s is non-zero, as detailed in Appendix A. The extension to non-zero λ_s has recently been achieved in Ref. [39], where

the invariance condition was solved by regarding it as a Sylvester equation for superoperators. On the other hand, the procedure of computing the maps $\mathcal{K}_{\mathrm{TCL}}^{(\epsilon)}$ and $\mathcal{F}_{\mathrm{TCL}}^{(\epsilon)}$ remains consistent irrespective of the values of λ_s .

- (c) The geometric formulation provides a description of the dynamics within $\mathscr{M}^{(\epsilon)}$ but fails to account for the fast relaxation phase. In contrast, the TCL master equation formulation enables a straightforward description of the fast relaxation phase by simply considering a finite time t in Eq. (19). This highlights the broader applicability of the TCL master equation formulation. Moreover, neglecting the short-time dynamics can result in pathological behavior in the long-time regime, and this can be addressed using the TCL master equation. This issue is further elucidated through an example in Sec. IV B.
- (d) To evaluate the maps $\mathcal{F}_{TCL}^{(\epsilon)}$ and $\mathcal{K}_{TCL}^{(\epsilon)}$ using perturbative methods, it is necessary to first compute a perturbation expansion of $\mathcal{P}_{inv}^{(\epsilon)}$. In Appendix C, we provide explicit formulas up to the third-order of ϵ . By identifying the specific operation of \mathcal{P}_{inv} for the system under investigation, the map $\mathcal{P}_{inv}^{(\epsilon)}$ can be straightforwardly evaluated using the provided formulas. In the next section, we demonstrate this procedure with an example.
- (e) For bipartite systems that exhibit a unique steady state in a subsystem (details are elaborated in Sec. IVB), a recent study introduced an alternative formulation of adiabatic elimination based on the projection method [25]. The authors employed the superoperator \mathcal{P} that projects onto a product state including the unique steady state of the subsystem. This definition of \mathcal{P} agrees with the one derived from Eq. (16) as we demonstrate in Sec. IV B. Instead of the TCL master equation, the authors focused on the Nakajima-Zwanzig equation Eq. (7). By applying the Laplace transform, they derived an expression of the generator for $\mathcal{P}\rho(t)$ in a longtime domain (see Appendix D for more details). Although our starting point aligns with the one in Ref. [25], we identify three key distinctions. Firstly, as in most adiabatic elimination formulations, there is no consideration of a map analogous to $\mathcal{K}^{(\epsilon)}$. This limits their formulation to only providing the reduced dynamics $\mathcal{P}\rho(t)$, without the capability to extract the total density operator $\rho(t)$. Secondly, it was assumed that the initial condition $\rho(0)$ satisfies $\mathcal{Q}\rho(0) = 0$. In contrast, our formulation does not require such an assumption as the term involving $\rho(0)$ becomes small anyway in the long-time regime as substantiated by Eq. (23). Lastly, as we show in Appendix D, the generator for $\mathcal{P}\rho(t)$ introduced in Ref. [25] generally does not agree with that of the geometric formulation. On the other hand, the

7

generator in our formulation is consistent with the geometric formulation.

IV. DEMONSTRATIONS

In this section, we apply the TCL master equation framework of adiabatic elimination to two specific examples. In Sec. IV A, we examine a three-level system to numerically verify the propositions outlined in the previous section. In Sec. IV B, we explore a bipartite system to illustrate the practical procedure of adiabatic elimination, providing a concrete example of the Rabi model with a strongly damped oscillator mode.

A. Numerical verification of the propositions

From Propositions 1 and 2, we have found that, for small ϵ , $\mathcal{P}_{inv}^{(\epsilon)}(t) - \sum_{ss'} |r_s^{(\epsilon)}\rangle\rangle [N^{-1}]_{ss'} \langle\!\langle l_{s'}| \equiv d\mathcal{P}_{inv}^{(\epsilon)}(t)$ and $\mathcal{J}_{inv}^{(\epsilon)}$ decay exponentially with time. Here we verify such behavior numerically. To this end, we consider a threelevel system with spontaneous decay as an example. Introducing the orthonormal tree-level states $\{|0\rangle, |1\rangle, |e\rangle\}$, we consider $\mathcal{L} = \mathcal{L}_0 + \epsilon \mathcal{L}_1$ with [18]

$$\mathcal{L}_{0}\rho = -i[\omega_{1}|1\rangle\langle 1| + \omega_{e}|e\rangle\langle e|, \rho] +2\Gamma_{0}\mathcal{D}[|0\rangle\langle e|]\rho + 2\Gamma_{1}\mathcal{D}[|1\rangle\langle e|]\rho, \qquad (31)$$

and

$$\epsilon \mathcal{L}_1 \rho = -i \left[g_0 \left| 0 \right\rangle \! \left\langle e \right| + g_1 \left| 1 \right\rangle \! \left\langle e \right| + (H.c.), \rho \right]$$

where $\omega_1 \ (\omega_e)$ is the frequency associated with the excitation energy of the state $|1\rangle \ (|e\rangle)$, $\Gamma_0 \ (\Gamma_1)$ is the rate at which the spontaneous decay from the excited state $|e\rangle$ to the state $|0\rangle \ (|1\rangle)$ occurs, $g_0 \ (g_1)$ is the strength of the coupling between the states $|e\rangle$ and $|0\rangle \ (|1\rangle)$, and *H.c.* denotes the Hermitian conjugate of the preceding terms. The free part \mathcal{L}_0 can be diagonalized analytically. With $\Gamma = \Gamma_0 + \Gamma_1$, we arbitrarily set $\omega_e = \Gamma$, $\omega_1 = 0.5\Gamma$. In this case, the spectrum of \mathcal{L}_0 is given by Fig. 3 (a). We see that the gap is given by $\Delta = \Gamma$.

see that the gap is given by $\Delta = \Gamma$. The quantities $\mathcal{P}_{inv}^{(\epsilon)}(t)$ and $\mathcal{J}_{inv}^{(\epsilon)}(t)$ can be computed numerically from their definitions. In practice, it is preferable to utilize the equivalent expressions given in Eqs. (B4) and (B5), as they circumvent the need for time integration. The projection $\sum_{ss'} |r_s^{(\epsilon)}\rangle\rangle [N^{-1}]ss' \langle\langle l_{s'}|$ can be evaluated through a numerical diagonalization of the generator \mathcal{L} .

Employing the Frobenius norm $||||_F$, Fig. 3 (b) shows the results with $\Gamma_0 = \Gamma_1 = 0.5\Gamma$ and $g_0 = g_1 = 0.1\Gamma$, in which case we have $\epsilon/\Delta \simeq 0.1$. For the matrix representation of superoperators, we employed a vectorization representation presented in Appendix C of Ref. [48]. The exponential decay behavior can be observed clearly. The thin lines in Fig. 3 (b) show the fitting results. We find that the slopes in the logarithmic plot are close

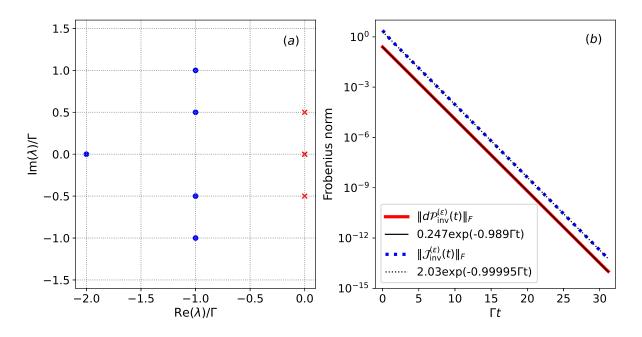


FIG. 3: (a) Eigenvalues of \mathcal{L}_0 for the three-level system defined by Eq. (31). Consistent with Fig. 1, the red crosses denote the surviving modes, whereas the blue circles represent the fast relaxation modes. (b) Exponential decay of the Frobenius norms, $\|d\mathcal{P}_{inv}^{(\epsilon)}(t)\|_F$ (thick solid red line) and $\|\mathcal{J}_{inv}^{(\epsilon)}(t)\|_F$ (thick dotted blue line), for the three-level system. The thin solid black line and thin dotted black line represent the fitting results for $\|d\mathcal{P}_{inv}^{(\epsilon)}(t)\|_F$ and $\|\mathcal{J}_{inv}^{(\epsilon)}(t)\|_F$, respectively.

to unity and that the ratio $\|d\mathcal{P}_{inv}^{(\epsilon)}(t)\|_F / \|\mathcal{J}_{inv}^{(\epsilon)}(t)\|_F \simeq 0.247/2.03 \simeq 0.122$ is in the order of ϵ/Δ . These are in agreement with the order estimates in Proposition 1.

B. Bipartite systems

For more complex systems, where direct numerical evaluation becomes infeasible, perturbation calculations are needed. In the TCL master equation formulation, the basic procedure consists in three steps:

- 1. Identifying \mathcal{L}_0 and \mathcal{L}_1 in the dynamics.
- 2. Identifying the surviving modes by solving the zero order problem.
- 3. Specifying the operation of the projection \mathcal{P}_{inv} defined by Eq. (16).

To demonstrate these steps, we here consider adiabatic elimination for a bipartite system, which serves as a prototypical model for reservoir engineering. We show that the projection \mathcal{P}_{inv} is given by the partial trace over the eliminated subsystem [see Eq. (35)]. Furthermore, we apply this scheme to the Rabi model and discuss the positivity of the reduced dynamics.

Consider a bipartite system consisting of two subsystems A and B, the dimensions of which are denoted as d_A and d_B , respectively. Suppose that the density operator ρ obeys a Lindblad equation of the form

$$\frac{d}{dt}\rho(t) = \mathcal{L}\rho(t), \quad \mathcal{L} = \mathcal{L}_A \otimes \mathcal{I}_B + \mathcal{I}_A \otimes \mathcal{L}_B + \mathcal{L}_{\text{int}}, \quad (32)$$

where, for $\xi = A, B, \mathcal{I}_{\xi}$ is the identity superoperator on ξ, \mathcal{L}_{ξ} describes the internal dynamics on ξ , and \mathcal{L}_{int} represents the interaction between A and B. In what follows, we assume that \mathcal{L}_A has a unique steady state and \mathcal{L}_B generates unitary dynamics as $\mathcal{L}_B \rho = -i[H_B, \rho]$.

The first step is to identify \mathcal{L}_0 and $\epsilon \mathcal{L}_1$ in the dynamics. This procedure depends on the specific physical setting to be investigated. We here consider cases where a strongly dissipative subsystem A is weakly coupled to another subsystem B via \mathcal{L}_{int} . Owing to the weak coupling assumption, we can treat \mathcal{L}_{int} as perturbation. Therefore, we set $\mathcal{L}_0 = \mathcal{L}_A \otimes \mathcal{I}_B + \mathcal{I}_A \otimes \mathcal{L}_B$ and $\epsilon \mathcal{L}_1 = \mathcal{L}_{int}$.

The second step is to identify the surviving modes by solving the eigenvalue problem of \mathcal{L}_0 for them. Suppose the eigenvalue problem of \mathcal{L}_A is solved as

$$\left(\mathcal{L}_{A}-\lambda_{A,i}\right)\left|r_{A,i}\right\rangle = 0, \quad \left\langle \left\langle l_{A,i}\right|\left(\mathcal{L}_{A}-\lambda_{A,i}\right)=0, \quad (33)\right.$$

for $i = 1, 2, ..., d_A^2$. The assumption of a unique steady state, denoted by $\bar{\rho}_A$, then indicates $\lambda_{A,1} = 0, r_{A,1} = \bar{\rho}_A$, $l_{A,1} = I_A$ (the identity operator on A), and $\operatorname{Re}\lambda_{A,i>1} < 0$. The form of the left eigenvector $l_{A,1}$ follows from $\langle \langle I_A | \mathcal{L}_A = \operatorname{tr}_A \mathcal{L}_A = 0$, with tr_A the trace operation over A. Note that the decay rate in A is characterized by $\min_{i>1} |\operatorname{Re}\lambda_{A,i}|$. For the subsystem B, suppose that the eigenvalue problem of H_B is solved as

$$(H_B - \Omega_{B,m}) |b_m\rangle = 0,$$

for $m = 1, 2, ..., d_B$. The (right and left) eigenvectors of \mathcal{L}_B then read $|b_m\rangle\langle b_n| \equiv E_{B,mn}$ with the eigenvalue $i(\Omega_{B,n} - \Omega_{B,m}) \equiv i\Omega_{B,mn}$. Assuming $\{|b_m\rangle\}_{1 \leq m \leq d_B}$ to be an orthonormal basis on B, we find the orthonormal relation $\langle\!\langle E_{B,mn} | E_{B,pq} \rangle\!\rangle = \delta_{m,p} \delta_{n,q}$ and the resolution of identity $\mathcal{I}_B = \sum_{m,n=1}^{d_B} |E_{B,mn}\rangle\!\rangle\!\langle\!\langle E_{B,mn}|$. Given these, the eigenvalue problem of \mathcal{L}_0 can now

Given these, the eigenvalue problem of \mathcal{L}_0 can now be solved formally. The right and left eigenvectors are given by $\{|r_{A,i}\rangle\rangle \otimes |E_{B,mn}\rangle\rangle\}_{1\leq m,n\leq d_B}^{1\leq i\leq d_A^2}$ and $\{\langle\langle l_{A,i}| \otimes \langle\langle E_{B,mn}|\rangle\}_{1\leq m,n\leq d_B}^{1\leq i\leq d_A^2}$, respectively, and the eigenvalues read $\lambda_{i,m,n} = \lambda_{A,i} + i\Omega_{B,mn}$. Note that $\min_{i>1,m,n} |\operatorname{Re}\lambda_{i,m,n}| = \min_{i>1} |\operatorname{Re}\lambda_{A,i}|$, where $\min_{i>1} |\operatorname{Re}\lambda_{A,i}|$ is the decay rate in A as mentioned above. The strong dissipation assumption on A implies that this decay rate is much faster compared to the typical scale of $\epsilon \mathcal{L}_1$. In this case, we can take the modes $(i = 1, m, n)_{1\leq m,n\leq d_B}$ as the surviving modes. The set of eigenvalues bears a resemblance to Fig. 1, with the red crosses on the imaginary axis corresponding to $\{\lambda_{i=1,m,n}\}_{1\leq m,n\leq d_B}$ and with the gap given by $\Delta = \min_{i>1} |\operatorname{Re}\lambda_{A,i}|$.

The last step is to specify the operation of the projection \mathcal{P}_{inv} . The general definition of \mathcal{P}_{inv} is given by Eq. (16). Since the right and left eigenvectors associated with the surviving modes are $\{|r_{A,1}\rangle \otimes |E_{B,mn}\rangle\}_{1 \leq m,n \leq d_B}$ and $\{\langle l_{A,1} | \otimes \langle E_{B,mn} | \}_{1 \leq m,n \leq d_B}, \text{ respectively, we obtain} \}$

$$\mathcal{P}_{\text{inv}} = \sum_{m,n=1}^{d_B} |r_{A,1}\rangle \otimes |E_{B,mn}\rangle \langle \langle l_{A,1}| \otimes \langle \langle E_{B,mn}| \\ = |\bar{\rho}_A\rangle \langle \langle I_A| \otimes \mathcal{I}_B,$$
(34)

the operation of which reads

$$\mathcal{P}_{\rm inv}\rho = \bar{\rho}_A \otimes \operatorname{tr}_A(\rho). \tag{35}$$

We note that the abstract definition Eq. (16) naturally yields Eq. (35), which is commonly assumed in the study of bipartite systems.

Two remarks are in order.

(α) As noted at the end of Sec. II, the invariance condition Eq. (4) has multiple solutions due to the non-uniqueness of parametrizing the invariant subspace $\mathscr{M}^{(\epsilon)}$. In this article, we impose the condition Eq. (5), which is equivalent to the parameter choice given by $x_s = \langle \langle l_s | \rho \rangle \rangle$. In the current setting, the left eigenvectors associated with the surviving modes are $\{\langle \langle l_{A,1} | \otimes \langle \langle E_{B,mn} | \}_{1 \leq m,n \leq d_B}.$ Accordingly, the parameters read

$$x_{mn} = \left\langle \! \left\langle E_{B,mn} \middle| \rho_B \right\rangle \! \right\rangle,$$

with $\rho_B = \text{tr}_A \rho$ the reduced density operator on B. Using the resolution of identity, we find

$$\rho_B = \sum_{m,n=1}^{d_B} x_{mn} E_{B,mn}.$$
(36)

Therefore, in bipartite systems, the gauge condition Eq. (5) naturally yields the parametrization via the reduced density operator.

(β) When the internal dynamics of B have a much slower timescale compared to Δ , \mathcal{L}_B can be treated as perturbation. We can then split \mathcal{L} as $\mathcal{L}_0 =$ $\mathcal{L}_A \otimes \mathcal{I}_B$ and $\epsilon \mathcal{L}_1 = \mathcal{I}_A \otimes \mathcal{L}_B + \mathcal{L}_{int}$. In this case, the right and left eigenvectors are given as above with $\{E_{B,mn}\}_{1 \leq m,n \leq d_B}$ being arbitrary orthonormal operator basis. Hence, the operation of \mathcal{P}_{inv} is similarly given by Eq. (35). Such cases were investigated in Ref. [31]. In particular, the authors proved that the second-order reduced dynamics of ρ_B are always given by a Lindbladian. When \mathcal{L}_B has a comparable timescale to Δ and needs to be incorporated in \mathcal{L}_0 , however, the Lindblad form is no longer guaranteed as we see below.

Rabi model

Once the operation of \mathcal{P}_{inv} is specified, the evaluation of $\mathcal{F}_{TCL}^{(\epsilon)}$ and $\mathcal{K}_{TCL}^{(\epsilon)}$ is straightforward. We here present explicit computations for the Rabi model including a damped oscillator mode. The dissipative subsystem Ais the system of an oscillator mode (hereafter referred to as photon) with dynamics dictated by

$$\mathcal{L}_A \rho = -i\omega_{\rm ph}[a^{\dagger}a,\rho] + \kappa \mathcal{D}[a]\rho, \qquad (37)$$

where $\omega_{\rm ph}$ is the frequency of the photon and κ is the single photon loss rate. The subsystem *B* is a qubit system spanned by the orthonormal basis $\{|g\rangle, |e\rangle\}$. The internal Hamiltonian of *B* is assumed to be

$$H_B = \frac{\omega_{\rm eg}}{2} \sigma_z,$$

with ω_{eg} the energy difference between the two levels and $\sigma_z = |e\rangle\langle e| - |g\rangle\langle g|$. Hence, \mathcal{L}_B reads

$$\mathcal{L}_B \rho = -\frac{i\omega_{\text{eg}}}{2} \left[\sigma_z, \rho\right]. \tag{38}$$

The two subsystems are coupled by the Rabi interaction

$$\mathcal{L}_{\rm int}\rho = -ig\left[\left(a^{\dagger} + a\right) \otimes \sigma_x, \rho\right],\tag{39}$$

with $\sigma_x = \sigma_+ + \sigma_-$ and $\sigma_+ = \sigma_-^{\dagger} = |e\rangle\!\langle g|$.

With \mathcal{L}_A given by Eq. (37), we find that $\Delta = \min_{i>1} |\operatorname{Re}\lambda_{A,i}| = \kappa/2$. Accordingly, the assumption of weak coupling reads $g/\kappa \ll 1$. Under this condition, the maps $\mathcal{F}_{\mathrm{TCL}}^{(\epsilon)}$ and $\mathcal{K}_{\mathrm{TCL}}^{(\epsilon)}$ can be evaluated perturbatively. Detailed calculations are provided in Appendix E. In what follows, we present the results and focus on their physical significance.

For the parametrization ρ_B in Eq. (36), the reduced dynamics up to the second-order expansion read

$$(d/dt)\rho_B(t) = \mathcal{F}_{\rm inv}^{(\epsilon)}\rho_B(t) \text{ with [see Eq. (E10)]}$$
$$\mathcal{F}_{\rm TCL}^{(\epsilon)}\rho_B = -\frac{i}{2} \Big\{ \omega_{\rm eg} + g^2 \text{Im}(1/\gamma_+ - 1/\gamma_-) \Big\} [\sigma_z, \rho_B]$$
$$+g^2 \sum_{j,k=\pm} K_{jk} \left[\sigma_j \rho_B \sigma_k^{\dagger} - \frac{\sigma_k^{\dagger} \sigma_j \rho_B + \rho_B \sigma_k^{\dagger} \sigma_j}{2} \right],$$

with $\gamma_{\pm} = (\kappa/2) + i(\omega_{\rm ph} \pm \omega_{eg})$ and $K_{jk} = 1/\gamma_j + 1/\gamma_k^*$. This result agrees with the geometric approach based on a Sylvester equation [39] and with the Redfield equation derived in Ref. [20].

The eigenvalues of the coefficient matrix in front of the dissipator, K, read

$$\frac{\operatorname{tr}(K)}{2} \left[1 \pm \sqrt{1 + \left(\frac{4\omega_{\operatorname{eg}}}{|\gamma_{+}\gamma_{-}| \operatorname{tr}(K)}\right)^{2}} \right], \qquad (40)$$

with $\operatorname{tr}(K) = \kappa/|\gamma_+|^2 + \kappa/|\gamma_-|^2 > 0$. If $\omega_{\mathrm{eg}} \neq 0$, one of the eigenvalues becomes negative. This implies that the second-order generator is in a non-Lindblad form violating complete positivity of the evolution [1, 2]. This issue was pointed out in Ref. [20], where the authors showed that additional approximations on the generator to obtain the Lindblad form lead to qualitatively incorrect dynamics. An approach that ensures complete positivity was developed in Ref. [28], where a master equation in the Lindblad form was derived based on the Schrieffer-Wolff transformation.

Here we propose an alternative way to ensure complete positivity of the reduced dynamics. In Refs. [49–51], the authors demonstrated, for composite Hamiltonian systems, that taking into account the time dependence of coefficients maintains the positivity of the density operator even in the short-time regime. Following these insights, we propose to use

$$\mathcal{F}_{\text{TCL}}^{(\epsilon)}(t) \equiv \chi_L^{\dagger} \mathcal{L} \mathcal{P}_{\text{inv}}^{(\epsilon)}(t) \chi_R, \qquad (41)$$

as the generator, rather than the asymptotic one $\mathcal{F}_{\text{TCL}}^{(\epsilon)} = \lim_{t \to \infty} \mathcal{F}_{\text{TCL}}^{(\epsilon)}(t)$, when the positivity violation becomes an issue. Assuming $\mathcal{Q}_{\text{inv}}\rho(0) = 0$ as in previous studies, the modified reduced dynamics are now given by $(d/dt)\rho_B(t) = \mathcal{F}_{\text{TCL}}^{(\epsilon)}(t)\rho_B(t)$. We numerically demonstrate in Appendix E 2 that this evolution is completely positive at all times (see Fig. 4), and we expect this to hold generally. We emphasize that the time-dependent generator cannot be derived within the geometric approach, while it can be straightforwardly evaluated in the TCL master equation formulation.

Once the evolution of the parameter $\rho_B(t)$ is determined, the density operator of the bipartite system can be obtained as $\rho(t) = \mathcal{K}_{\text{TCL}}^{(\epsilon)} \rho_B(t)$ with, up to the order of ϵ^2 , the map $\mathcal{K}_{\text{TCL}}^{(\epsilon)}$ given by [see Eq. (E11)]

$$\mathcal{K}_{\mathrm{TCL}}^{(\epsilon)}\rho_B = (I+W)(|0\rangle\!\langle 0| \otimes \rho_B)(I+W)^{\dagger} -g^2(I_A \otimes \sigma_{\gamma})(|0\rangle\!\langle 0| \otimes \rho_B)(I_A \otimes \sigma_{\gamma})^{\dagger}.$$

with I the identity operator on the total space, $\sigma_{\gamma} = \sigma_{-}/\gamma_{-} + \sigma_{+}/\gamma_{+}$, and $W = -iga^{\dagger} \otimes \sigma_{\gamma} - g^{2}/(\kappa + 2i\omega_{\rm ph})(a^{\dagger})^{2} \otimes (\sigma_{-}\sigma_{+}/\gamma_{+} + \sigma_{+}\sigma_{-}/\gamma_{-})$. Unlike the reduced dynamics, this result has not been derived in the literature to our knowledge. Note that $\mathcal{K}_{\rm TCL}^{(\epsilon)}$ is not a Kraus map due to the negative sign in the second line. This can be interpreted as a signature of quantum correlation built up in states in $\mathscr{M}^{(\epsilon)}$ [48].

V. CONCLUDING REMARKS

In this study, we have established the TCL master equation approach to adiabatic elimination. The standard geometric approach characterizes the dynamics on the lower-dimensional invariant subspace $\mathscr{M}^{(\epsilon)}$ through two maps; $\mathcal{F}^{(\epsilon)}$, describing the time evolution on $\mathcal{M}^{(\epsilon)}$ and $\mathcal{K}^{(\epsilon)}$, connecting the degrees of freedom on $\mathcal{M}^{(\epsilon)}$ to the total density matrix. By expressing these maps within the TCL master equation framework, we have demonstrated that our approach yields results identical to those of the geometric approach, establishing the equivalence of the two formulations. This equivalence is proven through two original Propositions. Proposition 1 guarantees the exponential suppression of timedependent terms appearing in the two maps. Proposition 2 shows that the image of the projection $\mathcal{P}_{inv}^{(\epsilon)}$ Eq. (18) is in fact the invariant subspace $\mathscr{M}^{(\epsilon)}$, providing a new geometric insight into the TCL master equation formalism. These propositions are proved in Appendix B and are verified numerically in Sec. IV A. In Sec. IV B, we demonstrate how our formulation of adiabatic elimination allows for seamless treatment of cases with rapid unitary dynamics in $\mathcal{M}^{(\epsilon=0)}$ and of the transient regime with the two maps still being time-dependent. This underscores the practical value of the new formulation.

Overall, this study broadens the applicability of the adiabatic elimination method, by recasting it in the widely recognized TCL master equation framework. Given that the TCL master equation has been extensively studied from various perspectives, this opens up numerous possibilities for applying already developed techniques to adiabatic elimination problems. For instance, diagrammatic techniques that simplify the evaluation of higher-order contributions, such as those developed for computing the generator of the dynamics [52] and for steady states [53, 54], might now be employed. Additionally, a difference in how the two maps are defined between the two approaches may enable new investigations. In contrast to the geometric approach, where the two maps are the solutions to the invariance condition Eq. (4), our approach offers concrete expressions of these maps, as shown in Appendix **B**. These expressions could facilitate numerical studies of complex systems, where the dynamics generated by the free part \mathcal{L}_0 are not analytically accessible.

Acknowledgments

We are grateful to Alain Sarlette, Pierre Rouchon, Mazyar Mirrahimi, Alexandru Petrescu, and Chikako Uchiyama for valuable discussions during the preparation of this article. M.T. was supported by JSPS KAK-ENHI Grant Number JP23KJ1157. A.R. was supported by ANR grants HAMROQS and MECAFLUX (French Research Agency), and by Plan France 2030 through the project ANR-22-PETQ-0006.

Appendix A: Perturbation solution to the invariance condition

In this appendix, we present a way to obtain a perturbative solution to the invariance condition Eq. (4). For this purpose, we expand the maps $\mathcal{K}^{(\epsilon)}$ and $\mathcal{F}^{(\epsilon)}$ with respect to ϵ as $\mathcal{K}^{(\epsilon)} = \sum_{n=0}^{\infty} \epsilon^n \mathcal{K}_n$ and $\mathcal{F}^{(\epsilon)} = \sum_{n=0}^{\infty} \epsilon^n \mathcal{F}_n$, respectively, where \mathcal{K}_n and \mathcal{F}_n are independent of ϵ . Inserting these into the invariance condition Eq. (4), the zeroth-order of ϵ reads

$$\mathcal{K}_0\mathcal{F}_0=\mathcal{L}_0\mathcal{K}_0.$$

Note that $\mathcal{K}_0 = \mathcal{K}^{(\epsilon=0)}$. From Eq. (3), we find $\mathcal{K}_0 = \chi_R$ with χ_R defined in Eq. (20). Using $\chi_L^{\dagger}\chi_R = 1$, the above equation yields $\mathcal{F}^{(\epsilon=0)} = \mathcal{F}_0 = \chi_L^{\dagger}\mathcal{L}_0\chi_R$.

For $n \geq 1$, the invariance condition at the order of ϵ^n is given by

$$\mathcal{K}_0 \mathcal{F}_n + \mathcal{K}_n \mathcal{F}_0 + \sum_{m=1}^{n-1} \mathcal{K}_m \mathcal{F}_{n-m} = \mathcal{L}_0 \mathcal{K}_n + \mathcal{L}_1 \mathcal{K}_{n-1}.$$
(A1)

This can be solved for \mathcal{K}_n and \mathcal{F}_n straightforwardly when $\mathcal{F}_0 = 0$ or, equivalently, when $\lambda_s = 0$ for any surviving modes s [40]. In this case, Eq. (A1) reads

$$\mathcal{K}_0 \mathcal{F}_n + \sum_{m=1}^{n-1} \mathcal{K}_m \mathcal{F}_{n-m} = \mathcal{L}_0 \mathcal{K}_n + \mathcal{L}_1 \mathcal{K}_{n-1}.$$
(A2)

Applying χ_L^{\dagger} from the left yields

$$\mathcal{F}_n = \chi_L^{\dagger} \Big[\mathcal{L}_1 \mathcal{K}_{n-1} - \sum_{m=1}^{n-1} \mathcal{K}_m \mathcal{F}_{n-m} \Big],$$

where we have used $\chi_L^{\dagger} \mathcal{L}_0 = 0$, which is true when $\lambda_s = 0$. Eq. (A2) can be rearranged as

$$\mathcal{L}_0 \mathcal{K}_n = \mathcal{K}_0 \mathcal{F}_n + \sum_{m=1}^{n-1} \mathcal{K}_m \mathcal{F}_{n-m} - \mathcal{L}_1 \mathcal{K}_{n-1}.$$

By inverting \mathcal{L}_0 , thus, we obtain \mathcal{K}_n . Since \mathcal{L}_0 is singular, the solution to this linear equation is not unique. This leads to the gauge degree of freedom discussed in Sec. II (see Ref. [48] for details).

When $\lambda_s \neq 0$, Eq. (A2) similarly yields

$$\mathcal{F}_n = \chi_L^{\dagger} \Big[\mathcal{L}_0 \mathcal{K}_n + \mathcal{L}_1 \mathcal{K}_{n-1} - \sum_{m=1}^{n-1} \mathcal{K}_m \mathcal{F}_{n-m} \Big], \quad (A3)$$

which depends on \mathcal{K}_n that has not yet been determined. To find \mathcal{K}_n and \mathcal{F}_n in this case, the authors of Ref. [55] guessed the form of \mathcal{K}_n with an unknown quantity. By determining the unknown quantity so that the resulting \mathcal{K}_n is consistent with Eq. (A1), they successfully obtained \mathcal{K}_n and \mathcal{F}_n . However, they calculated only up to the second order of ϵ and the analysis was limited to bipartite systems. A systematic method for solving Eq. (A1) with $\lambda_s \neq 0$ was recently developed in Ref. [39].

Appendix B: Proof of the Propositions in Sec. III B

In this appendix, we provide a proof of Propositions 1 and 2 in Sec. III B. In what follows, we assume that \mathcal{L} is diagonalizable for $0 \leq \epsilon \ll 1$ under considerations. This assumption is valid in various practical examples, unless the exceptional point is of interest [56, 57]. Let us denote the eigenvalue problem of \mathcal{L} as

$$\left(\mathcal{L} - \lambda_i^{(\epsilon)}\right) |r_i^{(\epsilon)}\rangle = 0, \quad \langle \langle l_i^{(\epsilon)} | \left(\mathcal{L} - \lambda_i^{(\epsilon)}\right) = 0, \qquad (B1)$$

where the right and left eigenvectors are normalized as $\langle\!\langle l_i^{(\epsilon)} | r_i^{(\epsilon)} \rangle\!\rangle = \delta_{i,j}$. The spectral decomposition of \mathcal{L} yields

Assuming small ϵ , we identify $\lambda_i^{(\epsilon)}$, $|r_i^{(\epsilon)}\rangle\rangle$, and $|l_i^{(\epsilon)}\rangle\rangle$ as $\lim_{\epsilon\to 0} \lambda_i^{(\epsilon)} = \lambda_i$, $\lim_{\epsilon\to 0} |r_i^{(\epsilon)}\rangle\rangle = |r_i\rangle\rangle$, and $\lim_{\epsilon\to 0} \langle \langle l_i^{(\epsilon)} | = \langle \langle l_i |$, respectively. We recall that λ_i , $|r_i\rangle\rangle$, and $|l_i\rangle\rangle$ were introduced for the eigenvalue problem of \mathcal{L}_0 in Eq. (2). Identifying this way, we use the subscript s (surviving) and f (fast relaxation) similarly for $\lambda_i^{(\epsilon)}$, $|r_i^{(\epsilon)}\rangle\rangle$, and $|l_i^{(\epsilon)}\rangle\rangle$. In the following, we denote corrections due to the $\epsilon \mathcal{L}_1$ term as $|dr_i\rangle\rangle = |r_i^{(\epsilon)}\rangle - |r_i\rangle\rangle$ and $\langle \langle dl_i| = \langle \langle l_i^{(\epsilon)}| - \langle \langle l_i|$.

The spectrum of \mathcal{L} has a similar gap structure to that of \mathcal{L}_0 (see Fig. 1). The gap, denoted as $\Delta^{(\epsilon)}$, is given by

$$\Delta^{(\epsilon)} = \min_{f,s} \operatorname{Re}(\lambda_f^{(\epsilon)} - \lambda_s^{(\epsilon)}).$$

1. Expressing $\mathcal{J}_{inv}^{(\epsilon)}(t)$ and $\mathcal{P}_{inv}^{(\epsilon)}(t)$ only with $\exp(\mathcal{L}t)$

Our proof starts by recasting $\mathcal{J}_{inv}^{(\epsilon)}(t)$ (Eq. (17)) and $\mathcal{P}_{inv}^{(\epsilon)}(t)$ (Eq. (18)) into forms that involve only $\exp(\mathcal{L}t)$ but do not involve $\exp(\mathcal{Q}_{inv}\mathcal{L}\mathcal{Q}_{inv}t)$. For this purpose,

we first examine the definition of $\Sigma_{\text{inv}}^{(\epsilon)}(t)$. As shown in Ref. [37], the time-integral in $\Sigma_{\text{inv}}^{(\epsilon)}(t)$ can be performed using

$$e^{\mathcal{Q}_{\mathrm{inv}}\mathcal{L}\mathcal{Q}_{\mathrm{inv}}t}\mathcal{Q}_{\mathrm{inv}}\mathcal{L}\mathcal{P}_{\mathrm{inv}}e^{-\mathcal{L}t}$$
$$= -\frac{d}{dt}(e^{\mathcal{Q}_{\mathrm{inv}}\mathcal{L}\mathcal{Q}_{\mathrm{inv}}t}\mathcal{Q}_{\mathrm{inv}}e^{-\mathcal{L}t}).$$

Inserting this into the definition of $\Sigma_{inv}^{(\epsilon)}(t)$, we obtain

$$\Sigma_{\rm inv}^{(\epsilon)}(t) = \mathcal{Q}_{\rm inv} - e^{\mathcal{Q}_{\rm inv}\mathcal{L}\mathcal{Q}_{\rm inv}t}\mathcal{Q}_{\rm inv}e^{-\mathcal{L}t}.$$

Using $\exp(\mathcal{Q}_{inv}\mathcal{L}\mathcal{Q}_{inv}t)\mathcal{P}_{inv} = \mathcal{P}_{inv}$, this yields

$$1 - \Sigma_{\text{inv}}^{(\epsilon)}(t) = e^{\mathcal{Q}_{\text{inv}}\mathcal{L}\mathcal{Q}_{\text{inv}}t} \mathcal{Q}_{\text{inv}} e^{-\mathcal{L}t} + \mathcal{P}_{\text{inv}}$$
$$= e^{\mathcal{Q}_{\text{inv}}\mathcal{L}\mathcal{Q}_{\text{inv}}t} [\mathcal{Q}_{\text{inv}} + \mathcal{P}_{\text{inv}} e^{\mathcal{L}t}] e^{-\mathcal{L}t},$$

and

$$1 - \Sigma_{\mathrm{inv}}^{(\epsilon)}(t)]^{-1} = e^{\mathcal{L}t} [\mathcal{Q}_{\mathrm{inv}} + \mathcal{P}_{\mathrm{inv}} e^{\mathcal{L}t}]^{-1} e^{-\mathcal{Q}_{\mathrm{inv}}\mathcal{L}\mathcal{Q}_{\mathrm{inv}}t}.$$

Now we consider a matrix representation of $\mathcal{Q}_{inv} + \mathcal{P}_{inv}e^{\mathcal{L}t}$ in the basis $\{|r_i\rangle\rangle$, $\langle\langle l_i|\rangle$, namely, $[\mathcal{Q}_{inv} + \mathcal{P}_{inv}\exp(\mathcal{L}t)]_{ij} = \langle\langle l_i|\mathcal{Q}_{inv} + \mathcal{P}_{inv}\exp(\mathcal{L}t)|r_j\rangle\rangle$. Dividing into the surviving modes and the fast relaxation modes, we obtain the following block matrix representation;

$$\mathcal{Q}_{\rm inv} + \mathcal{P}_{\rm inv} e^{\mathcal{L}t} = \left[\begin{array}{c|c} A(t) & B(t) \\ \hline 0 & 1 \end{array} \right] = \left[\begin{array}{c|c} 1 & B(t) \\ \hline 0 & 1 \end{array} \right] \Pi(t)$$

with $A(t)_{ss'} = \langle \langle l_s | \exp(\mathcal{L}t) | r_{s'} \rangle \rangle$ and $B(t)_{sf} = \langle \langle l_s | \exp(\mathcal{L}t) | r_f \rangle \rangle$. In the above equation, we have introduced $\Pi(t)$ as defined in Ref. [58];

$$\Pi(t) = \left[\begin{array}{c|c} A(t) & 0\\ \hline 0 & 1 \end{array} \right] = \mathcal{Q}_{\text{inv}} + \mathcal{P}_{\text{inv}} e^{\mathcal{L}t} \mathcal{P}_{\text{inv}}.$$

Note that $\lim_{\epsilon \to 0} A(t)_{ss'} = \delta_{ss'} \exp(\lambda_s t)$, with $\operatorname{Re}\lambda_s = 0$, and $[A(t)]^{-1}$ exists in the limit $\epsilon \to 0$. Accordingly, we expect that $[A(t)]^{-1}$ exists for small ϵ . This implies that $[\Pi(t)]^{-1}$ exists and is given by

$$[\Pi(t)]^{-1} = \left[\begin{array}{c|c} [A(t)]^{-1} & 0\\ \hline 0 & 1 \end{array} \right]$$

$$= \mathcal{Q}_{\text{inv}} + \mathcal{P}_{\text{inv}} [\Pi(t)]^{-1} \mathcal{P}_{\text{inv}}.$$
(B3)

In this case, we obtain

$$[\mathcal{Q}_{\mathrm{inv}} + \mathcal{P}_{\mathrm{inv}}e^{\mathcal{L}t}]^{-1} = [\Pi(t)]^{-1} \left[\frac{1}{0} \left|\frac{-B(t)}{1}\right]$$
$$= (\mathcal{Q}_{\mathrm{inv}} + \mathcal{P}_{\mathrm{inv}}[\Pi(t)]^{-1}\mathcal{P}_{\mathrm{inv}})(1 - \mathcal{P}_{\mathrm{inv}}e^{\mathcal{L}t}\mathcal{Q}_{\mathrm{inv}})$$
$$= \mathcal{P}_{\mathrm{inv}}[\Pi(t)]^{-1}\mathcal{P}_{\mathrm{inv}} + \mathcal{Q}_{\mathrm{inv}} - \mathcal{P}_{\mathrm{inv}}[\Pi(t)]^{-1}\mathcal{P}_{\mathrm{inv}}e^{\mathcal{L}t}\mathcal{Q}_{\mathrm{inv}}.$$

Therefore, $\mathcal{P}_{inv}^{(\epsilon)}(t)$ and $\mathcal{J}_{inv}^{(\epsilon)}(t)$ read respectively as

$$\mathcal{P}_{\rm inv}^{(\epsilon)}(t) = [1 - \Sigma_{\rm inv}^{(\epsilon)}(t)]^{-1} \mathcal{P}_{\rm inv}$$
$$= e^{\mathcal{L}t} \mathcal{P}_{\rm inv}[\Pi(t)]^{-1} \mathcal{P}_{\rm inv}, \qquad (B4)$$

and

$$\mathcal{J}_{\rm inv}^{(\epsilon)}(t) = [1 - \Sigma_{\rm inv}^{(\epsilon)}(t)]^{-1} e^{\mathcal{Q}_{\rm inv}\mathcal{L}\mathcal{Q}_{\rm inv}t} \mathcal{Q}_{\rm inv}$$
$$= [1 - \mathcal{P}_{\rm inv}^{(\epsilon)}(t)] e^{\mathcal{L}t} \mathcal{Q}_{\rm inv}. \tag{B5}$$

2. Time dependence of $\mathcal{P}_{inv}^{(\epsilon)}(t)$

Here we elucidate the time dependence of $\mathcal{P}_{inv}^{(\epsilon)}(t)$ defined in Eq. (B4). Our goal is to derive Eq. (B10), which decomposes $\mathcal{P}_{inv}^{(\epsilon)}(t)$ into a time-independent term and the other part that decays in the limit $t \to \infty$ as shown in Appendix B3. For its derivation, we introduce the two matrices M and N defined by $M_{ss'} = \langle \langle l_s^{(\epsilon)} | r_{s'} \rangle \rangle$ and $N_{ss'} = \langle \langle l_s | r_{s'}^{(\epsilon)} \rangle$, respectively. In the limit $\epsilon \to 0$, they read $M_{ss'} = N_{ss'} = \delta_{ss'}$. Given that ϵ is small, we assume the existence of M^{-1} and N^{-1} in the following.

With Eq. (B3), the definition of $\mathcal{P}_{inv}^{(\epsilon)}(t)$ reads

$$\mathcal{P}_{\rm inv}^{(\epsilon)}(t) = \sum_{s_a, s_b} e^{\mathcal{L}t} \left| r_{s_a} \right\rangle [A(t)]_{s_a s_b}^{-1} \left\langle \! \left\langle l_{s_b} \right| \right.$$

Inserting the second line of Eq. (B2) into the above expression of $\mathcal{P}_{inv}^{(\epsilon)}(t)$, we obtain

$$\mathcal{P}_{\rm inv}^{(\epsilon)}(t) = \sum_{s_a, s_b, s} e^{\lambda_s^{(\epsilon)} t} |r_s^{(\epsilon)}\rangle M_{ss_a} [A(t)]_{s_a s_b}^{-1} \langle \langle l_{s_b} |$$

+
$$\sum_{s_a, s_b} \sum_f e^{\lambda_f^{(\epsilon)} t} |r_f^{(\epsilon)}\rangle \langle \langle l_f^{(\epsilon)} | r_{s_a}\rangle \rangle [A(t)]_{s_a s_b}^{-1} \langle \langle l_{s_b} |.$$
(B6)

To see the time dependence of $\mathcal{P}_{\text{inv}}^{(\epsilon)}(t)$ in detail, we first look into A(t). Using the spectral decomposition Eq. (B2), we find

$$\begin{split} A(t)_{s_{a}s_{b}} &= \langle \langle l_{s_{a}} | e^{\mathcal{L}t} | r_{s_{b}} \rangle \rangle \\ &= \sum_{i} e^{\lambda_{i}^{(\epsilon)}t} \langle \langle l_{s_{a}} | r_{i}^{(\epsilon)} \rangle \rangle \langle \langle l_{i}^{(\epsilon)} | r_{s_{b}} \rangle \rangle \\ &= N_{s_{a}s_{b}} e^{\lambda_{s_{b}}^{(\epsilon)}t} + \sum_{i} e^{\lambda_{i}^{(\epsilon)}t} \langle \langle l_{s_{a}} | r_{i}^{(\epsilon)} \rangle \rangle \langle \langle dl_{i} | r_{s_{b}} \rangle \rangle , \end{split}$$

where we have inserted $\langle \langle l_i^{(\epsilon)} \rangle = \langle \langle l_i \rangle + \langle \langle dl_i \rangle$ and used $\langle \langle l_i | r_{s_b} \rangle = \delta_{is_b}$ in deriving the last line. Let us write the last expression as $A(t) = A_1(t) + A_2(t)$ with $[A_1(t)]_{s_a s_b} = N_{s_a s_b} e^{\lambda_{s_b}^{(\epsilon)} t}$. The inverse of A(t) can then be expressed as $[A(t)]^{-1} = [1 + [A_1(t)]^{-1}A_2(t)]^{-1}[A_1(t)]^{-1}$, where

$$[A_1(t)]_{s_a s_b}^{-1} = e^{-\lambda_{s_a}^{(\epsilon)} t} [N^{-1}]_{s_a s_b}$$

and

$$\begin{split} [[A_1(t)]^{-1}A_2(t)]_{s_as_b} &= \sum_{s'} [A_1(t)]_{s_as'}^{-1} A_2(t)_{s's_b} \\ &= \sum_{s'} \sum_i e^{(\lambda_i^{(\epsilon)} - \lambda_{s_a}^{(\epsilon)})t} [N^{-1}]_{s_as'} \\ &\times \langle \langle l_{s'} | r_i^{(\epsilon)} \rangle \rangle \langle \langle dl_i | r_{s_b} \rangle \rangle \\ &= \sum_{s,s'} e^{(\lambda_s^{(\epsilon)} - \lambda_{s_a}^{(\epsilon)})t} [N^{-1}]_{s_as'} N_{s's} \langle \langle dl_s | r_{s_b} \rangle \rangle \\ &+ \sum_{s'} \sum_f e^{(\lambda_f^{(\epsilon)} - \lambda_{s_a}^{(\epsilon)})t} [N^{-1}]_{s_as'} \\ &\times \langle \langle l_{s'} | r_f^{(\epsilon)} \rangle \rangle \langle \langle dl_f | r_{s_b} \rangle \rangle \\ &= \langle \langle dl_{s_a} | r_{s_b} \rangle + e^{-\Delta^{(\epsilon)}t} X(t)_{s_as_b}, \end{split}$$
(B7)

where, in the last equality, we have introduced

$$X(t)_{s_a s_b} = \sum_{s'} \sum_{f} e^{(\lambda_f^{(\epsilon)} - \lambda_{s_a}^{(\epsilon)} + \Delta^{(\epsilon)})t}$$

$$\times [N^{-1}]_{s_a s'} \left\langle \! \left\langle l_{s'} | r_f^{(\epsilon)} \right\rangle \! \right\rangle \left\langle \! \left\langle dl_f | r_{s_b} \right\rangle \! \right\rangle.$$
(B8)

Furthermore, we find $\langle\!\langle dl_{s_a}|r_{s_b}\rangle\!\rangle = M_{s_as_b} - \delta_{s_as_b}$. Inserting this into Eq. (B7), we obtain

$$1 + [A_1(t)]^{-1}A_2(t) = M + e^{-\Delta^{(\epsilon)}t}X(t),$$

which yields

$$[1 + [A_1(t)]^{-1}A_2(t)]^{-1}$$

= $M^{-1} + e^{-\Delta^{(\epsilon)}t}M^{-1}Y(t),$

with

$$Y(t) = e^{\Delta^{(\epsilon)}t} \left\{ [1 + e^{-\Delta^{(\epsilon)}t}X(t)M^{-1}]^{-1} - 1 \right\}$$

= $-X(t)M^{-1}[1 + e^{-\Delta^{(\epsilon)}t}X(t)M^{-1}]^{-1}.$ (B9)

Consequently, the inverse of A(t) is given by

$$\begin{split} [A(t)]_{s_a s_b}^{-1} &= \sum_{s'} e^{-\lambda_{s'}^{(\epsilon)} t} \\ \times \Big(M_{s_a s'}^{-1} + e^{-\Delta^{(\epsilon)} t} [M^{-1}Y]_{s_a s'} \Big) N_{s' s_b}^{-1} \end{split}$$

Inserting the above expression of $[A(t)]^{-1}$ into Eq. (B6), we obtain

$$\mathcal{P}_{\rm inv}^{(\epsilon)}(t) = \sum_{ss'} |r_s^{(\epsilon)}\rangle\rangle [N^{-1}]_{ss'} \langle\langle l_{s'}| + \mathcal{E}(t)$$
(B10)

where $\mathcal{E}(t) = \mathcal{E}_1(t) + \mathcal{E}_2(t) + \mathcal{E}_3(t)$ with

$$\mathcal{E}_{1}(t) = \sum_{\substack{s_{a}, s_{b}, s, s'\\ \times Y(t)_{ss'}}} e^{(\lambda_{s}^{(\epsilon)} - \lambda_{s'}^{(\epsilon)} - \Delta^{(\epsilon)})t} |r_{s}^{(\epsilon)}\rangle\rangle$$

$$\begin{aligned} \mathcal{E}_{2}(t) &= \sum_{s_{a},s_{b},s'} \sum_{f} e^{(\lambda_{f}^{(\epsilon)} - \lambda_{s'}^{(\epsilon)})t} |r_{f}^{(\epsilon)}\rangle\rangle \\ &\times \langle\!\langle l_{f}^{(\epsilon)} | r_{s_{a}}\rangle\!\rangle \, [M]_{s_{a}s'}^{-1} [N]_{s's_{b}}^{-1} \, \langle\!\langle l_{s_{b}} | \,, \end{aligned}$$

and

$$\mathcal{E}_{3}(t) = \sum_{s_{a}, s_{b}, s'} \sum_{f} e^{(\lambda_{f}^{(\epsilon)} - \lambda_{s'}^{(\epsilon)} - \Delta^{(\epsilon)})t} |r_{f}^{(\epsilon)}\rangle\rangle$$
$$\times \langle\!\langle l_{f}^{(\epsilon)} | r_{s_{a}} \rangle\!\rangle [M^{-1}Y(t)]_{s_{a}s'} [N]_{s's_{b}}^{-1} \langle\!\langle l_{s_{b}} |.$$

3. Property of $\mathcal{P}_{inv}^{(\epsilon)} = \lim_{t \to \infty} \mathcal{P}_{inv}^{(\epsilon)}(t)$

Here we derive the expression of $\mathcal{P}_{inv}^{(\epsilon)} = \lim_{t \to \infty} \mathcal{P}_{inv}^{(\epsilon)}(t)$ and discuss its properties. By the definition of $\Delta^{(\epsilon)}$, it follows for any (s_a, f) and $t \geq 0$ that $\left| \exp\left((\lambda_f^{(\epsilon)} - \lambda_{s_a}^{(\epsilon)} + \Delta^{(\epsilon)}) t \right) \right| \leq 1$. From Eq. (B8), this yields

$$|X(t)_{s_a s_b}| \leq \sum_{s'} \sum_{f}$$

$$[N^{-1}]_{s_a s'} \langle\!\langle l_{s'} | r_f^{(\epsilon)} \rangle\!\rangle \langle\!\langle dl_f | r_{s_b} \rangle\!\rangle \Big|, \qquad (B11)$$

or, equivalently, $\lim_{t\to\infty} X(t)$ is a finite matrix. From Eq. (B9), this then indicates that $\lim_{t\to\infty} Y(t)$ is a finite matrix.

From these, we can show $\lim_{t\to\infty} \mathcal{E}(t) = 0$. We focus on $\mathcal{E}_1(t)$ first. We find for any (s, s') and $t \ge 0$ that

$$\left|e^{(\lambda_s^{(\epsilon)}-\lambda_{s'}^{(\epsilon)}-\Delta^{(\epsilon)})t}\right| \leq e^{-(\Delta^{(\epsilon)}-\gamma_{\text{slow}}^{(\epsilon)})t}.$$

with $\gamma_{\text{slow}}^{(\epsilon)} = \max_s \operatorname{Re}(-\lambda_s^{(\epsilon)})$. For small ϵ , it follows from $\Delta^{(\epsilon)} = \Delta + O(\epsilon)$ and $\gamma_{\text{slow}}^{(\epsilon)} = O(\epsilon)$ that

$$\Delta^{(\epsilon)} - \gamma_{\text{slow}}^{(\epsilon)} = \Delta + O(\epsilon) > 0.$$
 (B12)

Given a matrix norm $\| \bullet \|$, this leads to

$$\begin{aligned} \|\mathcal{E}_{1}(t)\| &\leq e^{-(\Delta^{(\epsilon)} - \gamma_{\text{slow}}^{(\epsilon)})t} \\ \times \sum_{s_{a},s_{b},s,s'} \| \|r_{s}^{(\epsilon)}\rangle\rangle Y(t)_{ss'} [N^{-1}]_{s's_{b}} \langle\!\langle l_{s_{b}}| \| \\ &\to 0 \quad (t \to \infty). \end{aligned}$$
(B13)

Similarly, we find

$$\begin{aligned} \|\mathcal{E}_{2}(t)\| &\leq e^{-\Delta^{(\epsilon)}t} \sum_{s_{a},s_{b},s'} \sum_{f} \| |r_{f}^{(\epsilon)}\rangle\rangle \\ &\times \langle\!\langle l_{f}^{(\epsilon)}|r_{s_{a}}\rangle\!\rangle [M]_{s_{a}s'}^{-1}[N]_{s's_{b}}^{-1} \langle\!\langle l_{s_{b}}| \| \\ &\to 0 \quad (t \to \infty), \end{aligned}$$
(B14)

and

$$\begin{aligned} \|\mathcal{E}_{3}(t)\| &\leq e^{-2\Delta^{(\epsilon)}t} \sum_{s_{a},s_{b},s'} \sum_{f} \| |r_{f}^{(\epsilon)}\rangle\rangle \\ &\times \langle \langle l_{f}^{(\epsilon)} | r_{s_{a}}\rangle \rangle [M^{-1}Y(t)]_{s_{a}s'} [N]_{s's_{b}}^{-1} \langle \langle l_{s_{b}} | \| \\ &\to 0 \quad (t \to \infty). \end{aligned}$$
(B15)

Hence, $\lim_{t\to\infty} \mathcal{E}(t) = 0$ is proved. As a result, we obtain from Eq. (B10)

$$\mathcal{P}_{\rm inv}^{(\epsilon)} = \sum_{ss'} |r_s^{(\epsilon)}\rangle\rangle [N^{-1}]_{ss'} \langle\langle l_{s'}|.$$
 (B16)

From the definition of the matrix N, this equation indicates that $\mathcal{P}_{\text{inv}}^{(\epsilon)}$ is a projection with $\mathcal{P}_{\text{inv}}^{(\epsilon)} |r_s^{(\epsilon)}\rangle\rangle = |r_s^{(\epsilon)}\rangle\rangle$ (the image being $\mathscr{M}^{(\epsilon)}$) and $\mathcal{P}_{\text{inv}}^{(\epsilon)} |r_f\rangle\rangle = 0$ (the kernel being a subspace spanned by the fast relaxation modes with

 $\epsilon = 0$). The former property implies Eq. (25), which can be confirmed as

$$(1 - \mathcal{P}_{\text{inv}}^{(\epsilon)}) \mathcal{L} \mathcal{P}_{\text{inv}}^{(\epsilon)}$$
$$= (1 - \mathcal{P}_{\text{inv}}^{(\epsilon)}) \sum_{ss'} \lambda_s |r_s^{(\epsilon)}\rangle [N^{-1}]_{ss'} \langle \langle l_{s'}| = 0$$

where we have used the first equation in Eqs. (B1) in the first equality and $\mathcal{P}_{inv}^{(\epsilon)} |r_s^{(\epsilon)}\rangle\rangle = |r_s^{(\epsilon)}\rangle\rangle$ in the second equality.

4. Order estimate as $\epsilon \to 0$

Here we perform the order estimate of $\|\mathcal{P}_{inv}^{(\epsilon)}(t) - \mathcal{P}_{inv}^{(\epsilon)}\|$ and $\|\mathcal{J}_{inv}^{(\epsilon)}(t)\|$ for small ϵ . To this end, we first focus on $\mathcal{E}_1(t)$ given by Eq. (B13). Note for any (s, f) that $|\langle l_s | r_f^{(\epsilon)} \rangle | = O(\epsilon/\Delta)$ and $|\langle dl_f | r_s \rangle | = O(\epsilon/\Delta)$. In addition, we have $\|N\| = 1 + O(\epsilon)$. From Eq. (B11), these lead to $\|X(t)\| = O((\epsilon/\Delta)^2)$. It then follows from $\|M\| = 1 + O(\epsilon)$ and Eq. (B9) that $\|Y(t)\| = O((\epsilon/\Delta)^2)$. For the exponential time-dependent factor in Eq. (B13), we note that Eq. (B12) indicates

$$|e^{-(\Delta^{(\epsilon)} - \gamma_{\text{slow}}^{(\epsilon)})t}| = e^{-\Delta t (1 + O(\epsilon/\Delta))}$$
$$= O(e^{-\Delta t})$$

Combining these results, we obtain

$$\|\mathcal{E}_1(t)\| = O\left((\epsilon/\Delta)^2 e^{-\Delta t}\right).$$

The order estimate of $\mathcal{E}_2(t)$ (Eq. (B14)) and $\mathcal{E}_3(t)$ (Eq. (B15)) can be performed similarly. Note that $|\exp(-\Delta^{(\epsilon)}t)| = \exp(-\Delta t(1+O(\epsilon/\Delta))) = O(\exp(-\Delta t))$. From $\langle\!\langle l_f^{(\epsilon)}|r_s\rangle\!\rangle = O(\epsilon/\Delta)$, we obtain

$$\|\mathcal{E}_2(t)\| = O\left((\epsilon/\Delta)e^{-\Delta t}\right),\,$$

and

$$\|\mathcal{E}_3(t)\| = O\left((\epsilon/\Delta)^3 e^{-2\Delta t}\right).$$

For small ϵ , consequently, the most dominant contribution in $\mathcal{E}(t)$ is $\mathcal{E}_2(t)$ and we obtain

$$\|\mathcal{P}_{\rm inv}^{(\epsilon)}(t) - \mathcal{P}_{\rm inv}^{(\epsilon)}\| = O\left((\epsilon/\Delta)e^{-\Delta t}\right). \tag{B17}$$

Similarly, next we estimate the order of $\|\mathcal{J}_{inv}^{(\epsilon)}(t)\|$ as $\epsilon \to 0$. Inserting the spectral decomposition of $\exp(\mathcal{L}t)$ (Eq. (B2)) and the results for $\mathcal{P}_{inv}^{(\epsilon)}(t)$ (Eq. (B10)) in Eq. (B5), we find

$$\mathcal{J}_{\rm inv}^{(\epsilon)}(t) = \sum_{f} e^{\lambda_{f}^{(\epsilon)} t} [1 - \mathcal{P}_{\rm inv}^{(\epsilon)}] |r_{f}^{(\epsilon)}\rangle\rangle \, \langle\!\langle l_{f}^{(\epsilon)}| \, \mathcal{Q}_{\rm inv} - \sum_{i} e^{\lambda_{i}^{(\epsilon)} t} \mathcal{E}(t) \, |r_{i}^{(\epsilon)}\rangle\rangle \, \langle\!\langle l_{i}^{(\epsilon)}| \, \mathcal{Q}_{\rm inv},$$
(B18)

where we have used $\mathcal{P}_{inv}^{(\epsilon)} |r_s^{(\epsilon)}\rangle = |r_s^{(\epsilon)}\rangle$ in deriving this expression. For the second line, note that $|\exp(\lambda_f^{(\epsilon)}t)| \leq \exp(-\Delta^{(\epsilon)}t) = O(\exp(-\Delta t))$. From Eq. (B16), we find $1 - \mathcal{P}_{inv}^{(\epsilon)} = Q_{inv} + O(\epsilon)$, which then yields

$$\left| \left[1 - \mathcal{P}_{\text{inv}}^{(\epsilon)} \right] | r_f^{(\epsilon)} \rangle \rangle \left\langle \langle l_f^{(\epsilon)} | \mathcal{Q}_{\text{inv}} \right\| = O(1).$$

Accordingly, the first term on the right hand side of Eq. (B18) is in the order of $O(\exp(-\Delta t))$. For the second term, we can use Eq. (B17) and find it to be in the order of $O((\epsilon/\Delta)\exp(-\Delta t)$.

For small ϵ , thus, the most dominant contribution in $\mathcal{J}_{inv}^{(\epsilon)}(t)$ is the first line in Eq. (B18) and we obtain

$$\|\mathcal{J}_{\text{inv}}^{(\epsilon)}(t)\| = O(e^{-\Delta t}).$$
(B19)

Appendix C: Perturbation expansion of $\mathcal{P}_{inv}^{(\epsilon)}(t)$

In this appendix, we provide several formulas that are useful in a perturbation calculation of $\mathcal{P}_{inv}^{(\epsilon)}(t)$. By considering $\mathcal{P}_{inv}^{(\epsilon)} = \lim_{t\to\infty} \mathcal{P}_{inv}^{(\epsilon)}(t)$, one can evaluate $\mathcal{K}_{TCL}^{(\epsilon)}$ and $\mathcal{F}_{TCL}^{(\epsilon)}$ defined in Eqs. (27). With finite *t*, the dynamics including the transient regime can be discussed (see Appendix E 2). Note that $\mathcal{J}_{inv}^{(\epsilon)}(t)$ can also be evaluated from $\mathcal{P}_{inv}^{(\epsilon)}(t)$ using Eq. (B5).

from $\mathcal{P}_{inv}^{(\epsilon)}(t)$ using Eq. (B5). In what follows, we use the expression Eq. (18), that is, $\mathcal{P}_{inv}^{(\epsilon)}(t) = [1 - \Sigma_{inv}^{(\epsilon)}(t)]^{-1} \mathcal{P}_{inv}$ with

$$\Sigma_{\rm inv}^{(\epsilon)}(t) = \epsilon \int_0^t d\tau \, e^{\mathcal{Q}_{\rm inv}\mathcal{L}\mathcal{Q}_{\rm inv}\tau} \mathcal{Q}_{\rm inv}\mathcal{L}_1 \mathcal{P}_{\rm inv} e^{-\mathcal{L}\tau}.$$

To expand $\Sigma_{inv}^{(\epsilon)}(t)$ with respect to ϵ , we note the following identities;

$$e^{(\mathcal{A}+\epsilon\mathcal{B})(t-s)}$$
$$= e^{\mathcal{A}t} \operatorname{T}_{\leftarrow} \left\{ \exp\left[\epsilon \int_{s}^{t} d\tau \, \tilde{\mathcal{B}}(\tau)\right] \right\} e^{-\mathcal{A}s}$$

and

$$e^{(\mathcal{A} + \epsilon \mathcal{B})(s-t)}$$
$$= e^{\mathcal{A}s} \operatorname{T}_{\to} \left\{ \exp\left[-\epsilon \int_{s}^{t} d\tau \, \tilde{\mathcal{B}}(\tau) \right] \right\} e^{-\mathcal{A}t},$$

with T_{\leftarrow} and T_{\rightarrow} denoting the chronological and the antichronological time-orderings, respectively, and $\tilde{\mathcal{B}}(\tau) = \exp(-\mathcal{A}\tau) \mathcal{B} \exp(\mathcal{A}\tau)$. These identities can be verified by considering the differential equations with respect to t and s. Using these, the above expression of $\Sigma_{inv}^{(\epsilon)}(t)$ can be recast into the following form,

$$\Sigma_{\rm inv}^{(\epsilon)}(t) = \epsilon \int_0^t d\tau \, \mathcal{G}(\tau) \mathcal{Q}_{\rm inv} \mathcal{L}_1 \mathcal{P}_{\rm inv} G(\tau), \qquad (C1)$$

where we have introduced $(t \ge s)$,

$$\mathcal{G}(t-s=\tau_0) = e^{\mathcal{Q}_{\mathrm{inv}}\mathcal{L}\mathcal{Q}_{\mathrm{inv}}\tau_0}$$
$$= e^{\mathcal{L}_0\tau_0}\mathcal{Q}_{\mathrm{inv}} + \sum_{n=1}^{\infty} \epsilon^n \int_0^{\tau_0} d\tau_1 \cdots \int_0^{\tau_{n-1}} d\tau_n$$
$$e^{\mathcal{L}_0(\tau_0-\tau_1)}\mathcal{Q}_{\mathrm{inv}}\mathcal{L}_1 \dots e^{\mathcal{L}_0(\tau_{n-1}-\tau_n)}\mathcal{Q}_{\mathrm{inv}}\mathcal{L}_1 e^{\mathcal{L}_0\tau_n}\mathcal{Q}_{\mathrm{inv}},$$

and

$$G(t - s = \tau_0) = e^{-\mathcal{L}\tau_0}$$
$$= e^{\mathcal{L}_0 s} \operatorname{T}_{\rightarrow} \left\{ \exp\left[-\epsilon \int_s^t d\tau \, \tilde{\mathcal{L}}_1(\tau)\right] \right\} e^{-\mathcal{L}_0 t}$$
$$e^{-\mathcal{L}_0 \tau_n} \mathcal{L}_1 e^{-\mathcal{L}_0(\tau_{n-1} - \tau_n)} \dots \mathcal{L}_1 e^{-\mathcal{L}_0(\tau_0 - \tau_1)}.$$

Let us expand $\Sigma_{\text{inv}}^{(\epsilon)}(t)$ as $\Sigma_{\text{inv}}^{(\epsilon)}(t) = \sum_{n=1}^{\infty} \epsilon^n \Sigma_n(t)$. Inserting $\mathcal{G}(\tau)$ and $G(\tau)$ into Eq. (C1), we obtain, up to the order of ϵ^3 ,

$$\Sigma_{1}(t) = \int_{0}^{t} d\tau e^{\mathcal{L}_{0}\tau} \mathcal{Q}_{\mathrm{inv}} \mathcal{L}_{1} \mathcal{P}_{\mathrm{inv}} e^{-\mathcal{L}_{0}\tau},$$

$$\Sigma_{2}(t) = \int_{0}^{t} d\tau_{1} \int_{0}^{\tau_{1}} d\tau_{2}$$

$$\left\{ e^{\mathcal{L}_{0}(\tau_{1}-\tau_{2})} \mathcal{Q}_{\mathrm{inv}} \mathcal{L}_{1} e^{\mathcal{L}_{0}\tau_{2}} \mathcal{Q}_{\mathrm{inv}} \mathcal{L}_{1} \mathcal{P}_{\mathrm{inv}} e^{-\mathcal{L}_{0}\tau_{1}} \qquad (C2)$$

$$-e^{\mathcal{L}_{0}\tau_{1}} \mathcal{Q}_{\mathrm{inv}} \mathcal{L}_{1} \mathcal{P}_{\mathrm{inv}} e^{-\mathcal{L}_{0}\tau_{2}} \mathcal{L}_{1} e^{-\mathcal{L}_{0}(\tau_{1}-\tau_{2})} \right\},$$

and

$$\begin{split} \Sigma_{3}(t) &= \int_{0}^{t} d\tau_{1} \int_{0}^{\tau_{1}} d\tau_{2} \int_{0}^{\tau_{2}} d\tau_{3} \\ &\left\{ e^{\mathcal{L}_{0}(\tau_{1}-\tau_{2})} \mathcal{Q}_{\mathrm{inv}} \mathcal{L}_{1} e^{\mathcal{L}_{0}(\tau_{2}-\tau_{3})} \mathcal{Q}_{\mathrm{inv}} \mathcal{L}_{1} e^{\mathcal{L}_{0}\tau_{3}} \\ &\times \mathcal{Q}_{\mathrm{inv}} \mathcal{L}_{1} \mathcal{P}_{\mathrm{inv}} e^{-\mathcal{L}_{0}\tau_{1}} + e^{\mathcal{L}_{0}\tau_{1}} \mathcal{Q}_{\mathrm{inv}} \mathcal{L}_{1} \mathcal{P}_{\mathrm{inv}} e^{-\mathcal{L}_{0}\tau_{3}} \\ &\times \mathcal{L}_{1} e^{-\mathcal{L}_{0}(\tau_{2}-\tau_{3})} \mathcal{L}_{1} e^{-\mathcal{L}_{0}(\tau_{1}-\tau_{2})} \right\} \\ &- \int_{0}^{t} d\tau_{1} \int_{0}^{\tau_{1}} d\tau_{2} \int_{0}^{\tau_{1}} d\tau_{3} e^{\mathcal{L}_{0}(\tau_{1}-\tau_{2})} \mathcal{Q}_{\mathrm{inv}} \mathcal{L}_{1} e^{\mathcal{L}_{0}\tau_{2}} \\ &\times \mathcal{Q}_{\mathrm{inv}} \mathcal{L}_{1} \mathcal{P}_{\mathrm{inv}} e^{-\mathcal{L}_{0}\tau_{3}} \mathcal{L}_{1} e^{-\mathcal{L}_{0}(\tau_{1}-\tau_{3})}. \end{split}$$

Up to the order of ϵ^3 , $[1 - \Sigma_{inv}^{(\epsilon)}(t)]^{-1}$ can be expanded as

$$[1 - \Sigma_{\text{inv}}^{(\epsilon)}(t)]^{-1} = 1 + \epsilon \Sigma_1(t) + \epsilon^2 \Sigma_2(t) + \epsilon^3 \Big[\Sigma_3(t) + \Sigma_2(t) \Sigma_1(t) \Big] + O(\epsilon^4).$$

From this, we can evaluate $\mathcal{P}_{inv}^{(\epsilon)}(t)$ perturbatively. Expanding as $\mathcal{P}_{inv}^{(\epsilon)}(t) = \mathcal{P}_{inv} + \sum_{n=1}^{\infty} \epsilon^n \mathcal{P}_n(t)$, we find

$$\mathcal{P}_{1}(t) = \Sigma_{1}(t)\mathcal{P}_{inv},$$

$$\mathcal{P}_{2}(t) = \Sigma_{2}(t)\mathcal{P}_{inv},$$

$$\mathcal{P}_{3}(t) = \left[\Sigma_{3}(t) + \Sigma_{2}(t)\Sigma_{1}(t)\right]\mathcal{P}_{inv},$$

$$\vdots$$

(C3)

When the limit $t \to \infty$ is taken, a simpler expression of $\mathcal{P}_{inv}^{(\epsilon)}$ can be found as follows. Note first that $\mathcal{P}_1(t)$ reads

$$\mathcal{P}_1(t) = \int_0^t d\tau \, e^{\mathcal{L}_0 \tau} \mathcal{Q}_{\rm inv} \mathcal{L}_1 e^{-\mathcal{L}_0 \tau} \mathcal{P}_{\rm inv}. \tag{C4}$$

Let $\mathcal{P}_n = \lim_{t\to\infty} \mathcal{P}_n(t)$. For $\{\mathcal{P}_n\}$, we can find relatively compact expressions by using the fact that

are projections onto the eigenspaces of \mathcal{L}_0 . For instance, \mathcal{P}_1 reads from Eq. (C4) as

$$\mathcal{P}_{1} = \int_{0}^{\infty} d\tau \, e^{\mathcal{L}_{0}\tau} \mathcal{Q}_{\mathrm{inv}} \mathcal{L}_{1} \mathcal{P}_{\mathrm{inv}} e^{-\mathcal{L}_{0}\tau} \mathcal{P}_{\mathrm{inv}}$$
$$= \sum_{sf} \left(\int_{0}^{\infty} d\tau e^{(\lambda_{f} - \lambda_{s})\tau} \right) \Pi_{f} \mathcal{L}_{1} \Pi_{s}$$
$$= \sum_{sf} \frac{1}{\Delta_{sf}} \Pi_{f} \mathcal{L}_{1} \Pi_{s},$$

where we have introduced $\Delta_{sf} = \lambda_s - \lambda_f$, which has the positive real part as $\operatorname{Re}\Delta_{sf} \geq \Delta > 0$. Similar calculations yield higher-order contributions as

$$\mathcal{P}_{\rm inv}^{(\epsilon)} = \mathcal{P}_{\rm inv} + \sum_{sf} \frac{1}{\Delta_{sf}} \Pi_f \Big[\epsilon \mathcal{L}_1 + \sum_{n=2}^{\infty} \epsilon^n \Gamma_{n,fs} \Big] \Pi_s, \quad (C6)$$

with

$$\Gamma_{2,fs} = \mathcal{L}_1 \frac{\mathcal{Q}_{\text{inv}}}{\lambda_s - \mathcal{L}_0} \mathcal{L}_1 - \mathcal{L}_1 \frac{\mathcal{P}_{\text{inv}}}{\mathcal{L}_0 - \lambda_f} \mathcal{L}_1, \qquad (C7)$$

and

$$\Gamma_{3,fs} = \mathcal{L}_{1} \frac{\mathcal{Q}_{\text{inv}}}{\lambda_{s} - \mathcal{L}_{0}} \mathcal{L}_{1} \frac{\mathcal{Q}_{\text{inv}}}{\lambda_{s} - \mathcal{L}_{0}} \mathcal{L}_{1} + \mathcal{L}_{1} \frac{\mathcal{P}_{\text{inv}}}{\mathcal{L}_{0} - \lambda_{f}} \mathcal{L}_{1} \frac{\mathcal{P}_{\text{inv}}}{\mathcal{L}_{0} - \lambda_{f}} \mathcal{L}_{1} - \mathcal{L}_{1} \frac{\mathcal{Q}_{\text{inv}}}{\lambda_{s} - \mathcal{L}_{0}} \mathcal{L}_{1} \frac{\mathcal{P}_{\text{inv}}}{\mathcal{L}_{0} - \lambda_{f}} \mathcal{L}_{1} - \mathcal{L}_{1} \frac{\mathcal{P}_{\text{inv}}}{\mathcal{L}_{0} - \lambda_{f}} \mathcal{L}_{1} \frac{\mathcal{Q}_{\text{inv}}}{\lambda_{s} - \mathcal{L}_{0}} \mathcal{L}_{1} - \sum_{s'f'} \frac{\Delta_{sf}}{\Delta_{s'f'}} \mathcal{L}_{1} \frac{\Pi_{f'}}{\Delta_{sf'}} \mathcal{L}_{1} \frac{\Pi_{s'}}{\Delta_{s'f}} \mathcal{L}_{1}.$$
(C8)

Appendix D: Comparison with the Laplace transform method

For bipartite systems, a formulation of adiabatic elimination based on the projection superoperator was considered in Ref. [25]. In this appendix, we show that the generator introduced in Ref. [25] is in general inconsistent with the one in the TCL formulation (and thus the geometric formulation). The following calculations adopt the general definition of \mathcal{P} given by Eq. (16), which we here denote as $\mathcal{P} = \sum_{s} |r_s\rangle \rangle \langle \langle l_s|$ without the subscript "inv" to conform to their notation. For bipartite systems, this definition is consistent with the one in Ref. [25] as we demonstrate in Eq. (35). In what follows, we use the notations $\mathcal{P} = \sum_{s} \Pi_s$ and $\mathcal{Q} = \sum_{f} \Pi_f$ as defined in Eq. (C5).

Instead of the time-convolutionless master equation, the authors of Ref. [25] focused on the Nakajima-Zwanzig equation Eq. (7). Assuming $Q\rho(0) = 0$, Eq. (7) reads

$$\frac{d}{dt} \mathcal{P}\rho(t) = \mathcal{PLP}\rho(t) + \int_0^t ds \, \mathcal{PLQ} e^{\mathcal{QLQ}(t-s)} \mathcal{QLP}\rho(s)$$

While this equation is non-local with respect to the time argument, we can obtain a local equation by applying the Laplace transform. The effective generator in the Laplace domain, $\mathcal{L}_{\text{eff}}(z)$, is given by

$$\mathcal{L}_{ ext{eff}}(z) = \mathcal{PLP} + \mathcal{PLQ}[z - \mathcal{QLQ}]^{-1}\mathcal{QLP}.$$

The authors of Ref. [25] argued that the dynamics in a long-time domain can be described by $\mathcal{L}_{\text{eff}}(z)$ near z = 0. By expanding $\mathcal{L}_{\text{eff}}(z)$ around z = 0 and executing the inverse Laplace transform, they found the evolution equation

$$\frac{d}{dt}\mathcal{P}\rho(t) = [1 - \mathcal{M}_1]^{-1}\mathcal{M}_0\mathcal{P}\rho(t),$$

with

$$\mathcal{M}_0 = \mathcal{L}_{\text{eff}}(z=0)$$
$$= \mathcal{PLP} - \mathcal{PLQ}[\mathcal{QLQ}]^{-1}\mathcal{QLP}$$

and

$$\mathcal{M}_1 = \frac{d}{dz} \mathcal{L}_{\text{eff}}(z) \Big|_{z=0}$$
$$= -\mathcal{PLQ}[\mathcal{QLQ}]^{-2} \mathcal{QLP}.$$

In these equations, $[\mathcal{QLQ}]^{-1}$ is defined as the inverse of \mathcal{L} in the subspace spanned by $\{\Pi_f\}$. For instance, $\mathcal{QL}_0\mathcal{Q} = \sum_f \lambda_f \Pi_f$ and $[\mathcal{QL}_0\mathcal{Q}]^{-1} = \sum_f \lambda_f^{-1} \Pi_f = \mathcal{Q}/\mathcal{L}_0$.

We evaluate the generator $[1 - \mathcal{M}_1]^{-1}\mathcal{M}_0$ approximately using the perturbation expansion with respect to ϵ . Let us first consider the expansion up to the second order of ϵ . Note that

$$\mathcal{M}_0 = \mathcal{P}(\mathcal{L}_0 + \epsilon \mathcal{L}_1) \mathcal{P} - \epsilon^2 \mathcal{P} \mathcal{L}_1 \mathcal{Q}[\mathcal{Q} \mathcal{L} \mathcal{Q}]^{-1} \mathcal{Q} \mathcal{L}_1 \mathcal{P},$$

and

$$\mathcal{M}_1 = -\epsilon^2 \mathcal{P} \mathcal{L}_1 \mathcal{Q} [\mathcal{Q} \mathcal{L} \mathcal{Q}]^{-2} \mathcal{Q} \mathcal{L}_1 \mathcal{P}.$$

Accordingly, we have

$$[1 - \mathcal{M}_1]^{-1}$$

= 1 - \epsilon^2 \mathcal{P} \mathcal{L}_1 \mathcal{Q} [\mathcal{Q} \mathcal{L} \mathcal{Q}]^{-2} \mathcal{Q} \mathcal{L}_1 \mathcal{P} + O(\epsilon^4).

and

$$[1 - \mathcal{M}_1]^{-1} \mathcal{M}_0 = \mathcal{P}(\mathcal{L}_0 + \epsilon \mathcal{L}_1) \mathcal{P}$$
$$-\epsilon^2 \mathcal{P} \mathcal{L}_1 \Big\{ [\mathcal{Q} \mathcal{L} \mathcal{Q}]^{-2} \mathcal{Q} \mathcal{L}_1 \mathcal{L}_0 + [\mathcal{Q} \mathcal{L} \mathcal{Q}]^{-1} \mathcal{Q} \mathcal{L}_1 \Big\} \mathcal{P}$$
$$+ O(\epsilon^3).$$

Inserting $[\mathcal{QL}_0\mathcal{Q}]^{-n} = \sum_f \lambda_f^{-n} \Pi_f + O(\epsilon) \ (n = 1, 2)$ into this equation, we obtain

$$[1 - \mathcal{M}_1]^{-1} \mathcal{M}_0 = \mathcal{P}(\mathcal{L}_0 + \epsilon \mathcal{L}_1) \mathcal{P}$$
$$+ \epsilon^2 \mathcal{P} \mathcal{L}_1 \sum_{sf} \frac{1}{(-\lambda_f)} \Pi_f \left(\frac{\lambda_s + \lambda_f}{\lambda_f} \mathcal{L}_1\right) \Pi_s \qquad (D1)$$
$$+ O(\epsilon^3).$$

On the other hand, the evolution of $\mathcal{P}\rho(t)$ in the timeconvolutionless master equation is given by $\mathcal{PLP}^{(\epsilon)}$. With Eq. (C6), we find

$$\mathcal{PLP}^{(\epsilon)} = \mathcal{P}(\mathcal{L}_0 + \epsilon \mathcal{L}_1)\mathcal{P} + \epsilon^2 \mathcal{PL}_1 \sum_{sf} \frac{1}{(\lambda_s - \lambda_f)} \Pi_f \mathcal{L}_1 \Pi_s$$
(D2)
$$+ O(\epsilon^3).$$

At the second-order of ϵ , thus, the generator introduced in Ref. [25] (Eq. (D1)) is in general inconsistent with the one in the time-convolutionless master equation (Eq. (D2)). This finding indicates that the former is inconsistent with the geometric formulation. Underneath Eq. (34) in Ref. [25], it was argued that the second-order expansion of their proposed generator agrees with the result obtained from the geometric formulation for a bipartite system. On this point, it should be noted that Eqs. (D1) and (D2) agree if $\lambda_s = 0$. In fact, the systems considered in Ref. [25] have the property $\lambda_s = 0$, and this explains why the agreement with the geometric formulation was observed.

Now a question emerges regarding the consistency between $[1 - \mathcal{M}_1]^{-1}\mathcal{M}_0$ and $\mathcal{PLP}^{(\epsilon)}$ at higher orders of ϵ , under the assumption of $\lambda_s = 0$. To address this question, we first perform the perturbation expansion of $[\mathcal{QLQ}]^{-n}$ (n = 1, 2). Using the formula $[\mathcal{A} - \epsilon \mathcal{B}]^{-1} = \mathcal{A}^{-1} + \epsilon \mathcal{A}^{-1} \mathcal{B} \mathcal{A}^{-1} + \epsilon^2 \mathcal{A}^{-1} \mathcal{B} \mathcal{A}^{-1} + O(\epsilon^3)$ for linear maps \mathcal{A} and \mathcal{B} , we find

$$[\mathcal{QLQ}]^{-1} = \sum_{f} \frac{1}{\lambda_{f}} \Pi_{f} - \epsilon \sum_{f} \frac{1}{\lambda_{f}} \Pi_{f} \mathcal{L}_{1} \frac{\mathcal{Q}}{\mathcal{L}_{0}} + \epsilon^{2} \sum_{f} \frac{1}{\lambda_{f}} \Pi_{f} \mathcal{L}_{1} \frac{\mathcal{Q}}{\mathcal{L}_{0}} \mathcal{L}_{1} \frac{\mathcal{Q}}{\mathcal{L}_{0}} + O(\epsilon^{3}),$$
(D3)

$$[\mathcal{QLQ}]^{-2} = \sum_{f} \frac{1}{\lambda_{f}^{2}} \Pi_{f}$$

$$-\epsilon \sum_{f} \frac{1}{\lambda_{f}} \Big[\frac{1}{\lambda_{f}} \Pi_{f} \mathcal{L}_{1} \frac{\mathcal{Q}}{\mathcal{L}_{0}} + \Pi_{f} \mathcal{L}_{1} \frac{\mathcal{Q}}{\mathcal{L}_{0}^{2}} \Big] + O(\epsilon^{2}).$$
(D4)

Since $\mathcal{L}_0 \mathcal{P} = 0$ when $\lambda_s = 0$, we have

$$[1 - \mathcal{M}_{1}]^{-1}\mathcal{M}_{0}$$

$$= [1 - \epsilon^{2}\mathcal{P}\mathcal{L}_{1}\mathcal{Q}[\mathcal{Q}\mathcal{L}\mathcal{Q}]^{-2}\mathcal{Q}\mathcal{L}_{1}\mathcal{P} + O(\epsilon^{4})]$$

$$\times [\epsilon\mathcal{P}\mathcal{L}_{1}\mathcal{P} - \epsilon^{2}\mathcal{P}\mathcal{L}_{1}\mathcal{Q}[\mathcal{Q}\mathcal{L}\mathcal{Q}]^{-1}\mathcal{Q}\mathcal{L}_{1}\mathcal{P}]$$

$$= \epsilon\mathcal{P}\mathcal{L}_{1}\mathcal{P} - \epsilon^{2}\mathcal{P}\mathcal{L}_{1}\mathcal{Q}[\mathcal{Q}\mathcal{L}\mathcal{Q}]^{-1}\mathcal{Q}\mathcal{L}_{1}\mathcal{P}$$

$$-\epsilon^{3}\mathcal{P}\mathcal{L}_{1}\mathcal{Q}[\mathcal{Q}\mathcal{L}\mathcal{Q}]^{-2}\mathcal{Q}\mathcal{L}_{1}\mathcal{P}\mathcal{L}_{1}\mathcal{P}$$

$$+\epsilon^{4}\mathcal{P}\mathcal{L}_{1}\mathcal{Q}[\mathcal{Q}\mathcal{L}\mathcal{Q}]^{-2}\mathcal{Q}\mathcal{L}_{1}\mathcal{P}\mathcal{L}_{1}\mathcal{Q}[\mathcal{Q}\mathcal{L}\mathcal{Q}]^{-1}\mathcal{Q}\mathcal{L}_{1}\mathcal{P}$$

$$+O(\epsilon^{5}).$$

Inserting Eqs. (D3) and (D4), we obtain the third-order contribution

$$\mathcal{PL}_{1}\sum_{f}\frac{1}{\lambda_{f}}\Pi_{f}\mathcal{L}_{1}\frac{\mathcal{Q}}{\mathcal{L}_{0}}\mathcal{L}_{1}\mathcal{P}-\mathcal{PL}_{1}\mathcal{Q}\sum_{f}\frac{1}{\lambda_{f}^{2}}\Pi_{f}\mathcal{L}_{1}\mathcal{PL}_{1}\mathcal{P}$$
$$=\sum_{sf}\frac{1}{(-\lambda_{f})}\mathcal{PL}_{1}\Pi_{f}\left\{-\mathcal{L}_{1}\frac{\mathcal{Q}}{\mathcal{L}_{0}}\mathcal{L}_{1}+\mathcal{L}_{1}\frac{\mathcal{P}}{\lambda_{f}}\mathcal{L}_{1}\right\}\Pi_{s},$$

and the fourth-order contribution

$$\mathcal{PL}_{1}\sum_{f}\frac{1}{\lambda_{f}}\Pi_{f}\mathcal{L}_{1}\frac{\mathcal{Q}}{\mathcal{L}_{0}}\mathcal{L}_{1}\frac{\mathcal{Q}}{\mathcal{L}_{0}}\mathcal{L}_{1}\mathcal{P}$$
$$+\mathcal{PL}_{1}\sum_{f}\frac{1}{\lambda_{f}}\left[\frac{1}{\lambda_{f}}\Pi_{f}\mathcal{L}_{1}\frac{\mathcal{Q}}{\mathcal{L}_{0}}+\Pi_{f}\mathcal{L}_{1}\frac{\mathcal{Q}}{\mathcal{L}_{0}^{2}}\right]\mathcal{L}_{1}\mathcal{PL}_{1}\mathcal{P}$$
$$\mathcal{PL}_{1}\sum_{f}\frac{1}{\lambda_{f}^{2}}\Pi_{f}\mathcal{L}_{1}\mathcal{PL}_{1}\frac{\mathcal{Q}}{\mathcal{L}_{0}}s\mathcal{L}_{1}\mathcal{P}$$
$$=\sum_{sf}\frac{1}{(-\lambda_{f})}\mathcal{PL}_{1}\Pi_{f}\left\{\mathcal{L}_{1}\frac{\mathcal{Q}}{\mathcal{L}_{0}}\mathcal{L}_{1}\frac{\mathcal{Q}}{\mathcal{L}_{0}}\mathcal{L}_{1}\right.$$
$$-\mathcal{L}_{1}\frac{\mathcal{Q}}{\mathcal{L}_{0}}\mathcal{L}_{1}\frac{\mathcal{P}}{\lambda_{f}}\mathcal{L}_{1}-\mathcal{L}_{1}\frac{\mathcal{Q}}{\mathcal{L}_{0}^{2}}\mathcal{L}_{1}\mathcal{PL}_{1}-\mathcal{L}_{1}\frac{\mathcal{Q}}{\mathcal{L}_{0}}\mathcal{L}_{1}\right\}\Pi_{s}$$

To see the consistency with $\mathcal{PLP}^{(\epsilon)}$, we only need to compare the terms inside {} in the above equations with $\Gamma_{n,fs}$ (n = 2,3) in Eq. (C6) with $\lambda_s = 0$. From Eq. (C7), the third-order contributions agree with each other. On the other hand, from Eq. (C8), the fourh-order contributions do not agree due to the lack of the term $\mathcal{L}_1(\mathcal{P}/\lambda_f)\mathcal{L}_1(\mathcal{P}/\lambda_f)\mathcal{L}_1$ in $[1 - \mathcal{M}_1]^{-1}\mathcal{M}_0$. Consequently, even under the assumption of $\lambda_s = 0$, the generator introduced in Ref. [25] does not agree with the one in the time-convolutionless master equation (and thus, the geometric formulation) at the fourth-order of ϵ .

Appendix E: Adiabatic elimination for the Rabi model including a lossy photon mode

In this appendix, we present details of the second-order adiabatic elimination calculation for the Rabi model considered in Sec. IV B. The Lindblad generator reads $\mathcal{L} = \mathcal{L}_0 + \epsilon \mathcal{L}_1$ with $\mathcal{L}_0 = \mathcal{L}_A \otimes \mathcal{I}_B + \mathcal{I}_A \otimes \mathcal{L}_B$ and $\epsilon \mathcal{L}_1 = \mathcal{L}_{int}$. The generators \mathcal{L}_A , \mathcal{L}_B , and \mathcal{L}_{int} are respectively defined in Eqs. (37), (38), and (39). In this case, the eigenvalue problem of \mathcal{L}_A can be solved analytically as (see Appendix C of Ref. [48])

$$\left(\mathcal{L}_{A}-\lambda_{A,mn}\right)\left|r_{A,mn}\right\rangle=0, \quad \left\langle\!\left|l_{A,mn}\right|\left(\mathcal{L}_{A}-\lambda_{A,mn}\right)=0\right.\right\rangle$$

for $m, n \in \mathbb{Z}_{\geq 0}$, where the eigenvalues are given by $\lambda_{A,mn} = -(\bar{\kappa}m + \bar{\kappa}^*n)/2$, with $\bar{\kappa} = \kappa + 2i\omega_{\rm ph}$, and the right and left eigenvectors are given by $|r_{A,mn}\rangle = \exp(-\mathcal{A}) ||m\rangle\langle n|\rangle\rangle$, $\langle\langle l_{m,n}| = \langle\langle |m\rangle\langle n|| \exp(\mathcal{A}), \text{ respectively, with } \{|n\rangle\}_{n\in\mathbb{Z}_{\geq 0}}$ the Fock states of the photon mode and $\mathcal{A}\rho = a\rho a^{\dagger}$. The mode m = n = 0 is the only mode with the eigenvalue of 0. Hence, the steady state $\bar{\rho}_A$ is unique and is given by

$$\bar{\rho}_A = r_{A,00} = |0\rangle\langle 0|$$
.

As shown in Eq. (34), the projection \mathcal{P}_{inv} in the current example reads

$$\mathcal{P}_{\text{inv}} = |\bar{\rho}_A\rangle\!\!\rangle\!\!\langle\!\langle I_A | \otimes \mathcal{I}_B \\ = ||0\rangle\!\langle 0 |\rangle\!\rangle\!\langle\!\langle I_A | \otimes \mathcal{I}_B.$$

From this, we can show

$$\mathcal{P}_{\rm inv}\mathcal{L}_1\mathcal{P}_{\rm inv} = 0, \tag{E1}$$

as \mathcal{L}_1 is in the odd power of a and a^{\dagger} . In addition, we find the expression of $\mathcal{Q}_{inv} = 1 - \mathcal{P}_{inv}$ as

$$\mathcal{Q}_{\mathrm{inv}} = \sum_{\substack{m,n=0\\m+n>0}}^{\infty} |r_{A,mn}\rangle \langle \langle l_{A,mn}| \otimes \mathcal{I}_B \rangle$$

Since $|r_{A,mn}\rangle$ are the right eigenvectors of \mathcal{L}_A , this yields, for an arbitrary qubit operator X,

$$e^{\mathcal{L}_{0}t}\mathcal{Q}_{inv}(|m\rangle\langle n|\otimes X + (H.c.))$$

$$= \sum_{\substack{k,q=0\\k+q>0}}^{\infty} e^{-(\bar{\kappa}k+\bar{\kappa}^{*}q)t/2} \langle k|e^{\mathcal{A}}(|m\rangle\langle n|)|q\rangle \qquad (E2)$$

$$\times e^{-\mathcal{A}}(|k\rangle\langle q|) \otimes e^{\mathcal{L}_{B}t}(X) + (H.c.)$$

where H.c. denotes the Hermitian conjugate of the preceding terms.

Our goal is to evaluate $\mathcal{P}_{inv}^{(\epsilon)}(t)$ up to the second-order of ϵ . The perturbation expansion of $\mathcal{P}_{inv}^{(\epsilon)}(t)$, $\mathcal{P}_{inv}^{(\epsilon)}(t) = \mathcal{P}_{inv} + \sum_{n=1}^{\infty} \epsilon^n \mathcal{P}_n(t)$, is performed in Appendix C. The second-order contribution, $\mathcal{P}_2(t)$, is given by Eq. (C3) with $\Sigma_2(t)$ defined in Eq. (C2). Utilizing Eq. (E1), it reads

$$\epsilon^{2} \mathcal{P}_{2}(t) \rho = \epsilon^{2} \int_{0}^{t} d\tau_{1} \int_{0}^{\tau_{1}} d\tau_{2}$$

$$e^{\mathcal{L}_{0}(\tau_{1}-\tau_{2})} \mathcal{Q}_{\text{inv}} \mathcal{L}_{1} e^{\mathcal{L}_{0}\tau_{2}} \mathcal{Q}_{\text{inv}} \mathcal{L}_{1} \mathcal{P}_{\text{inv}} e^{-\mathcal{L}_{0}\tau_{1}} \rho$$
(E3)

The expression of the integrand can be simplified using Eq. (E2). For later use, we calculate it sequentially as

$$\epsilon e^{\mathcal{L}_0 \tau_2} \mathcal{Q}_{\text{inv}} \mathcal{L}_1 \mathcal{P}_{\text{inv}} e^{-\mathcal{L}_0 \tau_1} \rho$$

= $-ig e^{-\bar{\kappa} \tau_2/2} |1\rangle \langle 0| \otimes e^{\mathcal{L}_B \tau_2} (\sigma_x e^{-\mathcal{L}_B \tau_1} (\rho_B))$ (E4)
+(H.c.)

and

$$\epsilon^{2} e^{\mathcal{L}_{0}(\tau_{1}-\tau_{2})} \mathcal{Q}_{\text{inv}} \mathcal{L}_{1} e^{\mathcal{L}_{0}\tau_{2}} \mathcal{Q}_{\text{inv}} \mathcal{L}_{1} \mathcal{P}_{\text{inv}} e^{-\mathcal{L}_{0}\tau_{1}} \rho$$

$$= g^{2} e^{-\bar{\kappa}\tau_{2}/2}$$

$$\times \left\{ e^{-(\bar{\kappa}+\bar{\kappa}^{*})(\tau_{1}-\tau_{2})/2} (|1\rangle\langle 1| - |0\rangle\langle 0|) \right\}$$

$$\otimes e^{\mathcal{L}_{B}(\tau_{1}-\tau_{2})} (e^{\mathcal{L}_{B}\tau_{2}} (\sigma_{x} e^{-\mathcal{L}_{B}\tau_{1}} (\rho_{B}))\sigma_{x}) + \sqrt{2} e^{-\bar{\kappa}(\tau_{1}-\tau_{2})} |2\rangle\langle 0|$$

$$\otimes e^{\mathcal{L}_{B}(\tau_{1}-\tau_{2})} (\sigma_{x} e^{\mathcal{L}_{B}\tau_{2}} (\sigma_{x} e^{-\mathcal{L}_{B}\tau_{1}} (\rho_{B}))) \right\}$$

$$+ (H.c.).$$
(E5)

It follows from $\mathcal{L}_B \rho = -i(\omega_{eg}/2)[\sigma_z, \rho]$ that the operation of $\exp(\mathcal{L}_B t)$ is given by

$$e^{\mathcal{L}_B t}(\rho) = U_B(t)\rho U_B^{\dagger}(t),$$

with $U_B(t) = \exp(-i(\omega_{\rm eg}t/2)\sigma_z)$ being the unitary operator $U_B^{\dagger}(t) = U_B(-t) = U_B(t)^{-1}$. By unitary transformation, σ_x is transformed as

$$U_B(t)\sigma_x U_B^{\dagger}(t) = \sigma_- e^{i\omega_{\rm eg}t} + \sigma_+ e^{-i\omega_{\rm eg}t}.$$

Using these relations, we can evaluate the parts involving ρ_B in Eqs. (E4) and (E5).

1. Second-order expansion of $\mathcal{F}_{\text{TCL}}^{(\epsilon)}$ and $\mathcal{K}_{\text{TCL}}^{(\epsilon)}$

We now evaluate the maps $\mathcal{F}_{\text{TCL}}^{(\epsilon)}$ and $\mathcal{K}_{\text{TCL}}^{(\epsilon)}$ up to the second-order of ϵ . As a parametrization, we consider $\rho_B = \text{tr}_A(\rho)$ [see Eq. (36) for its validity]. It then follows that the operations of χ_R and χ_L^{\dagger} defined in Eq. (20) are given by $\chi_R \rho_B = |0\rangle \langle 0| \otimes \rho_B$ and $\chi_L^{\dagger} \rho = \text{tr}_A(\rho)$, respectively. Inserting these into the definition of the maps $\mathcal{F}_{\text{TCL}}^{(\epsilon)}$ and $\mathcal{K}_{\text{TCL}}^{(\epsilon)}$, Eqs. (27), we find, up to the secondorder of ϵ ,

$$\mathcal{F}_{\text{TCL}}^{(\epsilon)}\rho_B = \text{tr}_A(\mathcal{L}\mathcal{P}_{\text{inv}}^{(\epsilon)}\rho)$$
$$= \mathcal{L}_B\rho_B + \epsilon^2 \text{tr}_A(\mathcal{L}_1\mathcal{P}_1\rho), \tag{E6}$$

and

$$\mathcal{K}_{\text{TCL}}^{(\epsilon)}\rho_B = \mathcal{P}_{\text{inv}}^{(\epsilon)}\rho$$
$$= (\mathcal{P}_{\text{inv}} + \epsilon \mathcal{P}_1 + \epsilon^2 \mathcal{P}_2)\rho, \qquad (E7)$$

with $\mathcal{P}_n = \lim_{t\to\infty} \mathcal{P}_n(t)$ (n = 1, 2). Note that we have used Eq. (E1) to derive Eq. (E6).

The first-order contribution $\mathcal{P}_1(t)$ is given by Eq. (C4), the integrand of which is given by Eq. (E4) with $\tau_1 = \tau_2 = \tau$. Accordingly, we obtain

$$\epsilon \mathcal{P}_1(t) = -ig |0\rangle\!\langle 0| \otimes \sigma_\gamma(t)\rho_B + (H.c.), \quad (E8)$$

where we have introduced

$$\sigma_{\gamma}(t) = c_{-}(t)\sigma_{-} + c_{+}(t)\sigma_{+}$$

with $c_{\pm}(t) = [1 - \exp(-\gamma_{\pm}t)]/\gamma_{\pm}$ and $\gamma_{\pm} = \bar{\kappa}/2 \pm i\omega_{\text{eg}}$. This then leads to

$$\epsilon^{2} \operatorname{tr}_{A}(\mathcal{L}_{1}\mathcal{P}_{1}(t)\rho)$$

$$= -g^{2} \left\{ \sigma_{x} \sigma_{\gamma}(t)\rho_{B} - \sigma_{\gamma}(t)\rho_{B}\sigma_{x} \right\} + (H.c.)$$

$$= -\frac{ig^{2}}{2} \operatorname{Im}(c_{+}(t) - c_{-}(t))[\sigma_{z},\rho_{B}]$$

$$+ g^{2} \sum_{j,k=\pm} K_{jk}(t) \left[\sigma_{j}\rho_{B}\sigma_{k}^{\dagger} - \frac{\sigma_{k}^{\dagger}\sigma_{j}\rho_{B} + \rho_{B}\sigma_{k}^{\dagger}\sigma_{j}}{2} \right], \quad (E9)$$

with $K_{jk}(t) = c_j(t) + c_k^*(t)$. We thus obtain from Eq. (E6) the second-order reduced dynamics $(d/dt)\rho_B(t) = \mathcal{F}_{TCL}^{(\epsilon)}\rho_B(t)$ with

$$\mathcal{F}_{\text{TCL}}^{(\epsilon)}\rho_B = -\frac{i}{2} \Big\{ \omega_{\text{eg}} + g^2 \text{Im}(c_+ - c_-) \Big\} [\sigma_z, \rho_B] \\ + g^2 \sum_{j,k=\pm} K_{jk} \Bigg[\sigma_j \rho_B \sigma_k^{\dagger} - \frac{\sigma_k^{\dagger} \sigma_j \rho_B + \rho_B \sigma_k^{\dagger} \sigma_j}{2} \Bigg], \quad (E10)$$

where $c_{\pm} = \lim_{t \to \infty} c_{\pm}(t) = 1/\gamma_{\pm}$ and $K_{jk} = \lim_{t \to \infty} K_{jk}(t) = c_j + c_k^*$.

The second-order contribution \mathcal{P}_2 can be evaluated by inserting Eq. (E5) into Eq. (E3). As a result, we obtain

$$\epsilon^{2} \mathcal{P}_{2} \rho = \mathcal{X} \rho_{B}$$
$$-g^{2} \left[\sqrt{2} \left| 2 \right\rangle \! \left\langle 0 \right| \otimes \left(\frac{\sigma_{-} \sigma_{+}}{\bar{\kappa} \gamma_{+}} + \frac{\sigma_{+} \sigma_{-}}{\bar{\kappa} \gamma_{-}} \right) \rho_{B} + (H.c.) \right],$$

with

$$\begin{aligned} \mathcal{X}\rho_B &= g^2(|1\rangle\langle 1| - |0\rangle\langle 0|) \\ \otimes \Big(\frac{\sigma_-\rho_B\sigma_-}{\gamma_-(\gamma_- + \gamma_+^*)} + \frac{\sigma_+\rho_B\sigma_+}{\gamma_+(\gamma_+ + \gamma_-^*)} \\ + \frac{\sigma_-\rho_B\sigma_+}{\gamma_-(\gamma_- + \gamma_-^*)} + \frac{\sigma_+\rho_B\sigma_-}{\gamma_+(\gamma_+ + \gamma_+^*)}\Big) + (H.c.) \\ &= g^2(|1\rangle\langle 1| - |0\rangle\langle 0|) \otimes \sigma_\gamma\rho_B\sigma_\gamma^{\dagger}, \end{aligned}$$

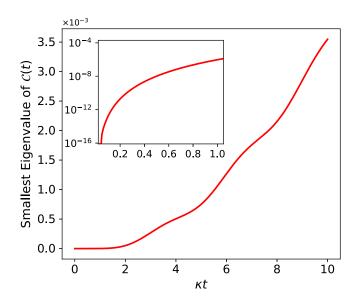


FIG. 4: Nonnegativity of the smallest eigenvalue of the Choi matrix C(t) [see Eq. (E12)]. The inset is a zoom in on the region $0 \le \kappa t \le 1.05$.

with $\sigma_{\gamma} = \lim_{t \to \infty} \sigma_{\gamma}(t) = c_{-}\sigma_{-} + c_{+}\sigma_{+}$. Inserting this and Eq. (E8) in the limit $t \to \infty$ into Eq. (E7), we find

$$\mathcal{K}_{\mathrm{TCL}}^{(\epsilon)}\rho_B = |0\rangle\!\langle 0| \otimes \rho_B$$
$$+W(|0\rangle\!\langle 0| \otimes \rho_B) + (|0\rangle\!\langle 0| \otimes \rho_B)W^{\dagger} + \mathcal{X}\rho_B,$$

with

$$W = -iga^{\dagger} \otimes \sigma_{\gamma} - g^2 (a^{\dagger})^2 \otimes \left(\frac{\sigma_- \sigma_+}{\bar{\kappa} \gamma_+} + \frac{\sigma_+ \sigma_-}{\bar{\kappa} \gamma_-}\right)$$

Note that

$$\mathcal{K}_{\mathrm{TCL}}^{(\epsilon)}\rho_B = (I+W)(|0\rangle\!\langle 0| \otimes \rho_B)(I+W)^{\dagger}$$
$$\mathcal{X}\rho_B - W(|0\rangle\!\langle 0| \otimes \rho_B)W^{\dagger},$$

where I is the identity operator on the total space and

$$\mathcal{X}\rho_B - W(|0\rangle\!\langle 0| \otimes \rho_B)W^{\dagger} = -g^2 |0\rangle\!\langle 0| \otimes \sigma_{\gamma}\rho_B\sigma_{\gamma}^{\dagger} + O(g^3).$$

Therefore, within the accuracy of the second-order expansion, we obtain $\rho(t) = \mathcal{K}_{\text{TCL}}^{(\epsilon)} \rho_B(t)$ with

$$\mathcal{K}_{\mathrm{TCL}}^{(\epsilon)}\rho_B = (I+W)(|0\rangle\!\langle 0|\otimes\rho_B)(I+W)^{\dagger} -g^2(I_A\otimes\sigma_\gamma)(|0\rangle\!\langle 0|\otimes\rho_B)(I_A\otimes\sigma_\gamma)^{\dagger}.$$
(E11)

Recovering complete positivity by incorporating the time-dependence

As discussed with Eq. (40), the generator $\mathcal{F}_{\text{TCL}}^{(\epsilon)}$ given by Eq. (E10) is not in the Lindblad form and the evolution is not completely positive. Here we numerically show that the evolution generated by the time-dependent counterpart $\mathcal{F}_{\text{TCL}}^{(\epsilon)}(t)$ defined by Eq. (41) is completely positive.

2.

As the second-order contribution is given by Eq. (E9), $\mathcal{F}_{\text{TCL}}^{(\epsilon)}(t)$ can be obtained by replacing c_{\pm} and K_{jk} in Eq. (E10) by $c_{\pm}(t)$ and $K_{jk}(t)$, respectively. Since $[\mathcal{F}_{\text{TCL}}^{(\epsilon)}(t_1), \mathcal{F}_{\text{TCL}}^{(\epsilon)}(t_2)] \neq 0$ ($t_1 \neq t_2$) in general, the propagator is given with the chronological time-ordering T_{\leftarrow} as

$$T_{\leftarrow} \Big\{ e^{\int_0^t d\tau \mathcal{F}_{\mathrm{TCL}}^{(\epsilon)}(\tau)} \Big\}.$$

To confirm its complete positivity, we consider the Choi matrix representation

$$\mathcal{C}(t) = \sum_{p,q=e,g} |p\rangle\!\langle q| \otimes T_{\leftarrow} \Big\{ e^{\int_0^t d\tau \mathcal{F}_{\mathrm{TCL}}^{(\epsilon)}(\tau)} \Big\} (|p\rangle\!\langle q|), \quad (E12)$$

which is positive semidefinite if and only if the propagator is completely positive [59]. The Choi matrix C(t) can be evaluated by solving $(d/dt)\rho_B(t) = \mathcal{F}_{\text{TCL}}^{(\epsilon)}(t)\rho_B(t)$ with different initial states $\rho_B(t=0) = |p\rangle\langle q| \quad (p,q=e,g)$. For numerical computations, we arbitrarily set $\omega_{\text{ph}} = \omega_{\text{eg}} = \kappa$ and $g = 0.1\kappa$. The differential equation was solved using the fourth-order Runge-Kutta method with the time step size $10^{-3}\kappa^{-1}$.

Figure 4 shows the smallest eigenvalue of C(t) as a function of time. Except for the infinitesimal time region, the smallest eigenvalue is positive. In the infinitesimal time region, note that

$$K(dt) = 2dt \begin{pmatrix} 1 & 1 \\ 1 & 1 \end{pmatrix} + O(dt^2).$$

Accordingly, the matrix K is positive semidefinite to the leading order, ensuring complete positivity of the infinitesimal evolution. In conclusion, the propagator is completely positive at all times.

- V. Gorini, A. Kossakowski, and E. C. G. Sudarshan, Completely positive dynamical semigroups of N-level systems, J. Math. Phys. 17, 821 (1976).
- [2] G. Lindblad, On the Generators of Quantum Dynamical Semigroups, Commun. Math. Phys. 48, 119 (1976).
- [3] H. -P. Breuer and F. Petruccione, *The Theory of Open Quantum Systems*, (Oxford University Press, New York, 2002).
- [4] Adrián A. Budini, Non-Markovian Gaussian dissipative stochastic wave vector, Phys. Rev. A 63, 012106 (2000).

- [5] Anthony Kiely, Exact classical noise master equations: Applications and connections, EPL **134**, 10001 (2021).
- [6] A. Imamoglu, Stochastic wave-function approach to non-Markovian systems, Phys. Rev. A 50, 3650 (1994).
- [7] B. M. Garraway, Nonperturbative decay of an atomic system in a cavity, Phys. Rev. A 55, 2290 (1997).
- [8] Dario Tamascelli, Andrea Smirne, Susana F. Huelga, and Martin B. Plenio, Non-perturbative treatment of non-Markovian dynamics of open quantum systems, Phys. Rev. Lett. **120**, 030402 (2018).
- [9] Catalin-Mihai Halati, Ameneh Sheikhan, Helmut Ritsch, and Corinna Kollath, Numerically Exact Treatment of Many-Body Self-Organization in a Cavity, Phys. Rev. Lett. **125**, 093604 (2020).
- [10] J. J. García-Ripoll, S. Dürr, N. Syassen, D. M. Bauer, M. Lettner, G. Rempe, and J. I. Cirac, Dissipationinduced hard-core boson gas in an optical lattice, New J. Phys. 11, 013053 (2009).
- [11] A. Karabanov, D. Wiśniewski, I. Lesanovsky, and W. Köckenberger, Dynamic Nuclear Polarization as Kinetically Constrained Diffusion, Phys. Rev. Lett. **115**, 020404 (2015).
- [12] A. Bienfait, J. J. Pla, Y. Kubo, X. Zhou, M. Stern, C. C. Lo, C. D. Weis, T. Schenkel, D. Vion, D. Esteve, J. J. L. Morton, and P. Bertet, Controlling spin relaxation with a cavity, Nature 531, 74(2016).
- [13] M. Mirrahimi, Z. Leghtas, V. V. Albert, S. Touzard, R. J. Schoelkopf, L. Jiang, and M. H. Devoret, Dynamically protected cat-qubits: A new paradigm for universal quantum computation, New. J. Phys. 16, 045014 (2014).
- [14] U. Réglade, A. Bocquet, R. Gautier, J. Cohen, A. Marquet, E. Albertinale, N. Pankratova, M. Hallén, F. Rautschke, L.-A. Sellem, P. Rouchon, A. Sarlette, M. Mirrahimi, P. Campagne-Ibarcq, R. Lescanne, S. Jezouin, and Z. Leghtas, Quantum control of a cat qubit with bit-flip times exceeding ten seconds, Nature 629, 778 (2024).
- [15] T. Tomita, S. Nakajima, I. Danshita, Y. Takasu, and Y. Takahashi, Observation of the Mott insulator to superfluid crossover of a driven-dissipative Bose-Hubbard system, Sci. Adv. 3, e1701513 (2017).
- [16] J. I. Cirac, Interaction of a two-level atom with a cavity mode in the bad-cavity limit, Phys. Rev. A 46, 4354 (1992).
- [17] H. M. Wiseman and G. J. Milburn, Quantum theory of field-quadrature measurements, Phys. Rev. A 47, 642 (1993).
- [18] Florentin Reiter and Anders S. Sørensen, Effective operator formalism for open quantum systems, Phys. Rev. A 85, 032111 (2012).
- [19] Igor Lesanovsky and Juan P. Garrahan, Kinetic constraints, hierarchical relaxation and onset of glassiness in strongly interacting and dissipative Rydberg gases, Phys. Rev. Lett. **111**, 215305 (2013).
- [20] François Damanet, Andrew J. Daley, and Jonathan Keeling, Atom-only descriptions of the driven-dissipative Dicke model, Phys. Rev. A 99, 033845 (2019).
- [21] Alejandro Vivas-Viaña, Alejandro González-Tudela, and Carlos Sánchez Muñoz, Unconventional mechanism of virtual-state population through dissipation, Phys. Rev. A 106, 012217 (2022).
- [22] Bo Yang, Bo Xiong, Zilong Liu, and Bo Zhang, Effective fourth-order Lindblad equation for a weakly-coupled dissipative quantum system

Phys. Lett. A 425, 127881 (2022).

- [23] C. Gonzalez-Ballestero, Tutorial: projector approach to open quantum systems, arXiv:2305.19704 [quant-ph].
- [24] Daniel Finkelstein-Shapiro, David Viennot, Ibrahim Saideh, Thorsten Hansen, Tõnu Pullerits, and Arne Keller, Adiabatic elimination and subspace evolution of open quantum systems Phys. Rev. A 101, 042102 (2020).
- [25] Ibrahim Saideh, Daniel Finkelstein-Shapiro, Tõnu Pullerits, and Arne Keller, Projection-based adiabatic elimination of bipartite open quantum systems, Phys. Rev. A 102, 032212 (2020).
- [26] E. M. Kessler, Generalized Schrieffer-Wolff formalism for dissipative systems, Phys. Rev. A 86, 012126 (2012).
- [27] Daniel Burgarth, Paolo Facchi, Hiromichi Nakazato, Saverio Pascazio, and Kazuya Yuasa, Eternal adiabaticity in quantum evolution, Phys. Rev. A 103, 032214 (2021).
- [28] Simon B. Jäger, Tom Schmit, Giovanna Morigi, Murray J. Holland, and Ralf Betzholz, Lindblad Master Equations for Quantum Systems Coupled to Dissipative Bosonic Modes, Phys. Rev. Lett. **129**, 063601 (2022).
- [29] K. Macieszczak, M. Guţă, I. Lesanovsky, and J. P. Garrahan, Towards a Theory of Metastability in Open Quantum Dynamics, Phys. Rev. Lett. **116**, 240404 (2016).
- [30] P. Zanardi, J. Marshall, and L. Campos Venuti, Dissipative universal Lindbladian simulation, Phys. Rev. A 93, 022312 (2016). Phys. Rev. Lett. 129, 063601 (2022).
- [31] R. Azouit, F. Chittaro, A. Sarlette, and P. Rouchon, Towards generic adiabatic elimination for bipartite open quantum systems, Quantum Sci. Technol. 2, 044011 (2017).
- [32] P. Kokotović, H. K. Khalil, and J. O'reilly, Singular Perturbation Methods in Control: Analysis and Design, SIAM, Vol. 25 (1999).
- [33] A. N. Tikhonov, Systems of differential equations containing small parameters in the derivatives, Matematicheskii sbornik, 73(3):575–586, (1952).
- [34] N. Fenichel. Geometric singular perturbation theory for ordinary differential equations, J. Di. Equations, **31**:53-98, (1979).
- [35] M. Tokuyama and H. Mori, Statistical-Mechanical Theory of Random Frequency Modulations and Generalized Brownian Motions, Prog. Theor. Phys. 55, 411 (1976).
- [36] N. Hashitsume, F. Shibata, and M. Shingu, Quantal master equation valid for any time scale, J. Stat. Phys. 17, 155 (1977).
- [37] F. Shibata, Y. Takahashi, and N. Hashitsume, A Generalized Stochastic Liouville Equation. Non-Markovian Versus Memoryless Master Equations, J. Stat. Phys. 17, 171 (1977).
- [38] P. Hänggi and H. Thomas, Time Evolution, Correlations, and Linear Response of Non-Markov Processes, Z Physik B 26, 85 (1977).
- [39] Angela Riva, Alain Sarlette, and Pierre Rouchon, Explicit formulas for adiabatic elimination with fast unitary dynamics, arXiv 2404.01802 quant-ph (2024).
- [40] François-Marie Le Régent, Pierre Rouchon, Heisenberg formulation of adiabatic elimination for open quantum systems with two time-scales, arXiv 2303.17308 quant-ph (2023).
- [41] A. Sarlette, P. Rouchon, A. Essig, Q. Ficheux and B. Huard, Quantum adiabatic elimination at

arbitrary order for photon number measurement, IFACPapersOnLine **53**, 250 (2020).

- [42] F. Lengers, T. Kuhn, and D. E. Reiter, Theory of the absorption line shape in monolayers of transition metal dichalcogenides, Phys. Rev. B 101, 155304 (2020).
- [43] Uwe von Lüpke, et al, Two-Qubit Spectroscopy of Spatiotemporally Correlated Quantum Noise in Superconducting Qubits, PRX Quantum 1, 010305 (2020).
- [44] Balázs Gulácsi and Guido Burkard, Signatures of non-Markovianity of a superconducting qubit, Phys. Rev. B, (2023).
- [45] Anton Trushechkin, Calculation of coherences in Förster and modified Redfield theories of excitation energy transfer, J. Chem. Phys. 151, 074101 (2019).
- [46] Sadao Nakajima, On Quantum Theory of Transport Phenomena: Steady Diffusion, Prog. Theo. Phys, 20, 948 (1958).
- [47] Robert Zwanzig, Ensemble Method in the Theory of Irreversibility, J. Chem. Phys. 33, 1338 (1960).
- [48] M. Tokieda, C. Elouard, A. Sarlette, and P. Rouchon, Complete positivity violation of the reduced dynamics in higher-order quantum adiabatic elimination, Phys. Rev. A 109, 062206 (2024).
- [49] S. Maniscalco, F. Intravaia, J. Piilo, and A. Messina, Misbeliefs and misunderstandings about the non-Markovian dynamics of a damped harmonic oscillator, J. Opt. B: Quantum Semiclass. Opt. 6, S98 (2004).
- [50] R. S. Whitney, Staying positive: going beyond Lindblad with perturbative master equations, J. Phys. A: Math. Theor. 41, 175304 (2008).
- [51] R. Hartmann and W. T. Strunz, Accuracy assessment of perturbative master equations: Embracing nonpositivity,

Phys. Rev. A 101, 012103 (2020).

- [52] G. Gasbarri and L. Ferialdi, Recursive approach for non-Markovian time-convolutionless master equations, Phys. Rev. A 97, 022114 (2018).
- [53] L. Magazzù and M. Grifoni, Feynman-Vernon influence functional approach to quantum transport in interacting nanojunctions: An analytical hierarchical study, Phys. Rev. B 105, 125417 (2022).
- [54] M. S. Ferguson, O. Zilberberg, and G. Blatter, Open quantum systems beyond Fermi's golden rule: Diagrammatic expansion of the steady-state time-convolutionless master equations, Phys. Rev. Research 3, 023127 (2021).
- [55] P. Forni, A. Sarlette, T. Capelle, E. Flurin, S. Deléglise, and P. Rouchon, Adiabatic elimination for multi-partite open quantum systems with non-trivial zero-order dynamics, Proceedings of the 2018 IEEE Conference on Decision and Control (
- [56] Yuto Ashida, Zongping Gong, and Masahito Ueda, Non-Hermitian Physics, Advances in Physics **69**, 3 (2020).
- [57] Naomichi Hatano, Exceptional points of the Lindblad operator of a two-level system, Mol. Phys. 117, 2121 (2019).
- [58] Konstantin Nestmann and Carsten Timm, Timeconvolutionless master equation: Perturbative expansions to arbitrary order and application to quantum dots, arXiv:1903.05132 [cond-mat.mes-hall]
- [59] M. D. Choi, Completely Positive Linear Maps on Complex Matrices, Linear Algebra and its Applications, 10, 285 (1975).