Transporting, splitting, and connecting spin singlet pairs in a topological pump

Zijie Zhu, Yann Kiefer, Samuel Jele, Marius Gächter, Giacomo Bisson, Konrad Viebahn,* and Tilman Esslinger Institute for Quantum Electronics & Quantum Center, ETH Zurich, 8093 Zurich, Switzerland

Transporting and connecting quantum states are key capabilities for larger-scale quantum information processing. Concrete challenges are the coherent shuttling and the manipulation of distant quantum states in an optical lattice. Here, we create spin singlet pairs of two magnetic states of fermionic potassium-40 atoms in an optical lattice and use a bi-directional topological Thouless pump to transport, coherently split, and separate the pairs, as well as to demonstrate interaction between them via tuneable $(\text{SWAP})^{\alpha}$ -gate operations. We achieve pair pumping with a single-shift fidelity of 99.78(3)% over 50 lattice sites and split the pairs within a decoherence-free subspace. Gates are implemented by superexchange interaction, allowing us to produce interwoven spin singlets. For read-out, we apply a magnetic field gradient, resulting in single- and multi-frequency singlet-triplet oscillations. Our work shows avenues to create complex patterns of entanglement and new approaches to quantum processing, sensing, and atom interferometry.

Connectivity for gate operations is central in quantum information processing. Optical lattices, in which a large number of atoms can be prepared and positioned in well-defined quantum states [1–3], including control over tunneling, have a unique potential for scaling up quantum processors. However, connecting spatially separated quantum states on this platform has remained a challenge [4, 5]. Lattice-based atom shuttling, either via state-dependent light shifts [6–9], or via additional scanning tweezers [10–13], suffer from motional heating or atom loss. In this article, we introduce bidirectional topological Thouless pumping [14–19] in combination with controlled superexchange interactions [20–25] as a coherent toolbox to transport, separate, interweave, and recombine atomic quantum states in an optical lattice.

We create entangled Bell pairs by splitting and separating spin singlets, which are abundant in the quantum-degenerate gas of fermionic potassium atoms in the optical lattice. The dynamical lattice potential exhibits two distinct energy bands, whose orthogonal orbitals (Wannier centers) shift in opposite directions upon adiabatic modulation, forming a state-independent topological Thouless pump with Chern numbers $C=\pm 1$ [26–28] (Fig. 1A). We prepare the pairs so that they occupy both orbitals, therefore, their two components are spatially separated during pumping.

Now consider two pairs that are initially located several lattice sites apart. While the pairs' centers of mass remain at the same distant position, each pumping cycle increases the separation of the two components of each pair. In our one-dimensional geometry, the inward-facing components of the pairs are pumped closer together until they collide when they share the same unit cell. In this manner, we are able to connect distant quantum states in the lattice. Furthermore, the precise control over superexchange interactions enables programmable $(\text{SWAP})^{\alpha}$ -gate operations between two atoms, allowing us to move quantum states through each other using SWAP

gates and, more generally, paving the way for the generation of complex entanglement patterns (Fig. 1B).

The atomic spin space is spanned by two magnetic sublevels of potassium-40 within the F = 9/2 manifold and we denote $m_F = -9/2$ as \downarrow and $m_F = -5/2$ as \uparrow . The entangled Bell pairs $|s\rangle = (|\downarrow,\uparrow\rangle - |\uparrow,\downarrow\rangle)/\sqrt{2}$ ('Heisenberg' singlet, anti-symmetric) and $|t\rangle = (|\downarrow,\uparrow\rangle + |\uparrow,\downarrow\rangle)/\sqrt{2}$ (triplet, symmetric) form a decoherence-free subspace, which is insensitive to magnetic noise and motional perturbations [29–31]. We define $|\uparrow,\downarrow\rangle$ as a state where spin-↑ and spin-↓ each occupy distinct orbitals, such as the left and right sites of a double-well. The singlet state $|s\rangle$ remains invariant under SU(2) transformations and it is thus independent of spin convention (up to an irrelevant global phase). The states $|s\rangle$ and $|t\rangle$ may be coupled via a magnetic gradient, leading to singlet-triplet oscillation (STO) which we use for read-out. In particular, the energy splitting between $|\downarrow,\uparrow\rangle$ and $|\uparrow,\downarrow\rangle$ caused by the magnetic gradient increases with spatial separation of the two magnetic moments and the oscillation frequency between the singlet and the triplet states increases accordingly [21, 32, 33].

The atoms are tightly confined in a three-dimensional dynamic lattice potential which creates an array of independent one-dimensional tubes in the x-direction (Fig. 1A). The pumping lattice is characterized by tunnelling parameters t_x and t'_x on alternating bonds, and alternating lattice sites exhibit an offset energy $\pm \Delta$. Thouless pumping is achieved via a periodic modulation of the lattice potential, cycling through the staggered ($\Delta = \Delta_0$, $t_x = t'_x$) and the dimerised ($\Delta = 0, t_x \neq t'_x$) configurations, which adiabatically shuttles the atoms within the lattice (Supplementary Materials). The interparticle interaction strength is characterised by the on-site Hubbard U. Strong attractive interactions during lattice loading ensure that between 60% and 75% of the total number of $5.3(2) \times 10^4$ atoms start off in doubly occupied unit cells.

In a first experiment, we assess the shuttling fidelity by transporting spin singlet pairs as a whole (rather than splitting them) which occurs as long as the Hubbard U

^{*} viebahnk@phys.ethz.ch

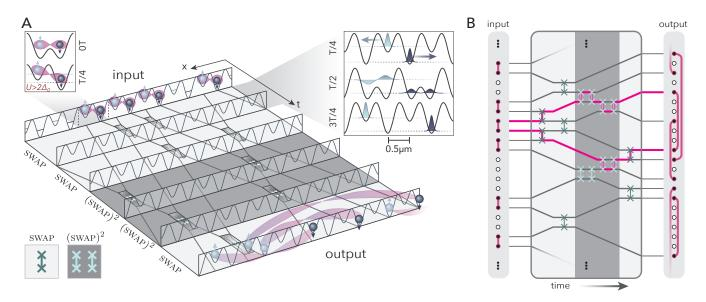


FIG. 1. Quantum circuits based on topological pumping for splitting and connecting spin singlet pairs in an optical superlattice. A, Schematic of the experimental architecture, showing an exemplary circuit of depth five consisting of several parallel SWAP and $(SWAP)^2$ gates. Left inset: input state preparation of a spin singlet $|s\rangle$ occupying two separate bands. Right inset: illustration of one operation cycle of the Thouless pump. Atoms in the ground (right-moving, Chern number C = +1) and first excited (left-moving, C = -1) bands each feature quantised and state-independent displacement in opposite directions. As a result, singlet pairs are separated by many lattice sites. B, Circuit representation of the process displayed in panel A whose input consists of randomly positioned singlets in the lattice (filled dots and magenta lines).

remains smaller than a critical value of $2\Delta_0$ [26]. The resulting spin singlet pairs exhibit the same anti-symmetry in spin space as the Heisenberg singlets $|s\rangle$, yet, due to the lack of strong fermion repulsion both atoms occupy the same orbital. These singlets can be shuttled together by one lattice site every half pump period, which we define as one operation cycle, confirmed by in-situ measurements of the cloud displacement (Fig. 2B, U=0). During the shuttling process, double occupancy, i.e., two atoms occupying the same lattice site, varies in time since the ground state orbital becomes alternatingly distributed over two sites and localised on one site (Fig. 2A). In particular, the double occupancy reaches its maximum in the staggered lattice configuration ($\Delta = \pm \Delta_0$) and its minimum in the dimerised configuration ($\Delta = 0$), as shown in Fig. 2C (U=0). Since our spectroscopic measurement of double occupancy is ground-state-selective (Supplementary Materials), this provides a microscopic observable to evaluate the fidelity of the shuttling operation. A decrease in double occupancy as function of the number of operation cycles $N_{\rm cyc}$ indicates that an atom from a singlet pair has been excited to higher bands, left behind, or otherwise lost. The experimental sequence for Fig. 2C involves pumping forward and then returning to the original position by reversing the pump direction, ensuring consistent detection efficiency in the centre of the trap. Exponential fits of the double occupancy in the staggered and dimerised lattice configurations yield a fidelity of F = 0.9978(3) for a single-atom shuttle operation by one lattice site (Supplementary Materials). In all subsequent experiments we ramp the interactions to

the strongly repulsive Heisenberg regime during loading $(U \gg t_x, t_x', \Delta)$ in order to suppress double occupancies and adiabatically transfer the two constituents of each singlet pair to separate orbitals (Fig. 1A, left inset).

Interparticle interactions allow the programmable application of gate operations when atoms move in opposite directions and meet, instead of all moving in the same direction. As illustrated in Fig. 2D, such atoms colliding on one unit cell interact via superexchange whose strength is characterised by $J_{\rm ex}=4t_x^2/\left[U\left(1-(2\Delta/U)^2\right)\right]$ [34] (Supplementary Materials). The value of $J_{\rm ex}(\tau)$ varies by orders of magnitude during pumping and it vanishes periodically, giving rise to discrete gate operations for each operation cycle (Fig. ED1). Superexchange gate operations can be represented on a two-particle Bloch sphere (Fig. 2E). The fermionic superexchange Hamiltonian $\hat{H}_{\rm ex}=J_{\rm ex}\hat{\sigma}_z/2$ induces a rotation around the z-axis by an angle $\varphi=\frac{1}{\hbar}\int_{-T/4}^{T/4}J_{\rm ex}(\tau)\,d\tau$, where $\hat{\sigma}_z$ is the third Pauli matrix. Precise control of φ enables the realisation of the entire family of partial swap gates, such as $\sqrt{\text{SWAP}}$ $(\varphi=\pi/2)$, SWAP $(\varphi=\pi)$, $\sqrt{\text{SWAP}}^{\dagger}$ $(\varphi=3\pi/2)$, and $(\text{SWAP})^2$ $(\varphi=2\pi)$, see also refs. [23, 30, 35]. Here we have simplified the gate action by considering only two opposite spins. However, since all three triplet states are degenerate, the realisation of the partial swap gates remains valid in the full two-particle Hilbert space, including $|\downarrow,\downarrow\rangle$ and $|\uparrow,\uparrow\rangle$ (Supplementary Materials). The entangling gate $\sqrt{\text{SWAP}}$, combined with single-qubit rotations [36], allows the construction of a universal gate set for quantum computation [37].

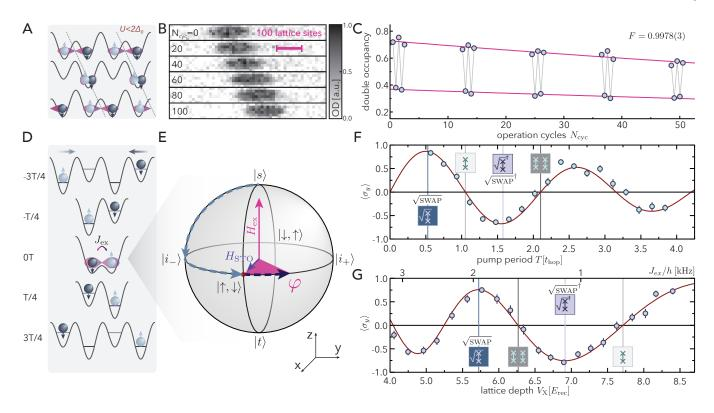


FIG. 2. Shuttle and gate operations enabled by topological pumping and controlled superexchange interactions. A, Illustration of shuttle operations for noninteracting spin singlets via topological pumping. B, In-situ absorption images of the atomic cloud during the shuttle operation for different numbers of operation cycles $N_{\rm cyc}$. C, Measured double occupancy as function of $N_{\rm cyc}$, including one pump reversal halfway. The low and high double occupancies correspond to the dimerised $(\Delta = 0)$ and staggered configurations $(\Delta = \Delta_0)$, respectively. The solid lines denote the respective exponential fits of the data in the two configurations, yielding an operation fidelity of F = 0.9978(3). D, Visualisation of the configurable gate operations achieved by controlling the superexchange interaction $J_{\rm ex}$ when two atoms meet during pumping. The example shows a SWAP gate. E, Two-particle Bloch sphere displaying the Hamiltonians $H_{\rm ex}$ and $H_{\rm STO}$. The remaining equatorial states are $|i_{-}\rangle = (|\downarrow,\uparrow\rangle - i|\uparrow,\downarrow\rangle)/\sqrt{2}$ and $|i_{+}\rangle = (|\downarrow,\uparrow\rangle + i|\uparrow,\downarrow\rangle)/\sqrt{2}$. The initialisation of the product state $|\uparrow,\downarrow\rangle$ is indicated by light dashed lines. The time evolution of the state under the superexchange Hamiltonian $H_{\rm ex}$ corresponds to a rotation around the z-axis by an angle φ (dashed purple line). Gate operations are controlled by adjusting φ , which is determined by measuring the projection of the final state onto the y-axis of the Bloch sphere (Supplementary Materials). We realise the gates as a function of the pump period T in units of the average tunneling over one period, t_{hop} (F), and as a function of the optical lattice depth $V_{\rm X}$ (G). The upper axis in G corresponds to the strength of $J_{\rm ex}$ in the dimerised configuration. The insets indicate the parameters used for the implementation of the respective gates. The error bars in C,F, and G correspond to the standard error for at least 9, 14, and 12 repetitions, respectively. The lines in $\mathbf{F}(\mathbf{G})$ are damped sinusoidal fits with respect to $T(J_{\rm ex})$.

The indistinguishable nature of the fermionic constituents enables two complimentary (but equivalent) interpretations of the action of two-particle gates. In the first interpretation, operations act on the spin- $\{\uparrow,\downarrow\}$ degrees of freedom and a SWAP gate can be understood as two atoms swapping their spin states. Strongly repulsive interactions prevent atoms from passing through each other, allowing individual atoms to be labelled in positional order, which could be used to construct a quantum circuit representation based on effectively distinguishable gubits. In the second, or 'motional', interpretation a SWAP operation exchanges the atoms' positions and atoms can become delocalised in the lattice through actions such as $\sqrt{\text{SWAP}}$, which is relevant for fermionic quantum computing [38]. In contrast to atom shuttling in optical tweezers [39-41] or ion traps [42], topological pumping maintains motional ground-state coherence during transport.

In order to calibrate the gate operations and determine the rotation angle φ , we first prepare atom pairs in the product state $|\uparrow,\downarrow\rangle$. Next, we pump for one half period, realising one gate operation as shown in Fig. 2D (-T/4) to T/4, during which the state evolves on the equator of the two-particle Bloch sphere. Finally, we determine φ by measuring the projection of the resulting state along the y-axis of the Bloch sphere (Supplementary Materials). We present two different methods to engineer the gate operations. In Fig. 2F, we vary the pump period T to control the interaction duration. In Fig. 2G, we realise different gates by adjusting the lattice depth V_X and thus the superexchange coupling $J_{\rm ex}$. The insets indicate the parameters used for implementing the respective gates,

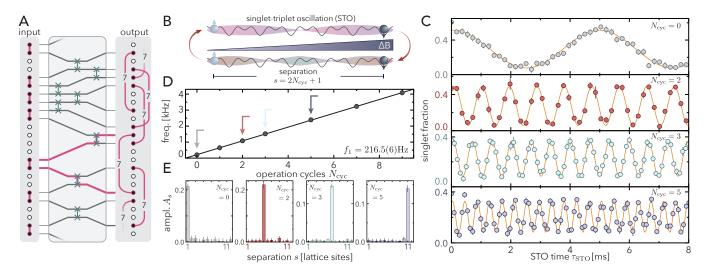


FIG. 3. Determining the separation between two entangled atoms with singlet-triplet oscillations (STOs). A, All-SWAP circuit of depth three $(N_{\rm cyc}=3)$, resulting in a separation of s=7 lattice sites. The magenta trace within the circuit illustrates the path of an exemplary spin singlet. B, Schematic of singlet-triplet oscillations of atoms split by multiple lattice sites. A magnetic gradient ΔB lifts the degeneracy between $|\downarrow,\uparrow\rangle$ and $|\uparrow,\downarrow\rangle$ states, leading to an oscillation between the singlet and triplet states. The oscillation frequency is proportional to the separation $s=2N_{\rm cyc}+1$. C, Measurement of the STO frequency for different numbers of operation cycles $N_{\rm cyc}=0,2,3$, and 5 (from top to bottom) with SWAP gates, corresponding to separations up to 11 sites. The orange lines denote sinusoidal fits to the data and the error bars are the standard error for 3-6 repetitions. D, STO frequencies as a function of the number of operation cycles $N_{\rm cyc}$. The coloured arrows point to the respective time traces in C. Time traces for $N_{\rm cyc}=1,7$, and 9 are plotted in Fig. ED6. The solid black line is a proportional fit to the data, used to determine the STO base frequency f_1 . The error bars, representing the uncertainty of the sinusoidal fit, are smaller than the data points. E, Distribution of frequency components, corresponding to different values of atom separation s. These distributions are evaluated by applying a twelve-frequency sinusoidal fit to the four time traces in C with frequencies $s \times f_1$ up to s=12. The amplitudes A_s of the respective components are plotted as function of s, where error bars denote the amplitude uncertainty of the fit.

determined from the fitted curves shown in solid red lines.

With full control over shuttle and gate operations, we are able to compile quantum circuits with the aim of transporting, splitting, and connecting singlet pairs within the lattice. The first circuit we realise consists solely of SWAP gates, which can be envisioned as two atoms exchanging positions or passing through each other, which is useful for controlling connectivity. As a result, the output state consists of interwoven singlet pairs, each separated by $s = 2N_{\text{cyc}} + 1$ lattice sites, where $N_{\rm cyc}$ is the circuit depth (i.e. the number of operation cycles). In Fig. 3A, we show an exemplary circuit of depth $N_{\rm cvc} = 3$, outputting singlet pairs separated by 7 sites. To measure the separation between two entangled atoms from an initial singlet pair, we employ singlet-triplet oscillations (STOs). In short, a magnetic gradient ΔB is applied for a specified time $\tau_{\rm STO}$ which causes an energy offset $\Delta_{\uparrow\downarrow} \propto \Delta B \times s$ between the states $|\downarrow,\uparrow\rangle$ and $|\uparrow,\downarrow\rangle$, corresponding to the Hamiltonian $\hat{H}_{STO} = \Delta_{\uparrow\downarrow}\hat{\sigma}_x/2$ on the two-particle Bloch sphere (Fig. 2E), where $\hat{\sigma}_x$ is the first Pauli matrix. The oscillation frequency $\Delta_{\uparrow\downarrow}/h$ between singlet and triplet states thus reveals the atom separation s (Fig. 3B). After the STO, we reverse the pump to bring the entangled pairs back together for detection. This sequence can be viewed as a many-particle interferometer.

In Fig. 3C, we present STOs for increasing circuit depths up to $N_{\text{cyc}} = 5$, corresponding to increasing atom separations s. We determine the oscillation frequency by fitting a sinusoidal curve to each time trace. The results are shown in Fig. 3D, along with additional data up to s = 19 sites, whose corresponding time traces are plotted in Fig. ED6. All measurements in Fig. 3C and Fig. ED6 are performed under the same gradient ΔB , whereas a reduction in contrast as function of s is attributed to fluctuating lattice depths and resulting deviations from perfect SWAP operations. A proportional fit of the data yields a slope of $f_1 = 216.5(6)$ Hz, which gives the STO base frequency corresponding to entangled pairs on adjacent lattice sites. Pairs separated by s sites thus exhibit STOs at a frequency of $s \times f_1$. We then map the time trace to the distribution of separations s by calculating the Fourier spectrum of the time trace. Given that s must be an integer in lattice systems, we apply a multi-frequency sinusoidal fit $F_{\text{singlet}}(\tau) = \sum_{s} A_{s} \sin(2\pi s f_{1} \tau + \theta_{s})$ with a global damping and offset. The amplitude A_s is then proportional to the fraction of singlet pairs separated by a certain distance s. The dominating peaks in Fig. 3E, shown up to 11 lattice sites $(N_{\text{cyc}} = 5)$, demonstrate the ability to coherently split fermionic singlet pairs by programmable distances.

We now turn to more complex quantum circuits to

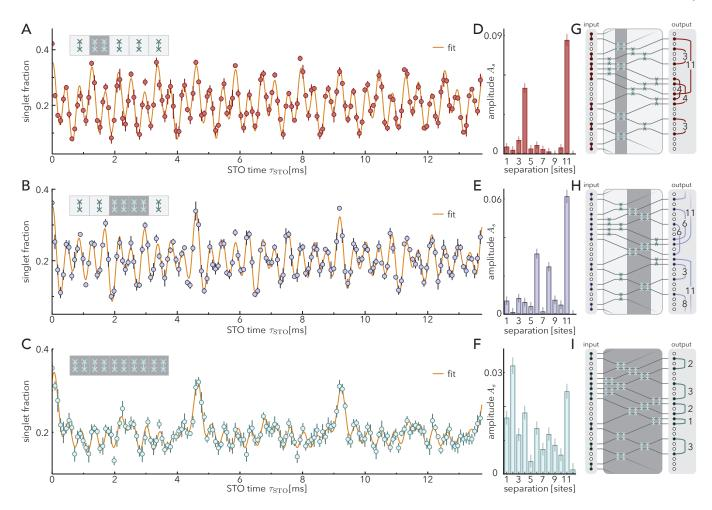


FIG. 4. Quantum states generated by configurable gate sequences exhibiting multi-frequency singlet-triplet oscillations. A-C, Singlet fraction as a function of STO time (τ_{STO}) after a total of five operation cycles, each containing one (A), two (B), or all (C) $(\text{SWAP})^2$ gates, while all remaining gates are SWAP gates. The order of the respective gates is visualised in the insets. The orange lines represent twelve-frequency sinusoidal fits of the data with a base frequency of $f'_1 = 218(1) \,\text{Hz}$. The error bars denote the standard error for at least 3 (A, B) or 6 (C) experimental repetitions, respectively. D-F, Amplitudes A_s of the corresponding fits, directly revealing spin singlets separated by different distances. The error bars correspond to the uncertainty of the fit. G-I, Circuit representations of the gate sequences implemented in A-C.

connect and recombine many different singlets at various distances via combinations of SWAP and $(SWAP)^2$ gates. A $(SWAP)^2$ gate does not alter the spin states when two atoms meet and can thus be considered a reflection, leading to intricate STO waveforms and a non-trivial distribution of singlet pairs. In Fig. 4, we present the measured STOs of three different circuits with constant circuit depth $(N_{\text{cyc}} = 5)$. In the first example, we insert a single parallel $(SWAP)^2$ operation at the second position of an otherwise purely SWAP sequence, leading to the emergence of multiple frequency components in the STO signal (Fig. 4A). We analyse the time trace analogously to Fig. 3E, using an independently calibrated base frequency of $f_1' = 218(1) \,\mathrm{Hz}$. The resulting amplitudes A_s , representing the proportion of singlet pairs separated by s lattice sites, are shown in Fig. 4D. We also apply a fast Fourier transform to the time trace (Fig. ED6), which agrees with the fit. A significant contribution at

s=4, in addition to $s=2\times 5+1=11$ lattice sites, can be understood as follows. During the initial operation cycle, two atoms originating from a singlet pair are separated by $2 \times 1 + 1 = 3$ lattice sites while in the second operation cycle, one atom can be reflected while the other continues moving, resulting in a total separation of 3 + 1 = 4 sites. From then on, the two atoms shift in the same direction and their separation remains constant. If both atoms originating from a singlet pair are reflected in the second operation cycle, they will be shuttled in opposite directions during the next three cycles, resulting in a separation of $|3-2\times 3|=3$ lattice sites. This scenario is considerably less probable, in agreement with the low measured value at s=3. Both scenarios can be identified with trajectories in the circuit diagram shown in Fig. 4G. The occurrence count of specific distances in the schematic (output) does not directly reflect the amplitudes A_s since the input state of the circuit is randomly initialised for every experimental realisation. While STOs have been also observed on neighbouring lattice sites with SU(N) fermions [33], in our experiment the occurrence of multiple frequencies is a direct consequence of the distribution of spatially separated singlet pairs.

Changing the gate composition of quantum circuits leads to additional contributions to the multi-frequency STOs. For instance, Fig. 4B shows the time trace for a situation with two parallel (SWAP)² gates, at the third and fourth position in the sequence. The process involving a single reflection at $N_{\rm cvc} = 3$ or 4 results in two major contributions to the STO signal, corresponding to s=6 and s=8 lattice sites. The process involving multiple reflections gives rise to signals at s = 1, 3, 4, etc. In addition, we implement a quantum circuit consisting solely of (SWAP)² gates. In this configuration, neighbouring singlets are constraining each other, generally resulting in small separations. The time trace (Fig. 4C) and the fitted amplitudes A_s (Fig. 4F) confirm that the multifrequency STO is dominated by low-frequency components, corresponding to small values of s. The remaining fraction of singlets separated by s = 11 lattice sites can be attributed to low-density regions near the edges of the system and imperfections in the gate operations. The striking revival feature in the all-(SWAP)² time trace (Fig. 4C) shows the harmonicity of the frequencies and their phase coherence. Considering that the signal is contributed by more than ten thousand individual entangled pairs, such phase coherence highlights the potential of topological pumping for scaling up quantum circuits.

In conclusion, we have experimentally achieved highfidelity shuttle operations of fermionic spin singlets using topological pumping in an optical lattice. Both motional ground-state coherence and the entanglement in the spin sector remain preserved during pumping, enabling us to transport entangled atoms together or separate them by tens of lattice sites. Utilising superexchange interactions, we further realise two-qubit $(SWAP)^{\alpha}$ gates, facilitating programmable quantum circuits and connecting distant singlet pairs. Compared to other platforms targeting universal quantum computation, neutral atoms in lattices have a natural advantage in terms of power utilisation, atomic qubit density, scalability, and the ability to perform parallel operations. By improving the connectivity in optical lattices using topological pumping, our work opens up new possibilities for quantum information processing based on atoms and molecules. This includes applications in fermionic quantum computing [38, 43], symmetry-protected operations [44, 45], singlet-triplet qubits [46], as well as computing based on quantum walks [10, 47].

ACKNOWLEDGEMENTS

We would like to thank Alex Baumgärtner and Peter Zoller for comments on a previous version of the manuscript. We thank Alexander Frank for assistance with electronics equipment. We acknowledge funding by the Swiss National Science Foundation (Grant No. 200020_212168, Advanced grant TMAG-2_209376, as well as Holograph UeM019-5.1), as well as Quantera dynamite PCI2022 132919.

A. D. Ludlow, M. M. Boyd, J. Ye, E. Peik, and P. Schmidt, Optical atomic clocks, Reviews of Modern Physics 87, 637 (2015).

^[2] A. J. Daley, I. Bloch, C. Kokail, S. Flannigan, N. Pearson, M. Troyer, and P. Zoller, Practical quantum advantage in quantum simulation, Nature 607, 667 (2022).

^[3] T. Hartke, B. Oreg, N. Jia, and M. Zwierlein, Quantum register of fermion pairs, Nature **601**, 537 (2022).

^[4] D. Jaksch, H.-J. Briegel, J. I. Cirac, C. W. Gardiner, and P. Zoller, Entanglement of Atoms via Cold Controlled Collisions, Physical Review Letters 82, 1975 (1999).

^[5] A. J. Daley, M. M. Boyd, J. Ye, and P. Zoller, Quantum Computing with Alkaline-Earth-Metal Atoms, Physical Review Letters 101, 170504 (2008).

^[6] O. Mandel, M. Greiner, A. Widera, T. Rom, T. W. Hänsch, and I. Bloch, Controlled collisions for multiparticle entanglement of optically trapped atoms, Nature 425, 937 (2003).

^[7] A. Steffen, A. Alberti, W. Alt, N. Belmechri, S. Hild, M. Karski, A. Widera, and D. Meschede, Digital atom interferometer with single particle control on a discretized space-time geometry, Proceedings of the National Academy of Sciences 109, 9770 (2012).

^[8] C. Robens, J. Zopes, W. Alt, S. Brakhane, D. Meschede, and A. Alberti, Low-Entropy States of Neutral Atoms in Polarization-Synthesized Optical Lattices, Physical Review Letters 118, 065302 (2017).

^[9] A. Kumar, T.-Y. Wu, F. Giraldo, and D. S. Weiss, Sorting ultracold atoms in a three-dimensional optical lattice in a realization of Maxwell's demon, Nature 561, 83 (2018).

^[10] A. W. Young, S. Geller, W. J. Eckner, N. Schine, S. Glancy, E. Knill, and A. M. Kaufman, An atomic boson sampler, Nature 629, 311 (2024).

^[11] P. Scholl, A. L. Shaw, R. Finkelstein, R. B.-S. Tsai, J. Choi, and M. Endres, Erasure-cooling, control, and hyper-entanglement of motion in optical tweezers (2023), arXiv:2311.15580 [cond-mat, physics:physics, physics:quant-ph].

^[12] M. A. Norcia, H. Kim, W. B. Cairncross, M. Stone, A. Ryou, M. Jaffe, M. O. Brown, K. Barnes, P. Battaglino, T. C. Bohdanowicz, A. Brown, K. Cassella, C.-A. Chen, R. Coxe, D. Crow, J. Epstein, C. Griger, E. Halperin, F. Hummel, A. M. W. Jones, J. M. Kindem, J. King, K. Kotru, J. Lauigan, M. Li, M. Lu, E. Megidish, J. Marjanovic, M. Mc-Donald, T. Mittiga, J. A. Muniz, S. Narayanaswami,

- C. Nishiguchi, T. Paule, K. A. Pawlak, L. S. Peng, K. L. Pudenz, D. Rodríguez Pérez, A. Smull, D. Stack, M. Urbanek, R. J. M. Van De Veerdonk, Z. Vendeiro, L. Wadleigh, T. Wilkason, T.-Y. Wu, X. Xie, E. Zalys-Geller, X. Zhang, and B. J. Bloom, Iterative Assembly of 171 Yb Atom Arrays with Cavity-Enhanced Optical Lattices, PRX Quantum 5, 030316 (2024).
- [13] F. Gyger, M. Ammenwerth, R. Tao, H. Timme, S. Sni-girev, I. Bloch, and J. Zeiher, Continuous operation of large-scale atom arrays in optical lattices, Physical Review Research 6, 033104 (2024).
- [14] T. Oka and S. Kitamura, Floquet Engineering of Quantum Materials, Annual Review of Condensed Matter Physics 10, 387 (2019).
- [15] R. Citro and M. Aidelsburger, Thouless pumping and topology, Nature Reviews Physics 5, 87 (2023).
- [16] S. Nakajima, T. Tomita, S. Taie, T. Ichinose, H. Ozawa, L. Wang, M. Troyer, and Y. Takahashi, Topological Thouless pumping of ultracold fermions, Nature Physics 12, 296 (2016).
- [17] M. Lohse, C. Schweizer, O. Zilberberg, M. Aidelsburger, and I. Bloch, A Thouless quantum pump with ultracold bosonic atoms in an optical superlattice, Nature Physics 12, 350 (2016).
- [18] J. Koepsell, S. Hirthe, D. Bourgund, P. Sompet, J. Vijayan, G. Salomon, C. Gross, and I. Bloch, Robust Bilayer Charge Pumping for Spin- and Density-Resolved Quantum Gas Microscopy, Physical Review Letters 125, 010403 (2020).
- [19] J. Minguzzi, Z. Zhu, K. Sandholzer, A.-S. Walter, K. Viebahn, and T. Esslinger, Topological Pumping in a Floquet-Bloch Band, Physical Review Letters 129, 053201 (2022).
- [20] S. Trotzky, P. Cheinet, S. Fölling, M. Feld, U. Schnorrberger, A. M. Rey, A. Polkovnikov, E. A. Demler, M. D. Lukin, and I. Bloch, Time-resolved observation and control of superexchange interactions with ultracold atoms in optical lattices, Science 319, 295 (2008).
- [21] D. Greif, T. Uehlinger, G. Jotzu, L. Tarruell, and T. Esslinger, Short-Range Quantum Magnetism of Ultracold Fermions in an Optical Lattice, Science 340, 1307 (2013).
- [22] H.-N. Dai, B. Yang, A. Reingruber, X.-F. Xu, X. Jiang, Y.-A. Chen, Z.-S. Yuan, and J.-W. Pan, Generation and detection of atomic spin entanglement in optical lattices, Nature Physics 12, 783 (2016).
- [23] W.-Y. Zhang, M.-G. He, H. Sun, Y.-G. Zheng, Y. Liu, A. Luo, H.-Y. Wang, Z.-H. Zhu, P.-Y. Qiu, Y.-C. Shen, X.-K. Wang, W. Lin, S.-T. Yu, B.-C. Li, B. Xiao, M.-D. Li, Y.-M. Yang, X. Jiang, H.-N. Dai, Y. Zhou, X. Ma, Z.-S. Yuan, and J.-W. Pan, Scalable Multipartite Entanglement Created by Spin Exchange in an Optical Lattice, Physical Review Letters 131, 073401 (2023).
- [24] P. Barmettler, A. M. Rey, E. Demler, M. D. Lukin, I. Bloch, and V. Gritsev, Quantum many-body dynamics of coupled double-well superlattices, Physical Review A 78, 012330 (2008).
- [25] B. Vaucher, A. Nunnenkamp, and D. Jaksch, Creation of resilient entangled states and a resource for measurement-based quantum computation with optical superlattices, New Journal of Physics 10, 023005 (2008).
- [26] A.-S. Walter, Z. Zhu, M. Gächter, J. Minguzzi, S. Roschinski, K. Sandholzer, K. Viebahn, and T. Esslinger, Quantization and its breakdown in a Hub-

- bard-Thouless pump, Nature Physics 19, 1471 (2023).
- [27] Z. Zhu, M. Gächter, A.-S. Walter, K. Viebahn, and T. Esslinger, Reversal of quantized Hall drifts at noninteracting and interacting topological boundaries, Science 384, 317 (2024).
- [28] K. Viebahn, A.-S. Walter, E. Bertok, Z. Zhu, M. Gächter, A. A. Aligia, F. Heidrich-Meisner, and T. Esslinger, Interactions Enable Thouless Pumping in a Nonsliding Lattice, Physical Review X 14, 021049 (2024).
- [29] D. Kielpinski, V. Meyer, M. A. Rowe, C. A. Sackett, W. M. Itano, C. Monroe, and D. J. Wineland, A Decoherence-Free Quantum Memory Using Trapped Ions, Science 291, 1013 (2001).
- [30] M. Anderlini, P. J. Lee, B. L. Brown, J. Sebby-Strabley, W. D. Phillips, and J. V. Porto, Controlled exchange interaction between pairs of neutral atoms in an optical lattice, Nature 448, 452 (2007).
- [31] A. M. Kaufman, B. J. Lester, M. Foss-Feig, M. L. Wall, A. M. Rey, and C. A. Regal, Entangling two transportable neutral atoms via local spin exchange, Nature 527, 208 (2015).
- [32] S. Trotzky, Y.-A. Chen, U. Schnorrberger, P. Cheinet, and I. Bloch, Controlling and Detecting Spin Correlations of Ultracold Atoms in Optical Lattices, Physical Review Letters 105, 265303 (2010).
- [33] S. Taie, E. Ibarra-García-Padilla, N. Nishizawa, Y. Takasu, Y. Kuno, H.-T. Wei, R. T. Scalettar, K. R. A. Hazzard, and Y. Takahashi, Observation of antiferromagnetic correlations in an ultracold SU(N) Hubbard model, Nature Physics 18, 1356 (2022).
- [34] L.-M. Duan, E. Demler, and M. D. Lukin, Controlling Spin Exchange Interactions of Ultracold Atoms in Optical Lattices, Physical Review Letters 91, 090402 (2003).
- [35] A. Impertro, S. Karch, J. F. Wienand, S. Huh, C. Schweizer, I. Bloch, and M. Aidelsburger, Local Readout and Control of Current and Kinetic Energy Operators in Optical Lattices, Physical Review Letters 133, 063401 (2024).
- [36] C. Weitenberg, M. Endres, J. F. Sherson, M. Cheneau, P. Schauß, T. Fukuhara, I. Bloch, and S. Kuhr, Singlespin addressing in an atomic Mott insulator, Nature 471, 319 (2011).
- [37] D. Loss and D. P. DiVincenzo, Quantum computation with quantum dots, Physical Review A 57, 120 (1998).
- [38] S. B. Bravyi and A. Y. Kitaev, Fermionic Quantum Computation, Annals of Physics 298, 210 (2002).
- [39] J. Beugnon, C. Tuchendler, H. Marion, A. Gaëtan, Y. Miroshnychenko, Y. R. P. Sortais, A. M. Lance, M. P. A. Jones, G. Messin, A. Browaeys, and P. Grangier, Two-dimensional transport and transfer of a single atomic qubit in optical tweezers, Nature Physics 3, 696 (2007).
- [40] T. M. Graham, Y. Song, J. Scott, C. Poole, L. Phuttitarn, K. Jooya, P. Eichler, X. Jiang, A. Marra, B. Grinkemeyer, M. Kwon, M. Ebert, J. Cherek, M. T. Lichtman, M. Gillette, J. Gilbert, D. Bowman, T. Ballance, C. Campbell, E. D. Dahl, O. Crawford, N. S. Blunt, B. Rogers, T. Noel, and M. Saffman, Multi-qubit entanglement and algorithms on a neutral-atom quantum computer, Nature 604, 457 (2022).
- [41] D. Bluvstein, S. J. Evered, A. A. Geim, S. H. Li, H. Zhou, T. Manovitz, S. Ebadi, M. Cain, M. Kalinowski, D. Hangleiter, J. P. Bonilla Ataides, N. Maskara, I. Cong, X. Gao, P. Sales Rodriguez, T. Karolyshyn,

- G. Semeghini, M. J. Gullans, M. Greiner, V. Vuletić, and M. D. Lukin, Logical quantum processor based on reconfigurable atom arrays, Nature **626**, 58 (2023).
- [42] S. Moses, C. Baldwin, M. Allman, R. Ancona, L. Ascarrunz, C. Barnes, J. Bartolotta, B. Bjork, P. Blanchard, M. Bohn, J. Bohnet, N. Brown, N. Burdick, W. Burton, S. Campbell, J. Campora, C. Carron, J. Chambers, J. Chan, Y. Chen, A. Chernoguzov, E. Chertkov, J. Colina, J. Curtis, R. Daniel, M. DeCross, D. Deen, C. Delaney, J. Dreiling, C. Ertsgaard, J. Esposito, B. Estey, M. Fabrikant, C. Figgatt, C. Foltz, M. Foss-Feig, D. Francois, J. Gaebler, T. Gatterman, C. Gilbreth, J. Giles, E. Glynn, A. Hall, A. Hankin, A. Hansen, D. Hayes, B. Higashi, I. Hoffman, B. Horning, J. Hout, R. Jacobs, J. Johansen, L. Jones, J. Karcz, T. Klein, P. Lauria, P. Lee, D. Liefer, S. Lu, D. Lucchetti, C. Lytle, A. Malm, M. Matheny, B. Mathewson, K. Mayer, D. Miller, M. Mills, B. Neyenhuis, L. Nugent, S. Olson, J. Parks, G. Price, Z. Price, M. Pugh, A. Ransford, A. Reed, C. Roman, M. Rowe, C. Ryan-Anderson, S. Sanders, J. Sedlacek, P. Shevchuk, P. Siegfried, T. Skripka, B. Spaun, R. Sprenkle, R. Stutz, M. Swallows, R. Tobey, A. Tran, T. Tran, E. Vogt, C. Volin, J. Walker, A. Zolot, and J. Pino, A Race-Track Trapped-Ion Quantum Processor, Physical Review X 13, 041052 (2023).
- [43] D. González-Cuadra, D. Bluvstein, M. Kalinowski, R. Kaubruegger, N. Maskara, P. Naldesi, T. V. Zache, A. M. Kaufman, M. D. Lukin, H. Pichler, B. Vermersch, J. Ye, and P. Zoller, Fermionic quantum processing with programmable neutral atom arrays, Proceedings of the National Academy of Sciences 120, e2304294120 (2023).
- [44] M. H. Freedman, M. B. Hastings, and M. S. Zini, Symmetry Protected Quantum Computation, Quantum 5, 554 (2021), arXiv:2105.04649 [quant-ph].
- [45] T. Rudolph and S. S. Virmani, The two-qubit singlet/triplet measurement is universal for quantum computing given only maximally-mixed initial states, Nature Communications 14, 7800 (2023).
- [46] J. R. Petta, A. C. Johnson, J. M. Taylor, E. A. Laird, A. Yacoby, M. D. Lukin, C. M. Marcus, M. P. Hanson, and A. C. Gossard, Coherent Manipulation of Coupled Electron Spins in Semiconductor Quantum Dots, Science 309, 2180 (2005).
- [47] A. M. Childs, D. Gosset, and Z. Webb, Universal Computation by Multiparticle Quantum Walk, Science 339, 791 (2013).
- [48] T. Busch, B.-G. Englert, K. Rzażewski, and M. Wilkens, Two Cold Atoms in a Harmonic Trap, Foundations of Physics 28, 549 (1998).

SUPPLEMENTARY MATERIALS

Superlattice potential

The time-dependent optical lattice potential is given by

$$V(x, y, z, \tau) =$$

$$-V_{X} \cos^{2}(kx + \theta/2)$$

$$-V_{Xint} \cos^{2}(kx)$$

$$-V_{Y} \cos^{2}(ky)$$

$$-V_{Z} \cos^{2}(kz)$$

$$-\sqrt{V_{Xint} V_{Z}} \cos(kz) \cos(kx + \varphi_{SL}(\tau))$$

$$-I_{XZ} \sqrt{V_{Xint} V_{Z}} \cos(kz) \cos(kx - \varphi_{SL}(\tau)),$$

$$(1)$$

where $k=2\pi/\lambda$, $\lambda=1064\,\mathrm{nm}$ and the imbalance factor is given by $I_{\mathrm{XZ}}=0.777(3)$. The lattice depths V_{X} , V_{Xint} , V_{Y} and V_{Z} are listed in Table ED1 in units of the recoil energy $E_{\mathrm{rec}}=h^2/2m\lambda^2$, where m is the atomic mass. In our experiments, the lattice depth along the y- and z-directions is sufficiently large to effectively freeze the dynamics in these two directions. The resulting potential creates a superlattice structure along the x-direction, characterised by staggered tunnellings $t_x(\tau)$ and $t_x'(\tau)$, as well as a staggered site offset $\Delta(\tau)$ (Fig. ED1a). A simple linear ramp of the superlattice phase φ_{SL} , imprinted via an acousto-optic modulator, leads to a periodic modulation of the model parameters with a period T (Fig. ED1b).

Topological pumping

The periodic modulation of the lattice potential can be considered as a static 'short' lattice with a moving 'long' lattice, describing a Thouless pump [15] (Fig. ED1a). Compared to its classical counterpart, the quantum nature of the Thouless pump is manifested in its directional dependence of the motional states. In a band-structure picture, the pump in a bipartite one-dimensional lattice potential features two topologically distinct bands. The topological properties of these bands are characterised by Chern numbers. These numbers are derived by mapping the space- and time-periodic Hamiltonian onto a time-independent 2D Harper-Hofstadter-Hatsugai (HHH) model, which incorporates both a real and a synthetic dimension. The two lowest bands of the HHH model have Chern numbers $C = \pm 1$ giving rise to quantised transport of two lattice sites per period in opposite directions [14, 27].

In contrast to bichromatic setups of topological pumps [16–18], the depth of the 'moving' lattice in our case is also periodically modulated. This modulation occurs automatically due to the time dependence of the two terms proportional to $\sqrt{V_{\rm Xint}V_{\rm Z}}$ in Eq. 1 and requires no change in laser intensities. The modulation ensures a

smoother time evolution of the topological bandgap and it increases the duration of the superexchange interaction (width of the feature in Fig. ED1c).

Realisation of $(SWAP)^{\alpha}$ gates

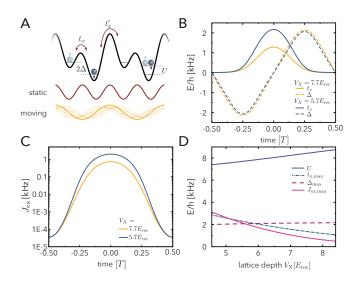


FIG. ED1. Optical lattice potential and resulting Hamiltonian parameters. A, The superposition of a short, static (shown as red) and a long, moving (shown as yellow) lattice creates the bipartite superlattice potential (black) with tunnellings t_x , t'_x , and site-offset Δ . The lattice is formed of a single laser wavelength $\lambda = 1064\,\mathrm{nm}$ and the colours merely illustrate the two main contributions to the pumping lattice. Double occupancies are suppressed due to a large repulsive on-site energy $U > 2\Delta_0$. B, Dependence of tunnelling t_x and site-offset Δ variations within one pump cycle for two different lattice depths $V_{\rm X}=\{5.7,7.7\}E_{\rm rec}.$ The tunneling t_x' is omitted for simplicity, as $t_x' = t_x(\tau + T/2)$. C, Calculated superexchange energy $J_{\rm ex}$ as a function of time within one pump cycle for two different lattice depths $V_{\rm X}$. The superexchange energy $J_{\rm ex}$ is negligible in the staggered lattice configuration $(\pm 0.25T)$ due to large Δ and small t_x . It takes on larger values when entering and exiting the balanced double-well configuration ($\Delta = 0$). D, Maximum tunnelling t_x , site-offset energy Δ , interaction strength U, and resulting maximum of $J_{\rm ex}$ as a function of lattice depth $V_{\rm X}$.

We model two particles meeting in a unit cell by considering a double-well with sites labelled by L and R. With Hubbard interactions U, the corresponding Hamiltonian is given by

$$\hat{H}_{\rm DW} = -t_x \sum_{\sigma = \uparrow, \downarrow} \left[(\hat{c}_{\rm L\sigma}^{\dagger} \hat{c}_{\rm R\sigma} + \text{h.c.}) + \Delta \left(\hat{n}_{\rm L\sigma} - \hat{n}_{\rm R\sigma} \right) \right] + \sum_{\alpha = \rm L, R} U \hat{n}_{\alpha \uparrow} \hat{n}_{\alpha \downarrow},$$
(2)

where $\hat{c}_{\alpha,\sigma}^{(\dagger)}$ is the fermionic annihilation (creation) on site $\alpha = L, R$ with spin $\sigma = \uparrow, \downarrow$ and $n_{\alpha\sigma} = c_{\alpha\sigma}^{\dagger} c_{\alpha\sigma}$. We write

$V_{\rm X}[E_{ m rec}]$	$V_{ m Xint}[E_{ m rec}]$	$V_{\rm Y}[E_{ m rec}]$	$V_{\rm Z}[E_{\rm rec}]$
7.539(5)	0.256(1)	32.35(2)	29.42(3)
7.484(2)	0.2521(7)	27.047(2)	27.191(3)
$4.555(8), \ldots, 8.40(1)$	0.2500(4)	26.988(2)	27.50(2)
7.603(5)	0.261(2)	27.02(2)	27.03(2)
6.012(5), 7.484(9)	0.249(2)	27.05(1)	27.20(1)
	$7.539(5) 7.484(2) 4.555(8), \dots, 8.40(1)$	$\begin{array}{ccc} 7.539(5) & 0.256(1) \\ 7.484(2) & 0.2521(7) \\ 4.555(8), \dots, 8.40(1) & 0.2500(4) \\ 7.603(5) & 0.261(2) \end{array}$	$\begin{array}{cccc} 7.539(5) & 0.256(1) & 32.35(2) \\ 7.484(2) & 0.2521(7) & 27.047(2) \\ 4.555(8), \dots, 8.40(1) & 0.2500(4) & 26.988(2) \\ 7.603(5) & 0.261(2) & 27.02(2) \end{array}$

TABLE ED1. Lattice depths used in the experiment. In Fig. 2g, V_X was scanned over the range indicated in the table. For Fig. 4, the two values correspond to the lattice depth V_X used to realise the $(SWAP)^2$ and SWAP gates. The values in the brackets denote the respective standard errors.

 $|\sigma,\sigma'\rangle = \hat{c}_{L\sigma}^{\dagger}\hat{c}_{R\sigma'}^{\dagger}|0\rangle$. Since $|\uparrow,\uparrow\rangle$ and $|\downarrow,\downarrow\rangle$ both have energy zero and do not couple to any other states, we can write the Hamiltonian in the reduced Hilbert space spanned by $\{|\uparrow\downarrow,0\rangle,|\uparrow,\downarrow\rangle,|\downarrow,\uparrow\rangle,|0,\uparrow\downarrow\rangle\}$ as

$$\hat{H}_{DW} = \begin{pmatrix} U + 2\Delta & -t_x & t_x & 0 \\ -t_x & 0 & 0 & -t_x \\ t_x & 0 & 0 & t_x \\ 0 & -t_x & t_x & U - 2\Delta \end{pmatrix} . \tag{3}$$

In the limit $U \gg \Delta, t_x$, an effective low-energy Hamiltonian can be derived with a Schrieffer-Wolff transformation [34]. After projecting out the high-energy double occupancies $(|\uparrow\downarrow,0\rangle)$ and $|0,\uparrow\downarrow\rangle$, the Hamiltonian reads

$$\hat{H}_{\text{eff}} = \frac{1}{2} \begin{pmatrix} -J_{\text{ex}} & J_{\text{ex}} \\ J_{\text{ex}} & -J_{\text{ex}} \end{pmatrix}, \tag{4}$$

where the superexchange energy is given by

$$J_{\text{ex}} = \frac{4t_x^2}{U(1 - (2\Delta/U)^2)}.$$
 (5)

This Hamiltonian can also be written in 'Heisenberg' form $\hat{H}_{\mathrm{eff}} = J_{\mathrm{ex}} \left(\hat{\vec{S}}_{\mathrm{L}} \cdot \hat{\vec{S}}_{\mathrm{R}} - \frac{1}{4} \right)$, where $\hat{\vec{S}}_{\alpha} = \frac{\hbar}{2} \sum_{i,j} \hat{c}^{\dagger}_{\alpha i} \vec{\sigma}_{ij} \hat{c}_{\alpha j}$ is the spin operator on site α and $\vec{\sigma} = (\sigma_x, \sigma_y, \sigma_z)^T$ is the vector of Pauli operators. The time evolution operator in the Hilbert space spanned by $\{|\uparrow,\uparrow\rangle,|\uparrow,\downarrow\rangle,|\downarrow,\uparrow\rangle,|\downarrow,\downarrow\rangle\}$ takes the form

$$\hat{U}_{\alpha} = \begin{pmatrix} 1 & 0 & 0 & 0\\ 0 & (1 + e^{i\pi\alpha})/2 & (1 - e^{i\pi\alpha})/2 & 0\\ 0 & (1 - e^{i\pi\alpha})/2 & (1 + e^{i\pi\alpha})/2 & 0\\ 0 & 0 & 1 \end{pmatrix}, \tag{6}$$

realising a (SWAP) $^{\alpha}$ gate, where $\alpha = \frac{1}{\hbar \pi} \int_{\tau_{\rm start}}^{\tau_{\rm end}} J_{\rm ex}(\tau) \, d\tau$ [23]. Note that in our realisation, $t_x(\tau)$ and $\Delta(\tau)$ are periodically modulated (Fig. ED1b), as is $J_{\rm ex}(\tau)$. In the experiment we are not fully in the limit $U \gg \Delta, t_x$. We therefore use the energy difference of the two lowest eigenstates of the full double-well Hamiltonian (Eq. 3) for the calculation of superexchange energy, which is used for the upper x-axis in Fig. 2g. Fig. ED1c shows the resulting $J_{\rm ex}$. During the staggered lattice configuration ($\pm 0.25T$), $J_{\rm ex}$ is negligible and increases (decreases) by several orders of magnitude as the balanced double-well configuration is entered (exited). Finally, Fig. ED1d shows the

Hubbard U, the maximum of Δ and t_x , and the resulting maximum of $J_{\rm ex}$ during a pump cycle as a function of lattice depth $V_{\rm x}$.

Singlet preparation

We load an evaporatively cooled, balanced spin mixture of fermionic potassium-40 atoms in the magnetic states F=9/2, $m_F=\{-9/2,-7/2\}$ into a crossed dipole trap and further evaporatively cool it, yielding $5.3(2)\times 10^4$ atoms at a temperature of 0.102(6) times the Fermi temperature.

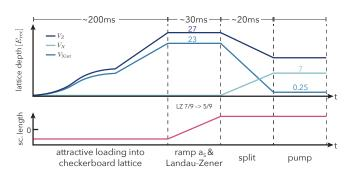


FIG. ED2. Experimental sequence for singlet state preparation. Loading scheme to prepare strongly interacting spin singlets on a double well. First, the lattice $(V_{\rm X}, V_{\rm Z})$ is adjusted to an intermediate strength with a spline-shaped intensity ramp with attractive interactions to maximise the fraction of atoms in doubly occupied unit cells. Then, the lattice powers are increased to their maximum values and held while the scattering length is adjusted to positive values. In the last step, the checkerboard pattern is split into a double-well configuration with an enhanced fraction of spin singlets by ramps of $V_{\rm X}, V_{\rm Xint}$ and $V_{\rm Z}$, respectively.

The experimental sequence to achieve a high fraction of doubly occupied unit cells with two atoms in the spin singlet configuration is shown in Fig. ED2. First, we use the Feshbach resonance at 201.1 G to tune the swave interactions between atoms in the -9/2 and -7/2 sublevels to be strongly attractive. The atoms are then loaded into a shallow chequerboard lattice over 200 ms and subsequently into a deep chequerboard lattice over 10 ms, resulting in a high fraction of paired atoms in the

-9/2 and -7/2 sublevels [26]. To achieve strongly repulsive interactions, we transfer the -7/2 population to the -5/2 sublevel using a Landau-Zener sweep and adjust the magnetic field to reach the target scattering length. Finally, by ramping down $V_{\rm X}$ and ramping up $V_{\rm Xint}$, the chequerboard lattice is split, resulting in between 60% and 75% of doubly occupied unit cells in the spin singlet configuration.

Product state preparation

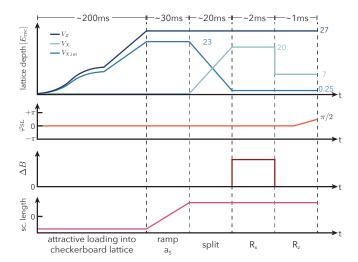


FIG. ED3. Experimental sequence for product state preparation. To initialise a product state, we follow the conventional singlet preparation procedure until the splitting is performed. Here, in contrast to the singlet preparation, we ramp $V_{\rm X}$ to a higher value of 20 $E_{\rm rec}$ and subsequently apply a magnetic field gradient ΔB to perform a $\pi/2$ rotation R_x around the x-axis on the two-particle Bloch sphere, obtaining the $|i_+\rangle$ state (see Fig 2e). Then, the lattice depth $V_{\rm X}$ is lowered and the pump is operated for a quarter pump cycle T/4, which in combination performs the rotation R_z on the equator of the Bloch sphere to the desired target state $|\downarrow,\uparrow\rangle$, if the delay between both the pump and the lattice ramp are carefully chosen.

The loading sequence for the product state $|\downarrow,\uparrow\rangle$ is shown in Fig. ED3. We start by loading singlets into a deep double-well configuration with the same sequence as in the singlet state preparation, but ramping to different lattice potentials during the split. In this lattice, both tunnellings t_x and t'_x are negligible. Then we apply a magnetic field gradient ΔB , which causes a rotation around the x-axis on the two-particle Bloch sphere with singlet state $|s\rangle = (|\downarrow,\uparrow\rangle - |\uparrow,\downarrow\rangle)/\sqrt{2}$ on the north pole and triplet state $|t\rangle = (|\downarrow,\uparrow\rangle + |\uparrow,\downarrow\rangle)/\sqrt{2}$ on the south pole (Fig. 2d). To see this, we write the Hamiltonian in Eq. 4 in the $\{|s\rangle,|t\rangle\}$ basis, in which it takes the form

$$\hat{H}_{\text{eff}} = \frac{1}{2} \begin{pmatrix} J_{\text{ex}} & 0\\ 0 & -J_{\text{ex}} \end{pmatrix}. \tag{7}$$

The magnetic field gradient couples the $|s\rangle$ and the $|t\rangle$ states (singlet-triplet oscillation, STO),

$$\hat{H}_{\text{STO}} = \frac{1}{2} \begin{pmatrix} 0 & \Delta_{\uparrow\downarrow} \\ \Delta_{\uparrow\downarrow} & 0 \end{pmatrix} , \qquad (8)$$

where $\Delta_{\uparrow\downarrow}$ is the energy offset between $|\uparrow,\downarrow\rangle$ and $|\downarrow,\uparrow\rangle$ induced by the gradient. This can be rewritten as $\hat{H}_{\rm STO}=\Delta_{\uparrow\downarrow}\hat{\sigma}_x/2$, where $\hat{\sigma}_{x,z}$ are Pauli matrices. Therefore, a time evolution under this Hamiltonian in the frozen lattice configuration for a time $\tau=\frac{\hbar\pi}{2\Delta_{\uparrow\downarrow}}$ rotates the state vector to the equatorial state $|i_-\rangle=(|\downarrow,\uparrow\rangle-i|\uparrow,\downarrow\rangle)/\sqrt{2}$. We calibrate this duration in a separate measurement. After this rotation, we turn off the magnetic-field gradient, unfreeze the lattice by ramping down $V_{\rm X}$ and pump for a quarter pump-cycle, such that the integrated $J_{\rm ex}$ corresponds to a $\pi/2$ rotation around the z-axis of the Bloch sphere, arriving at the target state $|\uparrow,\downarrow\rangle$ in the staggered lattice configuration.

Experimental sequence

In Fig. ED4 we show the experimental sequence used for the STO measurements shown in Fig. 3, Fig. 4 and Fig. ED5. After state preparation, we start the pump by linearly ramping $\varphi_{\rm SL}$ with a positive slope $2\pi/T$. We tune the superexchange interaction $J_{\rm ex}$ by varying the lattice depth $V_{\rm X}$ between operation cycles, thereby implementing different gates. The pump is then halted in the staggered lattice configuration to perform the STO. The lattice dynamics is frozen by ramping up V_X and by applying a magnetic-field gradient ΔB for a certain time $\tau_{\rm STO}$. After turning off the magnetic-field gradient and unfreezing the lattice, we reverse the pump by ramping $\varphi_{\rm SL}$ with a slope $-2\pi/T$ for the same number of pump cycles to bring the atoms back to their initial position. We then measure the nearest-neighbour singlet fraction in the final state as a function of $\tau_{\rm STO}$. The last two steps (reversed pump and singlet detection) should be considered together as a detection scheme for longdistance correlation. The entire sequence can be understood as a many-body atom interferometer.

Detection of singlet fraction and double occupancy

To measure the fraction of spin singlets in a doubly occupied unit cell, we first freeze the dynamics by quenching into a deep simple cubic lattice with half the periodicity of the double wells within $100\,\mu s$. We clean the remaining double occupancies, which are suppressed by the strongly repulsive Hubbard interactions, by transferring all atoms in the -5/2 to the -3/2 state. When another atom in the -9/2 state is present, they will collide and leave the trap. After that, we transfer the remaining -3/2 population back to -7/2. Then, we merge adjacent sites

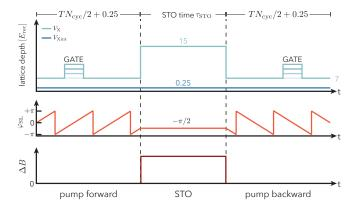


FIG. ED4. Experimental sequence for the STO detection scheme. After the singlet state preparation, we start the pump by ramping the superlattice phase $\varphi_{\rm SL}$. We can implement a given gate sequence by changing the lattice depth $V_{\rm X}$ for the duration of the gate. We proceed to stop the pump in the staggered lattice configuration, increase $V_{\rm X}$ to freeze the lattice dynamics, and perform STOs by applying a magnetic-field gradient ΔB for a variable amount of time $\tau_{\rm STO}$. After unfreezing the lattice, we reverse the pump for the same number of pump cycles and finally measure the singlet fraction as a function of $\tau_{\rm STO}$.

and ramp the Hubbard U to the attractive regime. Singlets form double occupancies in the lowest band, while the Pauli exclusion principle forces triplets to convert to one atom in the lowest band and one in the first excited band. This enables us to measure the fraction of singlets by detecting the double occupancies in the merged lattice. We sweep the magnetic field over the -7/2 and -9/2 Feshbach resonance then apply a Landau-Zener RF sweep. The interaction shift then causes only the -7/2population on doubly-occupied sites to be transferred to the -5/2 state. The Zeeman sublevels are then separated by applying a magnetic-field gradient and 8 ms time of flight [26]. To measure $\langle \hat{\sigma}_y \rangle$, we apply an additional STO corresponding to a $\pi/2$ and a $3\pi/2$ rotation about the x-axis of the two-particle Bloch sphere before merging. This converts the projection on the y-axis to the projection on the z-axis. We then determine $\langle \hat{\sigma}_u \rangle$ by calculating the difference in singlet fraction for the $\pi/2$ and $3\pi/2$ rotations, normalised by the initial fraction of doubly occupied unit cells.

In Fig. 2c we directly measure the double occupancies in the simple cubic lattice without cleaning and merging adjacent sites. The double occupancy measurement relies on an energy shift and a spectroscopic transfer into a third hyperfine state, conditioned on the presence of a second atom in the same orbital [48]. The double-occupancy detection is thus orbital-selective. To determine the shuttle operation fidelity for single atoms, we

calculate the average decay constant, β , from two exponential fits and convert it to a fidelity using the formula $F = \sqrt{e^{-1/\beta}}$. The square root arises because, in our detection scheme, the failure to shuttle only one atom in a singlet pair is treated as the complete loss of double occupancy, corresponding to two atoms.

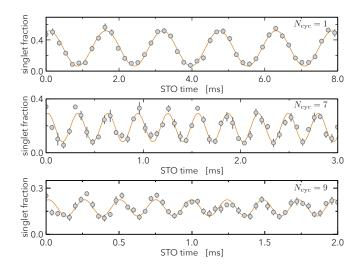


FIG. ED5. STO measurements for different number of operation cycles. Complementary time traces of the STOs presented in Fig. 3d of the main text. Here, singlets are pumped apart for different operation cycles $N_{\rm cyc}$ indicated by the insets. Larger separation ($s=2N_{\rm cyc}+1$ lattice sites) correspond to faster STOs.

Analysis of STO with multi-frequency fit and FFT

Since the energy difference under a homogeneous magnetic gradient between $|\uparrow,\downarrow\rangle$ and $|\downarrow,\uparrow\rangle$ states is linear in the separation of the atom pair, we expect the time-trace of the STO to be a superposition of sine-waves with frequencies sf_1 , where $s \in \mathbb{N}^+$ is the atom pair separation in number of lattice sites and f_1 is the base STO frequency at a distance of one lattice site. We use the fit function

$$F_{\text{singlet}}(\tau) = e^{-\Gamma \tau} \sum_{s=1}^{12} A_s \sin(2\pi s f_1 \tau + \theta_s)$$

$$+ F_0.$$
(9)

The fit parameters are Γ , A_s , θ_s and F_0 . We also calculate the Fast Fourier transform (FFT) of the time traces in Fig. 4 to validate our fit function. The FFT for different gate sequences can be seen in Fig. ED6. The dominant peaks are all at integer multiples of the base frequency f_1 , which justifies the choice of fit function.

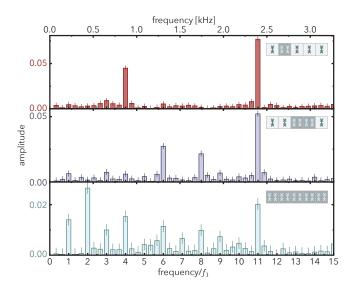


FIG. ED6. Fast Fourier transform of multi-frequency STOs for different gate configurations The gate sequence used in the measurement can be seen in the top right of each subplot and is identical to the measurements in Fig. 4a-c. The lower x-axis is given in frequency units normalised to the base frequency $f_1=218(1)\,\mathrm{Hz}$, which comes from a separate calibration measurement. The upper x-axis shows the bare frequency. The dominant frequency peaks appear at integer values of the base frequency due to the quantised displacement in the lattice.