How Many Lines to Paint the City: Exact Edge-Cover in Temporal Graphs

Argyrios Deligkas¹, Michelle Döring², Eduard Eiben¹, Tiger-Lily Goldsmith¹, George Skretas², Georg Tennigkeit²

¹Royal Holloway, University of London, Egham, United Kingdom

²Hasso Plattner Institute, University of Potsdam, Potsdam, Germany

argyrios. deligk as @rhul.ac.uk, michelle. doering @hpi.de, eduard.eiben @rhul.ac.uk, tiger-lily.goldsmith @rhul.ac.uk, tiger-lily.goldsmith

georgios.skretas@hpi.de, georg.tennigkeit@hpi.de

Abstract

Logistics and transportation networks require a large amount of resources to realise necessary connections between locations and minimizing these resources is a vital aspect of planning research. Since such networks have dynamic connections that are only available at specific times, intricate models are needed to portray them accurately. In this paper, we study the problem of minimizing the number of resources needed to realise a dynamic network, using the temporal graphs model. In a temporal graph, edges appear at specific points in time. Given a temporal graph and a natural number k, we ask whether we can cover every temporal edge exactly once using at most k temporal journeys; in a temporal journey consecutive edges have to adhere to the order of time. We conduct a thorough investigation of the complexity of the problem with respect to four dimensions: (a) whether the type of the temporal journey is a walk, a trail, or a path; (b) whether the chronological order of edges in the journey is strict or non-strict; (c) whether the temporal graph is directed or undirected; (d) whether the start and end points of each journey are given or not. We almost completely resolve the complexity of all these problems and provide dichotomies for each one of them with respect to k.

1 Introduction

Networks are fundamentally designed to enable the transportation of various "entities", ranging from people and physical goods to data and information. Achieving efficient transportation requires the deployment of vehicles and connections, which most often are of limited quantity. Consequently, optimizing the use of these resources presents a natural challenge in network planning and design. Take, for example, a train company that decided on optimal train connections to meet public demand. Next, the company has to decide on the number of trains to be deployed on a daily schedule to realize these connections effectively in order to maximize profit. This highlights the critical issue of how to allocate limited resources efficiently to meet operational goals while balancing cost and demand.

This issue is even more apparent in networks that are operated by multiple companies rather than a single authority. In such scenarios, each company independently sets its own desired connection times between the depots based on various and individual criteria like public service needs, profits, regulations and resource restrictions. Their main objective is to optimally ensure their own connections at the designated time. However, such decentralized planning often leads to suboptimal use of resources. This issue has been identified by the Supply Chain Management and Logistics industries, which have observed that "while logistics improvements may be difficult for each individual customer, they can be realized with collaborative operation among multiple customers"¹.

To illustrate, consider a scenario where company X wants to operate a line between points A and B at 08:00, and from point B to A at 20:00, where each connection takes one hour. Company Y wants to operate a line between points B and C at 09:00, and from point C to B at 17:00, also with each connection taking one hour. Independently, both companies require one vehicle each to operate their respective lines. However, if they collaborated, they could share a vehicle for both lines with a single *journey*: from A to B at 08:00, from B to C at 09:00, from C to B at 17:00, and from B to A at 20:00.

A	08:00 20:00	B	09:00 17:00	C
A	08:00	B	09:00	C

It is apparent that optimizing resources on networks is important across various fields, with each scenario presenting unique complexities. This poses a dilemma: should we create a specific model for each different scenario and study it independently, or develop a generalized, possibly simplified model to study many scenarios at once? Applied research typically chooses the former, tailoring models to individual applications, while theoretical sciences favor the latter, aiming for generalized models with broader applicability.

In this paper, we follow route 2 and provide a general model that is both simple and realistic enough to represent multiple scenarios. We want to study the problem of finding the minimum number of resources needed to realise the connections of a network. To account for the dynamic nature of the networks with time-specific connections, we use the prominent framework of the *temporal graphs model* (Kempe, Kleinberg, and Kumar 2002; Michail 2016). A temporal graph consists of a static set of vertices and a dynamic

¹https://www.logisteed.com/en/3pl/joint/

Complexity		Paths	Trails	Walks	Walks with fixed terminals
directed edges	strict	NP-c (Theorem 4.1)	NP-c (Corollary 4.5)	P (Theorem 5.2)	P (Theorem 5.2)
	non-strict	NP-c (Theorem 4.1)	NP-c (Corollary 4.5)	W[2]-h (Theorem 5.3)	P (Theorem 6.1)
undirected edges	strict	NP-c (Theorem 4.1)	NP-c (Corollary 4.5)	NP-c (Theorem 5.5)	P ¹ (Corollary 6.8)
	non-strict	NP-c (Theorem 4.1)	NP-c (Corollary 4.5)	NP-c (Theorem 5.5)	P (Theorem 6.2)

Table 1: Overview of our results on general graphs for $k \ge 3$ with the corresponding references.

set of edges, called temporal edges, with a labelling function indicating at which time steps each edge is available. A trip through a temporal graph, known as a *temporal journey*, has to respect these time constraints.

Our Contribution

Our contribution is twofold: (a) formalize the planning problem highlighted in the example above as an optimization problem on temporal graphs; (b) provide the landscape of its computational complexity for a rich variety of settings.

The Exact Edge-Cover. We study the following problem.

"Given a temporal graph and a natural number k, can we cover every temporal edge of the graph, exactly once, with at most k temporal journeys?"

Motivated by the variety of real-life scenarios that our model can capture, we perform a thorough study of our problem with respect to four dimensions. First, the type of temporal journey, which can be a temporal path, trail, or walk. This distinction is important as, for example, trains usually should not revisit a station in a single trip, which can only be modeled by a temporal path. Second, the nature of the temporal journey, which can be strict, or non-strict. In a strict journey, at most one temporal edge can be used per time step. For example, in online networks, information can traverse several connections immediately due to its inherent transmission speed. Third, the type of the graph, which can be either directed or undirected. Physical networks are usually directed, whereas information networks allow for bidirected connections. Fourth, having fixed or unfixed terminals for the journeys, i.e., whether the starting and ending points of the journeys are given or not. This captures that depots might be available only at specific locations in the network. A summary of our technical results is depicted at Table 1.

Our Technical Results. The first part of our technical results focuses on the case where the terminals are not fixed. As a warm-up, we observe that when k = 1, the problem resembles Eulerian journeys, and provide a linear time algorithm for all our settings. We extend our positive results to k = 2, where we show that *almost* all versions of our problem can be reduced to a 2-SAT problem, enabling a polynomial-time solution. However, this approach fails for non-strict trails, in which the problem is NP-complete.

For $k \ge 3$, positive results become scarce. In Section 4, we study paths and trails, proving intractability for all versions of the problem for any constant k. Furthermore, we

show that no version can admit an α -approximation for any constant α unless P = NP. On the other hand, walks (Section 5) offer some positive results. We observe that when the number of walks k is constant, all versions of our problem can be solved efficiently. For arbitrary k, we additionally derive an efficient algorithm for the case of strict walks on directed graphs. Unfortunately, we complement the above by showing that every other version is NP-complete.

The second part of our technical results (Section 6) focuses on fixed terminals, where the start and end points of the journeys are given. We begin by observing for paths and trails our hardness reductions hold even with fixed terminals. For walks, the situation is different. We provide a dynamic program for non-strict walks on directed graphs. On undirected graphs, the problem resembles a circulation flow. To capture the temporal aspect of the flow, we require a complex construction, making this the most technically involved result of the paper. The resulting algorithm solves the problem for non-strict walks. For strict walks, the algorithm works only when the labels at each vertex are distinct. Additionally, we provide a dynamic program for graphs where there are exactly k or 0 edges per time step.

Related Work

The minimum number of resources needed to realize a network has been studied in a lot of different contexts. For example, the minimum fleet size problem asks for the minimum number of vehicles needed to cover every trip in a network. Unlike our model, this problem is studied only on directed networks that can be modeled to contain no cycles and aims to cover every node rather than every edge (Vazifeh et al. 2018). Another example is the *rolling stock problem*, which asks for the minimum number of wagons needed to meet the passenger demand of a train network (Alfieri et al. 2006). Here, the train lines are given together with a capacity demand on each connection that needs to be met. The goal is to optimize the number of cars needed by leveraging car exchanges between changes on stations. In contrast, our model is given individual connections (each with unit capacity) and aims to find the optimal train lines.

The study of edge covering problems on static graphs was initiated by Erdös, Goodman, and Pósa (1966) and László (1968). This led to an extensive line of work studying the minimum number of gadgets needed to cover the edges of a graph. The usual gadgets considered are cliques, cycles and paths. As far as paths are concerned, most of the research focuses on proving existential upper bounds on the number of gadgets. Chung (1980) conjectured that a graph can be

¹For temporal graphs with unique labels at each vertex.

covered with at most $\lceil \frac{n}{2} \rceil$ paths, which was settled by Fan (2002). For an extensive overview of the covering problem on static graphs, we refer to this survey (Schwartz 2022).

In the case of temporal graphs, many pieces of work have studied reachability problems adjacent to ours (Zschoche 2023; Bilò et al. 2022; Bilò et al. 2022; Enright, Meeks, and Skerman 2021; Bentert et al. 2020; Bui-Xuan, Ferreira, and Jarry 2003; Deligkas et al. 2023; Deligkas, Eiben, and Skretas 2023). The most prominent one is the temporal exploration problem, where the goal is to compute an earliest-arrival walk that visits every vertex of the graph. It was introduced by Erlebach, Hoffmann, and Kammer (2021) and has been extensively studied since (Arrighi et al. 2023; Erlebach and Spooner 2023; Adamson et al. 2022).

Recently, Bumpus and Meeks (2022), and Marino and Silva (2022) introduced an edge variant of the problem, where the goal is to decide whether the static edges of a temporal graph can be covered by an Eulerian circuit or trail. The main difference between their work and ours is that we want to cover every temporal edge, whereas they focus on covering every static edge. Additionally, they consider covering the edges with one trail, while we study an arbitrary number and different types of journeys. We highlight that the two models are orthogonal to one another and no result can be transferred between them.

2 Preliminaries

For $n \in \mathbb{N}$, we denote $[n] := \{1, 2, \dots, n\}$. A temporal graph $\mathcal{G} := \langle G, \mathcal{E} \rangle$ is defined by an *underlying* static graph G = (V, E) and a sequence of edge-sets $\mathcal{E} =$ $(E_1, E_2, \dots, E_{t_{\max}})$ with $E = E_1 \cup E_2 \cup \dots \cup E_{t_{\max}}$. We refer to E as the set of *static* edges of \mathcal{G} and to \mathcal{E} as the set of *temporal* edges. The *lifetime* of G is t_{max} . An edge $e \in E$ has label i if $e \in E_i$. We denote directed edges with ((u, v), t) and undirected edges with $(\{u, v\}, t)$. The edgestream representation E_S of \mathcal{G} is an ordered list of all temporal edges, sorted by increasing time label. By a snapshot G_t of \mathcal{G} we refer to the subgraph (V, E_t) containing only the edges available at time $t \in [t_{\text{max}}]$. The temporal degree $\delta(v)$ of a vertex v denotes the number of temporal edges adjacent to v. On directed graphs, we further define $\delta^{in}(v)$ and $\delta^{out}(v)$ as the number of incoming and outgoing temporal edges of v, respectively.

Temporal Journeys. A temporal journey J in $\mathcal{G} = \langle (V, E), \mathcal{E} \rangle$ is a sequence of adjacent temporal edges that respect time, connecting a start-terminal with an end-terminal. Formally, if $J = ((e_1, t_1), \ldots, (e_\ell, t_\ell))$ is a temporal journey, then for every $i \in [\ell]$ holds that: $e_i \in E_{t_i}$; e_i is adjacent to e_{i+1} ; and $t_i \leq t_{i+1}$. If we require that $t_i < t_{i+1}$ for all $i \in [\ell]$, we call the journey strict, otherwise we call it non-strict. For a temporal journey J, we denote by $J[t_1, t_2]$ the sub-journey between t_1 and t_2 , i.e., the sub-sequence of temporal edges (e_i, t_i) of J, such that $t_i \in [t_1, t_2]$. If the temporal graph is directed, then we have directed journeys that have to respect the direction of the edges, otherwise, we have undirected journeys. We focus on three different types of temporal journeys:

- *temporal walks*, which do not impose any extra constraints;
- temporal trails, where no static edge is visited more than once by the journey;
- *temporal paths*, where no vertex is visited more than once by the journey.

Parameterized complexity. We refer to the standard books for a basic overview of parameterized complexity theory (Cygan et al. 2015; Downey and Fellows 2013). At a high level, parameterized complexity studies the complexity of a problem with respect to its input size, n, and the size of a parameter k. A problem is *fixed parameter tractable* by k, if it can be solved in time $f(k) \cdot \text{poly}(n)$, where f is a computable function. A less favorable, but still positive, out come is an XP *algorithm*, which has running-time $\mathcal{O}(n^{f(k)})$; problems admitting such algorithms belong to the class XP. Showing that a problem is W[2]-hard rules out the existence of a fixed-parameter algorithm under the well-established assumption that $W[2] \neq \text{FPT}$.

3 Exact Edge-Cover

Exact edge-covers by paths in static graphs have been studied by Donald (1980); Pyber (1991, 1996), where this structure is called an *edge-disjoint path cover*. We define the generalisation of this problem to different types of journeys.

Definition 3.1 (Static Exact Edge-Cover by Journeys). Let G = (V, E) be a static graph and $\Phi \in \{path, walk, trail\}$. A collection $\mathcal{J} = \{J_1, \ldots, J_k\}$ of journeys of type Φ , is called an exact edge-cover (eec) by Φ for G if for all edges $e \in E$ there is exactly one $J_i \in \mathcal{J}$ with $e \in J_i$.

The temporal analogue is then defined accordingly.

Definition 3.2 (Temporal Exact Edge-Cover by Temporal Journeys). Let $\mathcal{G} = \langle (V, E), \mathcal{E} \rangle$ be a temporal graph and $\Phi \in \{\text{path, walk, trail}\}$. A collection $\mathcal{J} = \{J_1, \ldots, J_k\}$ of journeys of type Φ , is called a temporal exact edge-cover by Φ for \mathcal{G} if for all temporal edges $e \in \mathcal{E}$ there is exactly one $J_i \in \mathcal{J}$ with $e \in J_i$.

We study the problem of finding temporal exact edgecovers of size k by the (non-)strict version of each journey type in (un)directed temporal graphs. For $\Phi \in$ {PATH, TRAIL, WALK}, we define (N)S-T Φ EEC as follows.

(Non-) Strict Temporal Φ Exact Edge-Cover				
	A temporal graph \mathcal{G} and $k \in \mathbb{N}$. Does there exist a temporal exact edge- cover of (non-)strict Φ for \mathcal{G} of size k ?			

Checking whether a given collection of journeys is an exact edge-cover can be done in polynomial time by verifying that each temporal edge appears exactly once and that all journeys are of type Φ . Thus, (N)S-T Φ EEC is in the class NP. We refer to the static analogue of finding an exact edge-cover of Φ in a static graph G as S Φ EEC. Note that SWALKEEC is a natural generalisation of finding an Euler walk in a static graph, which corresponds to an eec of size k = 1 and is well known to be computable in linear time (Fleischner 1990).

3.1 One Journey – Extending Eulerian Journeys

As a warm-up, we show that when k = 1, all versions of our problem can be solved in polynomial time. While our algorithm follows the same strategy for every journey type, the approach needs to differentiate depending on whether the journeys are strict or not.

For strict temporal paths on directed graphs, we can find an optimal eec by starting with the unique earliest edge and greedily attaching all other edges in temporal order.

Observation 3.3. 1-S-TPATHEEC on directed graphs can be solved in linear time.

For the other variants, we can extend this approach. First, we analyse the case of strict journeys in undirected graphs. Observe that \mathcal{G} can have at most one temporal edge per time step. Because of this, the start-terminal in a directed graph is uniquely defined. For an undirected \mathcal{G} , we can guess which of the two endpoints of the earliest edge is the start-terminal. Now, we proceed as before by greedily checking if the next time edge can be attached to the current prefix journey. If some edge is not connected to the current endpoint or attaching it would break a constraint of the journey type, we can safely reject the guess.

Lemma 3.4. For $\Phi \in \{\text{PATH}, \text{TRAIL}, \text{WALK}\}$, we can solve S-T Φ EEC for k = 1 in directed and undirected graphs in $\mathcal{O}(|\mathcal{E}| + |V|)$ time.

In the non-strict case, we additionally have to deal with sets of edges appearing at the same time step. In each snapshot, the journey needs to form either an Eulerian path (for paths) or an Eulerian trail (for trails and walks). If we are looking for a path, we can identify the two vertices at which the path has to start or end in the particular snapshot. If we are looking for a walk or trail, the snapshot can contain a cycle: If there are two vertices of odd degree, the journey has to start or end at those in the particular snapshot. If all vertices have even degree, the Eulerian trail has to start and end in the same, but arbitrary, vertex. If there is a first snapshot where the journey needs to travel between specific two vertices, we guess which of them will be the start and continue as in the strict case. If no such snapshot exists, we check whether each snapshot induces a connected graph and compute the intersection of the vertex sets with non-zero degree at each snapshot.

Lemma 3.5. For $\Phi \in \{\text{PATH}, \text{TRAIL}, \text{WALK}\}$, we can solve NS-T Φ EEC for k = 1 in directed and undirected graphs in $\mathcal{O}(|\mathcal{E}| + |V|)$ time.

3.2 Two Journeys – 2-SAT Approach

While 2-(N)S-TPATHEEC, 2-S-TTRAILEEC and 2-(N)S-TWALKEEC are solvable in polynomial time for both directed and undirected graphs, we show that 2-NS-TTRAILEEC is NP-hard on directed and undirected graphs.

For walks, we observe in a later section (Section 5) that (N)S-TWALKEEC can be solved in polynomial time when the size of the eec we are looking for is fixed. This immediately implies the following for walk eecs of size 2.

Corollary 3.6. 2-(N)S-TWALKEEC can be solved in polynomial time.

Towards the positive results for paths and trails, we utilize a polynomial time algorithm for XOR(2)SAT. We provide a detailed description for strict paths in directed graphs in Lemma 3.7 and extend it to the other path variants in Lemmas 3.8 to 3.10. Using the same approach, we prove the claim for strict trails on directed and undirected graphs in Lemmas 3.11 and 3.12, respectively.

Two Paths We begin with the main idea for the construction. Intuitively, as paths cannot revisit vertices we know that on directed temporal graphs every vertex can have at most two incoming and two outgoing edges, each of which has to be covered by exactly one path. Obviously, the earliest temporal edge incident to a vertex v that is not one of the terminals has to be an incoming edge. Now, if the temporal edges incident to a vertex are alternatingly incoming and outgoing [in-out-in-out], we have to match the first in-edge with the first out-edge. However, when both incoming edges appear before the outgoing edges [*in-in-out-out*], we **can choose** which in is matched with which out. We refer to the latter also as a hub. This can be formalised via a 2-SAT formula with one variable for each vertex with in-in-out-out edge appearance and one clause for each vertex with in-out-in-out edge appearance. Setting a variable to True corresponds to the first path taking the earliest out-edge at that vertex and setting the variable to False corresponds to the first path taking the latest out-edge.

Lemma 3.7 (Strict Directed Paths). For k = 2, we can solve S-TPATHEEC for directed temporal graphs in $O(|\mathcal{E}| + |V|)$ time.

Proof. We reduce the problem to XOR(2)SAT. Let $\mathcal{G} = \langle (V, E), \mathcal{E} \rangle$ be a temporal graph and assume that one path cannot cover \mathcal{G} . Without loss of generality each vertex has temporal in- and out-degree of at most two.

Start vertices. Every temporal path has exactly one startvertex. As there are n vertices and 2 paths, there are $\binom{n}{2}$ possibilities which can be iterated through in polynomial time. From hereon, we assume the two start-vertices s_1 and s_2 to be given and s_1 to be adjacent to the earlier edge.

Path building. To construct the XOR(2)SAT formula φ , we use a dynamic program to track the two endpoints of the current paths at each time step, while storing visited vertices.

We initiate X_0 as the current variable and start the two paths P_1 and P_2 at s_1 and s_2 , respectively, by storing the current endpoint of P_i as $v_i = s_i$. We also set the currently visited vertices of both paths to $V_1^0 = \emptyset = V_2^0$.

We process the edges e = ((u, v), t) in temporal order. Let X_{α} be the current variable. As long as $v_1 \neq v_2$, we extend P_i if $u = v_i$. If neither paths can be extended by e, the algorithm terminates and returns that there is no path eec of size 2. If P_i is extended by ((u, v), t), we mark v as visited and add it to V_i^{α} – the visited vertices of P_i in phase α . Next, we check if v has been visited before. If v has been visited by P_j in phase $\gamma \leq \alpha$, let $Y = X_{\gamma}$ if j = 1 and $Y = \overline{X_{\alpha}}$ if i = 2. Similarly, let $Z = X_{\alpha}$ if i = 1 and $Z = \overline{X_{\alpha}}$ if i = 2. Now, we add the clause $Y \oplus Z$. This clause ensure that either P_1 takes the early edge at the hub-vertex γ and P_2 takes the early edge at the hub-vertex. Whenever the two paths "meet" in a hub-vertex at time step $t (v_1 = v_2)$, we generate a new variable $X_{\alpha+1}$ and store it as the current variable. We reset the two paths by setting $V_1^{\alpha+1} = \emptyset = V_2^{\alpha+1}$. The next edge has to start at v_1 and, without loss of generality, we attach it to the earlier path P_1 .

If every edge is processed without returning that there is no path eec of size 2, we have constructed a (possibly empty) XOR(2)SAT formula φ . We show that this formula is satisfiable if and only if \mathcal{G} has a path eec of size 2.

(⇒) Let β be a satisfying assignment of φ , $a = |var(\varphi)|$ variables. Let $h_i \in V$ for $i \in [a]$ denote the [*in-in-out-out*] hub-vertices corresponding to each variable.

We start the two edges in the corresponding start-vertices. We attach each time edge in chronological order to the unique adjacent temporal path until the two paths meet in a hub-vertex h_i . Now we use the assignment β to decide which of the paths exits h_i first: P_1 leaves the vertex first if and only if $\beta(X_i) = 1$. Since β is a satisfying assignment, this ensures that no vertex is visited by the same path twice.

(\Leftarrow) Let \mathcal{P} be a path exact edge-cover of size 2 for \mathcal{G} and let φ be the constructed formula. We construct a satisfying assignment β by setting $\beta(X) = 1$ if and only if P_1 exits the *i*th hub-vertex first. Since \mathcal{P} is a path eec, the two contained paths do not revisit any vertices and therefore, every clause of φ is satisfied.

Polynomial runtime. The construction of the XOR(2)SAT formula from \mathcal{E} takes $\mathcal{O}(|\mathcal{E}| + |V|)$ time and the formula has $x = \mathcal{O}(|V|)$ variables and $y = \mathcal{O}(|V|)$ clauses. An XOR(2)SAT formula with x variables and y clauses can be transformed into a 2-SAT formula with x' = x variables and y' = 2y clauses by the following equivalence $(L_1 \oplus L_2) \equiv (L_1 \vee L_2) \land (\overline{L_1} \vee \overline{L_2})$. A satisfying assignment for such a 2-SAT formula can be found in $\mathcal{O}(x' + y')$ time if it exists (Even, Itai, and Shamir 1975). The overall running time of the algorithm is thus $\mathcal{O}(|\mathcal{E}| + |V|)$.

This XOR(2)SAT approach can be extended to undirected graphs and non-strict paths using arguments similar to the extensions for k = 1 in Section 3.1.

Lemma 3.8 (Non-Strict Directed Paths). For k = 2, we can solve NS-TPATHEEC for directed temporal graphs in $O(|\mathcal{E}| + |V|)$ time.

Proof. We extend the argument of Lemma 3.7 from strict to non-strict paths. As the conditions on revisiting vertices do not change, neither do the restrictions on the in- and outdegree of every vertex nor the properties of the start-vertices.

Non-strict paths can take edges with the same time label consecutively. Therefore, we add a local check to the process of Lemma 3.7 that is used only when we encounter a time label t with $|E_t| > 1$.

If one of the current endpoints v_1 has two outgoing edges with time label t, there has to be an incoming path from the other current endpoint v_2 at this time label t. If that is not the case, one of the two outgoing edges from v_1 cannot be covered. This path can be found in linear time.

Therefore, assume $v_1 = v_2 = v$, i.e., the two current paths meet in a hub-vertex. That means the current variable

is a new variable, say X^{α} . If $out(v) \cap E_t = 0$, the edges cannot be attachted to the current paths and an eec with two paths is not possible. If $out(v) \cap E_t = 1$, the edges in E_t have to form an Eulerian path starting in v covered by one path. We can compute this in linear time, add all the vertices to V_1^{α} and check whether we have to add clauses to φ as in the original process. Lastly, if $out(v) \cap E_t = 2$, both paths will have to exit the vertex at time step t. We proceed with a breadth-first search on the edges of E_t starting in v. Out of the two outgoing edges, we choose one at random as the *earlier* edge and proceed with attaching the outgoing edges if possible, until either all edges are attached, or the two paths meet again in another vertex. We then repeat the case-distinction on $out(v) \cap E_t$. After processing all edges of E_t , we continue with the next time edge(s).

The local check does not add any more processing time to the overall process which is thus still $\mathcal{O}(|\mathcal{E}| + |V|)$.

Moving on to strict paths in undirected graphs, we have to add a process to process undirected edges. We provide a case distinction based on where an undirected edge attaches. **Lemma 3.9** (Strict Undirected Paths). For k = 2, we can solve S-TPATHEEC for undirected temporal graphs in

 $\mathcal{O}(|\mathcal{E}| + |V|)$ time.

Proof. Observe that the direction of the first temporal edge is clear for both prefixes from the given start-terminals. Assume we processed all temporal edges until time step t-1 and let v_1^{t-1} , v_2^{t-1} denote the endpoints of the current prefixes. We make a case distinction based on how the next undirected edge $e_i = (\{u, v\}, t)$ can be connected to the prefix paths. In the following, we omit mirrored cases like $u = v_1^t$, $v = v_2^t$ and $u = v_2^t$, $v = v_1^t$.

Case 1. The next edge is attachable to exactly one prefix, i. e., $v_i^{t-1} = u \neq v_2^{t-1}$ and $v_1^{t-1} \neq v \neq v_2^{t-1}$. The edge has to be attached to that prefix.

Case 2. The next edge is attachable to both prefixes and $v_1^t = v_2^t$, i.e., the prefixes meet in a hub-vertex. In this case, we proceed in the same way as in the directed case (Lemma 3.7).

Case 3. The next edge is attachable to both prefixes and $v_1^t \neq v_2^t$, i.e., $v_1^{t-1} = u \neq v_2^{t-1}$ and $v_1^{t-1} \neq v = v_2^{t-1}$. In this case it is unclear which prefix should be extended and we check the next edge $e_{i+1} = (\{u', v'\}, t')$ in the edgestream. We distinguish four subcases. Refer to Figure 1 for an illustration.

Case 3(a). Let $\{u, v\} = \{u', v'\}$ and t = t'. The two prefixes have to take one edge each and their endpoints are switched after time t, i. e., $v_1^t = v_2^{t-1}$ and $v_2^t = v_1^{t-1}$.

Case 3(b). Let $\{u, v\} = \{u', v'\}$ and t < t'. Again, the two prefixes have to take one edge each and their endpoints are switched after time t + 1. However, if the second next edge e_{i+2} after e_{i+1} is also at time step t + 1 and attaches at u, then prefix two has to take the edge e_i at time step t in order to be able to take e_{i+2} . Vice versa, if e_{i+2} attaches at v, prefix one has to take e_i at time t.

Case 3(c). Let $\{u, v\} \neq \{u', v'\}$ and t = t'. Then wlog $u' = u = v_1^{t-1}, v' = w \neq v$ and prefix one has to be

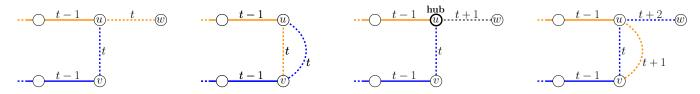


Figure 1: Illustration of the cases for possible adjacent edges for two journeys. The cases are the same for all three types of journeys, only the behaviour of the journeys may change.

extended to w while prefix two is extended to u. After t, we have $v_1^t = w$ and $v_2^t = u = v_1^{t-1}$.

Case 3(d). Let $\{u, v\} \neq \{u', v'\}$ and t < t'. In this case prefix two has to take e_i and the two prefixes meet in u after time step t which is therefore a hub-vertex. From the hub-vertex, we continue as in Case 2.

These additional checks can be done in linear time, which yields an overall runtime of $\mathcal{O}(|\mathcal{E}| + |V|)$.

Lastly, we combine the arguments of Lemma 3.8 and Lemma 3.9 to get an algorithm for non-strict paths in undirected graphs. Meaning, for every set of edges E_t with the same time label t, we add a local check starting in the current endpoints v_1^{t-1} and v_2^{t-1} and whenever we encounter an undirected edge ($\{u, v\}, t\}$) attachable to both paths, we look ahead at which end of (u, v) the next time edge will appear.

Lemma 3.10 (Non-Strict Undirected Paths). For k = 2, we can solve NS-TPATHEEC for undirected temporal graphs in $O(|\mathcal{E}| + |V|)$ time.

Two Strict Trails Finally, we discuss the strict trails in directed and undirected graphs; once again using the XOR(2)SAT approach. However, instead of creating a clause for every [*in-out-in-out*] vertex, we create a clause for every static edge (u, v) which has two time labels (and has to be visited by both trails). We will again create a new variable for every hub-vertex, i. e., every vertex at which the trails meet in one time step. Note that those do not correspond to [*in-in-out*] vertices anymore as trails can revisit vertices and we can have vertices with degree higher than two. Otherwise, the algorithm will work as for paths. We first prove the result for strict trails in directed graphs.

Lemma 3.11 (Strict Directed Trails). For k = 2, we can solve S-TTRAILEEC for directed temporal graphs in $O(|\mathcal{E}| + |V|)$ time.

Proof. We initiate variable X^0 as the current variable. As for paths, we start an early trail T_1 and a late trail T_2 at the first two edges and greedily attach edges to the two current trails until they meet in a hub-vertex. During this process, we store in E_i^{α} the **edges** visited by trail T_i in phase α .

Rest of process same as Lemma 3.7 and the same arguments hold when one substitutes the property check *no vertex is revisited by the same journey* by *no edge is revisited by the same journey*.

The constructed XOR(2)SAT formula constructed from this process contains $x = \mathcal{O}(|V|)$ variables and $y = \mathcal{O}(|E|)$ clauses and so the overall running time is still $\mathcal{O}(|\mathcal{E}| + |V|)$. For trails in undirected graphs, we copy the case distinction of Lemma 3.9. The arguments for paths hold just the same for trails.

Lemma 3.12 (Strict Undirected Trails). For k = 2, we can solve S-TTRAILEEC for undirected temporal graphs in $O(|\mathcal{E}| + |V|)$ time.

Now, we proceed with the computational hardness for exact egde-cover of size two with non-strict trails in directed and undirected graphs.

Two Non-Strict Trails To show hardness for non-strict trails, we adjust the proof of Marino and Silva (2022, Theorem 10). They show that EULERIAN TRAIL – finding a single temporal trail visiting all **static** edges of a temporal graph with lifetime two– is NP-hard.

Theorem 3.13. 2-NS-TTRAILEEC is NP-complete on both directed and undirected temporal graphs.

Proof. As mentioned above, this proof is nearly identical to the proof of (Marino and Silva 2022, Theorem 10). We focus on the directed case. For the undirected case, the reduction is exactly the same just that the edges are not directed. The argument is analogous and we will point out the differences. We reduce from NAE(3)SAT.

Construction. Let $\varphi = \bigwedge_{i \in [\ell]} (\bigvee_{j \in [3]} L_{i,j})$ for some $\ell \in \mathbb{N}$ be a NAE(3)SAT instance with $h = |var(\varphi)|$ many variables and ℓ many clauses. We construct a directed temporal graph $\mathcal{G} := \langle G, \mathcal{E} \rangle$ with lifetime three.

The graph consists of an assignment-gadget, a clausegadget for each clause C_i in φ , and two trail-restrictiongadgets. The assignment-gadget and clause-gadgets contain only edges at time step three. The first trail-restrictiongadget contains edges at time step one and makes sure that the first trail has to start at a specific vertex at time step three and has to visit all static edges that need to be covered by the second trail in clause-gadgets at time step three. The second trail-restriction-gadget is analogous at time step two for the second trail.

Let us now describe the three gadgets separately, starting with the assignment-gadget. Refer to Figure 2 for an illustration. The vertices of the assignment-gadget are:

- vertices v_1^{start}, v_2^{start} and v_1^{end}, v_2^{end} , where the two trails are intended to start and end their journey at time step three;
- vertices v_o⁰, v_o¹,..., v_o^h that connect separate variable gadgets;

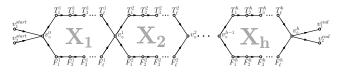


Figure 2: Illustration of the assignment gadget for the NPhardness reduction in Theorem 3.13.

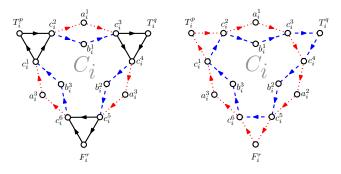


Figure 3: On the left is an illustration of a clause gadget for a clause $C_i = X_p \vee X_q \vee \overline{X_r}$ for the NP-hardness reduction in Theorem 3.13. The red dotted edges have labels 2 and 3 and are traversed in time step 2 by the second trail. The blue dashed edges have labels 1 and 3 and are traversed in time step 2 by the second trail. The black edges have only label 3. On the right is an example how one can traverse the clausegadget for C_i in the time step three if one of T_i^p or F_i^r is on the first (red dotted) trail and T_i^q is on the second (blue dashed) trail in the assignment gadget.

- vertices T^i_j and F^i_j for each $i \in [h]$ and $j \in [\ell]$ representing assigning $;^2$

The edges of the assignment-gadget are (recall that for the undirected case, we have exactly the same edges but without a direction):

- $\begin{array}{ll} \bullet & ((v_1^{start}, v_{\circ}^0), 3), ((v_2^{start}, v_{\circ}^0), 3) & \text{and} \\ & ((v_{\circ}^h, v_1^{end}), 3), ((v_{\circ}^h, v_2^{end}), 3); \\ \bullet & \text{for all } i \in [h], \text{ the edges } ((v_{\circ}^{i-1}, T_1^i), 3), ((v_{\circ}^{i-1}, F_1^i), 3) \\ & \text{and } ((T_{\ell}^i, v_{\circ,}^i), 3), ((F_{\ell}^i, v_{\circ}^i), 3); \\ \end{array}$
- for all $i \in [h]$ and $j \in [\ell 1]$, the edges $((T_i^i, T_{i+1}^i), 3)$ and $((F_i^i, F_{i+1}^i), 3)$.

Now for each $i \in [\ell]$, we have a clause-gadget. Let C_i be a clause over variables X_p, X_q, X_r , let L_i^j for $j \in \{p, q, r\}$ be the vertex T_i^j if X_i appears in C_i positively and F_i^j if it appears negatively. In addition assume that p < q < r. Then the clause-gadget for C_i is as follows (see Figure 3 for an example when X_p and X_q appear in C_i positively and $\overline{X_r}$ negatively). We have additional vertices c_i^1, \ldots, c_i^6 , a_i^1, a_i^2, a_i^3 , and b_i^1, b_i^2, b_i^3 , these are fresh new vertices not appearing in assignment-gadget or other clause-gadgets. The edges of the clause-gadget are

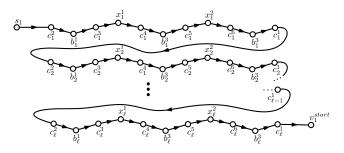


Figure 4: Illustration of the first trail-restriction-gadget for the NP-hardness reduction in Theorem 3.13. The second trail-restriction-gadget is analogous, but edges have time step two, it starts at s_2 , ends at v_2^{start} and it goes through a_i^j whenever the first trail-restriction-gadget goes through b_i^j .

- $((c_i^1, L_i^p), 3), ((L_i^p, c_i^2), 3), ((c_i^3, L_i^q), 3), ((L_i^q, c_i^4), 3), ((c_i^5, L_i^r), 3), ((L_i^r, c_i^6), 3);$
- for $j \in \{1, 3, 5\}$, the edge $((c_i^j, c_i^{j+1}), 3)$;
- for $j \in \{1, 2, 3\}$, the edges $((c_i^{2j}, a_i^j), 3), ((c_i^{2j}, b_i^j), 3)$ and $((a_i^j, c_i^{2j+1}), 3), ((b_i^j, c_i^{2j+1}), 3)$, where $c_i^7 = c_i^1$.

An important idea to note here is that the trail-restrictiongadgets, will force that all edges $((c_i^{2j}, a_i^j), 3)$ and gadgets, will force that an edges $((c_i, a_i), c_j)$ and $((a_i^j, c_i^{2j+1}), 3)$ in all clause gadgets are taken by the same trail, which we refer to as the "first" trail and all edges $((c_i^{2j}, b_i^j), 3)$ and $((b_i^j, c_i^{2j+1}), 3)$ in all clause gadgets are taken by the "second" trail. Hence both trails have to enter the clause gadget. For the first trail-restriction-gadget, we add additional vertices s_1 and for each $j \in \{1, 2\}$ and $i \in [\ell]$, vertex x_i^j . The edges in this gadget are

- $((s_1, c_1^2), 1)$, and $((c_\ell^1, v_1^{start}), 1)$;
- for all $j \in \{1, 2, 3\}$ and $i \in [\ell]$, the edges $((c_i^{2j}, b_i^j), 1)$ and $((b_i^j, c_i^{2j+1}), 1)$, where $c_i^7 = c_i^1$;
- for all $j \in \{1, 2\}$ and $i \in [\ell]$, the edges $((c_i^{2j+1}, x_i^j), 1)$; for all $i \in [\ell 1]$, the edge $((c_i^1, c_{i+1}^2), 1)$.

The second trail-restriction-gadget is analogous, but all edges are at time step two and instead of $((c_i^{2j},b_i^j),1)$ and $((b_i^j,c_i^{2j+1}),1)$ there are edges $((c_i^{2j},a_i^j),2)$ and $((a_i^j, c_i^{2j+1}), 2).$

 (\Rightarrow) Let β be a satisfying assignment for φ . For a clause C_i , let $L_{i,T}$ be the literal in C_i that is satisfied and $L_{i,F}$ be literal that is not satisfied. We construct the two trails as follows.

The first trail starts in s_1 at time step one it follows the first trail-restriction-gadget (which is a path) to v_1^{start} . Then at time step three, it goes from v_1^{start} to v_0^0 , for every $i \in [h]$, if $\beta(X_i) = 1$, then the first path follows $P_i^T = (v_{\circ}^{i-1}, T_1^i, T_2^i, \dots, T_{\ell}^i, v_{\circ}^{i-1})$ and if $\beta(X_i) = 0$ the first path follows $P_i^F = (v_{\circ}^{i-1}, F_1^i, F_2^i, \dots, F_{\ell}^i, v_{\circ}^{i-1})$. Whenever the first path visits a vertex $L_i^j \in \{T_i^j, F_i^j\}$ that represents the literal $L_{i,T}$ (vertex T_i^j , if $L_{i,T} = X_j$ and F_i^j , if $L_{i,T} = \overline{X_j}$), then the first path makes a detour that starts and end in L_i^j

²Technically we only need T_i^i if the clause C_i contains the literal X_i and F_i^i if it contains the literal $\overline{X_i}$, but we keep all of them for the sake of exposition.

and is as follows. Let us assume that X_j is the minimum variable in C_i , so L_i^j is adjacent to c_i^1 and c_i^2 , the other cases are symmetric. The detour of first trail does the following cycle inside the clause-gadget for C_i (see the red dotted cycle on right in Figure 3): It starts with $L_i^j, c_i^2, a_i^1, c_i^3$, afterwards if the vertex L_i^q adjacent to c_i^3 and c_i^4 represents the literal $L_{i,F}$, then the first trail goes directly to c_i^4 , else it takes the edge to L_i^q and only then the edge to c_i^4 , then it continues to a_i^2 and c_i^5 . From c_i^5 it again either reaches c_i^6 directly if vertex L_i^r adjacent to c_i^5 and c_i^6 represents the literal $L_{i,F}$ or through the vertex L_i^r . The detour finishes by taking $c_i^6, a_i^3, c_i^1, L_i^j$. Note that the remaining edges in the clausegadget for C_i that are not covered by the first trail form a (directed) cycle that contains a vertex representing the literal $L_{i,F}$ and none of the edge on this cycle is active at time step two (i.e., they can be covered by the second trail). The first trail finishes by taking the edge $((v_{\alpha}^h, v_i^{end}), 3)$.

The second trail is analogous to the first one. It starts in s_2 , covers all the edges on the path from s_2 to v_2^{start} that are active in time step two. At time step three, it goes from v_2^{start} to v_o^0 , for every $i \in [h]$, if $\beta(X_i) = 0$, then the second trail follows P_i^T (P_i^F is covered by the first trail) and if $\beta(X_i) = 1$ the second path follows P_i^T (P_i^T is covered by the first trail). Whenever the second trail visits vertex L_i^j representing the literal $L_{i,F}$, then it makes a detour to cover the (directed) cycle left in the clause-gadget for C_i by the first trail that contains L_i^j (see the blue dashed cycle on the right in Figure 3). The second trail finishes by taking the edge $((v_o^k, v_2^{end}), 3)$.

Given the two trails, it is rather straightforward to verify that each of them is indeed a temporal trail and that they cover the edges of \mathcal{G} exactly.

We start with some general observations about the (⇐) two trails and then show how to obtain a satisfying assignment for φ . Observe that at time step three, there are four vertices of degree one $-v_1^{start}, v_2^{start}, v_1^{end}, v_2^{end}$. Therefore, after time step two each the two temporal trails have to be two different vertices among these four. In addition, v_1^{end}, v_2^{end} have degree zero at time steps one and two. We now argue that one trail has to start at time step one in s_1 , cover all the edge active at time step one and end in v_1^{start} at the beginning of time step two and the second start at time step two in s_2 , covers all the edges active at time step two and end in v_2^{start} at the beginning of the time step three. The graph induced by time step one is a path between s_1 and v_1^{start} . If there is only one trail active at time step one, then it has be go between s_1 and v_1^{start} , it the directed case, it has to follow the direction, start in s_1 and end in v_1^{start} . In the undirected case, it could start in v_1^{start} and finish in s_1 , but s_1 has degree zero at time steps two and three, hence it contradicts above claim that each of the two paths is at one of the vertices v_1^{start} , v_2^{start} , v_1^{end} , v_2^{end} at the start of time step three. The other possibility to cover the path at time step one is for one trail to start at s_1 and reach some vertex v and the other to start at v are reach v_1^{start} or start at v_1^{start} and reach v (as we already argued neither of the two trails can finish time step one at s_1). In either case, to cover all edges at time

step two, and because s_2 has degree one at time step two, one of the two trails would have to finish the time step two at s_2 , which is a contradiction as $s_2 \notin \{v_1^{start}, v_2^{start}, v_1^{end}, v_2^{end}\}$. Note that the directed case is even simpler, as a path has to start at s_2 to cover the temporal edge $((s_2, c_1^2), 2)$. It follows that in order to exactly cover \mathcal{G} by at most two trails.

- The first trail starts in s_1 covers all edges active at time step one and reaches v_1^{start} at the end of time step one, where it waits at time step two and from where it continues at time step three. At time step three, the first trail finishes at either v_1^{end} or v_2^{end} .
- The second trail starts in s_2 covers all edges active at time step two and reaches v_2^{start} at the end of time step two, from where it continues at time step three. At time step three, the first trail finishes at either v_2^{end} or v_1^{end} .

Given this, the rest of the proof follows by exactly the same arguments as (Marino and Silva 2022, Theorem 10), which we include in order for the proof to be self-contained.

Let us now argue that in both directed and undirected cases, for all $i \in [h]$ the path P_i^T = $(v_{\circ}^{i-1}, T_1^i, T_2^i, \dots, T_{\ell}^i, v_{\circ}^{i-1})$ either fully belongs to the first trail or it fully belongs to the second trail. Let us consider an internal vertex T^i_j of this path. Since $T^i_j \notin$ $\{v_1^{start}, v_2^{start}, v_1^{end}, v_2^{end}\}$, it is rather straightforward that both edges on P_i^T incident on T_j^i at time step three belong to the same trail if they are indeed the only two edges incident on T_i^i at time step three. Else, the clause C_j contains X_i as a literal and the degree of T_j^i is four with two neighbours c_j^{2x-1}, c_j^{2x} for some $x \in \{1, 2, 3\}$. Both c_j^{2x-1}, c_j^{2x} have degree four - one edge between c_j^{2x-1} and c_j^{2x} , one edge between c_j^{2x-1} (resp., c_j^{2x}) and T_j^i , one edge between c_j^{2x} and a_j^x (resp., c_j^{2x-1} and a_j^{x-1}) and one edge between c_j^{2x} and b_j^x (resp., c_j^{2x-1} and b_j^{x-1}). Note that edge between c_j^{2x} and a_j^x has to be covered by the first trail and the edge between between c_j^{2x} and b_j^x by the second trail. Same for the edges between c_j^{2x-1} and vertices a_j^{x-1} and b_j^{x-1} , re-spectively. Hence, the edge between c_j^{2x-1} and c_j^{2x} has to be covered by a different trail that the edges between T_{i}^{i} and the vertices c_j^{2x-1} and c_j^{2x} , respectively. It follows that the edges between T^i_j and the vertices c^{2x-1}_j and $c^{2x}_j, \mbox{ re$ spectively, have to be covered by the same trail. As T_i^i can only be inner vertex of either of the two trails, also both the edges in P_i^T incident on T_j^i belong to the same trail. Analogous argument shows that for all $i \in [h]$ the path $P_i^F = (v_\circ^{i-1}, F_1^i, F_2^i, \dots, F_\ell^i, v_\circ^{i-1})$ either fully belongs to the first trail or it fully belongs to the second trail.

Now let us show that P_i^T belongs to the first trail if and only if P_i^F belongs to the second trail and, vice-versa, P_i^F belongs to the first trail if and only if P_i^T belongs to the second trail. For all $i \in \{0, 1, ..., h\}$, the vertex v_o^i has degree four and can only be an inner vertex of either trail at time step three. Clearly, $((v_1^{start}, v_o^0), 3)$ belongs to the first trail and $((v_2^{start}, v_o^0), 3)$ belongs to the second trail. It follows that edges $((v_o^0, T_1^1), 3)$ and $((v_o^0, F_1^1), 3)$ belong to different trails and so P_1^T and P_1^F belong to different trails as well. Now by an inductive argument, if P_i^T and P_i^F belong to different trails (i.e., $((T_\ell^i, v_\circ^i), 3)$ and $((F_\ell^i, v_\circ^i), 3)$ are in different trails), then $((v_\circ^i, T_1^{i+1}), 3)$ and $((v_\circ^i, F_1^{i+1}), 3)$ belong to different trails and so P_{i+1}^T and P_{i+1}^F belong to different trails as well.

Let us now define an assignment β such that $\beta(X_i) = 1$ if and only if P_i^T belongs to (i.e., is fully contained in) the first trail. Note that if $\beta(X_i) = 1$, then P_i^F belongs to the second trail. Similarly, if $\beta(X_i) = 0$, then P_i^F belongs to the first trail and P_i^T belongs to the second trail. Let $\tilde{C}_j = \tilde{C}_j$ $L_i^p \vee L_i^q \vee L_i^r$ be a clause of φ . Because the edge (c_i^2, a_i^1) is at time step two in second trail, it has to be at time step three in the first trail. It follows that the first trail has to enter the clause-gadget for C_j at time step three. The only three entry point to the clause-gadget are the vertices representing L_i^p, L_i^q , and L_i^r . The two edge incident with L_i^p (resp., L_i^q) or L_j^r , L_j , and L_j^r . The two edge includent with L_j^r (resp., L_j^r) or L_j^r) that are not in the clause-gadget for C_j are either on P_p^T (resp., P_q^T or P_r^T) or P_p^F (resp., P_q^F or P_r^F) depending on whether the L_j^p (resp., L_j^q or L_j^r) is positive or negative. Since the first trail contains P_i^T if and only if $\beta(X_i) = 1$ and it contains P_i^F if and only if $\beta(X_i) = 0$, it follows that since the first trail enters the clause-gadget for C_j , at least one of the literals L_j^p , L_j^q , and L_j^r has to be true under β . Analogously, the second trail has to enter the clause gadget for C_j , because of the edge (c_j^2, b_j^1) that cannot be covered by the first trail at time step three, as it is covered by the first trail at time step one. It follows that since the second trail enters the clause-gadget for C_j , least one of the literals L_j^p , L_i^q , and L_i^r has to be false under β . Using the same argument for each clause $C_j, j \in [\ell]$, we get that under the assignment β , in C_i at least one literal evaluates to True and at least one literal evaluate to False, hence β is a satisfying assingment for NAE(3)SAT instance φ . \square

Having completely resolved our problem for one and two journeys, we now move on to the computational complexity of the general problem with k at least 3. As we will see, for larger k there is a divergence in the complexity of the problem for the three journey types, which, interestingly, is notably different from the behavior observed for k = 2.

4 Paths and Trails – Computational and Approximation Hardness for k > 3

We prove that all versions of our problem are hard for both paths and trails, starting with intractability for paths, then augmenting the construction to get a strong inapproximability bound, and finally extending the results to trails.

Computational Hardness For Paths We prove the four claims by providing the detailed reduction for an exact edge-cover with *strict* paths in *directed* graphs in Theorem 4.1 and explaining the adjustments for the other problems variants in the following Corollaries 4.2 and 4.3.

Theorem 4.1. S-TPATHEEC is NP-hard on directed temporal graphs. *Proof.* We reduce from NAE(k)SAT. Let φ be an instance of NAE(k)SAT with h variables X_1, \ldots, X_h and ℓ clauses. We construct a directed temporal graph $\mathcal{G} := \langle G, \mathcal{E} \rangle$.

Intuitively, \mathcal{G} consists of an *assignment-gadget* constructed out of two paths and a *satisfaction-gadget* constructed out of k paths. If φ is satisfiable and the two paths in the assignment-gadget are chosen accordingly, they will be extendable in the satisfaction-gadget. If φ is not satisfiable, any path eec will need one additional path to cover all edges exactly once and \mathcal{G} has a minimal path eec of size k + 1. For an illustration refer to Figure 5.

For each variable X_i , we construct a variable-gadget with vertices $\{v^i, v^{i+1}\} \cup \{T_j^i, F_j^i: j \in [\ell]\}$ and static edges $E_T^{x_i} = \{\{(v_i, T_1^i)\} \cup \{(T_j^i, T_{j+1}^i): j \in [\ell]\} \cup \{(T_\ell^i, v_{i+1})\}$ and $E_F^{x_i} = \{\{(v_i, F_1^i)\} \cup \{(F_j^i, F_{j+1}^i): j \in [\ell]\} \cup \{(F_\ell^i, v_{i+1})\}$. All variable-gadgets together form the assignment-gadget.

Let C_i be a clause containing k literals. For each literal L_{α} in C_i , let X_{α} be the corresponding variable. We construct a *clause-gadget* with vertices $\{c_i, c_{i+1}\}$ and static edges $\{(c_i, F_i^{\alpha}), (F_i^{\alpha}, c_{i+1})\}$ for every positive literal $L_{\alpha} \equiv X_{\alpha}$ and edges $\{(c_i, T_i^{\alpha}), (T_i^{\alpha}, c_{i+1})\}$ for every negative literal $L_{\alpha} \equiv \overline{X_{\alpha}}$. All clause-gadgets together form the *satisfaction-gadget*.

Lastly, we add k many start-vertices and end-vertices $v_i^{start}, v_i^{end}, i \in [k]$. We connect the start-vertices v_1^{start} and v_2^{start} with v^1 and the remaining k-2 start-vertices with the first clause-vertex c_1 . We connect the assignment-gadget and the satisfaction-gadget by adding two edges (T_ℓ^h, c_1) and (F_ℓ^h, c_1) . And lastly, we connect the last clause-vertex c_{l+1} with the k end-vertices $v_1^{end}, \ldots v_k^{end}$. Again, refer to the illustration in Figure 5.

To each edge, we incrementally add distinct time labels going through the variable-gadgets first and the clause-vertices next – following the direction of the edges. For readability, we give the edges going out of the start-vertices all time-label zero. We now present all time labels:

Let $D_i = i \cdot 2(\ell + 1)$ be the largest time-label added for variable X_i , i.e., $D_0 = 0$. For each variable X_i add two incremental temporal paths, namely, the True-path $((v^i, T_1^i), D_{i-1} + 1), ((T_j^i, T_{j+1}^i), D_{i-1} + j + 1)$ for $1 \leq j < \ell$ and $((T_\ell^i, v^{i+1}), D_{i-1} + \ell + 1)$, and the False-path $((v^i, F_1^i), D_{i-1} + \ell + 2), ((F_j^i, F_{j+1}^i), D_{i-1} + \ell + j + 1)$ for $1 \leq j < \ell$ and $((F_\ell^i, v^{i+1}), D_{i-1} + 2(\ell + 1))$.

Next, add labels to the connections $((v^{h+1}, c^1), D_h + 1)$, $((v^{h+1}, c^1), D_h + 2)$ and let $E = D_h + 3$ be the first time label of the satisfaction-gadget. For every clause $C_i = L_{i,1} \lor \cdots \lor L_{i,k}$ with $1 \le i \le \ell$ and $1 \le j \le k$ we add the following labels. If $L_{i,j}$ is positive we add $((c_i, F_i^j), E + (i-1)2k + 2(j-1))$ and $((F_i^j, c_{i+1}), E + (i-1)2k + 2j)$. If the literal $L_{i,j}$ is negative, we add $((c_i, T_i^j), E + (i-1)2k + 2(j-1))$ and $((T_i^j, c_{i+1}), E + (i-1)2k + 2j)$. This forms k many paths from c_i to c_{i+1} . Lastly, we add label $E + (\ell + 1)2k + j$ to the edge from $c_{\ell+1}$ to end-vertex v_i^{end} .

This concludes the construction, which can be done in polynomial time. Note that every static edge has exactly one

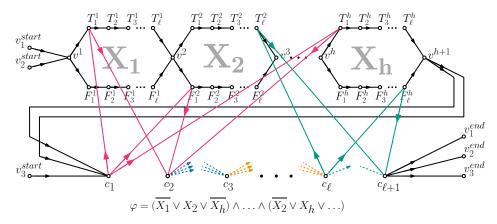


Figure 5: Illustration of the construction for the NP-hardness reduction in Theorem 4.1 for k = 3. The assignment-gadget is on the top and the satisfaction-gadget is on the bottom. The two edges $(v^{h+1}, c_1, 2h(\ell + 1) + 1), (v^{h+1}, c_1, 2h(\ell + 1) + 2)$ connecting the assignment- and satisfaction-gadget are drawn as two separate edges. With this each edge has exactly one time label increasing with the direction of the edges.

distinct time label. Therefore, there is a distinct order for the edges and we omit time-labels during the analysis.

 (\Rightarrow) Let β be a satisfying assignment for φ . We construct k paths, starting with p_1 and p_2 that cover (v_1^{start}, v^1) and (v_2^{start}, v^1) , respectively.

For each variable X_i , $i \in [h]$, we extend p_1 and p_2 according to β . If $\beta(X_i) = 1$, we extend p_1 by (v^i, T_1^i) , $\{(T_j^i, T_{j+1}^i): j \in [\ell]\}$, (T_ℓ^i, v^{i+1}) and p_2 by (v^i, F_1^i) , $\{(F_j^1, F_{j+1}^1): j \in [\ell]\}$, (F_ℓ^i, v^{i+1}) . Invertedly, if $\beta(X_i) = 0$, we extend p_1 over the False-vertices and p_2 over the True-vertices. After processing the last variable X_h , both paths are extended by the edge to c_1 and we construct the other k - 2 paths p_3, \ldots, p_k starting with $(v_3^{start}, c_1), \ldots, (v_k^{start}, c_1)$, respectively.

Since β is a satisfying assignment for the NAE(k)SAT formula, for each clause C_i there is one satisfied literal and one unsatisfied literal. We assume without loss of generality that these are the first and the second literal $L_{i,1}$ and $L_{i,2}$. If $L_{i,1} = X_j$ is a positive literal, we extend p_1 by (c_i, F_1^j) and (F_1^j, c_{i+1}) . Since p_1 visited the True-vertices of X_j , it has not visited F_1^j before and this does not violate the path condition. Conversely, if $L_{i,1} = \overline{X_j}$ is a negative literal, we extend p_1 by (c_i, T_1^j) and (T_1^j, c_{i+1}) . We proceed in the same fashion for p_2 and $L_{i,2}$. The remaining k - 2 outgoing edges of the vertex c_i can be covered by p_3 to p_k since these paths did not visit any vertices outside of the satisfactiongadget. We end every path p_i with $(c_{\ell+1}, v_i^{end})$.

With this every edge is covered exactly once and $\mathcal{P} = \{p_1, \dots, p_k\}$ is a path exact edge-cover of size k.

(\Leftarrow) Let $\mathcal{P} = \{p_1, \dots, p_k\}$ be a path eec of size k for \mathcal{G} . We define an assignment β for φ by $\beta(X_i) = 1$ if and only if p_1 visits T_1^i via (v^i, T_1^i) .

Observe that the assignment-gadget with the start-vertices v_1^{start} and v_2^{start} form a temporal subgraph of \mathcal{G} with a path eec of size 2. It consists of two edge-disjoint paths p_1, p_2 that each contain one of the two False-/True-paths connect-

ing consecutive variable-gadgets. Furthermore, there have to be at least k-2 additional temporal paths starting in v_i^{start} , $3 \le i \le k$, as these vertices have out-degree one and no incoming edges. In the satisfaction gadget, k paths meet in the clause-vertex c_1 and each has to cover one outgoing edge of c_1 . Since \mathcal{P} is an eec of size k, p_1 and p_2 have to be paths. So, for each clause-vertex c_i , there is one outgoing edge corresponding to a literal L_{i,j_1} that is covered by p_1 and another corresponding to a literal L_{i,j_2} that can be covered by p_2 . The former implies L_{i,j_1} is satisfied while the latter implies L_{i,j_2} is not satisfied: For the former, p_1 must have visited the True-path of the variable-gadget of X_1 if $L_{i,j_1} = X_1$ and the False-path of the variable-gadget of X_1 if $L_{i,j_1} = \overline{X_1}$. Therefore, $\beta(X_1) = 1$ if $L_{i,j_1} = X_1$ and $\beta(X_1) = 0$ if $L_{i,j} = \overline{X_1}$. For the latter, p_2 must have visited the True-path of the variable-gadget of X_2 if $L_{i,j_2} = X_2$ and p_1 visited the False-path. Analogously, if $L_{i,j_2} = \overline{X_2}$. Therefore, $\beta(X_2) = 0$ if $L_{i,j_2} = X_2$ and $\beta(X_2) = 1$ if $L_{i,j_2} = \overline{X_2}$. For each clause there is one satisfied and one unsatisfied literal, so the assignment with $\beta(X_i) = 1$ if and only if p_1 visits T_1^i , satisfies the NAE(k)SAT formula. \Box

Since each time label in the construction appears exactly once, every non-strict temporal path is also a strict path, which directly implies NP-hardness for NS-TPATHEEC on directed graphs.

Corollary 4.2. NS-TPATHEEC *is* NP-*hard on directed temporal graphs.*

For undirected graphs, the NP-hardness follows from the distinct temporal order in which the edges appear. Observe that all edges in the assignment-gadget appear before all edges of the clause-gadget, which enforces a direction on any eec of minimal size, regardless of whether the paths are strict or non-strict. So, replacing every directed edge by an undirected edge yields a construction on undirected graphs.

Corollary 4.3. (N)S-TPATHEEC are NP-hard on undirected temporal graphs.

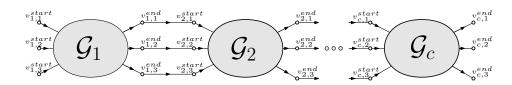


Figure 6: Illustration of the construction used to prove Theorem 4.4 with c copies $\mathcal{G}_1, \ldots, \mathcal{G}_c$ of \mathcal{G} . The last clause vertex $c_{i,l+1}$ of \mathcal{G}_i is connected twice to the first variable gadget via $v_{i+1,1}$ and k-2 times to $c_{i+1,1}$ from \mathcal{G}_{i+1} .

Hardness of Approximation. Further extending this construction, we show that there cannot be a polynomial time algorithm that computes a constant α -approximation of (N)S-TPATHEEC for $k \ge 3$, unless P = NP.

Theorem 4.4. For all $\alpha > 1$, there is no polynomial time α -approximation algorithm for (N)S-TPATHEEC on directed and undirected temporal graphs unless P = NP.

Proof. First, we show that the reduction from NAE(k)SAT for k = 3 implies there is no α -approximation algorithm for (N)S-TPATHEEC with $\alpha < \frac{4}{3}$. We then explain how to extend this to arbitrary α .

Assume that an α -approximation algorithm for (N)S-TPATHEEC with $\alpha < \frac{4}{3}$ exists. Given a NAE(3)SAT instance φ , let \mathcal{G} be the constructed temporal graph from Theorem 4.1 such that a temporal path exact edge-cover of size 3 for \mathcal{G} exists if and only if φ is satisfiable.

Thus, if φ is satisfiable, the α -approximation algorithm returns a path eec of size k with $3 \le k < 4$, i. e., between the optimum 3 and the worst approximation $3 \cdot \alpha = 3 \cdot \frac{4}{3} = 4$. Whereas, if φ is unsatisfiable, the algorithm returns a path eec of size k' with $k' \ge 4$. As the two intervals are disjoint, one could correctly decide NAE(3)SAT in polynomial time, which would imply P = NP. The claim follows.

For larger α , we concatenate multiple copies of \mathcal{G} , as each copy increases the difference between the optimal path eec for a satisfiable and an unsatisfiable NAE(3)SAT-instance: Choose a number of copies c such that $c > 3 \cdot (\alpha - 1)$. Create c copies $\mathcal{G}_1, \ldots, \mathcal{G}_c$ of \mathcal{G} . Iteratively connect \mathcal{G}_i to \mathcal{G}_{i+1} for increasing 0 < i < c as follows: Connect the end-vertices $v_{i,j}^{end}$ of \mathcal{G}_i with the start-vertices $v_{i+1,j}^{start}$ of \mathcal{G}_{i+1} via an edge with time label t_{max}^{i+1} (where t_{max}^{i} is the largest time label used in \mathcal{G}_i). Furthermore, increase all time labels in \mathcal{G}_{i+1} by t_{max}^{i+1} . See Figure 6 for an illustration. If φ is satisfiable, each copy \mathcal{G}_i can be covered with 3 paths. Because end-vertices and start-vertices are connected, the same 3 paths can be re-used for the entire construction: Each \mathcal{G}_i for i > 1 can extend the walks of \mathcal{G}_{i-1} instead of beginning new walks. If φ is unsatisfiable, at least 3 + c paths are needed to cover every temporal edge: If there was an eec of smaller size, there would be a copy \mathcal{G}_i within which no new path begins, which in turn corresponds to a satisfying assignment for φ .

Given a satisfiable φ , an α -approximation algorithm returns a path eec of size k with $3 \le k \le 3 \cdot \alpha$. Given an unsatisfiable φ , it returns a path eec of size k' with $3+c \le k' \le (3+c)\cdot\alpha$. Note that $3\cdot\alpha = 3+3(\alpha-1) < 3+c$, meaning the two intervals are disjoint. Hence, NAE(3)SAT could be correctly decided by checking whether the α -approximation returns a value smaller than 3+c, which would imply P = NP.

As in Theorem 4.1, this directly extends to the non-strict variant and to undirected temporal graphs. \Box

Extending Paths to Trails. It is straightforward to adjust both constructions such that covering clause-edges forces revisiting edges instead of revisiting vertices in the variablegadget. More formally, we extend the construction of Theorem 4.1 by exchanging every boolean-vertex B_j^i , for $b = B \in \{T, F\}$, by a *boolean-edge*, i. e., two vertices b_j^i , B_j^i connected by an edge (b_j^i, B_j^i) and for any incoming edge (x, B_j^i) we put (x, b_j^i) and for any outgoing edge (B_j^i, x) we put (B_j^i, x) . The time label of the incoming and outgoing edges stays the same and the time label of (b_j^i, B_j^i) has to be after the incoming edge of B_j^i in the assignment-gadget and before the outgoing edge in the assignment-gadget. All later time labels have to be shifted by one for each added edge.

Corollary 4.5. (N)S-TTRAILEEC are NP-complete on directed and undirected temporal graphs.

Corollary 4.6. For all $\alpha > 1$, there is no polynomial time α -approximation algorithm for (N)S-TTRAILEEC on directed and undirected temporal graphs, unless P = NP.

5 Walks – One Polynomial-Time Algorithm and Three Hardness Reductions for $k \ge 3$

When constructing exact edge-covers using temporal walks, we find a striking contrast to paths and trails: the problem remains polynomial-time solvable for any constant k. This distinguishes it from paths and trails, which become intractable for constant $k \ge 3$.

Proposition 5.1. (N)S-TWALKEEC can be computed in time $\mathcal{O}(n^{\mathcal{O}(k)})$ which is polynomial for any constant k.

This is due to the nature of temporal walks in exact edgecovers: they are time-respecting, connected journeys that cover each temporal edge exactly once. For a constant number k, we can brute-force the start-terminals and, at each time step, keep track of all possible positions of the k walks – there are at most n^k such positions.

For an arbitrary size of the eec, the computational complexity varies depending on the variant of the problem. For strict walks on directed graphs, we can optimize the approach from Proposition 5.1, while the problem becomes NP-complete for non-strict walks on directed graphs and for both strict and non-strict walks on undirected graphs.

5.1 Strict Walks in Directed Graphs – Two Polynomial Time Approaches

For strict walks on directed graphs, we can deduce a topological order of the vertices imposed by the passage of time and edge direction. This implies thatthe graph transformation introduced by Wu et al. (2014) forms a directed acyclic graph. We can adjust it so that a temporal walk eec in \mathcal{G} corresponds to an exact path cover (covering every vertex exactly once), which is computable in polynomial timeusing a maximum flow algorithm. The transformed graph contains vertices linear in the number of temporal edges and edges quadratic in the number of temporal edges, so it can get quite large. Although this approach is not the most efficient, it provides an interesting construction which can be adjusted to solve also other variants of the covering problem.

A faster (linear time) algorithm can be achieved by using the endpoint-tracking approach from Proposition 5.1. Since the walks are strict, two edges at the same time step need to be taken by two different walks, and since the graph is directed, the possible extensions are clearly defined. If an edge cannot extend an existing walk, a new walk starting with that edge has to be introduced. Furthermore, the starting points of the walks at the first time step are uniquely defined. This way, at each time step, there is exactly one possible position for walks of an exact edge-cover.

Theorem 5.2. S-TWALKEEC on directed temporal graphs can be solved in $O(|\mathcal{E}|)$ if the edgestream is given.

Proof. Let $\mathcal{G} = \langle G, \mathcal{E} \rangle$ be a temporal directed graph with lifetime t_{max} . As we consider strict walks, we assume without loss of generality exactly one edge per time label, $|E_t| = 1$ for all $t \in [t_{max}]$. We provide a stream algorithm that computes the walk eec by iterating through the edges in temporal order while keeping track of all possible end-terminals for the walks. For a new edge ((u, v), t), any walk ending at u before time step t can be extended. If no walk ends at u before t, this edge has to be the start of a new walk.

Let $\mathcal{G}_{\leq t}$ be the graph containing every edge up to time label t, and let \mathcal{W}_t be a minimal walk eec for $\mathcal{G}_{\leq t}$. We show by induction over t that the multiset of end-terminals $V_{\text{end}}(\mathcal{W}_t)$ is unique, i. e., all minimal eecs have the same end-terminals.

Let $((u_t, v_t), t)$ be the edge at time t. For t = 1, we have $V_{\text{end}}(\mathcal{W}_1) = \{v_1\}$. Assume for a fixed t, that $V_{\text{end}}(\mathcal{W}_t)$ is unique and consider t + 1. If $|\mathcal{W}_{t+1}| = |\mathcal{W}_t|$, then an existing walk in \mathcal{W}_t must be extended to cover the new edge. No matter which walk ending at u_{t+1} is extended, we have $V_{\text{end}}(\mathcal{W}_{t+1}) = V_{\text{end}}(\mathcal{W}_t) \setminus \{u_{t+1}\} \cup \{v_{t+1}\}.$

If $|\mathcal{W}_{t+1}| = |\mathcal{W}_t|+1$, a new walk had to be added to cover the new edge. We show by contradiction that $V_{end}(\mathcal{W}_{t+1}) = V_{end}(\mathcal{W}_t) \cup \{v_t\}$ for any walk eec: Assume there was a different eec \mathcal{W}'_{t+1} with $V_{end}(\mathcal{W}_{t+1}) \neq V_{end}(\mathcal{W}'_{t+1})$. v_t must still be contained in $V_{end}(\mathcal{W}'_{t+1})$ as the edge with time label t+1 leads to it. Removing this edge from \mathcal{W}'_{t+1} would yield a new eec \mathcal{W}'_t for $\mathcal{G}_{\leq t}$ with $V_{end}(\mathcal{W}_t) \neq V_{end}(\mathcal{W}'_t)$, which in turn would violate the induction assumption.

Knowing that the set of end-terminals is distinct in each step, we can conclude that any time step in which the algorithm begins a new walk is unavoidable: If the algorithm cannot solve a $\mathcal{G}_{\leq t}$ without starting a new walk, neither can

the optimal solution. Hence, by induction, the partial solution is optimal for each $\mathcal{G}_{< t}$ and for the entire graph \mathcal{G} . \Box

5.2 Non-Strict Walks or Undirected Graphs – Hard to Compute Efficiently

We proceed with the complexity of the other three variants of walk exact edge-covers. For NS-TWALKEEC in directed graphs we prove W[2]-hardness and in undirected graphs we show that both (N)S-TWALKEEC are NP-hard.

Towards the first result, observe that non-strict walks can traverse directed cycles appearing at one time step, unlike strict walks. Given such a directed cycle in which every edge has the same time label, any non-strict walk covering these edges must either omit some edges of the cycle or return to the vertex is started at. We exploit this behaviour of returning to a chosen vertex to cover a cycle, for a reduction from k-HITTING SET to NS-TWALKEEC on directed graphs.

Theorem 5.3. NS-TWALKEEC on directed temporal graphs is NP-complete and W[2]-hard when parameterized by the number of walks in the exact edge-cover.

Proof. We reduce from HITTINGSET. Given an instance $(N = \{1, \ldots, n\}, S = \{S_1, \ldots, S_m\}, k)$, assume that all sets have size 2 or larger, otherwise augment them with auxiliary elements. We construct a temporal graph $\mathcal{G} = \langle (V, E), \mathcal{E} \rangle$ with V = N. For every set $S_j = \{x_1, \ldots, x_{|S_j|}\}$, we construct a cycle between its elements where all edges have time label j, i. e., for each $0 < i < |S_j|$ we add $((x_i, x_{i+1}), j)$, and lastly $((x_{|S_j|}, x_1), j)$. We ask whether \mathcal{G} admits a nonstrict walk eec using k walks. As k-HITTINGSET is $\mathbb{W}[2]$ -hard when parameterized by k, NS-TWALKEEC on directed graphs is also $\mathbb{W}[2]$ -hard. See Figure 7 for an example.

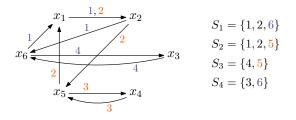


Figure 7: Example of the construction for Theorem 5.3.

(\Rightarrow) Given a hitting set $H = \{h_1, \dots, h_k\}$ for the instance (N, S, k), we iteratively construct an exact edge-cover of the same size. First, we start one walk on every $h_i \in H$ at time step 0. Then, for each time step $0 < j \leq m$ corresponding to a set S_j , pick any vertex $h \in S_j \cap H$ and extend the walk currently ending on this vertex to cover all edges with time label j. Since those edges form a cycle through all elements of S_j , including h, the walk can be extended in this way and will loop back to h. Therefore, at the next time step, this walk can be extended from h again. Every edge in \mathcal{G} at time step j corresponds to some set S_j . Since H is a hitting set, for each set S_j we know that $S_j \cap H \neq \emptyset$ and therefore every edge with time step j will be covered exactly once by a walk looping through a vertex $h \in S_j \cap H$.

Given an exact edge-cover \mathcal{W} for \mathcal{G} , we show that (⇐) the set of start-terminals of all walks is a solution to the instance of HITTINGSET. First, we show that after every time step j, the set of end-terminals of the sub-walks between time-step 1 and j is the same as before the time step: After time step 0, the set of start-terminals forms the set of current end-terminals. For every time step j > 0, the edges in E_i form a cycle by construction. If a sub-walk begins on a vertex and uses the only outgoing edge, there must be a walk that covers the incoming edge and ends at this vertex for lack of available outgoing edges. Therefore, the set of end-terminals remains unchanged. It follows, by induction, that the set of start-terminals H is exactly the set of endterminals after each time step. Since W covers all edges of each E_j , at least one walk must end at a vertex contained in S_j after time step j - 1. As mentioned before, this vertex is also a start-terminal and thus part of our hitting set H.

Moving on to undirected graphs, a walk must choose the direction of its starting edge. Using this choice as an assignment, we can construct a reduction from 3-SAT to (N)S-TWALKEEC on undirected graphs.

Theorem 5.4. S-TWALKEEC on undirected temporal graphs is NP-hard.

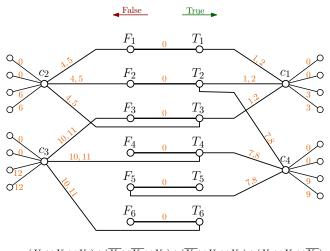
Proof. We reduce from 3-SAT. Let $\varphi = \bigwedge_{i \in [\ell]} (\bigvee_{j \in [3]} L_{i,j})$ be a 3-SAT instance with h many variables and ℓ many clauses. We construct an undirected temporal graph $\mathcal{G} := \langle G, \mathcal{E} \rangle$. For each variable X_j in φ , we create a variable gadget containing two connected vertices T_j and F_j , corresponding to the True/False directions out of the gadget, and the edge $(\{T_j, F_j\}, 0)$. For each clause C_i in φ , we create a clause-gadget containing 5 vertices c_i , $a_i^1, a_i^2, a_i^3, a_i^4$ and the following temporal edges: start-cleanup-edges $(\{c_i, a_i^1\}, 0), (\{c_i, a_i^2\}, 0)$ and end-cleanup-edges $(\{c_i, a_i^3\}, 3i + 3), (\{c_i, a_i^4\}, 3i + 3)$.

Now, we connect the clause-gadgets and variable-gadgets using *assignment-edge-pairs*. For each variable X_j in φ , if X_j appears as a positive literal in the clause C_i , we add $(\{c_i, T_j\}, 3i + 1)$ and $(\{c_i, T_j\}, 3i + 2)$. If X_j appears as a negative literal in the clause C_i , we add $(\{c_i, F_j\}, 3i + 1)$ and $(\{c_i, F_j\}, 3i + 2)$. This completes the construction. See Figure 8 for an example.

First, observe that the size of any EEC for \mathcal{G} is at least $h+2\ell$ because \mathcal{G} contains exactly this many edges with time label 0 and we only allow strict walks. We show that there is a satisfying assignment for φ if and only if \mathcal{G} allows for a strict eec with exactly $h + 2\ell$ walks.

The main idea of the reduction is to utilize the undirected edges to simulate the assignment of True or False to a variable. A walk taking a variable-edge from *left to right* will be equivalent to that variable being set to True and, respectively, a walk going from *right to left* will be equivalent to setting that variable to False. A satisfying assignment will then enable the walks - forced to form by the edges with time step zero - to cover all assignment-edges without needing an additional path.

In the following we will emphasize the direction in which an undirected edge is taken by the order in the set, i.e., a



 $\varphi = (X_1 \vee X_2 \vee X_3) \wedge (\overline{X_1} \vee \overline{X_2} \vee X_3) \wedge (\overline{X_3} \vee X_4 \vee X_6) \wedge (X_2 \vee X_4 \vee \overline{X_5})$

Figure 8: Example of the construction for Theorem 5.4.

nonempty strict temporal walk taking the edge $(\{v, u\}, t)$ can only be extended after time step t and only at the vertex u, while after taking $(\{u, v\}, t)$, the walk can only be extended at v.

(⇒) Let β be a satisfying assignment for φ . We define a set \mathcal{W} of temporal walks as follows. For every variable X_j in φ , we start a walk w_{X_j} at the variable edge $(\{F_j, T_j\}, 0)$, i. e., from *left to right*, if and only if $\beta(X_j) = 1$. For every clause C_i in φ , we start two walks $w_{c_i,1}, w_{c_i,2}$ at the start-cleanup-edges $(\{a_i^1, c_i\}, 0)$ and $(\{a_i^2, c_i\}, 0)$ towards the vertex c_i .

Now, to cover the assignment-edge-pairs connecting a clause to the gadgets of its contained variables, we extend these two types of walks. First, note that since β is a satisfying assignment, at least one literal of each clause has to be satisfied; without loss of generality, we assume that to be the first literal. Now, for every clause C_i , let X_1, X_2, X_3 be the variables corresponding to the literals $L_{i,1}, L_{i,2}, L_{i,3}$ in C_i , respectively. We extend w_{X_1} by the assignment-edge-pair $({T_1, c_i}, 3i + 1), ({c_i, T_1}, 3i + 2),$ if $L_{i,1} = X_1$ is a positive literal. Otherwise, if $L_{i,1} = \overline{X}_1$ is a negative literal, we extend w_{X_1} by the edge-pair $({F_1, c_i}, 3i + 1), ({c_i, F_1}, 3i + 2)$. This covers the first assignment-edge-pair adjacent to c_i . To cover the other two edge-pairs, we extend $w_{c_i,1}$ and $w_{c_i,2}$, and, after that, also add the end-cleanup-edges adjacent to c_i . So, for example if $L_{i,2} = X_2$ is a positive literal and $L_{i,3} = \overline{X_3}$ is a negative literal, the walks would be constructed as $w_{c_i,1} = ((\{a_i^1, c_i\}, 0), (\{c_i, T_2\}, 3i + 1), (\{T_2, c_i\}, 3i + 2), (\{c_i, a_i^3\}, 3i + 3))$ and $w_{c_i,2} = ((\{a_i^2, c_i\}, 0), (\{c_i, F_3\}, 3i + 1), (\{F_3, c_i\}, 3i + 1)))$ 2), $(\{c_i, a_i^3\}, 3i+3))$.

By construction, the walks in W are properly defined, every temporal edge is contained exactly once and they form walks adhering to the temporal order of edges. Observe that the last claim follows from β being a satisfying assignment in conjunction with our definition of the walks w_{X_j} . Because, the walk takes the variable-edge towards the True-

vertex if and only if $\beta(X_j) = 1$, w_{X_j} is on the "correct" side of the edge to cover the assignment-edge-pair whenever X_j is in the first literal – which, by our assumption, is satisfied by β . As $|\mathcal{W}| = h + 2\ell$ and by our earlier observation, any minimal strict walk exact edge-cover in \mathcal{G} has at least $h + 2\ell$ walks, \mathcal{W} is minimal.

(\Leftarrow) For the other direction, let \mathcal{W} be an exact edge-cover with strict walks in \mathcal{G} of size $h + 2\ell$. We define a truth-value assignment β for φ by setting $\beta(X_j) = 1$ if and only if the edge in the variable-gadget of X in \mathcal{G} is taken from *left to right*, i. e., as $((F_j, T_j), 0)$. As every edge is contained in exactly one walk of \mathcal{W} , this assignment is properly defined. We show that β satisfies the 3-SAT formula φ .

First, observe that there has to be a distinct walk for every edge at time step 0, i. e., one walk for each variable-gadget and two walks starting in each clause-gadget. As there are exactly $h + 2\ell$ such edges, there can be no additional walks in W. Additionally, in the i^{th} clause there are two edges at time step 3i+3 adjacent to c_i happening after any other edge adjacent to c_i . At these edges, two walks have to end.

The edges whose membership to the walks is mostly unclear are the assignment-edge-pairs. Without loss of generality, we assume that those edge-pairs are both contained in the same walk, as the set of end-points for the walks after the corresponding time-steps would be the same – one walk would be on the side of the variable-gadget and the other walk would be on the side of the clause-gadget.

Out of the three assignment-edge-pairs adjacent to one clause, only up to two can be covered by the walks starting in the clause-gadget without needing an additional walk. Additionally, one walk can only cover at most one edge-pair as the walks are strict and the three edge-pairs have the same time labels. This implies that at least one of these pairs will have to be covered by a different walk. The only option to cover such an edge-pair without introducing a new walk is to extend a walk from the *correct* side of the variable-gadget, i.e., the walk has to be on the True-side if the literal was positive, otherwise on the False-side. Observe that after covering an assignment-edge-pair, the walk that started in the variable-gadget will be on the same side in the variable gadget again and since the edges adjacent to one clause-gadget happen all before the next clause-gadget, that walk corresponding to the variable can cover assignment-edge-pairs of as many clauses as possible.

In summary, there is one walk starting at every edge with time step 0. In particular, there is one walk for each variable in φ , ending on the True or False side of each variable-gadget. Furthermore, for each clause-gadget there is one assignment-edge-pair connecting to the corresponding side of the variable-gadget of one of the three contained literals, which is not covered by a walk starting in the clause-gadget, but has to be covered by a walk starting in the variable-gadget. This can be if and only if the variable-edge was taken *left to right* if the literal was positive and *right to left* if the literal was negative. Therefore, by setting $\beta(X) = 1$ if and only if the variable-edge was taken *left to right*, β satisfies every clause in φ .

Theorem 5.5. NS-TWALKEEC on undirected temporal graphs is NP-hard.

Proof. We reduce from 3-SAT. Given a 3-SAT instance $\varphi = \bigwedge_{i \in [\ell]} (\bigvee_{j \in [3]} L_{i,j})$, we construct an undirected temporal graph $\mathcal{G} := \langle G, \mathcal{E} \rangle$ similar to the construction in Theorem 5.4 for strict walks. The construction of the variable-gadgets is exactly the same. And for each clause C_i in φ , we create a clause vertex c_i .

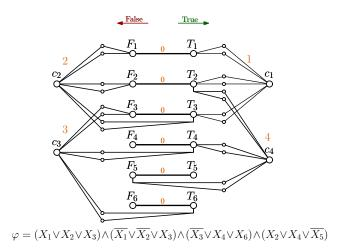


Figure 9: Example of the construction for Theorem 5.5.

The main difference lies in how we construct the assignment-edges. Because a non-strict walk starting in a variable-edge can consecutively take edges with the same time label, we can dedicate to each clause C_i a time label *i* and use this label on all assignment-edges adjacent to the clause. For each literal $L_{i,j}$ in clause C_i we construct two edges connecting the clause-vertex with the corresponding side of the variable-gadget at time step *i*. As this would result in a multigraph, we require one intermediate vertex on each edge. Refer to Figure 9 for an illustration. For example, for a positive literal $L_{i,1} = X_1$ contained in C_i , we add: $(\{c_i, b_i^1\}, i)$, $(\{b_i^1, T_1\}, i)$ and $(\{c_i, b_i^2\}, i)$, $(\{b_i^2, T_1\}, i)$. Observe that there are *h* non-adjacent zero edges, so any exact edge-cover contains at least *h* walks.

The main idea is very similar to that of Theorem 5.4; the key difference is how we cover the assignment-edges without the cleanup walks. As previously, we have h walks starting at variable-edges, going left/right to simulate True/False assignments. Each of these walks will extend to cover *all* assignment-edges for every clause C_i in which they are the first literal $L_{i,1}$ (satisfying the clause). We can do this with exactly one walk because they are *non-strict*. So, utilizing that assignment-edges associated with a clause-gadget all have the same time label and are connected, the walk of the satisfying variable w_{X_1} will cover all assignment-edge-pairs, in contrast to covering just its own edge-pair.

6 Walks with Fixed Terminals – Polynomial Time Algorithms

In this section, we focus on exact edge-covers with fixed terminals. Observe that this also fixes the number of journeys (one journey per terminal pair), but we emphasize that this is **not** the same as having a **constant** number of journeys.

It is easy to see that our hardness constructions for paths and trails inherently fix the terminals, thereby translating directly. In contrast, for walks, we *chose* the terminals to *simulate* a Boolean assignment. This is not incidental, as having fixed terminals makes finding an eec with walks tractable.

6.1 Directed Graphs

Strict walks in directed graphs can be solved without fixing terminals using a dynamic program computing possible endpoints with increasing time. For non-strict walks with fixed terminals, this program can be adapted, as we avoid the issue of choosing the vertices to start on (in particular on a cycle). So, we initiate one walk per start-terminal and extend those at each time step, possibly by multiple edges.

Theorem 6.1. NS-TWALKEEC on directed temporal graphs can be solved in polynomial time if the start-terminals along with their multiplicity are part of the input.

Proof. Let \mathcal{G} be a directed temporal graph and $V_S, V_E \subseteq V$ the multiset of k start-terminals and end-terminals, respectively. We provide a constructive proof that iteratively builds exact edge-covers \mathcal{W}_t for $\mathcal{G}_{\leq t}$, where $\mathcal{G}_{\leq t}$ denotes the temporal subgraph of \mathcal{G} which contains only edges up to time label t. For each timestep t, we store in the multiset V_t the vertices that each walk is currently "sitting" in. So, if 3 walks arrive in u before timestep t and do not leave u before t + 1, then $\{u, u, u\} \in V_t$. We initialize the multiset as $V_0 = V_S$ and \mathcal{W}_0 with empty walks, one for each vertex in V_S .

At time step t, the algorithm extends the walks in W_{t-1} to cover all edges E_t in the snapshot \mathcal{G}_t . It does so by iteratively identifying cycles in \mathcal{G}_t and attaching those to any walk that is on the cycle. This does not change V_t . If there is no walk on any cycle, the algorithm returns there is no walk eec. Now, assume there is no cycle in \mathcal{G}_t . Then every edge ((u, v), t) is attached to any walk in u and we update $V_t = V_t - \{u\} + \{v\}$. If the algorithm processes an edge for which $u \notin V_t$, the algorithm returns there is no walk eec. By construction, W_t is an exact edge-cover for $\mathcal{G}_{\leq t}$.

First, we show that V_{t+1} is unique. This implies that if the algorithm outputs a $W_{t_{\max}}$ after processing every time step, $W_{t_{\max}}$ is an exact edge-cover for \mathcal{G} if and only if $V_{t_{\max}} = V_E$, if one exists.

Assume we process t with the walks \mathcal{W}_{t-1} sitting in V_t . We denote by $s_t(v)$ the number of walks sitting in v. For each vertex v, we denote the offset between the number of incoming and outgoing temporal edges for each vertex v by $o_t(v) = \delta_t^{in}(v) + s_t(v) - \delta_t^{out}(v)$. Recall, $\delta_t^{in}(v)$ and $\delta_t^{out}(v)$ denote the temporal edges of E_t adjacent to v and $s_t(v)$ denotes the number of walks starting on vertex v at t.

Two conditions must be met to cover all edges of E_t exactly once: (1) There can be no vertex v with $o_t(v) < 0$, and (2) all edges in E_t must be reachable from vertices in V_t by

using only edges in E_t . If (1) is violated by a vertex, it can not be visited by walks often enough to cover all outgoing edges. Condition (2) must hold because we cannot extend walks from vertices that are not in V_t .

If (1) and (2) both hold, covering all edges in E_t via walks extended from V_t is possible. All that's left is to show that the multiset of end-vertices is the same for every possible cover. The value $o_t(v) \ge 0$ denotes the minimum number of walks sitting in a vertex v after time step t, as it is the difference between incoming (plus start-terminals) and outgoing edges. Since an outgoing edge for one vertex is an incoming edge for another, it holds $\sum_{v \in V} s_t(v) = \sum_{v \in V} o_t(v)$. Hence, no additional end-vertices can exist, and $o_t(v)$ is exactly the number of walk sitting at v, i. e., $s_t(v) = o_t(v)$. See Figure 10 for an illustration of the correspondence between the start- and end-vertices in each time step.

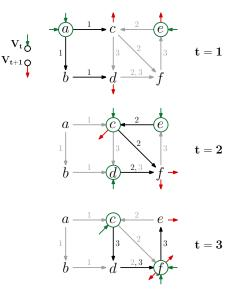


Figure 10: Illustration for non-strict walks in directed graphs Theorem 6.1. For each time step $t \in [3]$, all but E_t is grayed out, V_t is illustrated by incoming green edges with no source and V_{t+1} by outgoing red edges with no sink.

6.2 Undirected Graphs

In undirected graphs, even with terminals, we must choose the direction of each temporal edge connecting two walks. This resembles the problem of finding a circulation flow.

First, observe the following straightforward transformation of a temporal graph \mathcal{G} with start- and end-terminals V_S and V_E : For each start-, respectively end-, terminal at v, we add an additional vertex s_i , resp. e_i , (with i counting up from 1) along with an edge between s_i , resp. e_i , and v. The edges to the start-terminals get a time label earlier than any label in \mathcal{G} , and the edges to the end-terminals a label later than any label in \mathcal{G} . This yields a temporal graph \mathcal{G}' with vertices $V \cup V_S \cup V_E$, whose walk exact edge-covers are equivalent to the eecs of \mathcal{G} . Note that a vertex in \mathcal{G} can be a start and end of multiple walks while at the terminal-vertices in \mathcal{G}' there

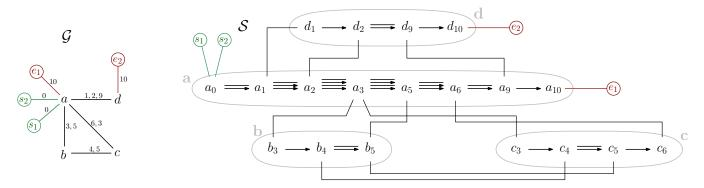


Figure 11: Illustration of how a temporal graph \mathcal{G} (left) is translated into a static graph \mathcal{S} (right) for Theorem 6.2. The terminals are $V_S = \{s_1, s_2\}$ and $V_E = \{e_1, e_2\}$. The vertices $\{a, b, c, d\}$ are replaced with gadgets based on their temporal degree.

will be exactly one walk starting or ending. In the following, we assume that we are given the temporal graph in the aforementioned form and whenever we mention "vertices" this refers only to V excluding the terminals.

The following theorem states our result.

Theorem 6.2. NS-TWALKEEC for undirected temporal graphs can be solved in polynomial time if the start- and end-terminals with their multiplicity are part of the input.

We are going to prove the theorem through a construction into a static graph followed by a sequence of lemmas. Given an undirected temporal graph \mathcal{G} with terminals V_S, V_E , we transform \mathcal{G} into a static multigraph \mathcal{S} containing directed and undirected edges. We give the construction in Definition 6.3 and show in Lemmas 6.4 and 6.5 that a temporal walk eec of \mathcal{G} corresponds to a static walk eec in \mathcal{S} . Then, in Lemma 6.6, we show how we can turn the mixed multigraph \mathcal{S} into a purely undirected static graph \mathcal{S}' , such that a static walk eec of \mathcal{S} corresponds to a static walk eec in \mathcal{S}' . Finally, we show how to obtain a static walk eec in \mathcal{S}' by providing an algorithm for SWALKEEC in undirected graphs with given terminals and proving its correctness in Lemma 6.7.

The following definition describes the central construction. For an illustration of the construction on an example graph, refer to Figure 11.

Definition 6.3. Let $\mathcal{G} = \langle (V \cup V_S \cup V_E, E), \mathcal{E} \rangle$ be a temporal graph with start- and end-terminals V_S, V_E and for every $v \in V$ let $T(v) = \{t_1, \ldots, t_{\ell(v)}\}$ be the multiset of labels on edges incident to v in \mathcal{G} . Observe that without loss of generality the temporal degree of all vertices in V must be even, since any time a walk of an eec passes through a vertex it has to use two edges.

We construct a static mixed multigraph S with vertices $\{v_t : v \in V \text{ and } t \in T(v)\} \cup V_S \cup V_E$. We say the v_t for each v are placed from left to right sorted by increasing time label, meaning v_t is to the left of $v_{t'}$ if and only if t < t'.

S contains undirected edges between terminals and vertices as present in \mathcal{G} , i.e., $\{\{s_i, v_0\}: (\{s_i, v\}, 0) \in \mathcal{E}\} \cup \{\{v_{t_{\max}}, e_i\}: (\{v, e_i\}, t_{\max}) \in \mathcal{E}\}$. Furthermore, any undirected edge between vertices $(\{u, v\}, t)$ in \mathcal{G} translates to an undirected edge $\{u_t, v_t\}$ in \mathcal{S} .

Lastly, S contains a specific number of directed and undirected multiedges connecting any v_{t_i} with its right neighbor. Let $\delta_{\leq t_i}(v)$ and $\delta_{>t_i}(v)$ be the number of temporal edges incident to v in \mathcal{G} with time label $\leq t_i$ and $> t_i$, respectively. We create a total of $\alpha_i = \min(\delta_{\leq t_i}(v), \delta_{>t_i}(v))$ edges between v_{t_i} and $v_{t_{i+1}}$ as follows: $\lceil \alpha_i/2 \rceil$ are directed from v_t to v_{t+1} and the remaining $\lfloor \alpha_i/2 \rfloor$ are undirected. We call this the v-gadget.

From hereon, we assume S to be the static mixed multigraph from Definition 6.3. We now show that any temporal walk exact edge-cover in G corresponds to a static walk exact edge-cover in S and vice versa.

Lemma 6.4. A temporal walk exact edge-cover in \mathcal{G} corresponds to a static walk exact edge-cover in \mathcal{S} .

Proof. Let $\mathcal{W}_{\mathcal{G}}$ be a temporal walk exact edge-cover of \mathcal{G} . Then any walk $W \in \mathcal{W}_{\mathcal{G}}$ has to be of the form $W = (\{s_i, u\}, 0) \circ W[u, v] \circ (\{v, e_j\}, t_{\max})$ with the subwalk W[u, v] visiting only vertices in V. For each such $W \in \mathcal{W}_{\mathcal{G}}$, we create a static walk $W_{\mathcal{S}} \in \mathcal{W}_{\mathcal{S}}$ with $W_{\mathcal{S}} = \{s_i, u_0\} \circ W_{\mathcal{S}}[u_0, v_{t_{\max}}] \circ \{v_{t_{\max}}, e_j\}$ with the subwalk $W_{\mathcal{S}}[u_i, v_{t_{\max}}]$ defined as follows:

Let W[u, v] contain the two edges $(\{a, v\}, t_{\alpha})$ and $(\{v, b\}, t_{\beta})$ in succession. Then we add to $W_{\mathcal{S}}[u_i, v_{t_{\max}+j}]$ the path $a_{t_{\alpha}}, v_{t_{\alpha}}, v_{t_{\alpha+1}}, \ldots, v_{t_{\beta}}, b_{t_{\beta}}$. So, $W_{\mathcal{S}}$ enters the *v*-gadget via $v_{t_{\alpha}}$, continues to the right and exits the gadget upon reaching $v_{t_{\beta}}$. This path uses directed edges where possible and only uses undirected edges if all directed edges have already been used.

To show that this definition is well defined, we have to ensure that there are enough edges between neighboring vertices v_{t_i} and $v_{t_{i+1}}$ such that each edge is used at most once. Note that at most $\delta_{\leq t_i}(v)$ walks can enter v_{t_i} in S; either by entering to the left of it or at v_{t_i} directly. By definition, this number corresponds to the maximum number of walks entering v in G until time step t_i . Further observe that since W_G is an eec, any walk that leaves v after time step t_i uses a distinct time edge. So there can be at most $\delta_{>t_i}(v)$ many walks leaving v_{t_i} . Since we constructed a number of edges between v_{t_i} and $v_{t_{i+1}}$ equaling the minimum out of those two terms, the number of edges is sufficient for the static walks.

Now, we have to ensure that every edge is used at least once by the constructed walks in W_S . With the current construction, all edges incident to terminals or between different vertices u, v in \mathcal{G} are covered exactly once but there might be some edges between some v_{t_i} , $v_{t_{i+1}}$ unused. First, observe that the number of edges remaining between any v_{t_i} and its right neighbor $v_{t_{i+1}}$ is even: Let w.l.o.g. $\delta_{\leq t_i}(v) \leq \delta_{>t_i}(v)$ and let x be the number of walks in $\mathcal{W}_{\mathcal{S}}$ that exit the vgadget to the **left** of or at v_{t_i} . Each of these x walks has to enter and also exit the v-gadget to the left of v_{t_i} , taking two non-gadget edges. This leads to a total of 2x walks not taking an edge from v_{t_i} to $v_{t_{i+1}}$ compared to the maximum possible number of walks passing through, which is an even number. Second, we claim that we can form a cycle out of this even number of edges at v_{t_i} which we can insert into any static walk entering or exiting. Recall that directed edges are used before undirected edges. In particular, at least one directed edge is used when $\delta_{\leq t_i}(v)$ is odd. Therefore, at least half of the 2x remaining edges are undirected. These edges form a cycle going back and forth between v_{t_i} and $v_{t_{i+1}}$.

In the end, we have constructed a set of walks starting at a distinct start-terminal out of V_S and ending at a distinct end-terminal out of V_E that are edge-disjoint and use every edge once. This is a static walk exact edge-cover for S with start- and end-terminals V_S, V_E .

Lemma 6.5. A static walk exact edge-cover in S corresponds to a temporal walk exact edge-cover in G.

Proof. Let W_S be a static walk eec for S. Note that one cannot directly translate W_S : For a temporal walk eec, walks must exit a vertex via a time label greater than the label by which they entered the vertex. For the static graph S, this corresponds to (1) any walk has to enter a v-gadget to the left of where it exits. However, this may be violated by a static walk eec due to the undirected edges in S. We show that the walks in W_S can be transformed such that property (1) holds. This is done by switching suffixes between overlapping walks.

Let $W_1 \in \mathcal{W}_S$ be an arbitrary walk violating (1), i. e., it enters the v-gadget at v_{t_β} and exits at v_{t_α} with $t_\beta > t_\alpha$. This implies that W_1 uses undirected edges from v_{t_β} to v_{t_α} . We now show how we switch suffixes to reduce the *time travel distance* $t_\alpha - t_\beta$ by at least one as long as $t_\alpha - t_\beta < 0$ which ultimately leads to $t_\alpha - t_\beta \geq 0$. Refer to Figure 12 for an illustration.

 W_1 is taking an undirected edge $\{v_{t_{\alpha+1}}, v_{t_{\alpha}}\}$. By construction there are at least as many directed as undirected edges and every edge is part of a walk in the eec, so there has to be a directed edge $(v_{t_{\alpha}}, v_{t_{\alpha+1}})$ which is contained in a walk $W_2 \in W_S$ entering the v-gadget at $t_{\alpha'}$ and exiting at t_{γ} with $t'_{\alpha} \leq t_{\alpha} < t_{\gamma}$. We now switch the suffixes of W_1 and W_2 at $v_{t_{\alpha}}$: Let s(W), e(W) denote the startant end-terminal of a walk and W[a : b] the subwalk of W between a and b. Then we define $W'_1 = W_1[s(W_1) : v_{t_{\alpha}}] \circ W_2[v_{t_{\alpha}}, e(W_2)]$ and $W'_2 = W_2[s(W_2) : v_{t_{\alpha}}] \circ W_1[v_{t_{\alpha}}, e(W_1)]$, where \circ is the concatenation operator. Then W_1 exits the v-gadget at $v_{t_{\gamma}}$ which is right of $v_{t_{\alpha}}$, so the time travel distance decreased $(t_{\gamma} - t_{\beta} < t_{\alpha} - t_{\beta})$. Further note that since $t'_{\alpha} \leq t_{\alpha}, W'_2$ which enters the v-gadget at t'_{α} and exits at t_{α} , still satisfies (1). So we reduced the backwards

time travel distance of W_1 by at least one without breaking any other walks.

After redirecting every walk of W_S if necessary, we get a static walk eec W'_S which satisfies property (1). Now, we can directly translate W'_S into a temporal eec for \mathcal{G} by contracting the vertex-gadgets back into single vertices.

Having proven that the problems on \mathcal{G} and \mathcal{S} are equivalent, we proceed to show the transformation of \mathcal{S} into an undirected static graph \mathcal{S}' with equivalent walk eecs and how to solve SWALKEEC for \mathcal{S} using \mathcal{S}' .

Lemma 6.6. A static walk exact edge-cover for S can be found in polynomial time, if one exists.

Proof. Let (u, v) be a directed edge in S. Then a static walk eec has to contain exactly one walk that includes (u, v). We can interpret this walk as two walks – the prefix-walk before (u, v) and the suffix-walk after (u, v). Therefore, we can remove (u, v) and add a new end-terminal connected to u and a new start-terminal connected to v. Using this process, we can transform S into an undirected graph S'.

For S' we can use Lemma 6.7 to find a static walk eec if it exists with $S = V_S$ and $T = V_E$.

Given a solution for S', we turn all the artificial start- and end-terminals back into directed edges and concatenate the corresponding walks. Note that this concatenation may lead to cycles that only contain terminals created from directed edges, and no true terminals. However, if such cycles exist, at least one of them must share a vertex v with a walk that connects true terminals, because the graph is connected. This cycle can be inserted into the walk when it visits v. We can repeat this until no cycles are left, and we are left with a collection of walks going from true start-terminals to true end-terminals.

For the proof of Lemma 6.6, need an algorithm solving SWALKEEC on an undirected graph with fixed terminals in polynomial time. That this is possible, we show below.

Lemma 6.7. Let G be a connected undirected graph and $S, T \subseteq V(G)$ such that $S \cap T = \emptyset$, |S| = |T|, and every vertex in $S \cup T$ has degree one. There exists a static walk exact edge-cover using |S| walks of G such that each walk starts in S and finishes in T if and only if

- every vertex in $V(G) \setminus (S \cup T)$ has even degree, and
- the size of the minimum S-T edge-cut is |S|.

Moreover, if such an eec exists, it can be found in polynomial time.

Proof. Clearly, if such a static walk eec of size |S| exists, there exist |S| many edge-disjoint walks each starting in a vertex in S and terminating in a vertex in T. It is well-known that if there is an s-t walk W in a graph G, then there exists s-t path P such that the edges of P form a subset of the edges of W. It follows that there are |S| many edge-disjoint paths from S to T. Therefore, by Menger's theorem (Menger 1927; Diestel 2012), the size of the minimum S-T edge-cut is |S|. Moreover, for every vertex v in $V(G) \setminus (S \cup T)$, each walk enters v the same number of times as it leaves v and

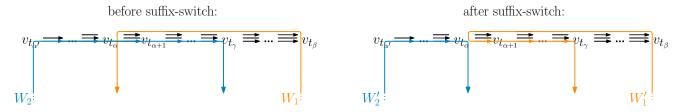


Figure 12: Illustration of how a walk W_1 is adjusted if it exits the v-gadget left of where it enters it. At $v_{t_{\alpha}}$ we swap the suffixes of W_1 and W_2 , resulting in the new walks W'_1, W'_2 .

each edge is visited by exactly one walk exactly once. Hence every vertex in $V(G)\setminus (S\cup T)$ has even degree.

On the other hand, assume that every vertex in $V(G) \setminus (S \cup$ T) has even degree, and the size of minimum S-T edge-cut is |S|. By Menger's theorem, there exists |S| edge-disjoint paths from a vertex in S to a vertex in T and we can find such set \mathcal{P} of paths for example by Ford-Fulkerson's algorithm (Edmonds and Karp 1972). Since vertices in $S \cup T$ all have degree one, each of these paths starts in a different vertex of S and terminates in a different vertex of T and these paths cover all the edges incident on vertices in $S \cup T$. Note that in $G' = G - \bigcup_{P \in \mathcal{P}} E(P)$ that is obtained from G by removing all the edges on some path in \mathcal{P} , every vertex in $V(G) \setminus (S \cup T)$ still has even degree. Moreover, since G is connected, for every vertex w that is not on any path in \mathcal{P} , exists a vertex v such that there is a w-v-path in G' and v is on a path in \mathcal{P} . To obtain a static walk eec from \mathcal{P} we follow a very similar idea to Hierholzer's algorithm (Hierholzer and Wiener 1873) for finding an Eulerian trail in a graph.

We begin with a set of walks \mathcal{W} equal to \mathcal{P} and repeatedly augment them with missing edges. Every time, we pick a vertex v that is on some walk W in \mathcal{W} such that v is still incident to at least two edges in G'. Find an Eulerian cycle Cthat starts and ends on v in the connected component of G'that contains v (for example using Hierholzer's algorithm). Let $W = W_{sv} \circ v \circ W_{vt}$, where \circ is the concatenation operator. We replace W in W by the walk $W_{sv} \circ v \circ C \circ v \circ W_{vt}$, such that W now makes a detour at v to follow the Eulerian cycle C, and we remove C from G'. We repeat until G' is empty and all edges of G are in some walk in W.

For strict walks, this construction fails as it allows exact edge-covers which are valid for non-strict walks but invalid for strict walks and, unfortunately, it cannot be directly modified to handle such cases. However, on temporal graphs where adjacent edges are never present at the same time, every strict walk is inherently non-strict, allowing the algorithm to work. Such graphs are commonly referred to as proper temporal graphs (Casteigts, Corsini, and Sarkar 2024; Christiann, Sanlaville, and Schoeters 2024).

Corollary 6.8. S-TWALKEEC with fixed terminals on proper undirected temporal graphs, i. e., $|N_t(v)| \in \{0, 1\}$ for all $t \in [t_{max}]$, can be computed in polynomial time, where $N_t(v)$ is the multiset of neighbours of v at time step t.

Additionally, we present a dynamic program for strict walks with fixed terminals on undirected graphs with exactly k (or 0) edges per time step. The algorithm keeps track

of possible current endpoints, as in Proposition 5.1. When there are exactly k edges at a time, every walk has to cover one edge and the next configuration from given current endpoints is unique.

Theorem 6.9. S-TWALKEEC with fixed terminals V_S , V_E on undirected temporal graphs where $|E_t| \in \{0, k\}$ for all $t \in [t_{\max}]$, can be computed in time $\mathcal{O}(2^{|V_S|} \cdot |V_S| \cdot t_{\max})$.

Proof. Let \mathcal{G} be a temporal graph with exactly 0 or k edges at each time step, and let V_S , V_E be multisets of vertices in \mathcal{G} denoting the start- and end-terminals, respectively. Since the walks of the exact edge-cover are strict, each walk must cover exactly one edge in each time step with k edges.

We denote by walks(v, t) the number of walks at vertex v after the edges at time t have been traversed. Initially, walks(v, 0) is set to the number of occurrences of v in V_S , i. e., the number of walks starting in v. We show that the next configuration is unique.

Assume the algorithm processes k edges at time step t. Observe that if a walk eec with the given terminals exists, all walks must leave their current vertices; otherwise, they cannot cover any edge. Since the number of walks equals the number of edges to be covered, it follows that $\delta_t(v) \ge \text{walks}(v, t - 1)$, and since any edge not taken by a walk from v is taken towards v, we have walks(v, t) = $\delta_t(v) - \text{walks}(v, t - 1)$. This computation is performed for every vertex v, yielding a unique configuration for t.

Now, we check whether such a configuration is actually possible. As there are k edges, there are exactly 2^k ways to orient the edges. Each such orientation requires a unique configuration of walks in order to be traversable (one walk at the source of each directed edge in the orientation). If one of the 2^k orientations fits the configuration encoded by walks(v, t - 1) for all v, then the k edges at time step t can be covered by the walks starting in V_S and the configuration encoded by walks $(v, t) = \delta_t(v) - \text{walks}(v, t - 1)$ is valid. Otherwise, if there is no such orientation, the k edges at time step t cannot be covered by the walks starting in V_S and there exists no walk eec with the given terminals.

After processing all temporal edges, we check whether walks (v, t_{max}) equals the number of occurrences of v in V_E , i. e., the number of walks ending at v. If so, the entries in walks(v, t) encode a strict walk eec; otherwise, no strict walk eec exists for the given terminals.

For temporal graphs with an arbitrary number of edges per time step, the complexity of S-TWALKEEC remains an open question.

7 Conclusion

We introduce exact edge-covers (eecs) on temporal graphs with three journey variants: paths, trails and walks, aiming to capture the subclass of temporal graphs that model realworld transit networks. We provide a comprehensive analysis of the computational complexity of the eec problem and observe fundamental differences between covering with paths/trails and covering with walks.

Several open problems remain, motivated by both theory and practical considerations. On the theoretical side, it would be interesting to explore whether walk eecs can be approximated and to resolve the open case for strict walks on undirected graphs with fixed terminals. Additionally, for paths, we observed that eecs are efficiently computable on DAGs and bidirected trees. So, an open question is to classify the subclasses of graphs for which these generally hard problems are polynomial-time solvable. Designing efficient algorithms for paths and trails with parameters arising from real-life applications is also an important direction.

On the applied side, several variants of the model could be explored. Our focus was on the exact covering version of the problem, as it captures scenarios where a connection cannot be used by multiple vehicles at the same time, such as railroads, where only one train can occupy a track at a time. Additionally, studying the exact version implicitly minimizes the resources, like fuel, needed to satisfy the connections. However, the non-exact case is also interesting to explore. While our negative results still apply, the algorithms would need significant adjustments or entirely new approaches.

A completely different, and "complementary", direction is to consider that the underlying temporal graph is *provided* as a collection of "few" temporal journeys and study scheduling and other combinatorial problems on this class of graphs. This natural parameter which, to the best of our knowledge, has not been studied yet, defines a structured family of temporal graphs. Can this parameter allow for efficient algorithms in temporal graphs? If yes, then this will be a very positive exception in the literature.

8 Acknowledgments

This work was supported by the German Federal Ministry for Education and Research (BMBF) through the project "KI Servicezentrum Berlin Brandenburg" (01IS22092).

References

Adamson, D.; Gusev, V. V.; Malyshev, D.; and Zamaraev, V. 2022. Faster Exploration of Some Temporal Graphs. In *1st Symposium on Algorithmic Foundations of Dynamic Networks (SAND 2022)*, 5:1–5:10.

Alfieri, A.; Groot, R.; Kroon, L.; and Schrijver, A. 2006. Efficient circulation of railway rolling stock. *Transportation Science*, 40(3): 378–391.

Arrighi, E.; Fomin, F. V.; Golovach, P. A.; and Wolf, P. 2023. Kernelizing Temporal Exploration Problems. In *18th International Symposium on Parameterized and Exact Computation (IPEC 2023)*, 1:1–1:18. Bentert, M.; Himmel, A.; Nichterlein, A.; and Niedermeier, R. 2020. Efficient computation of optimal temporal walks under waiting-time constraints. *Appl. Netw. Sci.*, 5(1): 73.

Bilò, D.; D'Angelo, G.; Gualà, L.; Leucci, S.; and Rossi, M. 2022. Blackout-Tolerant Temporal Spanners. In *Algorithmics of Wireless Networks (ALGOSENSORS 2022)*, 31–44.

Bilò, D.; D'Angelo, G.; Gualà, L.; Leucci, S.; and Rossi, M. 2022. Sparse Temporal Spanners with Low Stretch. In *European Symposium on Algorithms (ESA 2022)*, 19:1–19:16.

Bui-Xuan, B.; Ferreira, A.; and Jarry, A. 2003. Computing Shortest, Fastest, and Foremost Journeys in Dynamic Networks. *Int. J. Found. Comput. Sci.*, 14(2): 267–285.

Bumpus, B. M.; and Meeks, K. 2022. Edge Exploration of Temporal Graphs. *Algorithmica*, 688–716.

Casteigts, A.; Corsini, T.; and Sarkar, W. 2024. Simple, strict, proper, happy: A study of reachability in temporal graphs. *Theoretical Computer Science*, 991: 114434.

Christiann, E.; Sanlaville, E.; and Schoeters, J. 2024. On Inefficiently Connecting Temporal Networks. In *3rd Symposium on Algorithmic Foundations of Dynamic Networks* (*SAND 2024*). Schloss Dagstuhl–Leibniz-Zentrum für Informatik.

Chung, F. 1980. On the coverings of graphs. *Discrete Mathematics*, 30(2): 89–93.

Cygan, M.; Fomin, F. V.; Kowalik, L.; Lokshtanov, D.; Marx, D.; Pilipczuk, M.; Pilipczuk, M.; and Saurabh, S. 2015. *Parameterized Algorithms*. Springer. ISBN 978-3-319-21274-6.

Deligkas, A.; Eiben, E.; Goldsmith, T.; and Skretas, G. 2023. Being an Influencer is Hard: The Complexity of Influence Maximization in Temporal Graphs with a Fixed Source. In *International Conference on Autonomous Agents and Multiagent Systems (AAMAS 2023)*, 2222–2230.

Deligkas, A.; Eiben, E.; and Skretas, G. 2023. Minimizing Reachability Times on Temporal Graphs via Shifting Labels. In *International Joint Conference on Artificial Intelligence* (*IJCAI 2023*), 5333–5340.

Diestel, R. 2012. *Graph Theory, 4th Edition*, volume 173 of *Graduate texts in mathematics*. Springer. ISBN 978-3-642-14278-9.

Donald, A. 1980. An upper bound for the path number of a graph. *Journal of Graph Theory*, 4(2): 189–201.

Downey, R. G.; and Fellows, M. 2013. *Fundamentals of parameterized complexity*. Texts in Computer Science. Springer.

Edmonds, J.; and Karp, R. M. 1972. Theoretical Improvements in Algorithmic Efficiency for Network Flow Problems. *J. ACM*, 19(2): 248–264.

Enright, J. A.; Meeks, K.; and Skerman, F. 2021. Assigning times to minimise reachability in temporal graphs. *J. Comput. Syst. Sci.*, 115: 169–186.

Erdös, P.; Goodman, A. W.; and Pósa, L. 1966. The Representation of a Graph by Set Intersections. *Canadian Journal of Mathematics*, 18: 106–112.

Erlebach, T.; Hoffmann, M.; and Kammer, F. 2021. On temporal graph exploration. *Journal of Computer and System Sciences*, 119: 1–18.

Erlebach, T.; and Spooner, J. T. 2023. Parameterised temporal exploration problems. *Journal of Computer and System Sciences*, 135: 73–88.

Even, S.; Itai, A.; and Shamir, A. 1975. On the complexity of time table and multi-commodity flow problems. In *16th annual symposium on foundations of computer science (sfcs 1975)*, 184–193. IEEE.

Fan, G. 2002. Subgraph Coverings and Edge Switchings. *Journal of Combinatorial Theory, Series B*, 84(1): 54–83.

Fleischner, H. 1990. *Eulerian graphs and related topics*. Elsevier.

Hierholzer, C.; and Wiener, C. 1873. Über die Möglichkeit, einen Linienzug ohne Wiederholung und ohne Unterbrechung zu umfahren. *Mathematische Annalen*, 6(1): 30– 32.

Kempe, D.; Kleinberg, J.; and Kumar, A. 2002. Connectivity and inference problems for temporal networks. *Journal of Computer and System Sciences*, 64(4): 820–842.

László, L. 1968. On covering of graphs. Theory of Graphs.

Marino, A.; and Silva, A. 2022. Eulerian Walks in Temporal Graphs. *Algorithmica*, 85: 805–830.

Menger, K. 1927. Zur allgemeinen kurventheorie. *Funda*menta Mathematicae, 10(1): 96–115.

Michail, O. 2016. An Introduction to Temporal Graphs: An Algorithmic Perspective. *Internet Mathematics*, 12(4): 239–280.

Pyber, L. 1991. Covering the edges of a graph by ... In Sets, Graphs and Numbers, Colloquia Mathematica Societatis János Bolyai, volume 60, 583–610.

Pyber, L. 1996. Covering the edges of a connected graph by paths. *journal of combinatorial theory, Series B*, 66(1): 152–159.

Schwartz, S. 2022. An overview of graph covering and partitioning. *Discrete Mathematics*, 112884.

Vazifeh, M. M.; Santi, P.; Resta, G.; Strogatz, S. H.; and Ratti, C. 2018. Addressing the minimum fleet problem in on-demand urban mobility. *Nature*, 557(7706): 534–538.

Wu, H.; Cheng, J.; Huang, S.; Ke, Y.; Lu, Y.; and Xu, Y. 2014. Path problems in temporal graphs. *Proceedings of the VLDB Endowment*, 7(9): 721–732.

Zschoche, P. 2023. Restless Temporal Path Parameterized Above Lower Bounds. In 40th International Symposium on Theoretical Aspects of Computer Science (STACS 2023), volume 254, 55:1–55:16.