# Orbital magnetoelectric coupling of three dimensional Chern insulators

Xin Lu,<sup>1,\*</sup> Renwen Jiang,<sup>1,\*</sup> and Jianpeng Liu<sup>1,2,3,†</sup>

<sup>1</sup>School of Physical Science and Technology, ShanghaiTech University, Shanghai 201210, China

<sup>2</sup>ShanghaiTech Laboratory for Topological Physics,

ShanghaiTech University, Shanghai 201210, China

<sup>3</sup>Liaoning Academy of Materials, Shenyang 110167, China

(Dated: August 30, 2024)

Orbital magnetoelectric effect is closely related to the band topology of bulk crystalline insulators. Typical examples include the half quantized Chern-Simons orbital magnetoelectric coupling in three dimensional (3D) axion insulators and topological insulators, which are the hallmarks of their nontrivial bulk band topology. While the Chern-Simons coupling is well defined only for insulators with zero Chern number, the orbital magnetoelectric effects in 3D Chern insulators with nonzero (layer) Chern numbers are still open questions. In this work, we propose a never-mentioned quantization rule for the layer-resolved orbital magnetoelectric response in 3D Chern insulators, the gradient of which is exactly quantized in unit of  $e^2/h$ . By theoretical analysis and numerical simulations, we demonstrate that the quantized orbital magnetoelectric response remains robust for various types of interlayer hoppings and stackings, even against disorder and lack of symmetries. We argue that the robustness has a topological origin and protected by layer Chern number. It is thus promising to observe the proposed quantized orbital magnetoelectric response in a slab of 3D Chern insulator thanks to recent experimental developments.

Band insulators can be classified into different topological phases according to different topological invariants [1–4]. One important and basic topological invariant is the Chern number for two dimensional (2D) systems [1, 2, 5], which describes the winding number of hybrid Wannier centers of Bloch energy bands within 2D Brillouin zone [6], or the effective number of gapless chiral edge states [6, 7]. Those time-reversal-broken band insulators with nonzero Chern number are called Chern insulators, or quantum anomalous Hall (QAH) insulators, since they would exhibit quantum Hall effect in the absence of macroscopic magnetic field [8–10]. One can generalize the notion of 2D Chern insulators to its 3D counterpart by stacking an infinite number of 2D Chern insulators along the vertical axis [11–14]. In principle, one can stack 2D Chern insulators along any direction so that one can define three independent Chern numbers  $(C_x, C_y, C_z)$ , called Chern vector [15, 16], to characterize 3D band insulators. If the interlayer hopping is weak enough such that the bulk gap remains opened, such a 3D band insulator, named 3D Chern insulator, is adiabatically connected to an infinite number of decoupled 2D Chern-insulator layers.

Topological 3D band insulators are known to exhibit non-trivial orbital magnetoelectric (OME) responses. The OME coupling  $\alpha_{\mu\nu}$  is defined as the change in bulk electric polarization  $P_{\mu}$  while applying magnetic field  $B_{\nu}$ , or equivalently the variation of bulk orbital magnetization  $M_{\nu}$  induced by external electric field  $\mathcal{E}_{\mu}$ :  $\alpha_{\mu\nu} = \partial P_{\mu}/\partial B_{\nu} = \partial M_{\nu}/\partial \mathcal{E}_{\mu}$  with  $\mu, \nu = x, y, z$ . This response is odd under inversion and time-reversal symmetry so that it vanishes if either of two symmetries is present. 3D time-reversal-protected topological insulators are classified by  $\mathbb{Z}_2$  invariant [4, 17–19], which exhibits a half quantized bulk diagonal Chern-Simons OME

response  $\alpha_{\mu\nu}=e^2/2h\,\delta_{\mu\nu}$ , modulo an integer multiple of  $e^2/h$ , once the surface state is gapped out [20, 21]. However, the Chern-Simons coupling is well defined only for bulk band insulators with zero Chern number within any 2D plane in momentum space, namely with vanishing Chern vector. This is because the expression of the Chern-Simons OME coupling coefficient involves an integration of Chern-Simons 3-form defined by the occupied Bloch states over the 3D Brillouin zone [20, 21], which requires the existence of a smooth and periodic gauge throughout the 3D Brillouin zone [22–24]. However, such a gauge is non-existing for 3D Chern insulators due to topological obstruction.

Nevertheless, nothing forbids 3D Chern insulators to have a topological OME response. Intuitively, let us consider a 3D Chern insulator with Chern vector  $\mathbf{C}$  =  $(0,0,C_z)$ , where  $C_z=C(C\in\mathbb{Z},C\neq0)$  with interlayer distance d. What would happen if a non-disruptive electric field is applied assuming the interlayer coupling is weak? On the one hand, since 3D Chern insulator is adiabatically connected to trivial stacking of 2D Chern insulators, the off-diagonal  $\alpha_{xz}$  or similar components should behave similarly as in the 2D case [25]. If a uniform electric field  $\mathcal{E}_x$  is applied along the x axis, a transverse anomalous Hall current flowing along the y direction would be induced due to the non-zero Chern number, with  $j_y = Ce^2/(dh)\mathcal{E}_x$ . The bulk anomalous Hall current would naturally generate orbital magnetization M via  $\nabla \times \mathbf{M} = \mathbf{j}$ , giving rise to an off-diagonal OME response, with its response coefficient varying linearly in real space, i.e.,  $\partial_x \alpha_{zx} = -Ce^2/hd$  [25]. On the other hand, if a uniform electric field along the z direction  $(\mathcal{E}_z)$ is applied, the surface-state occupation will be different for every layer due to the vertical electrostatic potential drop. Then, the uneven distribution of electrons among

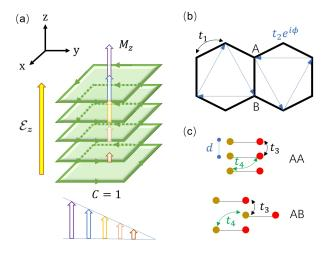


FIG. 1. (a) Sketch map for quasi-3D Chern insulator. When  $\mathcal{E}_z$  is applied, different layers have layer-dependent responses that the layer-resolved  $M_z$ s change linearly. (b) Honeycomb lattice for 2D Haldane model on which the hopping  $t_1$  and  $t_2 \exp(i\phi)$  are marked. (c) Two ways of stacking: AA-stacking and AB-stacking. Unless mentioned ad hoc, we always use  $t_1=1,\ t_2=1/3,\ \phi=\pi/3,\ t_3=0.2,\ t_4=0.15$  and the staggered mass term is set to zero.

the chiral edge states of each Chern-insulator layer (in the weakly coupled situation) would cause a layer-resolved  $M_z$ , which may be manifested as a new type of diagonal OME effect which is unique to 3D Chern insulators, as schematically shown in Fig. 1(a).

Layer-resolved orbital magnetization— Although the total diagonal  $\alpha_{zz}$ , only relevant in 3D case, is vanishing if a mirror plane  $\mathcal{M}_z$  exists, the layer-resolved  $\alpha_{zz}^{(l)}$  (with layer index l), which measures the change of layer-resolved orbital magnetization  $M_z^{(l)}$  under a weak  $\mathcal{E}_z$ , may be finite. To define  $\alpha_{zz}^{(l)}$  in the thermodynamic limit, we need to define a layer-projected orbital magnetization  $M_z^{(l)}$  using [26]

$$M_z = \frac{e}{\hbar A} \operatorname{Im} \operatorname{Tr} \{ \hat{P} x \hat{Q} (\hat{H} - \mu) \hat{Q} y \hat{P} - \hat{Q} x \hat{P} (\hat{H} - \mu) \hat{P} y \hat{Q} \},$$
(1)

where  $\hat{P} = \sum_{E_n < \mu} |\psi_n\rangle\langle\psi_n|$  and  $\hat{Q} = 1 - \hat{P}$  are the projection operators onto the occupied and unoccupied subspaces, respectively. The chemical potential  $\mu$  is at charge neutrality, x,y are 2D position operators and A is the system area in the x-y plane. "Tr" in the above equation means taking the trace over the whole Hilbert space. Since  $\mathcal{E}_z$  would break the translation symmetry in the z direction, it is natural to consider a slab geometry so that  $M_z^{(l)}$  can be suitably expressed in the basis of the Bloch function [27]

$$|\psi_{n\mathbf{k}}\rangle = \sum_{s} \sum_{l=1}^{N_{\rm L}} C_{sl,n}(\mathbf{k}) |sl,\mathbf{k}\rangle, \quad \mathbf{k} = (k_x, k_y), \quad (2)$$

where s means sublattice index in the unit cell, l layer index, n band index and  $N_{\rm L}$  number of 2D layers in the z direction. Then, we can express  $M_z$  in the Bloch function basis as

$$M_{z} = \frac{e}{2\hbar A} \operatorname{Im} \left\{ \epsilon_{z\alpha\beta} \sum_{s \, l} \sum_{\mathbf{k}} \sum_{\substack{n,n' \in \mathcal{O}, \\ m \in e}} C_{sl,n}(\mathbf{k}) C_{sl,n'}^{*}(\mathbf{k}) \right.$$

$$\times (E_{m\mathbf{k}} - \mu) \langle u_{n\mathbf{k}} | \partial_{k_{\alpha}} u_{m\mathbf{k}} \rangle \langle \partial_{k_{\beta}} u_{m\mathbf{k}} | u_{n'\mathbf{k}} \rangle \left. \right\}$$

$$- \frac{e}{2\hbar A} \operatorname{Im} \left\{ \epsilon_{z\alpha\beta} \sum_{s \, l} \sum_{\mathbf{k}} \sum_{\substack{m,m' \in \mathcal{O}, \\ n \in \mathcal{O}}} C_{sl,m}(\mathbf{k}) C_{sl,m'}^{*}(\mathbf{k}) \right.$$

$$\times (E_{n\mathbf{k}} - \mu) \langle u_{m\mathbf{k}} | \partial_{k_{\alpha}} u_{n\mathbf{k}} \rangle \langle \partial_{k_{\beta}} u_{n\mathbf{k}} | u_{m'\mathbf{k}} \rangle \left. \right\}$$

$$\equiv \sum_{l} M_{z}^{(l)},$$

where o/e for occupied/empty states,  $|u_{n\mathbf{k}}\rangle$  is the periodic part of  $|\psi_{n\mathbf{k}}\rangle$  and  $\epsilon_{z\alpha\beta}$  with  $\alpha,\beta=x,y$  is the antisymmetric tensor. The layer-resolved magnetization of the l-th layer  $M_z^{(l)}$  is then defined by summing over all the degrees of freedom except the layer index. For illustration, we model the 2D Chern-layer constituents of 3D Chern insulator by 2D Haldane model. Without loss of generality, the Chern number for each layer alone is set to be C = -1 and interlayer coupling is weak such that the bulk gap remains finite. Details of parameters is shown in Fig. 1(b). In our numerical calculations, we consider two types of stacking, AA and AB, as illustrated in Fig. 1(c) and the slab consists of five or six layers. The k mesh is set to  $100 \times 100$ . The chemical potential  $\mu$  is determined by looking for charge neutrality point in the same system with open boundary conditions. Then,  $\alpha_{zz}^{(l)}$  can be obtained numerically by finite difference, namely the ratio between change in  $M_z^{(l)}$  and finite external electric

We find that  $M_z^{(l)}$  varies linearly for weak electric field for both types of stacking, independent of number of layers (see Fig. 1 in Supplemental Materials [25]). The obtained  $\alpha_{zz}^{(l)}$  is quantized to integers if  $N_{\rm L}$  odd or to half-integers if  $N_{\rm L}$  even, as shown in Table I. The distribution is symmetric to the central plane of the system and the total  $\alpha_{zz}$  is indeed vanishing as dictated by mirror symmetry. The quantization is only limited to 1% precision due to the finite-size effect [25].

Note that applying a vertical electric field induces a constant electrostatic potential drop between the two adjacent layers. Each layer acquires a layer-dependent onsite energy  $e\mathcal{E}_z dl$ . If  $\mathcal{E}_z$  is so weak that the electrostatic potential drop between the top and bottom layers can be treated as a perturbation to the system, then  $\alpha_{zz}^{(l)}$  can be determined semi-analytically using perturbation theory. We need to factorize all the changes linear in  $\mathcal{E}_z$  among  $|u_{n\mathbf{k}}\rangle$ ,  $C_{sl,n}(\mathbf{k})$ ,  $E_{n\mathbf{k}}$  and  $|\partial_{k_\alpha}u_{n\mathbf{k}}\rangle$  and chemical potential  $\mu$ . Then, after considerable algebra, a semi-analytic formula including all the above four contributions for  $\alpha_{zz}^{(l)}$ 

TABLE I. Layer-resolved  $\alpha_{zz}^{(l)}$  in units of  $e^2/h$  obtained by numerical finite difference and those evaluated by perturbation theory given in the parenthesis.

Layer Index	1	2	3	4	5	6
AA,5	1.9893 (1.9905)	0.9971 (0.9982)	-0.0010 (9.80E-14)	-0.9990 (-0.9982)	-1.9918 (-1.9905)	/
AB,5	1.9289 (1.9739)	0.9525 (0.9973)	-0.0456 (5.29E-05)	-1.0424 (-0.9974)	-2.0194 (-1.9739)	/
AA,6	2.5365(2.4894)	1.5444 (1.4974)	$0.5464 \ (0.4992)$	-0.4519 (-0.4992)	-1.4502 (-1.4974)	-2.4423 (-2.4894)
AB,6	2.4863 (2.4727)	1.5098 (1.4962)	0.5123 (0.4987)	-0.4855 (-0.4990)	-1.4828 (-1.4963)	-2.4592 (-2.4727)

is derived. Details are given in Sec. III of Supplemental Materials [25]. We say "semi-analytic" since the determination of the chemical potential still requires solving numerically the system with open boundary condition, which is unavoidable due to the presence of gapless surface states in 3D Chern insulators.

Therefore, one can directly calculate  $\alpha_{zz}^{(l)}$  using only the energy and Bloch functions of the unperturbed system. As shown in the parenthesis of Table I,  $\alpha_{zz}^{(l)}$  obtained by semi-analytic perturbation theory follow exactly the same quantization rule as those calculated by numerical finite-difference method. Since the layer index l, the choice of which is a priori arbitrary, appears in perturbation formula [25], the final formula seems to depend on the "layer index gauge choice" at the first glance. Eventually, we can prove that the layer-resolved responses turns out to be "layer index gauge independent" as proved in Sec. IVof Supplemental Materials [25].

It worth a while to think that in a slab geometry, since the more layers there are, the greater the response coefficients on both sides, would not the corresponding  $\alpha_{zz}^{(l)}$  diverge if the total number of layers went to infinity? However, when the total number of layers increases to a certain extent, even a very small electric field applied in the z direction will cause Zener tunneling and the system then is no longer an insulator. This imposes a truncation to the otherwise diverging layer-resolved OME response.

To understand the origin of the quantization in  $\alpha_{zz}^{(l)}$ , one can consider the simplest case where neighboring layers are completely decoupled from each other such that the Hamiltonian is block diagonal in layer space. The only contribution to  $\alpha_{zz}^{(l)}$  comes from  $E_{n\mathbf{k}} - \mu$ . Then, we can prove exactly that the difference in  $\alpha_{zz}^{(l)}$  between the two neighboring layers is quantized (see Sec. V of Supplemental Materials [25])

$$\alpha_{zz}^{(l+1)} - \alpha_{zz}^{(l)} = C \frac{e^2}{h},$$
 (4)

or equivalently,

$$\frac{\partial \alpha_{zz}(l)}{\partial l} = C \frac{e^2}{h}.$$
 (5)

This quantization rule remains robust even in the presence of considerable interlayer hopping, as shown in Table II with C = -1. Knowing that the total  $\alpha_{zz}$  is vanishing, we can deduce that  $\alpha_{zz}^{(l)}$  is integer quantized in

units of  $e^2/h$  for odd number of layers or half-integer quantized for even number of layers, consistent with the previous findings. This is expected since the interlayer decoupled case is adiabatically connected to the above weakly coupled case.

The topological origin of the quantization rule is more transparent if we invoke the interpretation of OME coupling by the bulk-edge correspondence. It is precisely the chiral edge states that give rise to the quantized  $\partial_l \alpha_{zz}(l)$  in a 3D Chern insulator. Intuitively, 3D Chern insulator is formed by stacking  $N_{\rm L}$  2D Chern insulators with, for example, C = 1. There must be  $N_{\rm L}$  chiral edge states flowing around each layer and a charge neutral  $\mu$  crosses with all the edge states. A weak uniform  $\mathcal{E}_z$  induces different occupation for the edge states of different layer when the system is back to equilibrium. The redistribution of electrons among different layers can be equivalently modelled by layer-resolved chemical potential  $\mu^{(l)} = \mu_0 + e\mathcal{E}_z d_0 (l - \Delta l_{N_L})$ , where  $\mu_0$  is the chemical potential in the absence of electric field and  $\Delta l_{N_{\rm L}} = (N_{\rm L} + 1)/2$  such that the total number of electrons is unchanged, namely  $\sum \mu^{(l)} = N_{\rm L}\mu_0$ . Since the chemical potential is in the bulk gap, all the changes in  $M_z^{(l)}$  stems from the surface-state contribution [6, 27–29]:

$$M_z^{(l)} = \mu^{(l)} \frac{2\pi e}{\hbar} C_z(l)$$
 (6)

Therefore, we can get a simple formula for  $\alpha_{zz}^{(l)}$  as follows

$$\alpha_{zz}^{(l)} = \frac{\partial M_z^{(l)}}{\partial \mu^{(l)}} \frac{\partial \mu^{(l)}}{\partial \mathcal{E}} = C_z(l) \frac{e^2}{h} (l - \Delta l_{N_L}), \tag{7}$$

consistent with Eq. (4) knowing that  $C_z(l) = C$ . The behavior for even and odd number of layers are given precisely by the shift  $\Delta l_{N_{\rm L}}$ . This picture is exact in the interlayer decoupled case and can be generalizable to the weakly coupled case by the topological argument, as long as the bulk gap is not closed so that the layer Chern number remains quantized  $C_z(l) = C$  [30–33].

Layer-resolved electric polarization— The same quantization rules also exist for a genuine 3D Chern insulator in which the vertical stacking of 2D Chern layers goes to infinity with periodic boundary condition. To evaluate  $\alpha_{zz}^{(l)}$ , it is convenient to calculate the change of layer-resolved polarization  $P_z^{(l)}$  [34] under a finite weak magnetic field  $B_z$ . By adopting a magnetic field commensurate with crystalline lattice, we restore the translational

TABLE II. Difference between  $\alpha_{zz}^{(l)}$  of neighboring layers in units of  $e^2/h$  obtained by numerical finite difference and those evaluated by perturbation theory given in the parenthesis.

$\alpha_{zz}^{(l+1)} - \alpha_{zz}^{(l)}$	l = 1	l=2	l=3	l=4	l=5
AA,5	-0.9921(-0.9922)	-0.9982(-0.9982)	-0.9980(-0.9982)	-0.9927(-0.9922)	/
AB,5	-0.9794(-0.9766)	-0.9981(-0.9972)	-0.9968(-0.9972)	-0.9770(-0.9766)	/
AA,6	-0.9921(-0.9920)	-0.9980(-0.9982)	-0.9983(-0.9983)	-0.9983(-0.9982)	-0.9921(-0.9920)
AB,6	-0.9764(-0.9766)	-0.9976(-0.9975)	-0.9978(-0.9977)	-0.9973(-0.9972)	-0.9764(-0.9765)

symmetry in all the three directions such that  $\alpha_{zz}^{(l)}$  is determined in the thermodynamic limit without explicitly invoking finite-size effect in the slab geometry.

Before calculating  $\alpha_{zz}^{(l)}$ , we need to properly define the electronic contribution of layer polarization  $P_z^{(l)}$ , which can be written in terms of the maximally localized Wannier center for each layer in the stacking direction, denoted as  $\bar{z}_l$  [34]

$$P_z^{(l)} = -\frac{e}{\Omega d}\bar{z}_l \tag{8}$$

where  $\Omega$  is the size of the 2D magnetic unit cell, interlayer distance is constant d=1 and the averaged maximally localized Wannier center is proportional to the averaged Berry phase  $\theta_l$  calculated by parallel-transport method [34, 35]

$$\bar{z}_l = \frac{N_{\rm L}d}{N_k} \sum_{l} \frac{-\theta_l}{2\pi} \,. \tag{9}$$

where  $N_k$  is the total number of **k** points in the x-y plane. In practice, parallel-transport method gives  $N_L N_k$  Berry phases, which are then categorized into  $\theta_l$  of different layers based on the smallest distance criterion. Here  $N_L$  is the number of layers in an artificially chosen slab, and here we consider infinite stacking of slabs with periodic boundary condition imposed, so that the vertical size of 3D Brillouin zone is set to  $2\pi/(N_L d)$ .

Using the same parameters as before, it turns out that even with a relative strong interlayer coupling  $(t_3, t_4)$  is of the same order magnitude as  $t_2$ ), the Wannier centers sit closely to each layer [25]. In practice, we use a magnetic field such that the magnetic flux piercing the atomic unit cell is p/q = 1/30. A  $48 \times 48 \times 48$  k mesh is adopted for numerical calculations. We obtain a similar quantization rule for  $\alpha_{zz}^{(l)}$  as shown in Table III. Compared with previous calculations, the quantization is way better ( $\sim 0.1\%$ ) in such situation with fully periodic boundary condition.

By Streda formula [36], when a finite magnetic field is turned on, states would flow between valence and conduction bands while keeping the chemical potential in the bulk gap. The number of transferred states is proportional to the Chern number of the system. For example, for  $N_{\rm L}=4$ , when  $B_z$  is switched on, four states would flow from conduction to valence bands as dictated by four C=-1 2D Chern layers. Most saliently, we observe that

TABLE III. Layer-resolved response in units of  $[e^2/h]$  in the thermodynamic limit using  $\partial P/\partial B$ .

Layer Index	1	2	3	4	5
AA,4	1.499985				/
AA,5	1.999985	1.00002	0.00002	-1.00000	-2.00001
AB,4	1.50401	0.49599	-0.50555	-1.49445	/

these four states are tied exactly to four equidistant Wannier centers from the four coupled 2D Chern layers, respectively. Indeed, the quantization rule remains robust as long as the extra  $B_z$ -induced flowing states are evenly distributed among the  $N_{\rm L}$  equidistant Wannier centers, which do not necessarily coincide with the layer position. The validity of Eq. (4) even do not require uniform layer charge density when  $B_z = 0$ . The only requirement is that the bulk gap remains opened and layer Chern number remains exactly quantized as interlayer coupling is turned on, which is obvious for disorder-free 3D Chern insulators where  $k_z$  is a good quantum number.

Following the above argument, here we give a more rigorous proof of the quantization rule Eq. (4) for interlayer-coupled 3D Chern insulators. Under finite  $B_z$ , due to Streda formula, the layer charge density  $n_l$  follows  $\partial n_l/\partial B_z = C_z(l)e^2/h$  for all layers, with  $C_z(l)$  denoting layer Chern number. Therefore, whenever there is a change in the total charge density induced by  $B_z$ , it has to be equally distributed to each layer as long as  $C_z(l)$  is still well defined and quantized. The additional layer charge density leads to a change in layer-resolved polarization  $\delta P_z^{(l)} = \delta n_l \overline{z}_l/d$ , which is induced by  $B_z$ . Thus, the layer-resolved OME coupling is given by:

$$\alpha_{zz}^{(l)} = \frac{\delta P_z^{(l)}}{\delta n_l} \frac{\delta n_l}{\delta B_z} = \frac{\overline{z}_l}{d} C_z(l) \frac{e^2}{h} \,. \tag{10}$$

Note that  $\overline{z}_l$  does not necessarily sit at the corresponding layer position due to lack of symmetry. Let  $\overline{z}_l = ld + \Delta z$  as in our cases with constant interlayer distance d, then Eq. (4) follows immediately. For illustration, let us consider a slab breaking inversion and mirror symmetry by introducing a different on-site energy only on the first layer (denoted as substrate layer) such that the total response  $\alpha_{zz}$  is finite. In practice, the slab consists of five AA-stacked layers. We set the on-site energy of the first layer to be 1/6 varying the amplitude of  $t_{3,4}$ . We calculate

TABLE IV. Difference between neighboring layer-resolved response in units of  $[e^2/h]$  in systems with substrate.

$\alpha_{zz}^{(l+1)} - \alpha_{zz}^{(l)}$	l = 1	l=2	l=3	l=4
$t_3 = 0, t_4 = 0$	-0.9972	-0.9972	-0.9972	-0.9972
$t_3 = 1/6, t_4 = 0$	-0.9972	-0.9972	-0.9972	-0.9972
$t_3 = 0.3, t_4 = 0$	-0.9972	-0.9972	-0.9972	-0.9972
$t_3 = 1/6, t_4 = 3t_3/4$	-0.9934	-0.9978	-0.9978	-0.9937
$t_3 = 0.3, t_4 = 3t_3/4$	-0.9840	-0.9996	-0.9990	-0.9849

late  $\alpha_{zz}^{(l)}$  using Eq. (3) with  $90 \times 90$  k mesh. As shown in Table IV, although  $\alpha_{zz}^{(l)}$  itself does not follow any quantization rule [25], the difference between the neighboring layer-resolved responses is quantized to layer Chern number as predicted. This shows that the most intrinsic quantization rule is Eq. (4). Nevertheless, symmetry can impose additional constraints on the values of  $\Delta z$ . For example, mirror or inversion symmetry forces  $\Delta z$  to be integer or half integer, as observed in Table I and III.

Therefore, we see from above that the quantization rule Eq. 4 is precisely given by the integer number of transferred states projected to each layer, which essentially originate from the quantized layer Chern number and topological edge states in open boundary condition. This reveals again the topological nature of the quantization in  $\alpha_{zz}^{(l)}$ .

Robustness of quantization— In the presence of disorder, as long as the bulk gap is not closed by disorder such that layer Chern number remains well defined and quantized, the change of layer charge density induced by magnetic field would still remain quantized as dictated by Streda formula. Thus, the quantization rule of Eq. (4) is still valid. More numerical evidence of the robustness of Eq. (4) in the presence of disorder is given in Table V. In practice, we need to calculate  $\alpha_{zz}^{(l)}$  numerically by finitedifference in the fully open boundary conditions. Disorder is modelled by random on-site potential. Two types of disorder are introduced. The first type is that on-site energy only fluctuates in-plane repeating itself among all the layers. The second type breaks the translation symmetry such that on-site energy fluctuates among all the sites of all layers. We consider 15 disorder configurations and then analyze the results statistically. Here we set  $t_3 = 0.2$ ,  $t_4 = 0$ , and a strong disorder with amplitude  $0.4t_{3}$ .

As shown in Table V, the quantization rule remains good statistically not only for Type-I disorder preserving layer translation symmetry but also Type-II disorder breaking it. This is because the amplitude of the disorder does not close the gap so that layer Chern number can still be well defined.

Discussions— Two subtleties worth mentioning in the thermodynamic limit that  $\alpha_{zz}^{(l)}$  is only defined modulo  $N_{\rm sub}Ce^2/h$  and only the difference in  $\alpha_{zz}^{(l)}$  is physically

measurable. Both observations are rooted in the indeterminacy of electric polarization that the choice of unit cell is arbitrary. Here  $N_{\rm sub}$  is the number of inequivalent layers within the smallest unit cell. Nevertheless, the difference between  $\alpha_{zz}^{(l)}$  of two neighboring layers is measurable and is a topological quantity. The ambiguity in the branch choice of  $\alpha_{zz}^{(l)}$  is either fixed by the symmetry constraint on the total bulk response  $\sum_{l} \alpha^{(l)}$  or by boundary condition at the surface.

In summary, we propose a diagonal layer-resolved OME response in 3D Chern insulator, which have not been studied before. Most saliently, this OME response is quantized or half-quantized to  $e^2/h$  in the presence of inversion or mirror symmetry. Furthermore, even lack of symmetries, the gradient of this OME coupling is still exactly quantized in unit of  $e^2/h$  given by Eq. (5). We demonstrate the robustness of the quantization rule against disorder through numerical calculations and topological argument using the Streda formula. Such considerable and quantized difference between layer-resolved OME  $\alpha_{zz}^{(l)}$  is in principle measurable in experiments. For example, in a slab system, applying an out-of-plane electric field would induce a quantized change in orbital magnetization at the top and bottom layers, which may be probed by SQUID-on-tip microscope [37, 38].

This work is supported by the National Natural Science Foundation of China (Grant No. 12174257), National Key R & D Program of China (Grant No. 2020YFA0309601).

- \* These authors contributed equally.
- † liujp@shanghaitech.edu.cn
- [1] F. D. M. Haldane, Phys. Rev. Lett. **61**, 2015 (1988).
- [2] D. J. Thouless, M. Kohmoto, M. P. Nightingale, and M. den Nijs, Phys. Rev. Lett. 49, 405 (1982).
- [3] C. L. Kane and E. J. Mele, Phys. Rev. Lett. **95**, 226801 (2005).
- [4] C. L. Kane and E. J. Mele, Phys. Rev. Lett. 95, 146802 (2005).
- [5] M. Kohmoto, Annals of Physics **160**, 343 (1985).
- [6] D. Vanderbilt, Berry phases in electronic structure theory: electric polarization, orbital magnetization and topological insulators (Cambridge University Press, 2018).
- [7] B. A. Bernevig and T. L. Hughes, *Topological Insulators* and *Topological Superconductors* (Princeton University Press, 2013).
- [8] C.-Z. Chang, J. Zhang, X. Feng, J. Shen, Z. Zhang,
  M. Guo, K. Li, Y. Ou, P. Wei, L.-L. Wang, Z.Q. Ji, Y. Feng, S. Ji, X. Chen, J. Jia, X. Dai,
  Z. Fang, S.-C. Zhang, K. He, Y. Wang, L. Lu,
  X.-C. Ma, and Q.-K. Xue, Science 340, 167 (2013),
  https://www.science.org/doi/pdf/10.1126/science.1234414.
- Y. Deng, Y. Yu, M. Z. Shi, Z. Guo, Z. Xu, J. Wang,
   X. H. Chen, and Y. Zhang, Science 367, 895 (2020),
   https://www.science.org/doi/pdf/10.1126/science.aax8156.

TABLE V. Statistical layer-resolved response in units of  $[e^2/h]$  in the presence of disorder using  $\partial M/\partial \mathcal{E}$  (fluctuation  $\equiv \text{std}(15-1)$ ).

layer index	2	1	0	-1	-2	
bare	1.9401	0.9934	-0.0034	-0.9875	-1.9426	
Type-I average	1.9398	0.9932	-0.0034	-0.9874	-1.9422	
Type-II average	1.8965	1.0213	0.0512	-0.9527	-2.0127	
Type-I fluctuation	2.73E-04	1.47E-04	1.34E-05	1.37E-04	2.82E-04	
Type-II fluctuation	0.0443	0.0584	0.0600	0.0286	0.0407	

- [10] M. Serlin, C. L. Tschirhart, H. Polshyn, Y. Zhang, J. Zhu, K. Watanabe, T. Taniguchi, L. Balents, and A. F. Young, Science 367, 900 (2020), https://www.science.org/doi/pdf/10.1126/science.aay5533.
- [11] B. I. Halperin, Japanese Journal of Applied Physics 26, 1913 (1987).
- [12] M. Z. Hasan and C. L. Kane, Rev. Mod. Phys. 82, 3045 (2010).
- [13] X.-L. Qi and S.-C. Zhang, Rev. Mod. Phys. 83, 1057 (2011).
- [14] Y. J. Jin, R. Wang, B. W. Xia, B. B. Zheng, and H. Xu, Phys. Rev. B 98, 081101 (2018).
- [15] M. Kohmoto, B. I. Halperin, and Y.-S. Wu, Physica B: Condensed Matter 184, 30 (1993).
- [16] F. D. M. Haldane, Phys. Rev. Lett. 93, 206602 (2004).
- [17] J. E. Moore and L. Balents, Phys. Rev. B 75, 121306 (2007).
- [18] R. Roy, Phys. Rev. B **79**, 195322 (2009).
- [19] L. Fu and C. L. Kane, Phys. Rev. B 74, 195312 (2006).
- [20] X.-L. Qi, T. L. Hughes, and S.-C. Zhang, Phys. Rev. B 78, 195424 (2008).
- [21] A. M. Essin, J. E. Moore, and D. Vanderbilt, Phys. Rev. Lett. 102, 146805 (2009).
- [22] C. Brouder, G. Panati, M. Calandra, C. Mourougane, and N. Marzari, Phys. Rev. Lett. 98, 046402 (2007).
- [23] A. A. Soluyanov and D. Vanderbilt, Phys. Rev. B 85, 115415 (2012).
- [24] J. Liu and D. Vanderbilt, Phys. Rev. B 92, 245138 (2015).
- [25] See Supplemental Materials for: (a) Definition of layer-resolved orbital magnetization and layer Chern number; (b)Layer-resolved orbital magnetization varies linearly with electric field; (c) Derivation of perturbation theory for layer-resolved orbital magnetoelectric response; (d) Proof of layer index gauge Invariance in the formula of perturbation theory; (e) Proof of the quantization of layer-resolved orbital magnetoelectric response in the absence of interlayer coupling; (f) More details on numerical evaluations and discussion on finite-size effect.
- [26] R. Bianco and R. Resta, Phys. Rev. Lett. 110, 087202 (2013).
- [27] R. Bianco and R. Resta, Phys. Rev. B 93, 174417 (2016).
- [28] T. Thonhauser, D. Ceresoli, D. Vanderbilt, and R. Resta, Phys. Rev. Lett. 95, 137205 (2005).
- [29] D. Ceresoli, T. Thonhauser, D. Vanderbilt, and R. Resta, Phys. Rev. B 74, 024408 (2006).
- [30] M. Gu, J. Li, H. Sun, Y. Zhao, C. Liu, J. Liu, H. Lu, and Q. Liu, Nature communications 12, 3524 (2021).
- [31] T. Rauch, T. Olsen, D. Vanderbilt, and I. Souza, Phys. Rev. B 98, 115108 (2018).
- [32] N. Varnava and D. Vanderbilt, Phys. Rev. B 98, 245117 (2018).

- [33] R. Bianco and R. Resta, Phys. Rev. B 84, 241106 (2011).
- [34] X. Wu, O. Diéguez, K. M. Rabe, and D. Vanderbilt, Phys. Rev. Lett. 97, 107602 (2006).
- [35] N. Marzari and D. Vanderbilt, Phys. Rev. B 56, 12847 (1997).
- [36] P. Streda, Journal of Physics C: Solid State Physics 15, L717 (1982).
- [37] H. Zhou, N. Auerbach, M. Uzan, Y. Zhou, N. Banu, W. Zhi, M. E. Huber, K. Watanabe, T. Taniguchi, Y. Myasoedov, et al., Nature 624, 275 (2023).
- [38] H. Zhou, N. Auerbach, I. Roy, M. Bocarsly, M. E. Huber, B. Barick, A. Pariari, M. Hücker, Z. S. Lim, A. Ariando, A. I. Berdyugin, N. Xin, M. Rappaport, Y. Myasoedov, and E. Zeldov, Review of Scientific Instruments 94, 053706 (2023), https://pubs.aip.org/aip/rsi/articlepdf/doi/10.1063/5.0142073/17614659/053706\_1\_5.0142073.pdf.

# Supplemental Materials of "Orbital magnetoelectric coupling of 3D Chern Insulator"

# I. EXPRESSIONS OF LAYER-RESOLVED ORBITAL MAGNETIZATION AND LAYER CHERN NUMBER

Our definition of layer-resolved orbital magnetization is inspired from the existing definition of local orbital magnetization given by [26, 27]. In this section, we will derive several expressions for layer-resolved orbital magnetization in a slab. We also define layer Chern number using local Chern marker at the end of this section.

## Naive definition of layer-resolved orbital magnetization

From classical electrodynamics, the orbital magnetization of a macroscopically homogeneous system is given by

$$\mathbf{M} = \frac{\mathbf{m}}{V} = \frac{1}{2V} \int d\mathbf{r} \, \mathbf{r} \times \mathbf{j}(\mathbf{r}), \tag{1}$$

where V is the volume of the system,  $\mathbf{r}$  is the position and  $\mathbf{j}$  is the current density. Note that the magnetic moment  $\mathbf{m}$  is extensive while the magnetization  $\mathbf{M}$  is intensive. In the thermodynamic limit with periodic boundary condition (PBC), a quantum expression for orbital  $\mathbf{M}$  in 2D case, namely  $M_z$ , can be written as

$$M_{z} = \frac{-e}{2A} \sum_{E_{n} < \mu} \langle \phi_{n} | \mathbf{r} \times \mathbf{v} | \phi_{n} \rangle \bigg|_{z} = -\frac{ie}{2\hbar A} \sum_{E_{n} < \mu} \langle \phi_{n} | \mathbf{r} \times [H, \mathbf{r}] | \phi_{n} \rangle \bigg|_{z}$$

$$= -\frac{ie}{2\hbar A} \sum_{E_{n} < \mu} (\langle \phi_{n} | xHy | \phi_{n} \rangle - \langle \phi_{n} | yHx | \phi_{n} \rangle)$$

$$= -\frac{ie}{2\hbar A} \sum_{E_{n} < \mu} 2i \operatorname{Im} \langle \phi_{n} | xHy | \phi_{n} \rangle = \frac{e}{\hbar A} \operatorname{Im} \sum_{E_{n} < \mu} \langle \phi_{n} | xHy | \phi_{n} \rangle$$

$$\equiv \frac{e}{\hbar A} \operatorname{Im} \operatorname{Tr} \{ PxHyP \},$$

$$(2)$$

where H is the system's Hamiltonian, A is the total area, e > 0 is the elementary charge, and  $|\phi_n\rangle$ s are the eigenstates. Here, only spinless case is discussed. The first equality comes from  $\mathbf{v} = \frac{i}{\hbar}[H, \mathbf{r}]$ . The last equality use the occupied-state projector P. In the following, we also need the empty-state Q, the complement of P. So, we give their definition together

$$P = \sum_{E_n < \mu} |\phi_n\rangle\langle\phi_n|, \quad Q = 1 - P. \tag{3}$$

The trace operation Tr is to sum over all the eigenstates of the Hilbert space.

Note that this expression only applies to systems with open boundary condition (OBC). This is because position operators are ill-defined in the thermodynamic limit and terms like  $\langle \phi_n | \mathbf{r} | \phi_n \rangle$  diverge. This formula is particularly useful when we introduce disorder in the system in OBC. It contains both the contribution of circulation of the current density from the bulk and the contribution from the surface. Then, one can define layer-resolved orbital magnetization as

$$M_z^{(l)} = \frac{e}{\hbar A} \operatorname{Im} \sum_{\mathbf{R},s} \langle sl, \mathbf{R} | PxHyP | sl, \mathbf{R} \rangle, \tag{4}$$

where the atomic lattice basis  $|sl, \mathbf{R}\rangle$  represents the site at layer l, sublattice s of unit-cell **R**.

#### Definition of layer-resolved orbital magnetization in the thermodynamic limit

In the thermodynamic limit namely with PBC, we can derive another expression for  $M_z$  [26] starting from Eq. (2). Since

$$H = (P+Q)H(P+Q) = PHP + QHQ,$$
(5)

then

$$M_z = \frac{e}{\hbar A} \operatorname{Im} \operatorname{Tr} \{ Px(PHP + QHQ)yP \} = \frac{e}{\hbar A} \operatorname{Im} \operatorname{Tr} \{ PxPHPyP + PxQHQyP \}$$

$$= \frac{e}{\hbar A} \operatorname{Im} \operatorname{Tr} \{ PxQHQyP + (1-Q)xPHPy(1-Q) \},$$
(6)

where

$$\operatorname{Im}\operatorname{Tr}\{(1-Q)xPHPy(1-Q)\} = \operatorname{Im}\operatorname{Tr}\{xPHPy - QxPHPy - xPHPyQ + QxPHPyQ\}$$

$$= \operatorname{Im}\operatorname{Tr}\{-2QxPHPy(P+Q) + QxPHPyQ\}$$

$$= \operatorname{Im}\operatorname{Tr}\{-2QxPHPyP - QxPHPyQ\}$$

$$= \operatorname{Im}\operatorname{Tr}\{-2PQxPHPy - QxPHPyQ\}$$

$$= \operatorname{Im}\operatorname{Tr}\{-QxPHPyQ\},$$

$$(7)$$

Here we use the fact that  $\operatorname{Im} \operatorname{Tr}\{xPHPy\} = 0$ , since

$$(\operatorname{Tr}\{xPHPy\})^* = \operatorname{Tr}\{yPHPx\} = \operatorname{Tr}\{xyPHP\} = \operatorname{Tr}\{xPHPy\}. \tag{8}$$

Finally, we get

$$M_z = \frac{e}{\hbar A} \operatorname{Im} \operatorname{Tr} \{ PxQHQyP - QxPHPyQ \}. \tag{9}$$

or more generally,

$$M_{\gamma} = \frac{e}{2\hbar A} \operatorname{Im}\left[\epsilon_{\gamma\alpha\beta} \operatorname{Tr}\left\{Pr_{\alpha}QHQr_{\beta}P - Qr_{\alpha}PHPr_{\beta}Q\right\}\right]$$
(10)

where the summation over repeated indices is implied and  $\epsilon_{\gamma\alpha\beta}$  is the anti-symmetric tensor with  $\alpha, \beta, \gamma = x, y, z$ .

The key observation is that  $P\mathbf{r}Q$  and  $Q\mathbf{r}P$  are well-defined and regular even in an unbounded system within PBC. In principle, Eq. (9) only applies to a system which remains gapped both in bulk and at edges (since we assume PHQ = QHP = 0), and therefore does not apply, as such, to Chern insulators. However, we can make the substitution of  $H \to H - \mu$  for Chern insulators or metals [26]. Under this substitution, Eq. (9) is suitable to both systems with PBC and those with OBC.

We try to get the k-space expression [27] of Eq. (9) in a slab with PBC in the x, y plane but finite in the z direction, namely Eq. (3) in the main text. Suppose the eigenstates of the slab are  $|\psi_{n\mathbf{k}}\rangle$ . First, we need to evaluate

$$\langle \psi_{n'\mathbf{k}'} | \mathbf{r} | \psi_{n\mathbf{k}} \rangle = \int d\mathbf{r} \, e^{-i\mathbf{k}' \cdot \mathbf{r}} u_{n'\mathbf{k}'}^* (\mathbf{r}) \, \mathbf{r} \, e^{i\mathbf{k} \cdot \mathbf{r}} u_{n\mathbf{k}} (\mathbf{r})$$

$$= \sum_{\mathbf{R}} \left( \int_{\Omega_0} d\mathbf{r} \, e^{-i\mathbf{k}' \cdot \mathbf{r}} u_{n'\mathbf{k}'}^* (\mathbf{r}) (-i\partial_{\mathbf{k}} e^{i\mathbf{k} \cdot \mathbf{r}}) u_{n\mathbf{k}} (\mathbf{r}) \right) e^{i(\mathbf{k} - \mathbf{k}') \cdot \mathbf{R}}$$

$$= N_{\text{cell}} \, \delta_{\mathbf{k}, \mathbf{k}'} \int_{\Omega_0} d\mathbf{r} \, u_{n'\mathbf{k}}^* (\mathbf{r}) i \, \partial_{\mathbf{k}} u_{n\mathbf{k}}$$

$$= N_{\text{cell}} \, \delta_{\mathbf{k}, \mathbf{k}'} \, i \langle u_{n'\mathbf{k}} | \partial_{\mathbf{k}} u_{n\mathbf{k}} \rangle_{\Omega_0},$$

$$(11)$$

where the third equality comes from  $\partial_{\mathbf{k}}\langle\psi_{n'\mathbf{k}}|\psi_{n\mathbf{k}}\rangle = 0$ . Here we choose to normalize the eigenstates over the unit cell  $\Omega_0$ , so  $\langle\psi_{n\mathbf{k}}|\psi_{n\mathbf{k}}\rangle = N_{\text{cell}}$ , while the definition of projectors is normalized to unity  $(P^2 = P)$ . Therefore, we can express the projectors as

$$Q\mathbf{r}P = \frac{1}{N_{\text{cell}}} \sum_{\mathbf{k}, n \in \text{occ.}} \frac{1}{N_{\text{cell}}} \sum_{\mathbf{k}', n' \in \text{emp.}} |\psi_{n'\mathbf{k}'}\rangle\langle\psi_{n'\mathbf{k}'}|\mathbf{r}|\psi_{n\mathbf{k}}\rangle\langle\psi_{n\mathbf{k}}|$$

$$= \frac{1}{N_{\text{cell}}} \sum_{n \in \text{occ.}} \sum_{n' \in \text{emp.}} \sum_{\mathbf{k}} |\psi_{n'\mathbf{k}}\rangle i\langle u_{n'\mathbf{k}}|\partial_{\mathbf{k}}u_{n\mathbf{k}}\rangle_{\Omega_{0}}\langle\psi_{n\mathbf{k}}|.$$
(12)

Similarly,

$$P\mathbf{r}Q = \frac{1}{N_{\text{cell}}} \sum_{n \in \text{occ. } n' \in \text{emp.}} \sum_{\mathbf{k}} |\psi_{n\mathbf{k}}\rangle i\langle u_{n\mathbf{k}}| \partial_{\mathbf{k}} u_{n'\mathbf{k}}\rangle_{\Omega_0} \langle \psi_{n'\mathbf{k}}|.$$
(13)

Then,

$$Pr_{\alpha}QHQr_{\beta}P = \frac{1}{N_{\text{cell}}^{2}} \sum_{\mathbf{k},\mathbf{k}'} \sum_{\substack{n \in \text{occ.,} \\ m \in \text{emp.}}} \sum_{\substack{n' \in \text{occ.,} \\ m' \in \text{emp.}}} |\psi_{n\mathbf{k}}\rangle i\langle u_{n\mathbf{k}}|\partial_{k_{\alpha}}u_{m\mathbf{k}}\rangle_{\Omega_{0}} \langle \psi_{m\mathbf{k}}|H|\psi_{m'\mathbf{k}'}\rangle i\langle u_{m'\mathbf{k}'}|\partial_{k'_{\beta}}u_{n'\mathbf{k}'}\rangle_{\Omega_{0}} \langle \psi_{n'\mathbf{k}'}|$$

$$= \frac{1}{N_{\text{cell}}} \sum_{\mathbf{k}} \sum_{\substack{n,n' \\ \text{ever.}}} \sum_{\substack{m,n' \\ \text{ever.}}} |\psi_{n\mathbf{k}}\rangle \langle \psi_{n'\mathbf{k}}|\langle \partial_{k_{\alpha}}u_{n\mathbf{k}}|u_{m\mathbf{k}}\rangle_{\Omega_{0}} H_{mm'}(\mathbf{k}) \langle u_{m'\mathbf{k}}|\partial_{k_{\beta}}u_{n'\mathbf{k}}\rangle_{\Omega_{0}},$$

$$(14)$$

where  $H_{mm'}(\mathbf{k}) = \langle u_{m\mathbf{k}}|H_{\mathbf{k}}|u_{m'\mathbf{k}}\rangle_{\Omega_0}$  and  $H_{\mathbf{k}} = e^{-i\mathbf{k}\cdot\mathbf{r}}He^{i\mathbf{k}\mathbf{r}}$ . The second equality comes from  $\langle \psi_{m\mathbf{k}}|H|\psi_{m'\mathbf{k}'}\rangle = N_{\text{cell}}\delta_{\mathbf{k},\mathbf{k}'}\langle u_{m\mathbf{k}}|H_{\mathbf{k}}|u_{m'\mathbf{k}'}\rangle_{\Omega_0}$  and  $\langle u_{n\mathbf{k}}|\partial_{k_{\alpha}}u_{m\mathbf{k}}\rangle_{\Omega_0} = -\langle \partial_{k_{\alpha}}u_{n\mathbf{k}}|u_{m\mathbf{k}}\rangle_{\Omega_0}$  since  $\partial_{k_{\alpha}}\langle u_{n\mathbf{k}}|u_{m\mathbf{k}}\rangle_{\Omega_0} = 0$ . With anti-symmetric tensor, it is convenient to write

$$\epsilon_{\gamma\alpha\beta} Pr_{\alpha} QHQr_{\beta} P = \epsilon_{\gamma\alpha\beta} \frac{1}{N_{\text{cell}}} \sum_{\mathbf{k}} \sum_{n,n' \in \text{occ.}} \left( \sum_{m,m' \in \text{all}} - \sum_{m,m' \in \text{occ.}} \right)$$

$$|\psi_{n\mathbf{k}}\rangle \langle \psi_{n'\mathbf{k}}| \langle \partial_{k_{\alpha}} u_{n\mathbf{k}} | u_{m\mathbf{k}} \rangle_{\Omega_{0}} H_{mm'}(\mathbf{k}) \langle u_{m'\mathbf{k}} | \partial_{k_{\beta}} u_{n'\mathbf{k}} \rangle_{\Omega_{0}},$$

$$(15)$$

where the second term in the parenthesis is vanishing by  $\epsilon_{\gamma\alpha\beta}$  because of interchangeable indices. So,

$$\epsilon_{\gamma\alpha\beta} \operatorname{Tr} \{ Pr_{\alpha} Q H Q r_{\beta} P \} = \epsilon_{\gamma\alpha\beta} \sum_{\mathbf{k}} \sum_{n \in \operatorname{occ}} \sum_{m \in \operatorname{all}} \langle \partial_{k_{\alpha}} u_{n\mathbf{k}} | u_{m\mathbf{k}} \rangle_{\Omega_{0}} E_{m} \langle u_{m\mathbf{k}} | \partial_{k_{\beta}} u_{n\mathbf{k}} \rangle_{\Omega_{0}} 
= \epsilon_{\gamma\alpha\beta} \sum_{\mathbf{k}} \sum_{n \in \operatorname{occ}} \langle \partial_{k_{\alpha}} u_{n\mathbf{k}} | H_{\mathbf{k}} | \partial_{k_{\beta}} u_{n\mathbf{k}} \rangle_{\Omega_{0}}.$$
(16)

Similarly,

$$\epsilon_{\gamma\alpha\beta} \operatorname{Tr} \{Qr_{\alpha}PHPr_{\beta}Q\} 
= \epsilon_{\gamma\alpha\beta} \frac{1}{N_{\text{cell}}^{2}} \operatorname{Tr} \{ \sum_{\mathbf{k},\mathbf{k}'} \sum_{n,n' \in \text{occ}} \sum_{m,m' \in \text{emp}} |\psi_{m\mathbf{k}}\rangle i\langle u_{m\mathbf{k}}|\partial_{k_{\alpha}}u_{n\mathbf{k}}\rangle_{\Omega_{0}} \langle \psi_{n\mathbf{k}}|H|\psi_{n'\mathbf{k}'}\rangle i\langle u_{n'\mathbf{k}'}|\partial_{k_{\beta}}u_{m'\mathbf{k}'}\rangle_{\Omega_{0}} \langle \psi_{m'\mathbf{k}}| \} 
= \epsilon_{\gamma\alpha\beta} \sum_{\mathbf{k}} \sum_{n \in \text{occ}} \sum_{m \in \text{emp}} \langle \partial_{k_{\alpha}}u_{m\mathbf{k}}|u_{n\mathbf{k}}\rangle_{\Omega_{0}} \langle u_{n\mathbf{k}}|H_{\mathbf{k}}|u_{n\mathbf{k}}\rangle_{\Omega_{0}} \langle u_{n\mathbf{k}}|\partial_{k_{\beta}}u_{m\mathbf{k}}\rangle_{\Omega_{0}} 
= \epsilon_{\gamma\alpha\beta} \sum_{\mathbf{k}} \sum_{n \in \text{occ}} \sum_{m \in \text{all}} E_{n\mathbf{k}} \langle \partial_{k_{\beta}}u_{n\mathbf{k}}|u_{m\mathbf{k}}\rangle_{\Omega_{0}} \langle u_{m\mathbf{k}}|\partial_{k_{\alpha}}u_{n\mathbf{k}}\rangle_{\Omega_{0}} 
= \epsilon_{\gamma\alpha\beta} \sum_{\mathbf{k}} \sum_{n \in \text{occ}} \langle \partial_{k_{\beta}}u_{n\mathbf{k}}|\partial_{k_{\alpha}}u_{n\mathbf{k}}\rangle E_{n\mathbf{k}} = -\epsilon_{\gamma\alpha\beta} \sum_{\mathbf{k}} \sum_{n \in \text{occ}} \langle \partial_{k_{\alpha}}u_{n\mathbf{k}}|\partial_{k_{\beta}}u_{n\mathbf{k}}\rangle E_{n\mathbf{k}}.$$
(17)

Suppose the slab consists of  $N_{\rm L}$  layers in the z direction. The Bloch function can be written as

$$|\psi_{n\mathbf{k}}\rangle = \sum_{s} \sum_{l=1}^{N_{L}} C_{sl,n}(\mathbf{k})|sl,\mathbf{k}\rangle \quad \text{with} \quad \mathbf{k} = (k_{x}, k_{y}),$$
 (18)

where the Fourier basis  $|sl, \mathbf{k}\rangle$  is defined as

$$\begin{cases} |sl, \mathbf{k}\rangle = \sum_{\mathbf{R}} e^{i\mathbf{k}\cdot\mathbf{R}} |sl, \mathbf{R}\rangle, \\ |sl, \mathbf{R}\rangle = \frac{1}{N_{\text{cell}}} \sum_{\mathbf{k}} e^{-i\mathbf{k}\cdot\mathbf{R}} |sl, \mathbf{k}\rangle, \end{cases}$$
(19)

where s means sublattice and l is layer index. The corresponding normalization relation becomes

$$\begin{cases}
\langle sl, \mathbf{R} | s'l', \mathbf{R}' \rangle = \delta_{ss'} \delta_{ll'} \delta_{\mathbf{R}\mathbf{R}'}, \\
\langle sl, \mathbf{k} | s'l', \mathbf{k}' \rangle = N_{\text{cell}} \delta_{ss'} \delta_{ll'} \delta_{\mathbf{k}\mathbf{k}'}, \\
\langle \psi_{n\mathbf{k}} | \psi_{n'\mathbf{k}'} \rangle = N_{\text{cell}} \delta_{nn'} \delta_{\mathbf{k}\mathbf{k}'}.
\end{cases} \tag{20}$$

So, from Eq. (16), we get

$$\epsilon_{\gamma\alpha\beta} \operatorname{Tr} \{ Pr_{\alpha} Q H Q r_{\beta} P \} = \epsilon_{\gamma\alpha\beta} \sum_{\mathbf{k}} \sum_{n \in \operatorname{occ}} \langle \partial_{k_{x}} u_{n\mathbf{k}} | H_{\mathbf{k}} | \partial_{k_{\beta}} u_{n\mathbf{k}} \rangle_{\Omega_{0}} 
= \epsilon_{\gamma\alpha\beta} \sum_{\mathbf{k}} \sum_{n,n' \in \operatorname{occ}} \sum_{m \in \operatorname{emp}} \sum_{sl} C_{sl,n}(\mathbf{k}) C_{sl,n'}^{*}(\mathbf{k}) E_{m\mathbf{k}} \langle \partial_{k_{\alpha}} u_{n\mathbf{k}} | u_{m\mathbf{k}} \rangle_{\Omega_{0}} \langle u_{m\mathbf{k}} | \partial_{k_{\beta}} u_{n'\mathbf{k}} \rangle_{\Omega_{0}}.$$
(21)

Similarly, Eq. (17) becomes

$$\epsilon_{\gamma\alpha\beta} \operatorname{Tr} \{Qr_{\alpha}PHPr_{\beta}Q\} = -\epsilon_{\gamma\alpha\beta} \sum_{\mathbf{k}} \sum_{n \in \operatorname{occ}} \langle \partial_{k_{\alpha}} u_{n\mathbf{k}} | \partial_{k_{\beta}} u_{n\mathbf{k}} \rangle E_{n\mathbf{k}}$$

$$= \epsilon_{\gamma\alpha\beta} \sum_{\mathbf{k}} \sum_{n \in \operatorname{occ}} \sum_{m,m' \in \operatorname{emp}} \sum_{sl} C_{sl,m}(\mathbf{k}) C_{sl,m'}^{*}(\mathbf{k}) E_{n\mathbf{k}} \langle u_{m\mathbf{k}} | \partial_{k_{\alpha}} u_{n\mathbf{k}} \rangle_{\Omega_{0}} \langle \partial_{k_{\beta}} u_{n\mathbf{k}} | u_{m'\mathbf{k}} \rangle_{\Omega_{0}}. \tag{22}$$

So,  $M_z$  for the slab reads:

$$M_{z} = \frac{e}{2\hbar A} \operatorname{Im} \left\{ \epsilon_{z\alpha\beta} \sum_{sl} \sum_{\mathbf{k}} \sum_{n,n'\in\operatorname{occ}} \sum_{m\in\operatorname{emp}} C_{sl,n}(\mathbf{k}) C_{sl,n'}^{*}(\mathbf{k}) E_{m\mathbf{k}} \langle u_{n\mathbf{k}} | \partial_{k_{\alpha}} u_{m\mathbf{k}} \rangle_{\Omega_{0}} \langle \partial_{k_{\beta}} u_{m\mathbf{k}} | u_{n'\mathbf{k}} \rangle_{\Omega_{0}} \right\}$$

$$- \frac{e}{2\hbar} \operatorname{Im} \left\{ \epsilon_{z\alpha\beta} \sum_{sl} \sum_{\mathbf{k}} \sum_{n\in\operatorname{occ}} \sum_{m,m'\in\operatorname{emp}} C_{sl,m}(\mathbf{k}) C_{sl,m'}^{*}(\mathbf{k}) E_{n\mathbf{k}} \langle u_{m\mathbf{k}} | \partial_{k_{\alpha}} u_{n\mathbf{k}} \rangle_{\Omega_{0}} \langle \partial_{k_{\beta}} u_{n\mathbf{k}} | u_{m'\mathbf{k}} \rangle_{\Omega_{0}} \right\}$$

$$\equiv \sum_{l} M_{z}^{(l)},$$

$$(23)$$

where the layer-resolved orbital magnetization of the l-th layer  $M_z^{(l)}$  is defined by summing all the degrees of freedom except layer l. As discussed before, when considering Chern insulators having surface contribution, one needs to replace  $H \to H - \mu$  and  $E_{n\mathbf{k}} \to E_{n\mathbf{k}} - \mu$  in the previous formula. Then, Eq. (3) of the main text is then derived.

#### Layer Chern number

In the same spirit, we can also define layer Chern number for a slab using local Chern marker [27, 33]

$$C_{\gamma}(\mathbf{r}) = \frac{i}{4\pi} \epsilon_{\gamma\alpha\beta} \langle \mathbf{r} | Pr_{\alpha} Q r_{\beta} P - Q r_{\alpha} P r_{\beta} Q | \mathbf{r} \rangle. \tag{24}$$

In the Fourier basis, we can write down the k-space expression for layer Chern number

$$C_{z} = -\frac{1}{4\pi} \epsilon_{z\alpha\beta} \operatorname{Im} \operatorname{Tr} \{ Pr_{\alpha} Qr_{\beta} P - Qr_{\alpha} Pr_{\beta} Q \}$$

$$= -\frac{\pi}{A} \epsilon_{z\alpha\beta} \operatorname{Im} \left\{ \sum_{s \, l} \sum_{n,n' \in \operatorname{occ}} \sum_{m \in \operatorname{emp}} \sum_{\mathbf{k}} C_{sl,n}(\mathbf{k}) C_{sl,n'}^{*}(\mathbf{k}) \langle u_{n\mathbf{k}} | \partial_{k_{\alpha}} u_{m\mathbf{k}} \rangle_{\Omega_{0}} \langle \partial_{k_{\beta}} u_{m\mathbf{k}} | u_{n'\mathbf{k}} \rangle_{\Omega_{0}} \right.$$

$$- \sum_{s \, l} \sum_{n \in \operatorname{occ}} \sum_{m,m' \in \operatorname{emp}} \sum_{\mathbf{k}} C_{sl,m}(\mathbf{k}) C_{sl,m'}^{*}(\mathbf{k}) \langle u_{m\mathbf{k}} | \partial_{k_{\alpha}} u_{n\mathbf{k}} \rangle_{\Omega_{0}} \langle \partial_{k_{\beta}} u_{n\mathbf{k}} | u_{m'\mathbf{k}} \rangle_{\Omega_{0}}$$

$$\equiv \sum_{l} C_{z}(l).$$

$$(25)$$

# II.LAYER-RESOLVED ORBITAL MAGNETIZATION UNDER FINITE VERTICAL ELECTRIC FIELD

In this section, we present the numerical results that  $M_z^{(l)}$  varies linearly with weak electric field for both types of stacking, independent of number of layers, as clearly shown in Fig. 1. Here, we calculate  $M_z^{(l)}$  using the definition Eq. (23).

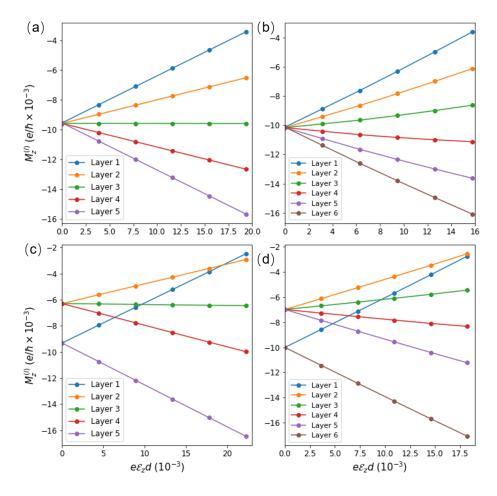


FIG. 1. Layer-resolved  $M_z^{(l)}$  of the slab under several  $\mathcal{E}_z$  for different stacking ways and total layer numbers: (a) AA stacking, 5 layers; (b) AA stacking, 6 layers; (c) AB stacking, 5 layers; (d) AB stacking, 6 layers.

#### III.PERTURBATION THEORY FOR LAYER-RESOLVED ORBITAL MAGNETOELECTRIC RESPONSE

When a vertical electric field is applied to a slab, our perturbed Hamiltonian reads:  $H = H_0 + e\mathcal{E}z$ . Suppose the electric field is so weak such that bulk gap is not closed and the potential drop between the top and bottom layer is the smallest energy scale in the system. The idea is to express Eq. (23) of perturbed Hamiltonian H using the information of  $H_0$ . By singling out the terms proportional to  $\mathcal{E}$ , the layer-resolved orbital magnetoelectric response  $\alpha_{zz}^{(l)}$  is then derived by  $\partial M_z^{(l)}/\partial \mathcal{E}$ .

Let us first focus on the first-order correction in  $\mathcal{E}$  to all terms in Eq. (23). First, the correction in wavefunction reads

$$|u_{n\mathbf{k}}\rangle = |u_{n\mathbf{k}}^{(0)}\rangle + \sum_{n'\neq n} \frac{\frac{1}{N_{\text{cell}}} \langle u_{n'\mathbf{k}}^{(0)} | e\mathcal{E}z | u_{n\mathbf{k}}^{(0)} \rangle}{E_{n\mathbf{k}}^{(0)} - E_{n'\mathbf{k}}^{(0)}} |u_{n'\mathbf{k}}^{(0)}\rangle$$

$$= |u_{n\mathbf{k}}^{(0)}\rangle + \sum_{n\neq n'} \frac{\frac{1}{N_{\text{cell}}} \sum_{sl} \sum_{s'l'} C_{s'l',n'}^{(0)*}(\mathbf{k}) C_{sl,n}^{(0)}(\mathbf{k}) \langle s'l', \mathbf{k} | e\mathcal{E}z | sl, \mathbf{k} \rangle}{E_{n\mathbf{k}}^{(0)} - E_{n'\mathbf{k}}^{(0)}} |u_{n'\mathbf{k}}^{(0)}\rangle$$

$$= |u_{n\mathbf{k}}^{(0)}\rangle + \sum_{n'\neq n} \sum_{sl} \frac{C_{sl,n'}^{(0)*}(\mathbf{k}) C_{sl,n}^{(0)}(\mathbf{k})}{E_{n\mathbf{k}}^{(0)} - E_{n'\mathbf{k}}^{(0)}} e\mathcal{E}ld |u_{n'\mathbf{k}}^{(0)}\rangle$$

$$\equiv |u_{n\mathbf{k}}^{(0)}\rangle + |u_{n\mathbf{k}}^{(1)}\rangle, \tag{26}$$

where the upper index "(0)" means the quantity defined for non-perturbed Hamiltonian  $H_0$ . The third line comes

from  $\langle s'l', \mathbf{k} | e\mathcal{E}z | sl, \mathbf{k} \rangle = e\mathcal{E}ld \, \delta_{s'l',sl} N_{\text{cell}}$ , in which l is the layer index and d is the interlayer distance. The correction in the Fourier expansion reads

$$C_{sl,n}(\mathbf{k}) \equiv \langle sl, \mathbf{k} | u_{n\mathbf{k}} \rangle$$

$$= C_{sl,n}^{(0)}(\mathbf{k}) + \sum_{n' \neq n} \sum_{s' \, l'} \frac{C_{s'l',n'}^{(0)*}(\mathbf{k}) C_{s'l',n'}^{(0)}(\mathbf{k})}{E_{n\mathbf{k}}^{(0)} - E_{n'\mathbf{k}}^{(0)}} e \mathcal{E}l' d C_{sl,n'}^{(0)}(\mathbf{k})$$

$$\equiv C_{sl,n}^{(0)}(\mathbf{k}) + C_{sl,n}^{(1)}(\mathbf{k}). \tag{27}$$

The derivatives of the wavefunction reads

$$|\partial_{k_{\alpha}} u_{n\mathbf{k}}\rangle = -iA_{n,\alpha}(\mathbf{k})|u_{n\mathbf{k}}\rangle + \sum_{m\neq n} \frac{\frac{1}{N_{\text{cell}}}|u_{m\mathbf{k}}\rangle\langle u_{m\mathbf{k}}|}{E_{n\mathbf{k}} - E_{m\mathbf{k}}} \left(\partial_{k_{\alpha}} H_{\mathbf{k}}\right)|u_{n\mathbf{k}}\rangle, \tag{28}$$

with Berry connection  $A_{n,\alpha}(\mathbf{k}) = i \langle u_{n\mathbf{k}} | \partial_{k_{\alpha}} u_{n\mathbf{k}} \rangle$ . Note from Eq. (23) that we only need to calculate  $\langle u_{m\mathbf{k}} | \partial_{k_{\alpha}} u_{n\mathbf{k}} \rangle_{\Omega_0}$  with  $m \neq n$  so we can omit the first term in Eq. (28). We also note that  $\partial_{k_{\alpha}} H_{\mathbf{k}} = \partial_{k_{\alpha}} H_{\mathbf{k}}^{(0)}$  with  $H_{\mathbf{k}}^{(0)} = e^{-i\mathbf{k}\cdot\mathbf{r}}H_0\,e^{i\mathbf{k}\cdot\mathbf{r}}$ . Therefore we need to single out the first-order correction to  $|\partial_{k_{\alpha}} u_{n\mathbf{k}}\rangle$  by expanding all other terms. The simplest one would be  $E_{n\mathbf{k}}$ 

$$E_{n\mathbf{k}} = E_{n\mathbf{k}}^{(0)} + \langle u_{n\mathbf{k}}^{(0)} | e \mathcal{E} z | u_{n\mathbf{k}}^{(0)} \rangle$$

$$= E_{n\mathbf{k}}^{(0)} + \sum_{sl} C_{sl,n}^{(0)*}(\mathbf{k}) C_{sl,n}^{(0)}(\mathbf{k}) e \mathcal{E} l d$$

$$\equiv E_{n\mathbf{k}}^{(0)} + E_{n\mathbf{k}}^{(1)}.$$
(29)

Let's now expand the second term in Eq. (28). Since

$$E_{n\mathbf{k}} - E_{m\mathbf{k}} = E_{n\mathbf{k}}^{(0)} - E_{m\mathbf{k}}^{(0)} + E_{n\mathbf{k}}^{(1)} - E_{m\mathbf{k}}^{(1)},$$

$$|u_{m\mathbf{k}}\rangle = |u_{m\mathbf{k}}^{(0)}\rangle + |u_{m\mathbf{k}}^{(1)}\rangle,$$

$$\langle u_{m\mathbf{k}}|\partial_{k_{\alpha}}H_{\mathbf{k}}|u_{n\mathbf{k}}\rangle = \langle u_{m\mathbf{k}}^{(0)}|\partial_{k_{\alpha}}H_{\mathbf{k}}^{(0)}|u_{n\mathbf{k}}^{(0)}\rangle + \langle u_{m\mathbf{k}}^{(1)}|\partial_{k_{\alpha}}H_{\mathbf{k}}^{(0)}|u_{n\mathbf{k}}^{(0)}\rangle + \langle u_{m\mathbf{k}}^{(0)}|\partial_{k_{\alpha}}H_{\mathbf{k}}^{(0)}|u_{n\mathbf{k}}^{(1)}\rangle,$$

so,

$$|u_{m\mathbf{k}}\rangle\langle u_{m\mathbf{k}}|\partial_{k_{\alpha}}H_{\mathbf{k}}|u_{n\mathbf{k}}\rangle = |u_{m\mathbf{k}}^{(0)}\rangle\langle u_{m\mathbf{k}}^{(0)}|\partial_{k_{\alpha}}H_{\mathbf{k}}^{(0)}|u_{n\mathbf{k}}^{(0)}\rangle + |u_{m\mathbf{k}}^{(1)}\rangle\langle u_{m\mathbf{k}}^{(0)}|\partial_{k_{\alpha}}H_{\mathbf{k}}^{(0)}|u_{n\mathbf{k}}^{(0)}\rangle + |u_{m\mathbf{k}}^{(0)}\rangle\langle u_{m\mathbf{k}}^{(0)}|\partial_{k_{\alpha}}H_{\mathbf{k}}^{(0)}|u_{n\mathbf{k}}^{(0)}\rangle + \langle u_{m\mathbf{k}}^{(0)}|\partial_{k_{\alpha}}H_{\mathbf{k}}^{(0)}|u_{n\mathbf{k}}^{(1)}\rangle \Big),$$

$$\frac{1}{E_{n\mathbf{k}} - E_{m\mathbf{k}}} = \frac{1}{E_{n\mathbf{k}}^{(0)} - E_{m\mathbf{k}}^{(0)}} - \frac{E_{n\mathbf{k}}^{(1)} - E_{m\mathbf{k}}^{(1)}}{\left(E_{n\mathbf{k}}^{(0)} - E_{m\mathbf{k}}^{(0)}\right)^{2}}.$$

Finally,

$$\frac{1}{N_{\text{cell}}} \sum_{m \neq n} \frac{|u_{m\mathbf{k}}\rangle\langle u_{m\mathbf{k}}|\partial_{k_{\alpha}} H_{\mathbf{k}}|u_{n\mathbf{k}}\rangle}{E_{n\mathbf{k}} - E_{m\mathbf{k}}}$$

$$= \frac{1}{N_{\text{cell}}} \sum_{m \neq n} \left[ \frac{|u_{m\mathbf{k}}^{(0)}\rangle\langle u_{m\mathbf{k}}^{(0)}|v_{\alpha}|u_{m\mathbf{k}}^{(0)}\rangle}{E_{n\mathbf{k}}^{(0)} - E_{m\mathbf{k}}^{(0)}} - \frac{|u_{m\mathbf{k}}^{(0)}\rangle\langle u_{m\mathbf{k}}^{(0)}|v_{\alpha}|u_{m\mathbf{k}}^{(0)}\rangle}{(E_{n\mathbf{k}}^{(0)} - E_{m\mathbf{k}}^{(0)})^{2}} (E_{n\mathbf{k}}^{(1)} - E_{m\mathbf{k}}^{(1)}) \right.$$

$$+ \frac{|u_{m\mathbf{k}}^{(1)}\rangle\langle u_{m\mathbf{k}}^{(0)}|v_{\alpha}|u_{m\mathbf{k}}^{(0)}\rangle}{E_{n\mathbf{k}}^{(0)} - E_{m\mathbf{k}}^{(0)}} + \frac{|u_{m\mathbf{k}}^{(0)}\rangle(\langle u_{m\mathbf{k}}^{(1)}|v_{\alpha}|u_{m\mathbf{k}}^{(0)}\rangle + \langle u_{m\mathbf{k}}^{(0)}|v_{\alpha}|u_{m\mathbf{k}}^{(1)}\rangle)}{E_{n\mathbf{k}}^{(0)} - E_{m\mathbf{k}}^{(0)}} + \frac{|u_{m\mathbf{k}}^{(0)}\rangle\langle\langle u_{m\mathbf{k}}^{(1)}|v_{\alpha}|u_{m\mathbf{k}}^{(0)}\rangle + \langle u_{m\mathbf{k}}^{(0)}|v_{\alpha}|u_{m\mathbf{k}}^{(1)}\rangle)}{E_{n\mathbf{k}}^{(0)} - E_{m\mathbf{k}}^{(0)}} \right]$$

$$\equiv |\partial_{k} u_{n\mathbf{k}}^{(1)}\rangle + |\partial_{k} u_{n\mathbf{k}}^{(1)}\rangle,$$
(30)

where  $\partial_{k_{\alpha}} H_{\mathbf{k}} = \partial_{k_{\alpha}} H_{\mathbf{k}}^{(0)} \equiv v_{\alpha}$ . With all the ingredients derived above, we can expand Eq. (23) to the first-order of  $\mathcal{E}$  field. Typically, we need to treat terms like:

$$(*) = \underbrace{C_{sl,n}(\mathbf{k})C_{sl,n'}^*(\mathbf{k})}_{(I)} E_{m\mathbf{k}} \underbrace{\langle u_{n\mathbf{k}} | \partial_{k_{\alpha}} u_{m\mathbf{k}} \rangle_{\Omega_0}}_{(II)} \langle \partial_{k_{\beta}} u_{m\mathbf{k}} | u_{n'\mathbf{k}} \rangle_{\Omega_0},$$

$$(I) = C_{sl,n}^{(0)}(\mathbf{k}) C_{sl,n'}^{(0)*}(\mathbf{k}) + C_{sl,n}^{(0)}(\mathbf{k}) C_{sl,n'}^{(1)*}(\mathbf{k}) + C_{sl,n}^{(1)}(\mathbf{k}) C_{sl,n'}^{(0)*}(\mathbf{k}),$$

$$(II) = (\langle u_{n\mathbf{k}}^{(0)} | + \langle u_{n\mathbf{k}}^{(1)} | ) (|\partial_{k_{\alpha}} u_{m\mathbf{k}}^{(0)} \rangle + |\partial_{k_{\alpha}} u_{m\mathbf{k}}^{(1)} \rangle)$$

$$= \langle u_{n\mathbf{k}}^{(0)} | \partial_{k_{\alpha}} u_{m\mathbf{k}}^{(0)} \rangle + \langle u_{n\mathbf{k}}^{(0)} | \partial_{k_{\alpha}} u_{m\mathbf{k}}^{(1)} \rangle + \langle u_{n\mathbf{k}}^{(1)} | \partial_{k_{\alpha}} u_{m\mathbf{k}}^{(0)} \rangle.$$

Then

$$(*) = C_{sl,n}^{(0)}(\mathbf{k}) C_{sl,n'}^{(0)*}(\mathbf{k}) E_{m\mathbf{k}}^{(0)} \langle u_{n\mathbf{k}}^{(0)} \rangle_{\Omega_{0}} \langle \partial_{k_{\beta}} u_{m\mathbf{k}}^{(0)} | u_{n'\mathbf{k}}^{(0)} \rangle_{\Omega_{0}}$$

$$+ \left( C_{sl,n}^{(1)}(\mathbf{k}) C_{sl,n'}^{(0)*}(\mathbf{k}) + C_{sl,n}^{(0)}(\mathbf{k}) C_{sl,n'}^{(1)*}(\mathbf{k}) \right) E_{m\mathbf{k}}^{(0)} \langle u_{n\mathbf{k}}^{(0)} | \partial_{k_{\alpha}} u_{m\mathbf{k}}^{(0)} \rangle_{\Omega_{0}} \langle \partial_{k_{\beta}} u_{m\mathbf{k}}^{(0)} | u_{n'\mathbf{k}}^{(0)} \rangle_{\Omega_{0}}$$

$$+ C_{sl,n}^{(0)}(\mathbf{k}) C_{sl,n'}^{(0)*}(\mathbf{k}) E_{m\mathbf{k}}^{(1)} \langle u_{n\mathbf{k}}^{(0)} | \partial_{k_{\alpha}} u_{m\mathbf{k}}^{(0)} \rangle_{\Omega_{0}} \langle \partial_{k_{\beta}} u_{m\mathbf{k}}^{(0)} | u_{n'\mathbf{k}}^{(0)} \rangle_{\Omega_{0}}$$

$$+ C_{sl,n}^{(0)}(\mathbf{k}) C_{sl,n'}^{(0)*}(\mathbf{k}) E_{m\mathbf{k}}^{(0)} \langle \langle u_{n\mathbf{k}}^{(0)} | \partial_{k_{\alpha}} u_{m\mathbf{k}}^{(0)} \rangle_{\Omega_{0}} + \langle u_{n\mathbf{k}}^{(0)} | \partial_{k_{\alpha}} u_{m\mathbf{k}}^{(1)} \rangle_{\Omega_{0}} \rangle \langle \partial_{k_{\beta}} u_{m\mathbf{k}}^{(0)} | u_{n'\mathbf{k}}^{(0)} \rangle_{\Omega_{0}}$$

$$+ C_{sl,n}^{(0)}(\mathbf{k}) C_{sl,n'}^{(0)*}(\mathbf{k}) E_{m\mathbf{k}}^{(0)} \langle u_{n\mathbf{k}}^{(0)} | \partial_{k_{\alpha}} u_{m\mathbf{k}}^{(0)} \rangle_{\Omega_{0}} (\langle \partial_{k_{\beta}} u_{m\mathbf{k}}^{(1)} | u_{n'\mathbf{k}}^{(0)} \rangle_{\Omega_{0}} + \langle \partial_{k_{\beta}} u_{m\mathbf{k}}^{(0)} | u_{n'\mathbf{k}}^{(1)} \rangle_{\Omega_{0}}).$$

$$(31)$$

Now we need to explicit  $\langle u_{n\mathbf{k}}^{(0)}|\partial_{k_{\alpha}}u_{m\mathbf{k}}^{(0)}\rangle$ ,  $\langle u_{n\mathbf{k}}^{(1)}|\partial_{k_{\alpha}}u_{m\mathbf{k}}^{(0)}\rangle$  and  $\langle u_{n\mathbf{k}}^{(0)}|\partial_{k_{\alpha}}u_{m\mathbf{k}}^{(1)}\rangle$ . First,

$$\langle u_{n\mathbf{k}}^{(0)} | \partial_{k_{\alpha}} u_{m\mathbf{k}}^{(0)} \rangle_{\Omega_{0}} \xrightarrow{\underline{m \neq n}} \langle u_{n\mathbf{k}}^{(0)} | \frac{1}{N_{\text{cell}}} \sum_{m' \neq m} \frac{|u_{m'\mathbf{k}}^{(0)} \rangle \langle u_{m'\mathbf{k}}^{(0)} | v_{\alpha} | u_{m\mathbf{k}}^{(0)} \rangle}{E_{m\mathbf{k}}^{(0)} - E_{m'\mathbf{k}}^{(0)}} = \frac{\langle u_{n\mathbf{k}}^{(0)} | v_{\alpha} | u_{m\mathbf{k}}^{(0)} \rangle_{\Omega_{0}}}{E_{m\mathbf{k}}^{(0)} - E_{n\mathbf{k}}^{(0)}}, \tag{32}$$

where  $\langle u_{n\mathbf{k}}^{(0)}|u_{m'\mathbf{k}}^{(0)}\rangle = N_{\text{cell}}\,\delta_{nm'}.$ 

$$\langle u_{n\mathbf{k}}^{(1)} | \partial_{k_{\alpha}} u_{m\mathbf{k}}^{(0)} \rangle_{\Omega_{0}} \stackrel{\underline{m \neq n}}{=} \sum_{n' \neq n; s \, l} \frac{C_{sl,n}^{(0)*}(\mathbf{k}) C_{sl,n'}^{(0)}(\mathbf{k})}{E_{n\mathbf{k}}^{(0)} - E_{n'\mathbf{k}}^{(0)}} e \mathcal{E} ld \langle u_{n'\mathbf{k}}^{(0)} | \frac{1}{N_{\text{cell}}} \sum_{m' \neq m} \frac{|u_{m'\mathbf{k}}^{(0)} \rangle \langle u_{m'\mathbf{k}}^{(0)} | v_{\alpha} | u_{m\mathbf{k}}^{(0)} \rangle}{E_{m\mathbf{k}}^{(0)} - E_{m'\mathbf{k}}^{(0)}}$$

$$= \sum_{n' \neq n, m; s \, l} \frac{C_{sl,n}^{(0)*}(\mathbf{k}) C_{sl,n'}^{(0)}(\mathbf{k})}{E_{n\mathbf{k}}^{(0)} - E_{n'\mathbf{k}}^{(0)}} \frac{\langle u_{n'\mathbf{k}}^{(0)} | v_{\alpha} | u_{m\mathbf{k}}^{(0)} \rangle_{\Omega_{0}}}{E_{m\mathbf{k}}^{(0)} - E_{n'\mathbf{k}}^{(0)}} e \mathcal{E} ld.$$

$$(33)$$

$$\langle u_{n\mathbf{k}}^{(0)}|\partial_{k_{\alpha}}u_{m\mathbf{k}}^{(1)}\rangle_{\Omega_{0}} \stackrel{\underline{m}\neq\underline{n}}{=} \langle u_{n\mathbf{k}}^{(0)}|\frac{1}{N_{\text{cell}}}\sum_{m'\neq\underline{m}} \left[ -\frac{|u_{m'\mathbf{k}}^{(0)}\rangle\langle u_{m'\mathbf{k}}^{(0)}|v_{\alpha}|u_{m\mathbf{k}}^{(0)}\rangle_{\Omega_{0}}}{(E_{m\mathbf{k}}^{(0)} - E_{m'\mathbf{k}}^{(0)})^{2}} (E_{m\mathbf{k}}^{(1)} - E_{m'\mathbf{k}}^{(1)}) + \frac{|u_{m'\mathbf{k}}^{(1)}\rangle\langle u_{m'\mathbf{k}}^{(0)}|u_{m\mathbf{k}}^{(0)}\rangle_{\Omega_{0}}}{E_{m\mathbf{k}}^{(0)} - E_{m'\mathbf{k}}^{(0)}} + \frac{|u_{m'\mathbf{k}}^{(0)}\rangle\langle (\langle u_{m'\mathbf{k}}^{(1)}|v_{\alpha}|u_{m\mathbf{k}}^{(0)}\rangle_{\Omega_{0}} + \langle u_{m'\mathbf{k}}^{(0)}|v_{\alpha}|u_{m\mathbf{k}}^{(1)}\rangle_{\Omega_{0}}}}{E_{m\mathbf{k}}^{(0)} - E_{m'\mathbf{k}}^{(0)}} \right] = -\frac{\langle u_{n\mathbf{k}}^{(0)}|v_{\alpha}|u_{m\mathbf{k}}^{(0)}\rangle_{\Omega_{0}}}{(E_{m\mathbf{k}}^{(0)} - E_{n\mathbf{k}}^{(0)})^{2}} (E_{m\mathbf{k}}^{(1)} - E_{n\mathbf{k}}^{(1)}) + \sum_{m'\neq\underline{m}} \frac{\langle u_{n\mathbf{k}}^{(0)}|u_{m'\mathbf{k}}^{(1)}\rangle_{\Omega_{0}}\langle u_{m'\mathbf{k}}^{(0)}|v_{\alpha}|u_{m\mathbf{k}}^{(0)}\rangle_{\Omega_{0}}}{E_{m\mathbf{k}}^{(0)} - E_{n\mathbf{k}}^{(0)}} + \frac{\langle u_{n\mathbf{k}}^{(1)}|v_{\alpha}|u_{m\mathbf{k}}^{(0)}\rangle_{\Omega_{0}}}{E_{m\mathbf{k}}^{(0)} - E_{n\mathbf{k}}^{(0)}}.$$

$$(34)$$

Now we further:

$$\langle u_{n\mathbf{k}}^{(0)}|u_{m'\mathbf{k}}^{(1)}\rangle_{\Omega_{0}} = \sum_{sl} \sum_{m''\neq m'} \langle u_{n\mathbf{k}}^{(0)}|u_{m''\mathbf{k}}^{(0)}\rangle_{\Omega_{0}} \frac{C_{sl,m''}^{(0)*}(\mathbf{k})C_{sl,m'}^{(0)}(\mathbf{k})}{E_{m'\mathbf{k}}^{(0)} - E_{m''\mathbf{k}}^{(0)}} e\mathcal{E}ld$$

$$= \sum_{sl} \frac{C_{sl,n}^{(0)*}(\mathbf{k})C_{sl,m'}^{(0)}(\mathbf{k})}{E_{m'\mathbf{k}}^{(0)} - E_{n\mathbf{k}}^{(0)}} (1 - \delta_{nm'}) e\mathcal{E}ld,$$
(35)

where  $\langle u_{n\mathbf{k}}^{(0)}|u_{m''\mathbf{k}}^{(0)}\rangle_{\Omega_0}=\delta_{nm''}$ .

For simplicity, we introduce the following shorthand notations:

$$v_{\alpha,nm}(\mathbf{k}) \equiv \langle u_{n\mathbf{k}}^{(0)} | v_{\alpha} | u_{m\mathbf{k}}^{(0)} \rangle_{\Omega_{0}},$$

$$\Delta_{\mathbf{k},mn} \equiv E_{m\mathbf{k}}^{(0)} - E_{n\mathbf{k}}^{(0)},$$

$$\tilde{\mathcal{E}} \equiv e\mathcal{E}d,$$

$$D_{sl,nm}(\mathbf{k}) \equiv C_{sl,n}^{(0)*}(\mathbf{k})C_{sl,m}^{(0)}(\mathbf{k}),$$

$$\Rightarrow D_{sl,nm}^{*}(\mathbf{k}) = D_{sl,mn}(\mathbf{k}), \quad v_{\alpha,nm}^{*}(\mathbf{k}) = v_{\alpha,mn}(\mathbf{k}).$$
(36)

Then, for example, the expressions involving velocity operators can be rewritten as

$$\langle u_{n\mathbf{k}}^{(1)}|v_{\alpha}|u_{m\mathbf{k}}^{(0)}\rangle_{\Omega_{0}} = \sum_{n'\neq n} \sum_{sl} \frac{C_{sl,n'}^{(0)}(\mathbf{k})C_{sl,n}^{(0)*}(\mathbf{k})}{E_{n\mathbf{k}}^{(0)} - E_{n'\mathbf{k}}^{(0)}} e\mathcal{E}ld\langle u_{n'\mathbf{k}}^{(0)}|v_{\alpha}|u_{m\mathbf{k}}^{(0)}\rangle_{\Omega_{0}}$$

$$= \sum_{n'\neq n} \sum_{sl} \frac{D_{sl,nn'}(\mathbf{k})}{\Delta_{\mathbf{k},nn'}} \tilde{\mathcal{E}} lv_{\alpha,n'm}(\mathbf{k}),$$
(37)

$$\langle u_{n\mathbf{k}}^{(0)}|v_{\alpha}|u_{m\mathbf{k}}^{(1)}\rangle_{\Omega_{0}} = \sum_{m'\neq m} \sum_{sl} \left(\frac{D_{sl,mm'}(\mathbf{k})}{\Delta_{\mathbf{k},mm'}}\tilde{\mathcal{E}}\,lv_{\alpha,m'n}(\mathbf{k})\right)^{*}$$

$$= \sum_{m'\neq m} \sum_{sl} \frac{D_{sl,m'm}(\mathbf{k})}{\Delta_{\mathbf{k},mm'}}\tilde{\mathcal{E}}\,lv_{\alpha,nm'}(\mathbf{k}).$$
(38)

So, Eq.(34) becomes:

$$\langle u_{n\mathbf{k}}^{(0)}|\partial_{k_{\alpha}}u_{m\mathbf{k}}^{(1)}\rangle_{\Omega_{0}} = -\frac{v_{\alpha,nm}(\mathbf{k})}{\Delta_{\mathbf{k},mn}^{2}} \sum_{sl} \left(D_{sl,mm}(\mathbf{k}) - D_{sl,nn}(\mathbf{k})\right) \tilde{\mathcal{E}} l$$

$$+ \sum_{m'\neq m,n} \frac{v_{\alpha,m'm}(\mathbf{k})}{\Delta_{\mathbf{k},mm'}} \sum_{sl} \frac{D_{sl,nm'}(\mathbf{k})}{\Delta_{\mathbf{k},m'n}} \tilde{\mathcal{E}} l$$

$$+ \sum_{n'\neq n} \frac{\sum_{sl} D_{sl,nn'}(\mathbf{k})v_{\alpha,n'm}(\mathbf{k})}{\Delta_{\mathbf{k},mn}\Delta_{\mathbf{k},nn'}} \tilde{\mathcal{E}} l + \sum_{m'\neq m} \frac{\sum_{sl} D_{sl,m'm}(\mathbf{k})v_{\alpha,nm'}(\mathbf{k})}{\Delta_{\mathbf{k},mn}\Delta_{\mathbf{k},mm'}} \tilde{\mathcal{E}} l.$$

$$(39)$$

Eq.(33) becomes:

$$\langle u_{n\mathbf{k}}^{(1)} | \partial_{k_{\alpha}} u_{m\mathbf{k}}^{(0)} \rangle_{\Omega_{0}} = \sum_{n' \neq n, m: s \, l} \frac{D_{sl, nn'}(\mathbf{k}) v_{\alpha, n'm}(\mathbf{k})}{\Delta_{\mathbf{k}, nn'} \Delta_{\mathbf{k}, mn'}} \tilde{\mathcal{E}} \, l. \tag{40}$$

Eq.(32) becomes:

$$\langle u_{n\mathbf{k}}^{(0)} | \partial_{k_{\alpha}} u_{m\mathbf{k}}^{(0)} \rangle_{\Omega_0} = \frac{v_{\alpha,nm}(\mathbf{k})}{\Delta_{\mathbf{k},mn}}.$$
(41)

In Eq. (27), the first-order term becomes:

$$C_{sl,n}^{(1)}(\mathbf{k}) = \sum_{n' \neq n; s'l'} \frac{D_{s'l',n'n}(\mathbf{k})}{\Delta_{\mathbf{k},nn'}} \tilde{\mathcal{E}} \, l' C_{sl,n'}^{(0)}(\mathbf{k}). \tag{42}$$

So,

$$\begin{cases} C_{sl,n}^{(1)}(\mathbf{k})C_{sl,n'}^{(0)*}(\mathbf{k}) = \sum_{\tilde{n}\neq n;s'l'} \frac{D_{s'l',\tilde{n}n}(\mathbf{k})}{\Delta_{\mathbf{k},n\tilde{n}}} \tilde{\mathcal{E}} \, l' D_{sl,n'\tilde{n}}(\mathbf{k}), \\ C_{sl,n}^{(0)}(\mathbf{k})C_{sl,n'}^{(1)*}(\mathbf{k}) = \sum_{\tilde{n}'\neq n';s'l'} \frac{D_{s'l',n'\tilde{n}'}(\mathbf{k})}{\Delta_{\mathbf{k},n'\tilde{n}'}} \tilde{\mathcal{E}} \, l' D_{sl,\tilde{n}'n}(\mathbf{k}), \\ E_{n\mathbf{k}}^{(1)} = \sum_{sl} D_{sl,nn}(\mathbf{k}) \, \tilde{\mathcal{E}} l. \end{cases}$$

Now we are ready to explicit Eq. (31):

$$(*) = E_{m\mathbf{k}}^{(0)} D_{sl,n'n}(\mathbf{k}) \frac{v_{\alpha,nm}(\mathbf{k})}{\Delta_{\mathbf{k},mn}} \frac{v_{\beta,mn'}(\mathbf{k})}{\Delta_{\mathbf{k},mn'}} \qquad [0 \text{ th order } \equiv (B_1)]$$

$$+ E_{m\mathbf{k}}^{(0)} \sum_{s'l'} \Big( \sum_{\tilde{n} \neq n} \frac{D_{s'l',\tilde{n}n}(\mathbf{k}) D_{sl,n'\tilde{n}}(\mathbf{k})}{\Delta_{\mathbf{k},n\tilde{n}}} + \sum_{\tilde{n}' \neq n'} \frac{D_{s'l',n'\tilde{n}'}(\mathbf{k}) D_{sl,\tilde{n}'n}(\mathbf{k})}{\Delta_{\mathbf{k},n'\tilde{n}'}} \Big) \frac{v_{\alpha,nm}(\mathbf{k}) v_{\beta,mn'}(\mathbf{k})}{\Delta_{\mathbf{k},mn} \Delta_{\mathbf{k},mn'}} \tilde{\mathcal{E}} \, l'$$

$$[1 \text{ st order in } C_{sl,n}(\mathbf{k}) \equiv (B_2)]$$

$$+ \sum_{s'l'} D_{s'l',mm}(\mathbf{k}) D_{sl,n'n}(\mathbf{k}) \frac{v_{\alpha,nm}(\mathbf{k}) v_{\beta,mn'}(\mathbf{k})}{\Delta_{\mathbf{k},mn} \Delta_{\mathbf{k},mn'}} \tilde{\mathcal{E}} \, l' \qquad [1 \text{ st order in } E_{m\mathbf{k}} \equiv (B_3)]$$

$$+ E_{m\mathbf{k}}^{(0)} D_{sl,n'n}(\mathbf{k}) \Big( \langle u_{n\mathbf{k}}^{(1)} | \partial_{k_{\alpha}} u_{m\mathbf{k}}^{(0)} \rangle_{\Omega_{0}} + \langle u_{n\mathbf{k}}^{(0)} | \partial_{k_{\alpha}} u_{m\mathbf{k}}^{(1)} \rangle_{\Omega_{0}} \Big) \frac{v_{\beta,mn'}(\mathbf{k})}{\Delta_{\mathbf{k},mn'}}$$

$$+ E_{m\mathbf{k}}^{(0)} D_{sl,n'n}(\mathbf{k}) \frac{v_{\alpha,nm}(\mathbf{k})}{\Delta_{\mathbf{k},mn}} \Big( \langle u_{n'\mathbf{k}}^{(1)} | \partial_{k_{\beta}} u_{m\mathbf{k}}^{(0)} \rangle_{\Omega_{0}} + \langle u_{n'\mathbf{k}}^{(0)} | \partial_{k_{\beta}} u_{m\mathbf{k}}^{(1)} \rangle_{\Omega_{0}} \Big)^{*}$$

$$[1 \text{ st order in } |u_{n\mathbf{k}}\rangle \equiv (B_4)].$$

So, we decompose Eq. (31) into four contributions:  $(B_1)$  to  $(B_4)$ . We now explicit the first-order correction in  $|u_{n\mathbf{k}}\rangle$ : Eq.(39) and Eq.(40)

$$\langle u_{n\mathbf{k}}^{(1)}|\partial_{k_{\alpha}}u_{m\mathbf{k}}^{(0)}\rangle + \langle u_{n\mathbf{k}}^{(0)}|\partial_{k_{\alpha}}u_{m\mathbf{k}}^{(1)}\rangle \equiv -iA_{\alpha,nm}^{(1)} \qquad \text{(correction in Berry connection)}$$

$$= \sum_{s'\,l'}\sum_{\tilde{n}\neq n,m} \frac{D_{s'l',n\tilde{n}}(\mathbf{k})v_{\alpha,\tilde{n}m}(\mathbf{k})}{\Delta_{\mathbf{k},n\tilde{n}}\Delta_{\mathbf{k},m\tilde{n}}} \tilde{\mathcal{E}} \, l' - \frac{v_{\alpha,nm}(\mathbf{k})}{\Delta_{\mathbf{k},mn}} \sum_{s'\,l'} \left(D_{s'l',mm}(\mathbf{k}) - D_{s'l',nn}(\mathbf{k})\right) \tilde{\mathcal{E}} \, l'$$

$$+ \sum_{s'l'}\sum_{\tilde{n}\neq n,m} \frac{D_{s'l',n\tilde{n}}(\mathbf{k})v_{\alpha,\tilde{n}m}(\mathbf{k})}{\Delta_{\mathbf{k},m\tilde{n}}\Delta_{\mathbf{k},\tilde{n}n}} \tilde{\mathcal{E}} \, l' + \sum_{s'l'}\sum_{\tilde{n}\neq n} \frac{D_{s'l',n\tilde{n}}(\mathbf{k})v_{\alpha,\tilde{n}m}(\mathbf{k})}{\Delta_{\mathbf{k},mn}\Delta_{\mathbf{k},n\tilde{n}}} \tilde{\mathcal{E}} \, l'$$

$$+ \sum_{s'l'}\sum_{\tilde{n}\neq m} \frac{D_{s'l',\tilde{n}m}(\mathbf{k})v_{\alpha,n\tilde{n}}(\mathbf{k})}{\Delta_{\mathbf{k},mn}\Delta_{\mathbf{k},m\tilde{n}}} \tilde{\mathcal{E}} \, l'$$

$$= \sum_{s'\,l'}\left[\sum_{\tilde{n}\neq n} \frac{D_{s'l',n\tilde{n}}(\mathbf{k})v_{\alpha,\tilde{n}m}(\mathbf{k})}{\Delta_{\mathbf{k},mn}\Delta_{\mathbf{k},n\tilde{n}}} + \sum_{\tilde{n}\neq m} \frac{D_{s'l',\tilde{n}m}(\mathbf{k})v_{\alpha,n\tilde{n}}(\mathbf{k})}{\Delta_{\mathbf{k},mn}\Delta_{\mathbf{k},m\tilde{n}}} \right] \tilde{\mathcal{E}} \, l'$$

$$- \frac{(D_{s'l',mm}(\mathbf{k}) - D_{s'l',nn}(\mathbf{k}))v_{\alpha,nm}(\mathbf{k})}{\Delta_{\mathbf{k},mn}^2} \right] \tilde{\mathcal{E}} \, l'.$$

$$(43)$$

Then, the first-order correction in  $|u_{n\mathbf{k}}\rangle$  becomes

$$E_{m\mathbf{k}}^{(0)}D_{sl,n'n}(\mathbf{k})\left[\frac{v_{\beta,mn'}(\mathbf{k})}{\Delta_{\mathbf{k},mn'}}(-iA_{\alpha,nm}^{(1)}) + \frac{v_{\alpha,nm}(\mathbf{k})}{\Delta_{\mathbf{k},mn}(\mathbf{k})}(iA_{\beta,n'm}^{(1)*})\right].$$

Now, we are ready for Eq. (23) of the perturbed system. The first part reads

$$\frac{e}{2\hbar}\operatorname{Im}\left\{\epsilon_{z\alpha\beta}\sum_{\mathbf{k}}\sum_{s\,l}\sum_{n,n'\in\text{occ.}}\sum_{m\in\text{emp.}}(B_1)+(B_2)+(B_3)+(B_4)\right\},\,$$

the second part reads:

$$-\frac{e}{2\hbar}\operatorname{Im}\{\epsilon_{z\alpha\beta}\sum_{\mathbf{k}}\sum_{s\,l}\sum_{n\in\operatorname{occ.}\,m,m'\in\operatorname{emp.}\,i=1}\sum_{i=1}^{4}(B_i)\text{ with replacement }\left\{ \begin{pmatrix} (n,n')\to(m,m')\\m\to n \end{pmatrix}\right\}.$$

To the first-order in  $\alpha_{zz}^{(l)}$ , we only need to consider terms related to  $(B_2)$ ,  $(B_3)$  and  $(B_4)$ .

Until now, the correction of the chemical potential  $\mu$  has not been considered yet, which can be written as  $\mu = \mu^{(0)} + \mu^{(1)}$  when field  $\mathcal{E}$  is applied. Unfortunately, the correction in  $\mu$  cannot be expressed solely by the information extracted from  $H_0$  with PBC. This difficulty is deeply inherited from the definition of chemical potential in the grand canonical ensemble, which requires a boundary between the system and the exterior bath. For trivial band insulator, the correction in chemical potential is unimportant as long as it is still in the gap. However, for Chern insulators

having conducting edge states (as in our case), the correction in chemical potential should be seriously taken into account. This reflects the importance of edge states while evaluating measurable quantities in topological insulators.

Let us first look what to change if considering the correction in  $\mu$ . First, only substitutions  $E_{m\mathbf{k}}^{(0)} \to E_{m\mathbf{k}}^{(0)} - \mu^{(0)}$  should be made in  $(B_2)$  and  $(B_4)$  because the rest of terms is already of first-order. As for  $(B_3)$ , we should take  $\mu^{(1)}$  into consideration. Our solution to  $\mu^{(1)}$  is to use an auxillary system with OBC, conjugate to the system with PBC. Here, we mean "conjugate" by that both systems have the same level of discretization, in other words the back and forth Fourier transformation is normalized to unity. For example, if we consider a system with PBC of  $\mathbf{k}$  mesh  $100 \times 100$  in the Brillouin zone, its conjugate OBC system is a superlattice of  $100 \times 100$  unit cells. For isolated system, a weak external electric field cannot change the particle number of system. So, if the system is half-filled, one determine  $\mu^{(1)}$  by

$$\mu^{(1)} = \frac{1}{2} (E_{\text{OBC},v}^{(1)} + E_{\text{OBC},c}^{(1)}) \tag{44}$$

where  $E_{\text{OBC},v/c}^{(1)}$  is the first-order correction in the energy of the highest filled state and the lowest empty state, respectively, for the conjugate system with OBC. We can of course apply perturbed theory to the auxiliary system, then  $\mu^{(1)}$  can be formally written as

$$\mu^{(1)} = \frac{1}{2} \sum_{\mathbf{R}, sl} (\tilde{C}_{sl,v}^{(0)*}(\mathbf{R}) \tilde{C}_{sl,v}^{(0)}(\mathbf{R}) + \tilde{C}_{sl,c}^{(0)*}(\mathbf{R}) \tilde{C}_{sl,c}^{(0)}(\mathbf{R})) \tilde{\mathcal{E}}l$$
(45)

where  $\tilde{C}^{(0)}_{sl,v/c}(\mathbf{R})$  is the form factor  $\langle sl, \mathbf{R} | \psi^{(0)}_{\mathrm{OBC},v/c} \rangle$  for the conjugate system. This expression singles out layer index, which would be useful in the next section. Meanwhile, we can also factorize the layer index out for  $(B_3)$ 

$$(B_3) = \sum_{s'l'} \left[ D_{s'l',mm}(\mathbf{k}) - \frac{\sum_{\mathbf{R}} \tilde{C}_{s'l',v}^{(0)*}(\mathbf{R}) \tilde{C}_{s'l',v}^{(0)}(\mathbf{R}) + \tilde{C}_{s'l',c}^{(0)*}(\mathbf{R}) \tilde{C}_{s'l',c}^{(0)}(\mathbf{R})}{2} \right] D_{sl,n'n}(\mathbf{k}) \frac{v_{\alpha,nm}(\mathbf{k}) v_{\beta,mn'}(\mathbf{k})}{\Delta_{\mathbf{k},mn} \Delta_{\mathbf{k},mn'}} \tilde{\mathcal{E}} l'. \quad (46)$$

Then, the formula for  $\alpha_{zz}^{(l)}$  is derived by singling out the electric field  $\mathcal{E}$  and breaking the sum over layer index into parts for each layer, respectively, in Eq. (23).

Note that the derivation above requires energy levels to be non-degenerate, otherwise the denominator would be vanishing. This should not worry us since the energy bands are non-degenerate except at some high-symmetry points if interlayer coupling is turned on. We observe that the energy bands are all non-degenerate for AA stacking and degenerate at K for AB stacking. The degeneracy at K is protected by space symmetry of the slab. In principle, we can choose a gauge such that the Hamiltonian is block diagonal at this degenerate point then separately apply non-degenerate perturbation theory as above. In practice, we omit the contribution from the degeneracy point which would affect too much the accuracy as long as the mesh is sufficiently fine.

### IV.PROOF OF LAYER INDEX GAUGE INVARIANCE

We see from above that layer index appears explicitly in the expressions from  $(B_1)$  to  $(B_4)$ . It seems that the results would depend on the gauge choice of layer index, which is a priori arbitrary. For example, if there are five layers, we can name them as 1, 2, 3, 4, 5 or -2, -1, 0, 1, 2 or in other similar ways. In this section, we will prove that the results of  $\alpha_{zz}^{(l)}$  are independent of the gauge choice of layer index. Without loss of generality, this is equivalent to prove that the expression of  $(B_2)$ ,  $(B_3)$  and  $(B_4)$  is vanishing if setting l' = 1. Let us see what these terms become. For  $(B_2)$ , we have

$$(B_{2}) = (E_{m\mathbf{k}}^{(0)} - \mu^{(0)}) \Big( \sum_{\tilde{n} \neq n} \frac{\sum_{s'l'} D_{s'l',\tilde{n}n}(\mathbf{k}) D_{sl,n'\tilde{n}}(\mathbf{k})}{\Delta_{\mathbf{k},n\tilde{n}}} + \sum_{\tilde{n}' \neq n'} \frac{\sum_{s'l'} D_{s'l',n'\tilde{n}'}(\mathbf{k}) D_{sl,\tilde{n}'n}(\mathbf{k})}{\Delta_{\mathbf{k},n'\tilde{n}'}} \Big)$$

$$\times \frac{v_{\alpha,nm}(\mathbf{k}) v_{\beta,mn'}(\mathbf{k})}{\Delta_{\mathbf{k},mn} \Delta_{\mathbf{k},mn'}} \tilde{\mathcal{E}}$$

$$= (E_{m\mathbf{k}}^{(0)} - \mu^{(0)}) \Big( \sum_{\tilde{n} \neq n} \frac{\delta_{\tilde{n}n}(\mathbf{k}) D_{sl,n'\tilde{n}}(\mathbf{k})}{\Delta_{\mathbf{k},n\tilde{n}}} + \sum_{\tilde{n}' \neq n'} \frac{\delta_{n'\tilde{n}'} D_{sl,\tilde{n}'n}(\mathbf{k})}{\Delta_{\mathbf{k},n'\tilde{n}'}} \Big)$$

$$\times \frac{v_{\alpha,nm}(\mathbf{k}) v_{\beta,mn'}(\mathbf{k})}{\Delta_{\mathbf{k},mn} \Delta_{\mathbf{k},mn'}} \tilde{\mathcal{E}} = 0.$$

$$(47)$$

As for  $(B_4)$ ,

$$-iA_{\alpha,nm}^{(1)*} = \left[\sum_{\tilde{n}\neq n} \frac{\sum_{s'l'} D_{s'l',n\tilde{n}}(\mathbf{k}) v_{\alpha,\tilde{n}m}(\mathbf{k})}{\Delta_{\mathbf{k},mn} \Delta_{\mathbf{k},n\tilde{n}}} + \sum_{\tilde{n}\neq m} \frac{\sum_{s'l'} D_{s'l',\tilde{n}m}(\mathbf{k}) v_{\alpha,n\tilde{n}}(\mathbf{k})}{\Delta_{\mathbf{k},mn} \Delta_{\mathbf{k},m\tilde{n}}} - \frac{(\sum_{s'l'} D_{s'l',mm}(\mathbf{k}) - \sum_{s'l'} D_{s'l',nn}(\mathbf{k})) v_{\alpha,nm}(\mathbf{k})}{\Delta_{\mathbf{k},mn}^2}\right] \tilde{\mathcal{E}}$$

$$= \left[\sum_{\tilde{n}\neq n} \frac{\delta_{n\tilde{n}}(\mathbf{k}) v_{\alpha,\tilde{n}m}(\mathbf{k})}{\Delta_{\mathbf{k},mn} \Delta_{\mathbf{k},n\tilde{n}}} + \sum_{\tilde{n}\neq m} \frac{\delta_{\tilde{n}m}(\mathbf{k}) v_{\alpha,n\tilde{n}}(\mathbf{k})}{\Delta_{\mathbf{k},mn} \Delta_{\mathbf{k},m\tilde{n}}} - \frac{(\delta_{mm} - \delta_{nn}) v_{\alpha,nm}(\mathbf{k})}{\Delta_{\mathbf{k},mn}^2}\right] \tilde{\mathcal{E}} = 0,$$

$$(48)$$

thus,  $(B_4) = 0$ . And

$$(B_{3}) = \left[\sum_{s'l'} D_{s'l',mm}(\mathbf{k}) - \frac{\sum_{s'l'\mathbf{R}} \tilde{C}_{s'l',v}^{(0)*}(\mathbf{R}) \tilde{C}_{s'l',v}^{(0)}(\mathbf{R}) + \tilde{C}_{s'l',c}^{(0)*}(\mathbf{R}) \tilde{C}_{s'l',c}^{(0)}(\mathbf{R})}{2}\right]$$

$$\times D_{sl,n'n}(\mathbf{k}) \frac{v_{\alpha,nm}(\mathbf{k})v_{\beta,mn'}(\mathbf{k})}{\Delta_{\mathbf{k},mn}\Delta_{\mathbf{k},mn'}} \tilde{\mathcal{E}}$$

$$= \left[\delta_{mm} - 1\right] D_{sl,n'n}(\mathbf{k}) \frac{v_{\alpha,nm}(\mathbf{k})v_{\beta,mn'}(\mathbf{k})}{\Delta_{\mathbf{k},mn}\Delta_{\mathbf{k},mn'}} \tilde{\mathcal{E}}$$

$$= 0. \tag{49}$$

So, the gauge invariance of layer index for  $\alpha_{zz}^{(l)}$  is proved.

## V. PROOF OF THE QUANTIZATION RULE IN THE INTERLAYER DECOUPLED CASE

In this section, we will prove rigorously the quantization rule Eq. (4) in the main text for the interlayer decoupled case. Then, the total Hamiltonian is obviously block-diagonal in the layer space. Each diagonal block is the Hamiltonian of every monolayer and they are all the same. If we diagonalize the full Hamiltonian, there are exactly  $N_{\rm L}$  degenerate energy valence bands and  $N_{\rm L}$  degenerate energy conduction bands if the slab consists of  $N_{\rm L}$  layers. Without loss of generality, we can associate valence band  $n=1,\ldots,N_{\rm L}$  with layer index  $l=1\ldots N_{\rm L}$ , respectively. Similarly, we can also do the same for the conduction band  $n=N_{\rm L}+1,\ldots,2N_{\rm L}$  with layer index  $l=1\ldots N_{\rm L}$ , respectively. This leads to

$$\sum_{s} D_{sl,n'n} = \sum_{s} C_{sl,n'}^* C_{sl,n} = \delta_{nn'} \delta_{l,n/n-N_L}$$
(50)

for the band n is the valence/conduction band, respectively.

Thus,

$$\sum_{s} (B_{2}) = E_{m\mathbf{k}}^{(0)} \sum_{l'} \left( \sum_{\tilde{n} \neq n} \frac{\sum_{s'} D_{s'l',\tilde{n}n}(\mathbf{k}) \sum_{s} D_{sl,n'\tilde{n}}(\mathbf{k})}{\Delta_{\mathbf{k},n\tilde{n}}} + \sum_{\tilde{n}' \neq n'} \frac{\sum_{s'} D_{s'l',n'\tilde{n}'}(\mathbf{k}) \sum_{s} D_{sl,\tilde{n}'n}(\mathbf{k})}{\Delta_{\mathbf{k},n'\tilde{n}'}} \right) \\
\times \frac{v_{\alpha,nm}(\mathbf{k})v_{\beta,mn'}(\mathbf{k})}{\Delta_{\mathbf{k},mn}\Delta_{\mathbf{k},mn'}} \tilde{\mathcal{E}} l' \\
= E_{m\mathbf{k}}^{(0)} \sum_{l'} \left( \sum_{\tilde{n} \neq n} \frac{\delta_{n\tilde{n}} \delta_{l',n} \delta_{n'\tilde{n}} \delta_{l,n'}}{\Delta_{\mathbf{k},n\tilde{n}}} + \sum_{\tilde{n}' \neq n'} \frac{\delta_{\tilde{n}'n'} \delta_{l',n'} \delta_{\tilde{n}'n} \delta_{l,n}}{\Delta_{\mathbf{k},n'\tilde{n}'}} \right) \\
\times \frac{v_{\alpha,nm}(\mathbf{k})v_{\beta,mn'}(\mathbf{k})}{\Delta_{\mathbf{k},mn}\Delta_{\mathbf{k},mn'}} \tilde{\mathcal{E}} l' \\
= 0$$
(51)

Meanwhile,

$$\begin{split} \sum_{s}(B_{4}) &= E_{m\mathbf{k}}^{(0)} \sum_{s} D_{sl,n'n}(\mathbf{k}) \left[ (-iA_{\alpha,nm}^{(1)}) \frac{v_{\beta,mn'}(\mathbf{k})}{\Delta_{\mathbf{k},mn'}} + \frac{v_{\alpha,nm}(\mathbf{k})}{\Delta_{\mathbf{k},mn}(\mathbf{k})} (iA_{\beta,n'm}^{(1)*}) \right] \\ &= E_{m\mathbf{k}}^{(0)} \delta_{n'n} \delta_{l,n} \left[ (-iA_{\alpha,nm}^{(1)}) \frac{v_{\beta,mn'}(\mathbf{k})}{\Delta_{\mathbf{k},mn'}} + \frac{v_{\alpha,nm}(\mathbf{k})}{\Delta_{\mathbf{k},mn}(\mathbf{k})} (iA_{\beta,n'm}^{(1)*}) \right], \\ -iA_{\alpha,nm}^{(1)} &= \sum_{l'} \left[ \sum_{\tilde{n} \neq n} \frac{\sum_{s'} D_{s'l',n\tilde{n}}(\mathbf{k}) v_{\alpha,\tilde{n}m}(\mathbf{k})}{\Delta_{\mathbf{k},mn} \Delta_{\mathbf{k},n\tilde{n}}} + \sum_{\tilde{n} \neq m} \frac{\sum_{s'} D_{s'l',\tilde{n}m}(\mathbf{k}) v_{\alpha,n\tilde{n}}(\mathbf{k})}{\Delta_{\mathbf{k},mn} \Delta_{\mathbf{k},m\tilde{n}}} - \frac{\left(\sum_{s'} D_{s'l',nm}(\mathbf{k}) - \sum_{s'} D_{s'l',nn}(\mathbf{k})\right) v_{\alpha,nm}(\mathbf{k})}{\Delta_{\mathbf{k},mn}^{2}} \right] \tilde{\mathcal{E}} \, l' \\ &= \sum_{l'} \left[ \sum_{\tilde{n} \neq n} \frac{\delta_{n\tilde{n}} \, \delta_{l',n} v_{\alpha,\tilde{n}m}(\mathbf{k})}{\Delta_{\mathbf{k},mn} \Delta_{\mathbf{k},n\tilde{n}}} + \sum_{\tilde{n} \neq m} \frac{\delta_{\tilde{n}m} \, \delta_{l',m-N_{L}} v_{\alpha,n\tilde{n}}(\mathbf{k})}{\Delta_{\mathbf{k},mn} \Delta_{\mathbf{k},m\tilde{n}}} - \frac{\left(\delta_{l',m-N_{L}} - \delta_{l',n}\right) v_{\alpha,nm}(\mathbf{k})}{\Delta_{\mathbf{k},mn}^{2}}} \right] \tilde{\mathcal{E}} \, l' \\ &= -\frac{(m-N_{L}-n) v_{\alpha,nm}(\mathbf{k})}{\Delta_{\mathbf{k},mn}^{2}} \, \tilde{\mathcal{E}}. \end{split}$$

Thus.

$$\sum_{s} \sum_{n,n' \in \text{occ.}} \sum_{m \in \text{emp}} (B_4) = \sum_{n \in \text{occ.}} \sum_{m \in \text{emp}} E_{m\mathbf{k}}^{(0)} \, \delta_{l,n} \left[ \left( -iA_{\alpha,nm}^{(1)} \right) \frac{v_{\beta,mn}(\mathbf{k})}{\Delta_{\mathbf{k},mn}} + \frac{v_{\alpha,nm}(\mathbf{k})}{\Delta_{\mathbf{k},mn}} (iA_{\beta,nm}^{(1)*}) \right]$$

$$= -2 \sum_{n \in \text{occ.}} \sum_{m \in \text{emp}} E_{m\mathbf{k}}^{(0)} \, \delta_{l,n} (m-n-N_L) \frac{v_{\alpha,nm}(\mathbf{k})v_{\beta,mn}(\mathbf{k})}{\Delta_{\mathbf{k},mn}^3} \, \tilde{\mathcal{E}}.$$

$$(52)$$

If  $m - N_{\rm L} = n$ , Eq. (52) equals 0 obviously. If  $m - N_{\rm L} \neq n$ , since  $v_{\alpha,nm} = \langle u_{n\mathbf{k}}^{(0)} | (\partial_{k_{\alpha}} H_{\mathbf{k}}) | u_{m\mathbf{k}}^{(0)} \rangle_{\Omega_0}$  is also block-diagonal, the expression must be zeros as well. To sum up,  $(B_4)$  also contributes 0. Now we turn to  $(B_3)$ :

$$\begin{split} \sum_{s} \sum_{n,n' \in \text{occ.}} \sum_{m \in \text{emp}} (B_3) &= \sum_{n,n' \in \text{occ.}} \sum_{m \in \text{emp}} \sum_{l'} \left[ \sum_{s'} D_{s'l',mm}(\mathbf{k}) - \frac{\sum_{s'\mathbf{R}} \tilde{C}_{s'l',v}^{(0)*}(\mathbf{R}) \tilde{C}_{s'l',v}^{(0)}(\mathbf{R}) + \tilde{C}_{s'l',c}^{(0)*}(\mathbf{R}) \tilde{C}_{s'l',c}^{(0)}(\mathbf{R})}{2} \right] \\ &\times \sum_{s} D_{sl,n'n}(\mathbf{k}) \frac{v_{\alpha,nm}(\mathbf{k}) v_{\beta,mn'}(\mathbf{k})}{\Delta_{\mathbf{k},mn} \Delta_{\mathbf{k},mn'}} \tilde{\mathcal{E}} \, l' \\ &= \sum_{n,n' \in \text{occ.}} \sum_{m \in \text{emp}} \sum_{l'} \left[ \delta_{l',m-N_{L}} - \frac{\delta_{l',N_{L}} + \delta_{l',1}}{2} \right] \delta_{n'n} \delta_{l,n} \, \frac{v_{\alpha,nm}(\mathbf{k}) v_{\beta,mn'}(\mathbf{k})}{\Delta_{\mathbf{k},mn} \Delta_{\mathbf{k},mn'}} \tilde{\mathcal{E}} \, l' \\ &= \sum_{n \in \text{occ.}} \sum_{m \in \text{emp}} \left[ m - N_{L} - \frac{N_{L} + 1}{2} \right] \delta_{l,n} \frac{v_{\alpha,nm}(\mathbf{k}) v_{\beta,mn}(\mathbf{k})}{\Delta_{\mathbf{k},mn}^{2}} \tilde{\mathcal{E}} \\ &= \sum_{m \in \text{emp}} \delta_{m,l+N_{L}} \left[ l - \frac{N_{L} + 1}{2} \right] \frac{v_{\alpha,lm}(\mathbf{k}) v_{\beta,ml}(\mathbf{k})}{\Delta_{\mathbf{k},ml}^{2}} \tilde{\mathcal{E}}, \end{split}$$

where we use a similar mapping as Eq. (50) for the system with OBC to derive the first equality. The last equality comes from the fact that  $v_{\alpha,nm} = \langle u_{n\mathbf{k}}^{(0)}|(\partial_{k_{\alpha}}H_{\mathbf{k}})|u_{m\mathbf{k}}^{(0)}\rangle_{\Omega_0}$  is also block-diagonal. Note that this expression is precisely the Chern number of monolayer. Therefore, if there are odd layers in system, the response is integer quantized; if  $N_{\rm L}$  is even, the respectively is then quantized to half-integer. Then, the quantization rule Eq. (4) in the main text is automatically proved for the interlayer decoupled case.

#### VI. DETAILS ON NUMERICAL EVALUATIONS AND FINITE-SIZE EFFECT

In this section, we provide more details on the numerical calculations including the calculations of  $\alpha_{zz}^{(l)}$  and layer Chern number.

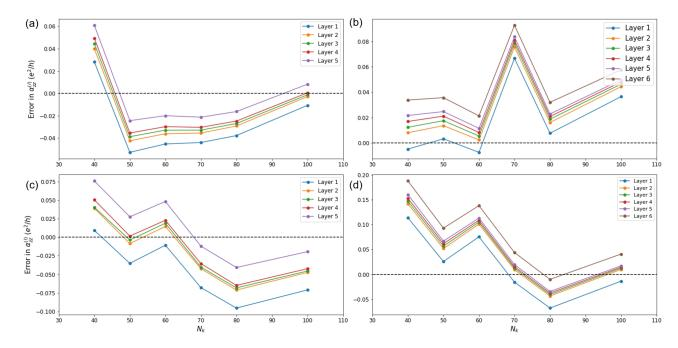


FIG. 2. Error in  $\alpha_{zz}^{(l)}$  with respect to the quantized value using finite-difference method. (a) AA stacking, five layers; (b) AA stacking, six layers; (c) AB stacking, five layers; (a) AB stacking, six layers.

	THEEL II East of Test	stred response in di	1105 01 [0 / 10] 111 5/5001	and wrom badborace.	
$\alpha_{zz}^{(l)}$	l = 1	l=2	l=3	l=4	l=5
$t_3 = 0, t_4 = 0$	2.4930	1.4958	0.4986	-0.4986	-1.4958
$t_3 = 1/6, t_4 = 0$	2.1742	1.1771	0.1799	-0.8173	-1.8145
$t_3 = 0.3, t_4 = 0$	1.8602	0.8630	-0.1342	-1.1314	-2.1286
$t_3 = 1/6, t_4 = 3t_3/4$	2.3786	1.3852	0.3874	-0.6104	-1.6041
$t_3 = 0.3, t_4 = 3t_3/4$	1.9530	0.9690	-0.0306	-1.0296	-2.0144

TABLE I. Layer-resolved response in units of  $[e^2/h]$  in systems with substrate.

## Layer-resolved orbital magnetoelectric response of slab

In a slab system, we calculate  $\alpha_{zz}^{(l)}$  using  $\partial M_z^{(l)}/\partial \mathcal{E}$ . We employ three approaches in our study. The first one is to calculate  $M_z^{(l)}$  in the absence and in the presence of weak electric field using Eq. (23), then get  $\alpha_{zz}^{(l)}$  by finite difference. In practice, we calculate  $M_z^{(l)}$  for a series of weak electric field such that the response is still in the linear regime. Then, we fit the first four points to get the slope of the straight line and thus  $\alpha_{zz}^{(l)}$ . We use this for a slab with PBC in the x,y plane. In Fig. 2, we show how the quantization is improved when we refine the  $\mathbf{k}$  mesh. We see that the improvement is not monotonic but oscillating. The main source of error comes from the determination of chemical potential given by an auxillary system with OBC. Note that this is also the method we use to evaluate  $\alpha_{zz}^{(l)}$  in the presence of substrate. More results for those shown in the main text are given in Table I where  $\mathbf{k}$  mesh is  $90 \times 90$ . We see that  $\alpha_{zz}^{(l)}$  is not quantized in the presence of substrate and interlayer coupling because of inversion or mirror symmetry breaking.

The second approach is to calculate  $\alpha_{zz}^{(l)}$  directly applying perturbation formula given above. In Fig. 3, we show how the quantization is improved when we refine the **k** mesh. Compared to the first approach, one advantage of the perturbative approach is that the quantization gradually improves as the k mesh becomes finer. We also note that another advantage of the perturbation approach is to enforce the mirror symmetry in the results such that  $\alpha_{zz}^{(l)}$  is symmetric with respect to the central plane.

The third approach is similar to the first approach except that we calculate  $M_z^{(l)}$  using Eq. (4) instead of Eq. (23). This method is uniquely suitable for a slab with OBC in the x, y plane. We use this method to test the robustness of the quantization rule against disorder.

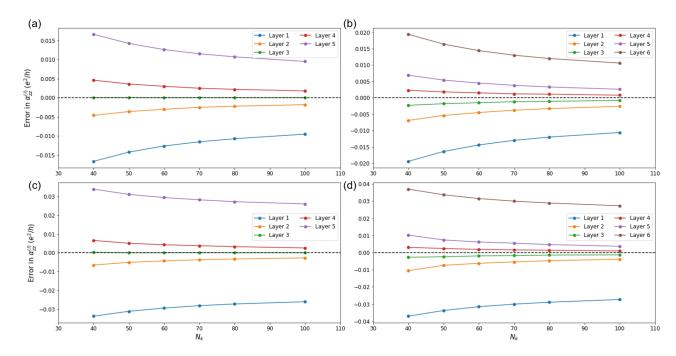


FIG. 3. Error in  $\alpha_{zz}^{(l)}$  with respect to the quantized value using perturbation theory. (a) AA stacking, five layers; (b) AA stacking, six layers; (c) AB stacking, five layers; (a) AB stacking, six layers.

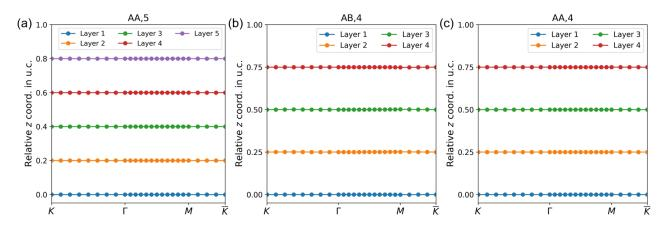


FIG. 4. Band structures of Wannier centers for all the cases we show in the main text: (a) AA stacking, five layers; (b) AA stacking, four layers; (c) AB stacking, four layers.

#### Layer-resolved orbital magnetoelectric response of 3D bulk

In 3D bulk system, we calculate  $\alpha_{zz}^{(l)}$  using  $\partial P_z^{(l)}/\partial B$ . However, the layer-resolved polarization  $P_z^{(l)}$  is only well defined if the Wannier centers can be unambiguously associated with a given layer. We show in Fig. 4 that this is indeed the case. We see that the Wannier centers are always very close to the position of 2D layers.

In practice, we construct a magnetic unit cell to restore magnetic translation symmetry for a magnetic field commensurate with the atomic unit cell p/q = 1/30. To calculate  $\alpha_{zz}^{(l)}$ , we need to solve the Hofstadter spectrum of the Hamiltonian in the absence and in the presence of such a weak magnetic field. To be coherent in the formalism, we also use the same magnetic unit cell in the absence of magnetic field, namely we consider a magnetic field p/q = 0/30. Then, we can calculate the layer-resolved polarization using Eq. (8) in the main text. Then, we do a finite difference between  $P_z^{(l)}$  in the absence and in presence of magnetic field and average over the 2D magnetic Brillouin zone to get the final results.

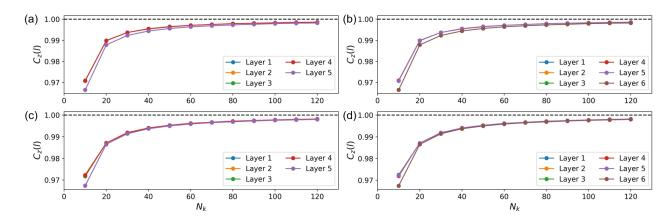


FIG. 5. Error in  $C_z(l)$  with respect to the quantized value. (a) AA stacking, five layers; (b) AA stacking, six layers; (c) AB stacking, five layers; (a) AB stacking, six layers.

TABLE II. Layer Chern number  $C_z(l)$  with substrate and those without substrate in the parenthesis.

Layer Index	1	2	3	4	5	6
AA,5	0.9979(0.9979)	0.9983(0.9983)	0.9983(0.9983)	0.9983(0.9983)	0.9979(0.9979)	/
AB,5	0.9976(0.9976)	0.9977(0.9978)	0.9978(0.9977)	0.9978(0.9978)	0.9976(0.9976)	/
AA,6	0.9979(0.9979)	0.9983(0.9983)	0.9983(0.9983)	0.9983(0.9983)	0.9983(0.9983)	0.9979(0.9979)
AB,6	0.9976(0.9976)	0.9977(0.9978)	0.9977(0.9977)	0.9977(0.9977)	0.9978 (0.9978)	0.9976(0.9976)

#### Layer Chern number

In the main text, we argue that the quantization rule of  $\alpha_{zz}^{(l)}$  relies on quantized layer Chern number. In this subsection, we numerically check the quantization of layer Chern number using Eq. (25). In Fig. 5, we show the error of quantization for layer Chern number is gradually improved as **k** mesh becomes finer. Here, the interlayer coupling is  $t_3 = 0.2$  and  $t_4 = 0.15$  and the intralayer parameters are still the same as in the main text. Note that the error in layer Chern number is solely due to the finite mesh. The evaluation of layer Chern number using Eq. (25) does not reflect the topological character, therefore harder to converge compared to the usual way to calculate Chern number. For example, if we set interlayer coupling to be zero, the layer Chern number is exactly the 2D Chern number should be quantized as a topological invariant. However, for a fine mesh 100 times 100, the evaluation of Chern number using the plaquette method is quantized to precision  $10^{-5}$ , while the evaluation using Eq. (25) is only to precision  $10^{-3}$ .

We also check that the layer Chern number is still well quantized in the presence of substrate. Here, we set the substrate on-site energy to be  $t_2/2$  and  $t_3 = 0.2$ ,  $t_4 = 0.15$  as before. The **k** mesh is  $100 \times 100$ . As shown in Table, the quantization of layer Chern number is good for two stackings compared to that without substrate. As a reference, the layer Chern number without interlayer coupling turns out to be 0.9975 in the same mesh. It is remarkable that the substrate has no effect on the value of layer Chern number whose quantization is not protected by inversion or mirror symmetry.