arXiv:2408.15985v1 [hep-ph] 28 Aug 2024

Investigation of Charged Higgs Bosons Production from Vector-Like T Quark Decays at $e\gamma$ Collider

Rachid Benbrik,* Mbark Berrouj,[†] and Mohammed Boukidi[‡]

Polydisciplinary Faculty, Laboratory of Fundamental and Applied Physics,

Cadi Ayyad University, Sidi Bouzid, B.P. 4162, Safi, Morocco.

Within the extended framework of the Two-Higgs-Doublet Model Type II (2HDM-II) enhanced by a vectorlike quark (VLQ) doublet TB, we conduct a detailed analysis of the process $e^-\gamma \rightarrow b\nu_e \bar{T}$ at future highenergy $e\gamma$ colliders, focusing on the subsequent decays $\overline{T} \to H^- \overline{b}$ and $H^- \to \overline{t}b$. Utilizing current theoretical and experimental constraints, we calculate production cross sections for both unpolarized and polarized beams at center-of-mass energies of $\sqrt{s} = 2$ and 3 TeV, demonstrating that polarized beams significantly enhance detectability through higher production rates. By analyzing the kinematic distributions, we establish optimized selection criteria to effectively distinguish signal events from background. At $\sqrt{s} = 2$ TeV with an integrated luminosity of 1500 fb⁻¹, we find exclusion regions within $s_R^d \in [0.085, 0.16]$ for $m_T \in [1000, 1260]$ GeV and a discovery potential within $s_R^d \in [0.14, 0.17]$ for $m_T \in [1000, 1100]$ GeV, with these regions expanding to $s_R^d \in [0.05, 0.15]$ for $m_T \in [1000, 1340]$ GeV and $s_R^d \in [0.11, 0.17]$ for $m_T \in [1000, 1160]$ GeV at 3000 fb⁻¹. At $\sqrt{s} = 3$ TeV and 1500 fb⁻¹, we identify exclusion regions of $s_R^d \in [0.055, 0.135]$ for $m_T \in$ [1000, 1640] GeV and discovery regions of $s_R^d \in [0.09, 0.15]$ for $m_T \in [1000, 1400]$ GeV, which further expand to $s_R^d \in [0.028, 0.12]$ for $m_T \in [1000, 1970]$ GeV and $s_R^d \in [0.04, 0.122]$ for $m_T \in [1000, 1760]$ GeV at 3000 fb⁻¹. These findings highlight the enhanced detection potential at higher energies, particularly with polarized beams. The effects of initial state radiation, beamstrahlung, and systematic uncertainties are also considered, influencing both exclusion and discovery capabilities.

I. INTRODUCTION

The 2012 discovery of the Higgs boson by the ATLAS and CMS collaborations at the Large Hadron Collider (LHC) was a landmark achievement in particle physics, confirming the Higgs mechanism as the foundation for mass generation in the Standard Model (SM) [1, 2]. Despite this success, the SM's scalar sector presents significant theoretical challenges, prompting the exploration of various extensions. Among these, the Two-Higgs-Doublet Model (2HDM) [3, 4] is particularly compelling, as it introduces an additional Higgs doublet, thereby enriching the scalar sector with charged Higgs bosons (H^{\pm}) and additional neutral scalars (H, A). These new particles open up novel avenues for experimental investigation at the LHC, both through direct production mechanisms and loop-induced processes.

Within this framework, the incorporation of vector-like quarks (VLQs) [5, 6] provides an intriguing extension. VLQs are heavy spin-1/2 fermions that, unlike their Standard Model counterparts, exhibit identical electroweak quantum numbers for their left- and right-handed components. This property allows VLQs to interact with Higgs bosons in a manner that is independent of the standard electroweak symmetry breaking dynamics. Specifically, the inclusion of a VLQ doublet (TB)in the 2HDM framework introduces new decay channels for the vector-like top quark T, particularly into the additional Higgs states H^{\pm} , H, and A. These decay channels, such as $T \rightarrow H^{\pm}b$, $T \rightarrow Ht$, and $T \rightarrow At$, significantly alter the expected branching ratios, thereby modifying the experimental constraints that have traditionally focused on Standard Model decay channels like $T \rightarrow W^+b$, $T \rightarrow Zt$, and $T \rightarrow ht$.

The ATLAS and CMS collaborations have undertaken extensive searches for VLQs [7–13], investigating both single and pair production mechanisms. However, these searches have yet to yield positive results, possibly because the VLQs predominantly decay into non-SM particles, which are not the primary focus of current searches. This observation underscores the necessity of exploring models like the 2HDM + VLQ, where VLQs are more likely to decay into additional Higgs states, potentially leading to distinctive signatures that have not been fully investigated at the LHC.

Moreover, the 2HDM + VLQ scenario offers a broader parameter space that remains compatible with electroweak precision observables (EWPOs), due to potential cancellations between the contributions from the additional Higgs bosons and those from the VLQs. This feature allows for the possibility of relatively light masses for both the additional Higgs bosons and the VLQs, making them accessible in current and upcoming collider experiments.

Lepton colliders, such as the International Linear Collider (ILC) [14, 15] and the Compact Linear Collider (CLIC)

^{*} r.benbrik@uca.ac.ma

[†] mbark.berrouj@ced.uca.ma

[‡] mohammed.boukidi@ced.uca.ma

[16, 17], offer a cleaner experimental environment compared to hadron colliders like the LHC, making them ideal for the precise study of new physics. These colliders, designed to operate at center-of-mass energies ranging from 500 GeV to 3 TeV, enable e^+e^- , $\gamma\gamma$, and $e\gamma$ collisions via Compton scattering of laser beams off electron beams. Of these, $e\gamma$ collisions are particularly promising for the study of single vectorlike top quark (VLT) production [18–22], as they can achieve high production rates with polarized beams and are largely free from significant backgrounds, such as $t\bar{t}$ pair production

In this study, we build upon previous works [5, 23–50] to investigate the production and decay of the VLT and the charged Higgs boson H^{\pm} within the 2HDM+TB doublet scenario at $e\gamma$ colliders. Specifically, we analyze the process $e^-\gamma \rightarrow b\nu_e \bar{T}$, followed by the decay sequences $T \rightarrow H^+b$ and $H^+ \rightarrow t\bar{b}$, under center-of-mass energies $\sqrt{s} = 2$ and 3 TeV. Our study leverages the enhanced production rates achievable with polarized beams to rigorously assess the detectability of these particles.

The paper is organized as follows: Section II introduces the 2HDM-II+VLQ framework and details our simulation approach for the production and decay processes under study. Section III presents the numerical results obtained from simulations at $\sqrt{s} = 2$ and 3 TeV. Finally, Section V summarizes our findings and discusses their implications for future collider experiments.

II. FRAMEWORK

This section provides a concise overview of the 2HDM-II + VLQ framework. We begin by revisiting the well-known CP-conserving scalar potential of the 2HDM, involving two Higgs doublets (Φ_1, Φ_2) subject to a softly broken discrete \mathbb{Z}_2 symmetry, $\Phi_1 \rightarrow -\Phi_1$, which is softly violated by dimension-2 terms [3, 51]:

$$\mathcal{V} = m_{11}^2 \Phi_1^{\dagger} \Phi_1 + m_{22}^2 \Phi_2^{\dagger} \Phi_2 - \left(m_{12}^2 \Phi_1^{\dagger} \Phi_2 + \text{h.c.}\right) \\ + \frac{1}{2} \lambda_1 \left(\Phi_1^{\dagger} \Phi_1\right)^2 + \frac{1}{2} \lambda_2 \left(\Phi_2^{\dagger} \Phi_2\right)^2 \\ + \lambda_3 \Phi_1^{\dagger} \Phi_1 \Phi_2^{\dagger} \Phi_2 + \lambda_4 \Phi_1^{\dagger} \Phi_2 \Phi_2^{\dagger} \Phi_1 \\ + \left[+ \frac{1}{2} \lambda_5 \left(\Phi_1^{\dagger} \Phi_2\right)^2 + \text{h.c.} \right].$$
(1)

All parameters in this potential are real. The two complex scalar doublets $\Phi_{1,2}$ can be rotated into a basis, $H_{1,2}$, where only one of them acquires a Vacuum Expectation Value (VEV). By employing the minimization conditions of the potential for Electroweak Symmetry Breaking (EWSB), the 2HDM can be parametrized by seven independent quantities: $m_h, m_H, m_A, m_{H^{\pm}}, \tan \beta = v_2/v_1, \sin(\beta - \alpha)$, and the soft-breaking parameter m_{12}^2

To suppress tree-level Flavor Changing Neutral Currents (FCNCs), the 2HDM admits four distinct Yukawa configurations, depending on how the \mathbb{Z}_2 symmetry is extended to the fermion sector¹. These configurations are: Type-I, where Φ_2 couples to all fermions; Type-II, where Φ_2 couples to uptype quarks and Φ_1 to down-type quarks and charged leptons; Type-Y (Flipped), where Φ_2 couples to up-type quarks and charged leptons, and Φ_1 to down-type quarks; and Type-X (Lepton Specific), where Φ_2 couples to quarks, and Φ_1 to charged leptons.

Next, we introduce the VLQ component of the model. The gauge-invariant interactions between the new VLQs and Standard Model (SM) particles arise from renormalizable couplings, with the VLQ representations specified as follows:

$$T^{0}_{L,R} \qquad (singlets), (X T^{0})_{L,R}, (T^{0} B^{0})_{L,R} \qquad (doublets), (X T^{0} B^{0})_{L,R}, (T^{0} B^{0} Y)_{L,R} \qquad (triplets).$$
(2)

In this context, the superscript zero distinguishes weak eigenstates from mass eigenstates. The electric charges of the VLQs are $Q_T = 2/3$, $Q_B = -1/3$, $Q_X = 5/3$, and $Q_Y = -4/3$, with T and B sharing the same electric charges as the SM top and bottom quarks, respectively.

The physical up-type quark mass eigenstates may, in general, contain non-zero $Q_{L,R}^0$ (with Q being the VLQ field) components, when new fields $T_{L,R}^0$ of charge 2/3 and nonstandard isospin assignments are added to the SM. This situation leads to a deviation in their couplings to the Z boson. Atomic parity violation experiments and the measurement of R_c at LEP impose constraints on these deviations for the up and charm quarks, significantly stronger than those for the top quark. In the Higgs basis, the Yukawa Lagrangian contains the following terms:

$$-\mathcal{L} \supset y^{u} \bar{Q}_{L}^{0} \tilde{H}_{2} u_{R}^{0} + y^{d} \bar{Q}_{L}^{0} H_{1} d_{R}^{0} + M_{u}^{0} \bar{u}_{L}^{0} u_{R}^{0} + M_{d}^{0} \bar{d}_{L}^{0} d_{R}^{0} + \text{h.c}$$
(3)

Here, u_R actually runs over (u_R, c_R, t_R, T_R) and d_R actually runs over (d_R, s_R, b_R, B_R) .

We now turn to the mixing of the new partners to the third generation, y_u and y_d , which are 3×4 Yukawa matrices. In fact, in the light of the above constraints, it is very reasonable to assume that only the top quark t "mixes" with T. In this case, the 2×2 unitary matrices $U_{L,R}^u$ define the relation

¹ This work specifically focuses on the Type-II 2HDM within the alignment limit [4], where the lightest neutral Higgs boson is identified with the discovered 125 GeV state.

between the charge 2/3 weak and mass eigenstates:

$$\begin{pmatrix} t_{L,R} \\ T_{L,R} \end{pmatrix} = U_{L,R}^{u} \begin{pmatrix} t_{L,R}^{0} \\ T_{L,R}^{0} \end{pmatrix}$$

$$= \begin{pmatrix} \cos \theta_{L,R}^{u} & -\sin \theta_{L,R}^{u} e^{i\phi_{u}} \\ \sin \theta_{L,R}^{u} e^{-i\phi_{u}} & \cos \theta_{L,R}^{u} \end{pmatrix} \begin{pmatrix} t_{L,R}^{0} \\ T_{L,R}^{0} \end{pmatrix}$$

$$+ \frac{1}{2} \left(\frac{1}{2} \left(\frac{1}{2} \right) + \frac{1}{2} \left($$

In contrast to the up-type quark sector, the addition of new fields $B_{L,R}^0$ of charge -1/3 in the down-type quark sector results in four mass eigenstates d, s, b, B. Measurements of R_b at LEP set constraints on the *b* mixing with the new fields that are stronger than for mixing with the lighter quarks d, s.

In this case, then, 2×2 unitary matrices $U_{L,R}^d$ define the dominant b - B mixing as

$$\begin{pmatrix} b_{L,R} \\ B_{L,R} \end{pmatrix} = U_{L,R}^d \begin{pmatrix} b_{L,R}^0 \\ B_{L,R}^0 \end{pmatrix}$$

$$= \begin{pmatrix} \cos\theta_{L,R}^d & -\sin\theta_{L,R}^d e^{i\phi_d} \\ \sin\theta_{L,R}^d e^{-i\phi_d} & \cos\theta_{L,R}^d \end{pmatrix} \begin{pmatrix} b_{L,R}^0 \\ B_{L,R}^0 \end{pmatrix}$$
5)

In the weak eigenstate basis, diagonalizing the mass matrices leads to the Lagrangian for the third generation and heavy quark mass terms:

$$\begin{aligned} \mathcal{L}_{\text{mass}} &= -\left(\bar{t}_{L}^{0} \ \bar{T}_{L}^{0}\right) \begin{pmatrix} y_{33}^{u} \frac{v}{\sqrt{2}} \ y_{34}^{u} \frac{v}{\sqrt{2}} \\ y_{43}^{u} \frac{v}{\sqrt{2}} \ M^{0} \end{pmatrix} \begin{pmatrix} t_{R}^{0} \\ T_{R}^{0} \end{pmatrix} \\ &- \left(\bar{b}_{L}^{0} \ \bar{B}_{L}^{0}\right) \begin{pmatrix} y_{33}^{d} \frac{v}{\sqrt{2}} \ y_{34}^{d} \frac{v}{\sqrt{2}} \\ y_{43}^{d} \frac{v}{\sqrt{2}} \ M^{0} \end{pmatrix} \begin{pmatrix} b_{R}^{0} \\ B_{R}^{0} \end{pmatrix} + \text{h.c(6)} \end{aligned}$$

where M^0 represents a bare mass term, y_{ij}^q are the Yukawa couplings for q = u, d, and v = 246 GeV is the Higgs VEV in the SM. By applying standard diagonalization techniques, the mixing matrices are determined by:

$$U_L^q \,\mathcal{M}^q \,(U_R^q)^\dagger = \mathcal{M}_{\text{diag}}^q \,, \tag{7}$$

where \mathcal{M}^q corresponds to the mass matrices in Eq. (6), and $\mathcal{M}^q_{\text{diag}}$ represents the diagonalized mass matrices. To ensure consistency, the 2 × 2 mass matrix reduces to the SM quark mass term if either the T or B quarks are absent.

It is also important to note that in representations containing both T and B quarks, the bare mass term remains identical for both up- and down-type quark sectors. For singlets and triplets, $y_{43}^q = 0$, while for doublets, $y_{34}^q = 0$. The mixing angles in the left- and right-handed sectors are not independent parameters. Through bi-unitary diagonalization of the mass matrix in Eq. (7), we obtain the following relations:

$$\begin{split} \tan 2\theta_L^q &= \frac{\sqrt{2}|y_{34}^q|vM^0}{(M^0)^2 - |y_{33}^q|^2v^2/2 - |y_{34}^q|^2v^2/2} \quad \text{(singlets, triplets)}, \\ \tan 2\theta_R^q &= \frac{\sqrt{2}|y_{43}^q|vM^0}{(M^0)^2 - |y_{33}^q|^2v^2/2 - |y_{43}^q|^2v^2/2} \quad \text{(doublets)}, \quad \overset{2}{(\$)} \end{split}$$

with the corresponding angle relations:

$$\tan \theta_R^q = \frac{m_q}{m_Q} \tan \theta_L^q \quad \text{(singlets, triplets)}, \\ \tan \theta_L^q = \frac{m_q}{m_Q} \tan \theta_R^q \quad \text{(doublets)}, \qquad (9)$$

where $(q, m_q, m_Q) = (u, m_t, m_T)$ and (d, m_b, m_B) . Notably, one of the mixing angles always dominates, particularly in the down-type quark sector (for further details on this Lagrangian formalism, refer to Ref. [23]). For convenience, the superscripts u and d are omitted whenever the mixing occurs exclusively in the up- or down-type quark sector. Additionally, we use shorthand notations such as $s_{L,R}^{u,d} \equiv \sin \theta_{L,R}^{u,d}$ and $c_{L,R}^{u,d} \equiv \cos \theta_{L,R}^{u,d}$.

Building on the analysis in Refs [23, 46], our study is strategically focused on the 2HDM-II + TB doublet scenario. This choice is motivated by our objective to simultaneously probe both the VLT quark and the charged Higgs boson. To achieve this, we sought a configuration where the production of the charged Higgs boson via VLT decays is maximized. Among all possible representations, the TB doublet stands out as it offers the highest production rate, with the charged Higgs boson being produced in nearly 100% of VLT decays. The expression for the decay width in the 2HDM-II + TB scenario is as follows²:

$$\Gamma(T \to H^+ b) = \frac{g^2}{64\pi} \frac{m_T}{M_W^2} \lambda(m_T, m_b, M_{H^\pm})^{1/2} \\ \times \left\{ (|Z_{Tb}^L|^2 \cot^2 \beta + |Z_{Tb}^R|^2 \tan^2 \beta) \\ \times \left[1 + r_b^2 - r_{H^\pm}^2 \right] + 4r_b \operatorname{Re}(Z_{Tb}^L) Z_{Tb}^{R*} \right\}.$$
(10)

Here, $r_x = m_x/m_T$, where x refers to one of the decay products, and the function $\lambda(x, y, z)$ is defined as:

$$\lambda(x, y, z) \equiv \left(x^4 + y^4 + z^4 - 2x^2y^2 - 2x^2z^2 - 2y^2z^2\right), \quad (11)$$

and

$$Z_{Tb}^{L} = c_{L}^{d} s_{L}^{u} e^{-i\phi_{u}} + (s_{L}^{u\,2} - s_{R}^{u\,2}) \frac{s_{L}^{*}}{c_{L}^{u}},$$

$$Z_{Tb}^{R} = \frac{m_{b}}{m_{T}} \left[c_{L}^{d} s_{L}^{u} + (s_{R}^{d\,2} - s_{L}^{d\,2}) \frac{c_{L}^{u}}{s_{L}^{d}} \right]$$
(12)

III. THEORETICAL AND EXPERIMENTAL BOUNDS

In this section, we outline the constraints used to validate our results.

² Detailed analytical calculations of the couplings are provided in the Ap-(pendix of Ref. [46].

- Unitarity constraints require the S-wave component of the various (pseudo)scalar-(pseudo)scalar, (pseudo)scalar-gauge boson, and gauge-gauge bosons scatterings to be unitary at high energy [52].
- Perturbativity constraints impose the following condition on the quartic couplings of the scalar potential: |λ_i| < 8π (i = 1,...5) [3].
- Vacuum stability constraints require the potential to be bounded from below and positive in any arbitrary direction in the field space, as a consequence, the λ_i parameters should satisfy the conditions as [53, 54]:

$$\lambda_1 > 0, \quad \lambda_2 > 0, \quad \lambda_3 > -\sqrt{\lambda_1 \lambda_2},$$

$$\lambda_3 + \lambda_4 - |\lambda_5| > -\sqrt{\lambda_1 \lambda_2}.$$
 (13)

• Constraints from EWPOs, implemented through the oblique parameters³, S and T [56], require that, for a parameter point of our model to be allowed, the corresponding $\chi^2(S^{2\text{HDM-II}} + S^{\text{VLQ}}, T^{2\text{HDM-II}} + T^{\text{VLQ}})$ is within 95% Confidence Level (CL) in matching the global fit results [57]:

$$S = 0.05 \pm 0.08, \quad T = 0.09 \pm 0.07,$$

 $\rho_{S,T} = 0.92 \pm 0.11.$ (14)

Note that unitarity, perturbativity, vacuum stability, as well as S and T constraints, are enforced through the public code 2HDMC-1.8.0⁴ [58].

- Constraints from the SM-like Higgs-boson properties are taken into account by using HiggsSignal-3 [59, 60] via HiggsTools [61]. We require that the relevant quantities (signal strengths, etc.) satisfy $\Delta \chi^2 = \chi^2 - \chi^2_{min}$ for these measurements at 95% CL $(\Delta \chi^2 \le 6.18)$.
- Constraints from direct searches at colliders, i.e., LEP, Tevatron, and LHC, are taken at the 95% CL and are tested using HiggsBouns-6[62-65] via HiggsTools. Including the most recent searches for neutral and charged scalars.

- Constraints from b → sγ: As established in [46], the Type-II 2HDM typically requires the charged Higgs boson mass to exceed 580 GeV to satisfy b → sγ constraint. The introduction of (VLQs into the 2HDM can relax this stringent requirement, particularly when larger mixing angles are considered. However, restrictions from EWPOs limit the extent of these mixing angles, permitting charged Higgs masses below 580 GeV. In typical scenarios, the charged Higgs mass remains around 580 GeV for the 2HDM+T singlet and approximately 360 GeV or higher for the 2HDM-II + TB doublet, though the potential for lower masses exists under these relaxed conditions.
- LHC direct search constraints for VLQs: The current LHC limits primarily target the SM decay modes of vector-like top quarks *T*, such as *T* → *Wb*, *ht*, and *Zt*. In our scenario, however, additional decay channels like *T* → *H*[±]*b*, *Ht*, and *At* become relevant, which may influence these limits. To ensure accuracy, we incorporated the latest LHC constraints [11, 66–70] into our analysis. We implemented a stringent condition where only parameter points meeting the criterion *r* = σ_{theo}/σ^{LHC}_{obs} < 1 were retained, signifying that points with *r* > 1 are excluded at the 95% CL.

IV. ANALYSIS AND SIMULATION

Our analysis begins with an evaluation of the branching ratios (\mathcal{BR}) for the VLT decay channels, as shown in Fig. 1. According to Ref. [46], the $T \to H^+b$ channel is identified as the dominant decay mode, with a branching ratio approaching 100% for m_T values above 800 GeV. This prominence justifies the focus of our subsequent analysis on the H^+b decay channel.

Parameter	Range
m_h	125.09 GeV
m_A	[400, 800] GeV
m_H	[400, 800] GeV
$m_{H^{\pm}}$	[400, 800] GeV
t_eta	[1, 20]
$s_{eta-lpha}$	1
m_{12}^2	$m_A^2 s_eta c_eta$
m_T	[500, 2000] GeV
s^u_L	[-0.8, 0.8]
s_R^d	[-0.8, 0.8]

Table I. Parameter ranges for 2HDM+TB explored in the analysis.

³ A comprehensive discussion on EWPO contributions in VLQs can be found in [46, 55]

⁴ The code has been adjusted to include new VLQ couplings, along with the integration of analytical expressions for S_{VLQs} and T_{VLQs} outlined in Ref. [23].

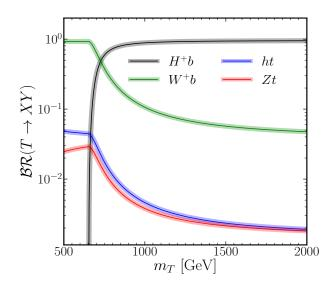


Figure 1. Branching ratios of different decay channels of the vectorlike top quark T as a function of m_T . The black line corresponds to $T \rightarrow H^+ b$, green to $T \rightarrow W^+ b$, blue to $T \rightarrow ht$, and orange to $T \rightarrow Zt$. Parameters used: $m_H = 600.26 \text{ GeV}$, $m_A = 595.24$ GeV, $m_{H^{\pm}} = 658.07 \text{ GeV}$, $\tan \beta = 6$, $s_R^u = 0.05$ and $s_R^d = 0.1$.

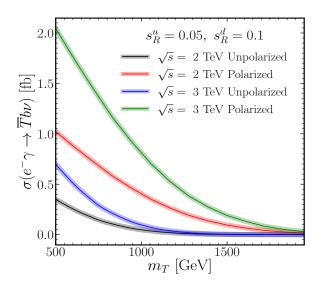


Figure 2. Cross section $\sigma(e^-\gamma \to \overline{T}b\nu)$ as a function of m_T) for different center-of-mass energies \sqrt{s} with fixed parameters: $s_R^u = 0.05$, and $s_R^d = 0.1$.

To explore the parameter space systematically, we conducted a scan over the ranges specified in Table I, leading to the identification of three benchmark points (BPs) that satisfy all relevant theoretical and experimental constraints. The selected benchmarks, corresponding to $m_T = 1010, 1321$, and 1605 GeV, are detailed in Table II.

Parameters	BP_1	BP_2	BP_3
m_h	125.09	125.09	125.09
m_H	594.32	616.79	627.84
m_A	586.81	617.02	622.33
$m_{H\pm}$	608.38	607.42	655.57
t_{eta}	4.4	4.78	4.89
m_T	1010.02	1321.87	1605.04
m_B	1029.20	1340.28	1619.83
s^u_L	0.0038	0.0059	0.0041
s_L^d	0.0009	0.0006	0.0004
s_R^u	0.0223	0.0449	0.0383
s_R^d	0.1934	0.1709	0.1400

Table II. The description of our BPs. Masses are in GeV.

The leading-order Feynman diagrams for the single production of the vector-like top quark T at an $e\gamma$ collider are depicted in Fig. 4. The full production and decay chain considered in this study is as follows:

 $\gamma e^- \to (\bar{T} \to H^- \bar{b} \to \bar{t} b \bar{b} \to W b b \bar{b} \to l^+ \nu_l b b \bar{b}) b \nu_e.$

In this process, the charged Higgs boson H^- decays into $\bar{t}b$, with the top quark subsequently decaying leptonically via $W^- \rightarrow l^- \nu_l$. As a result, the final state consists of one isolated charged lepton $(l = e, \mu)$, four b-jets, and missing transverse energy $(\not\!\!E_T)$.

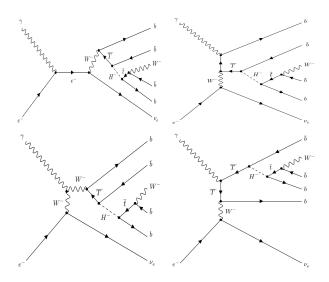


Figure 3. Leading order Feynman diagrams for $\sigma(e^-\gamma \to \overline{T}b\nu)$ with $T \to H^+b$ and $H^+ \to tb$.

The primary SM background processes that could resemble the signal include:

- $\gamma e^- \to \bar{t}bh\nu_e, (\bar{t} \to \bar{b}W^- \to \bar{b}l^-\nu_l), (h \to b\bar{b})$
- $\gamma e^- \to \bar{t}b\nu_e, (\bar{t} \to \bar{b}W^- \to \bar{b}l^-\nu_l)$

- $\gamma e^- \rightarrow W^- Z Z \nu_e, (W^- \rightarrow l^- \nu_l), (Z \rightarrow b\bar{b})$ • $\gamma e^- \rightarrow W^- Z h \nu_e, (W^- \rightarrow l^- \nu_l), (Z, h \rightarrow b\bar{b})$ • $\gamma e^- \rightarrow W^- Z \nu_e, (W^- \rightarrow l^- \nu_l), (Z \rightarrow b\bar{b})$ • $\gamma e^- \rightarrow W^- h \nu_e, (W^- \rightarrow l^- \nu_l), (h \rightarrow b\bar{b})$
- $\gamma e^- \to \bar{t}bZ\nu_e, (\bar{t}\to \bar{b}W^-\to \bar{b}l^-\nu_l), (Z\to b\bar{b})$

To calculate the cross sections, we first construct the 2HDM-II+TB scenario using the FeynRules package [71, 72] to generate the Universal FeynRules Output (UFO) model files. We then use MadGraph5_aMC_v2.6.6 [73] to compute the leading-order cross sections for the process $e^-\gamma \rightarrow \nu_e b\bar{T}$. Our analysis focuses on the parameter ranges $m_T \in [500, 2000]$ GeV. The relevant SM parameters are set as follows:

$$m_t = 172.6 \text{ GeV}, \quad m_Z = 91.153 \text{ GeV},$$

 $\sin^2(\theta_W) = 0.2226, \quad \alpha(m_Z) = 1/127.934 \quad (15)$

We then assess the impact of beam polarization on the cross sections. Theoretically, the highest cross sections are achieved with full polarization, specifically $P_{e^-} = -1$ and $P_{\gamma} = 1$. However, recognizing the practical polarization limits at facilities like ILC or CLIC—where the maximum achievable polarization is approximately $P_{e^-} \times P_{\gamma} = -0.8$ [74]—we adopt $P_{e^-} = -0.8$ and $P_{\gamma} = 1$ for the polarized case. Fig. 2 illustrates the cross sections before the decay of T for both polarized and unpolarized scenarios at center-of-mass energies $\sqrt{s} = 2$ and 3 TeV, with fixed mixing angles $s_R^u = 0.05$ and $s_R^d = 0.1$. The results clearly demonstrate that polarized beams significantly enhance cross sections, validating their use in this study.

For the simulation, we generate parton-level events for both signal and background processes using MadGraph5_aMC_v2.6.6. These events are subsequently processed through PYTHIA [75] for showering and hadronization. Detector effects are simulated with Delphes [76] using the appropriate ILD card [77, 78]. Jets are clustered using the anti- k_t algorithm [79] with a distance parameter $\Delta R = 0.4$. The final analysis of the signal and background events, post-detector simulation, is performed using MadAnalysis [80]. Given the characteristics of our signal, we require at least two b-tagged jets $N(b) \ge 2$ and one lepton N(l) = 1. Fig. 4 presents the normalized distributions of key kinematic variables, including the transverse momenta of the leading and subleading b-tagged jets $P_T(b_1)$ and $P_T(l)$, the total hadronic transverse energy H_T , and the separation ΔR between the lepton and b_1 . These distributions guide the application of optimized cuts to effectively suppress background contributions.

To maximize the signal-to-background ratio, we implement a series of optimized cuts informed by the kinematic distributions observed in the simulations. These include $P_T(b_1) >$ 160 GeV, $P_T(l) > 30$ GeV, $H_T > 650$ GeV, and $\Delta R(l, b_1) <$ 3.4. A summary of these cuts is provided in Table III.

Cut Description	Value
Trigger	$N(l) = 1, N(b) \ge 2$
Cut 1	$P_T^{b_1} > 160 \text{ GeV}, P_T^l > 30 \text{ GeV}$
Cut 2	$H_T > 650 \text{ GeV}$
Cut 3	$\Delta R(b_1, l) < 3.4$

Table III. Summary of selection cuts applied to signal and background events.

Initial state radiation (ISR) can significantly impact cross sections, especially in lepton colliders. Following the methodology outlined in Ref. [22], we apply a uniform reduction factor of 10% to account for ISR and beamstrahlung effects on both signal and background cross sections in our significance calculations. Tables IV and V provide detailed summaries of the cut-flow for the signal and various backgrounds at $\sqrt{s} = 2$ TeV and $\sqrt{s} = 3$ TeV, respectively, demonstrating the effectiveness of our optimized cuts in distinguishing the signal from the background.

A. Exclusion and Discovery Prospects

To assess the observability of the signals, we calculate the expected discovery and exclusion significances using the median significance approach as described in Ref. [81]. The discovery significance, Z_{disc} , and exclusion significance, Z_{excl} , are given by:

$$\mathcal{Z}_{\text{disc}} = \sqrt{2 \left[(s+b) \ln \left(\frac{(s+b)(1+\delta^2 b)}{b+\delta^2 b(s+b)} \right) - \frac{1}{\delta^2} \ln \left(1+\delta^2 \frac{s}{1+\delta^2 b} \right) \right]}.$$

$$\mathcal{Z}_{\text{excl}} = \sqrt{2 \left[s-b \ln \left(\frac{s+b+x}{2b} \right) - \frac{1}{\delta^2} \ln \left(\frac{b-s+x}{2b} \right) \right] - (b+s-x) \left(1+\frac{1}{\delta^2 b} \right)}.$$
(16)

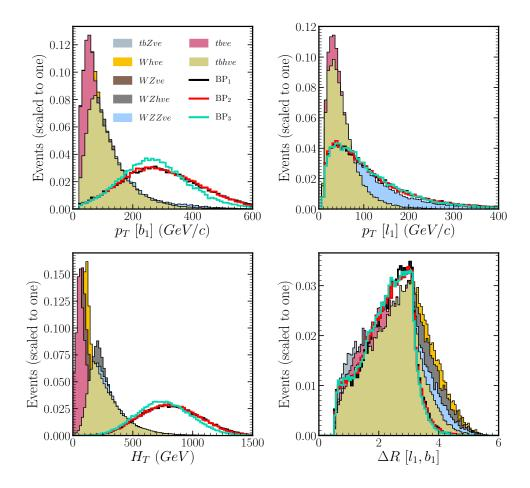


Figure 4. $p_T(b1)$, $p_T(l)$, H_T and $\Delta R(b_1, l)$ normalized distributions of the signal BPs (BP₁, BP₂, BP₃) and backgrounds at $\sqrt{s} = 2$ TeV.

Table IV. Cut-flow of the cross sections (in 10^{-3} fb) for the signals and SM backgrounds at $\sqrt{s} = 2$ TeV $e^{-\gamma}$ collider for the three benchmark points.

Cuts		Signals		SM Backgrounds						
Cuts	BP_1	BP_2	BP ₃	tbh u	tb u	$WZZ\nu$	$WZh\nu$	$WZ\nu$	Whv_e	$tbZ\nu$
No cuts	47.7	8.18	1.62	3.568	4372	8.17	5.67	6108	6174	5.35
Trigger	25.3	4.21	0.83	1.72	460	3.5	2.57	953	1124	2.32
Cut 1	19.6	3.26	0.64	0.33	70.4	0.90	0.47	107	75.9	0.37
Cut 2	13.3	2.38	0.47	0.04	01.05	0.071	0.027	0	0	0.034
Cut 3	13.0	2.32	0.45	0.39	0.87	0.069	0.027	0	0	0.034
T.E	27.4%	28.4%	28.2%	1.09%	0.02%	0.84%	0.47%	-	-	0.63%

where

$$x = \sqrt{(s+b)^2 - 4\delta^2 s b^2 / (1+\delta^2 b)}.$$

In the limit of $\delta \rightarrow 0$, these expressions simplify to:

$$\begin{aligned} \mathcal{Z}_{\text{disc}} &= \sqrt{2 \left[(s+b) \ln (1+s/b) - s \right]}, \quad (17) \\ \mathcal{Z}_{\text{excl}} &= \sqrt{2 \left[s - b \ln (1+s/b) \right]}. \end{aligned}$$

Here, s and b represent the expected number of signal and total SM background events after all selection cuts, while δ denotes the systematic uncertainty. Although the primary analysis considers a systematic uncertainty of $\delta = 10\%$, Tables VI and VII also present discovery significances for various VLT masses m_T , integrated luminosities (1500 fb⁻¹ and 3000 fb⁻¹), and systematic uncertainties ($\delta = 0\%$, 10%, 30%, 50%) at center-of-mass energies of $\sqrt{s} = 2$ TeV and $\sqrt{s} = 3$

Cuts	Signals			SM Backgrounds						
Cuis	BP_1	BP_2	BP ₃	tbh u	tb u	$WZZ\nu$	$WZh\nu$	$WZ\nu$	Whv_e	$tbZ\nu$
No cuts	415.19	131.68	40.88	8.55	6592	21.02	15.20	10578	10933	11.80
Trigger	199	61.20	18.40	3.8	703	9.1	6.01	1440	1670	4.7
Cut 1	160	50.10	15.10	0.93	134	2.48	1.42	205	175	1.02
Cut 2	138	46.3	14.2	0.195	4.88	0.37	0.14	0	0	0.18
Cut 3	135	44.90	13.70	0.17	3.56	0.32	0.11	0	0	0.16
T.E	32.6%	34.1%	33.5%	2.05%	0.05%	1.55%	0.77%	-	-	1.37%

Table V. Cut-flow of the cross sections (in 10^{-3} fb) for the signals and SM backgrounds at $\sqrt{s} = 3$ TeV $e^{-\gamma}$ collider for the three benchmark points.

		$\mathcal{L} = 15$	500 fb^{-1}		$\mathcal{L} = 3000 \text{ fb}^{-1}$			
$m_T \; [\text{GeV}]$	$\delta = 0\%$	$\delta = 10\%$	$\delta = 30\%$	$\delta = 50\%$	$\delta = 0\%$	$\delta = 10\%$	$\delta = 30\%$	$\delta = 50\%$
1000	3.67	3.60	3.17	2.66	5.19	5.00	4.03	3.11
1100	2.61	2.57	2.30	1.94	3.70	3.58	2.93	2.30
1200	1.65	1.63	1.48	1.27	2.34	2.28	1.90	1.51
1300	1.00	0.99	0.90	0.78	1.41	1.38	1.17	0.94
1400	0.58	0.57	0.53	0.46	0.82	0.80	0.69	0.56
1500	0.31	0.31	0.28	0.25	0.44	0.43	0.37	0.30
1600	0.20	0.19	0.18	0.16	0.28	0.27	0.23	0.19
1700	0.11	0.11	0.10	0.09	0.15	0.15	0.13	0.11
1800	0.08	0.08	0.07	0.06	0.11	0.11	0.10	0.08
1900	0.05	0.05	0.05	0.04	0.08	0.07	0.06	0.05

Table VI. Discovery significance, \mathcal{Z} disc, for $\sqrt{s} = 2$ TeV, presented at varying systematic uncertainties (δ) and integrated luminosities ($\mathcal{L} = 1500 \text{ fb}^{-1}$ and $\mathcal{L} = 3000 \text{ fb}^{-1}$). The parameters are fixed as follows: $m_H = 600.26 \text{ GeV}$, $m_A = 595.24 \text{ GeV}$, $m_{H^{\pm}} = 658.07 \text{ GeV}$, $\tan \beta = 6$, $s_R^u = 0.05$, and $s_R^d = 0.11$. All points depicted are consistent with the discussed constraints.

$m_T [\text{GeV}]$		$\mathcal{L} = 15$	$500 {\rm ~fb^{-1}}$		$\mathcal{L} = 3000 \ \mathrm{fb}^{-1}$			
$m_T [\text{Gev}]$	$\delta = 0\%$	$\delta = 10\%$	$\delta = 30\%$	$\delta = 50\%$	$\delta = 0\%$	$\delta = 10\%$	$\delta = 30\%$	$\delta = 50\%$
1000	15.47	14.17	9.85	7.05	21.88	18.70	11.23	7.55
1100	14.06	12.93	9.06	6.51	19.88	17.12	10.36	6.97
1200	10.94	10.17	7.28	5.27	15.47	13.55	8.36	5.65
1300	9.11	8.53	6.20	4.51	12.89	11.41	7.15	4.85
1400	7.14	6.73	4.98	3.65	10.10	9.05	5.78	3.94
1500	5.27	5.01	3.78	2.80	7.46	6.76	4.41	3.03
1600	3.91	3.73	2.87	2.14	5.53	5.06	3.37	2.33
1700	2.99	2.86	2.23	1.67	4.23	3.89	2.63	1.83
1800	2.25	2.16	1.70	1.29	3.18	2.95	2.02	1.41
1900	1.60	1.54	1.23	0.93	2.26	2.10	1.46	1.02
2000	1.15	1.11	0.89	0.68	1.63	1.52	1.07	0.75

Table VII. The same as in Table VI but for $\sqrt{s} = 3$ TeV.

TeV.

The results reveal that at $\sqrt{s} = 2$ TeV, the expected significance decreases as the VLT mass increases, especially under higher systematic uncertainties. For an integrated luminosity of 1500 fb⁻¹, the significance reaches 3.67 for a 1000 GeV VLT mass with $\delta = 0\%$, indicating evidence for the signal. However, as the mass increases to 1600 GeV, the significance diminishes to 0.20, falling well below the threshold for evidence or discovery. Even with an increased luminosity of

 3000 fb^{-1} , the significance improves reaching a maximum of 5.19 for 1000 GeV but continues to reduce with increasing mass, and higher systematic uncertainties further impact the discovery potential.

In contrast, at $\sqrt{s} = 3$ TeV, the discovery potential is significantly enhanced. For a 1000 GeV VLT mass, the significance at 1500 fb⁻¹ reaches 15.47 with $\delta = 0\%$, far exceeding the discovery threshold. Even with systematic uncertainties as high as $\delta = 50\%$, the significance remains robust at 7.05.

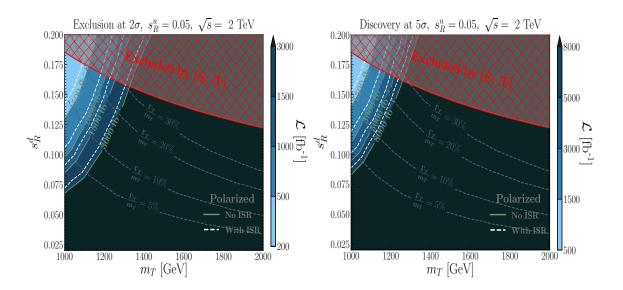


Figure 5. The discovery prospects (5σ) and exclusion limits (2σ) for the signal in $m_T - s_R^d$ planes at $\sqrt{s} = 2$ TeV ILC for different integrated luminosities. The results are shown both with and without ISR and beamstrahlung effects, with fixed parameters: $m_H = 600.26$ GeV, $m_A = 595.24$ GeV, $m_{H^{\pm}} = 658.07$ GeV, $\tan \beta = 6$ and $s_R^u = 0.05$.

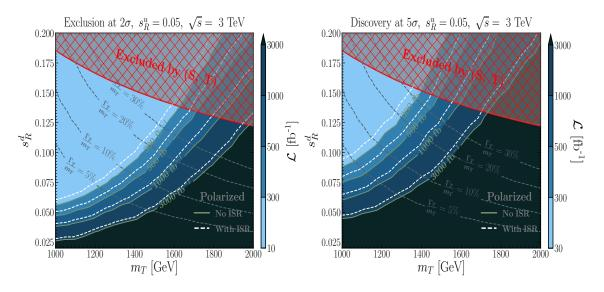


Figure 6. The same as in Fig. 5 but for $\sqrt{s} = 3$ TeV.

As the VLT mass increases to 1600 GeV, the significance decreases but remains substantial, particularly with 3000 fb⁻¹, where it reaches 5.53 for $\delta = 0\%$, indicating a potential discovery. These results clearly demonstrate that higher center-of-mass energy and increased luminosity greatly enhance the sensitivity to VLT searches, particularly for heavier masses, even in the presence of significant systematic uncertainties.

Before concluding, we present the 2σ exclusion limits (left panels) and 5σ discovery potentials (right panels) in the (m_T, s_R^d) plane as shown in Figs. 5 and 6, for center-of-mass energies $\sqrt{s} = 2$ and 3 TeV, respectively, under polarized beam conditions with a background uncertainty of $\delta = 10\%$.

The red hatched regions indicate areas excluded by EWPOs (S, T). Solid lines correspond to different integrated luminosities, while dashed white lines illustrate the impact of ISR effects. Grey dashed lines represent the width-to-mass ratios Γ_T/m_T up to 30%.

The results demonstrate that EWPOs impose stringent constraints on large mixing angles, thereby reducing the parameter space for exclusion by current LHC limits from searches for singly produced VLTs. Focusing on the regions allowed by EWPOs, at $\sqrt{s} = 2$ TeV with an integrated luminosity of 1500 fb⁻¹, the excluded region is $s_R^d \in [0.085, 0.16]$ for $m_T \in [1000, 1260]$ GeV, while the discovery region is

 $s_R^d \in [0.14, 0.17]$ for $m_T \in [1000, 1100]$ GeV. Increasing the luminosity to 3000 fb^{-1} shifts the exclusion region to $s_{R}^{d} \in [0.05, 0.15]$ for $m_{T} \in [1000, 1340]$ GeV and the discovery region to $s_R^d \in [0.11, 0.17]$ for $m_T \in [1000, 1160]$ GeV. The inclusion of ISR effects further reduces both exclusion and discovery capabilities. At $\sqrt{s} = 3$ TeV, with an integrated luminosity of 300 fb^{-1} , the excluded region is $s_R^d \in [0.055, 0.135]$ for $m_T \in [1000, 1640]$ GeV, and the discovery region is $s_R^d \in [0.09, 0.15]$ for $m_T \in [1000, 1400]$ GeV. With a luminosity of 1000 fb^{-1} , the exclusion region becomes $s_R^d \in [0.045, 0.125]$ for $m_T \in [1000, 1820]$ GeV, and the discovery region is $s_R^d \in \; [0.058, 0.14]$ for $m_T \; \in \;$ [1000, 1600] GeV. At 3000 fb⁻¹, the exclusion range narrows to $s_R^d \in [0.028, 0.12]$ for $m_T \in [1000, 1970]$ GeV, while the discovery region expands to $s_R^d \in [0.04, 0.122]$ for $m_T \in [1000, 1760]$ GeV. ISR effects consistently diminish both exclusion and discovery potential. Overall, the discovery potential is significantly enhanced at $\sqrt{s} = 3$ TeV compared to $\sqrt{s} = 2$ TeV.

V. SUMMARY

In this study, we conducted an in-depth analysis of the production and decay of the vector-like top quark T within the framework of the 2HDM Type II, extended by a TB doublet, with a focus on $e^-\gamma$ collisions at future linear colliders. Our investigation identified the decay channel $\bar{T} \rightarrow H^-\bar{b}$ as the

- G. Aad *et al.* (ATLAS), Observation of a new particle in the search for the Standard Model Higgs boson with the ATLAS detector at the LHC, Phys. Lett. B **716**, 1 (2012), arXiv:1207.7214 [hep-ex].
- [2] S. Chatrchyan *et al.* (CMS), Observation of a New Boson at a Mass of 125 GeV with the CMS Experiment at the LHC, Phys. Lett. B 716, 30 (2012), arXiv:1207.7235 [hep-ex].
- [3] G. C. Branco, P. M. Ferreira, L. Lavoura, M. N. Rebelo, M. Sher, and J. P. Silva, Theory and phenomenology of two-Higgs-doublet models, Phys. Rept. 516, 1 (2012), arXiv:1106.0034 [hep-ph].
- [4] P. Draper, A. Ekstedt, and H. E. Haber, A natural mechanism for approximate Higgs alignment in the 2HDM, JHEP 05, 235, arXiv:2011.13159 [hep-ph].
- [5] J. A. Aguilar-Saavedra, R. Benbrik, S. Heinemeyer, and M. Pérez-Victoria, Handbook of vectorlike quarks: Mixing and single production, Phys. Rev. D 88, 094010 (2013), arXiv:1306.0572 [hep-ph].
- [6] M. Buchkremer, G. Cacciapaglia, A. Deandrea, and L. Panizzi, Model Independent Framework for Searches of Top Partners, Nucl. Phys. B 876, 376 (2013), arXiv:1305.4172 [hep-ph].

predominant mode for m_T values exceeding 800 GeV, providing a robust basis for our analysis. Through a comprehensive exploration of the parameter space, we identified three benchmark points that conform to all pertinent theoretical and experimental constraints. We calculated the leading-order cross sections for the process $e^-\gamma \rightarrow \nu_e b\bar{T}$ under both polarized and unpolarized beam conditions. The results demonstrate that polarized beams substantially enhance the cross sections, thereby improving the detection prospects for both the VLT and the associated charged Higgs boson H^{\pm} . Our simulations involved detailed modeling of detector effects and the application of optimized selection criteria designed to maximize signal significance while effectively mitigating background interference. Additionally, the analysis accounted for ISR effects and background uncertainties, ensuring a rigorous evaluation of the potential signal. We assessed the exclusion and discovery prospects for the vector-like top quark T and the charged Higgs boson H^{\pm} across a spectrum of integrated luminosities at center-of-mass energies of 2 and 3 TeV. The findings indicate that future linear colliders, such as the ILC, possess the capability to exclude or discover these particles

with high confidence, even when ISR and beamstrahlung effects are taken into consideration. These results underscore the significant potential of upcoming collider experiments to probe the extended scalar sector and VLQ signatures within this theoretical framework.

- [7] Search for single production of vector-like T quarks decaying to Ht or Zt in pp collisions at $\sqrt{s} = 13$ TeV with the ATLAS detector, (2021).
- [8] Search for single vector-like B quark production and decay via $B \rightarrow bH(b\bar{b})$ in pp collisions at $\sqrt{s} = 13$ TeV with the ATLAS detector, (2021).
- [9] Search for pair-production of vector-like quarks in pp collision events at $\sqrt{s} = 13$ TeV with at least one leptonically-decaying Z^{*}boson and a third-generation quark with the ATLAS detector, (2021).
- [10] A. M. Sirunyan *et al.* (CMS), A search for bottom-type, vectorlike quark pair production in a fully hadronic final state in proton-proton collisions at $\sqrt{s} = 13$ TeV, Phys. Rev. D **102**, 112004 (2020), arXiv:2008.09835 [hep-ex].
- [11] A. Tumasyan *et al.* (CMS), Search for single production of a vector-like T quark decaying to a top quark and a Z boson in the final state with jets and missing transverse momentum at $\sqrt{s} = 13$ TeV, JHEP **05**, 093, arXiv:2201.02227 [hep-ex].
- [12] A. Tumasyan *et al.* (CMS), Search for a W' boson decaying to a vector-like quark and a top or bottom quark in the all-jets final state at $\sqrt{s} = 13$ TeV, JHEP **09**, 088, arXiv:2202.12988

[hep-ex].

- [13] Search for pair production of vector-like quarks in leptonic final states in proton-proton collisions at $\sqrt{s} = 13$ TeV, (2022), arXiv:2209.07327 [hep-ex].
- [14] G. Aarons *et al.* (ILC), International Linear Collider Reference Design Report Volume 2: Physics at the ILC, (2007), arXiv:0709.1893 [hep-ph].
- [15] The International Linear Collider Technical Design Report -Volume 2: Physics, (2013), arXiv:1306.6352 [hep-ph].
- [16] D. Dannheim, P. Lebrun, L. Linssen, D. Schulte, F. Simon, S. Stapnes, N. Toge, H. Weerts, and J. Wells, CLIC e+e- Linear Collider Studies, (2012), arXiv:1208.1402 [hep-ex].
- [17] H. Abramowicz *et al.* (CLIC Detector, Physics Study), Physics at the CLIC e+e- Linear Collider – Input to the Snowmass process 2013, in *Snowmass 2013: Snowmass on the Mississippi* (2013) arXiv:1307.5288 [hep-ex].
- [18] B. Yang, H. Bi, B. Hou, and B. Wu, Single top partner production in the tZ channel at $e\gamma$ collision in the littlest Higgs model with T-parity, Commun. Theor. Phys. **72**, 085201 (2020).
- [19] L. Shang, W. Wei, and B. Yang, Search for vector-like T quark through th channel at $e\gamma$ collider, Nucl. Phys. B **955**, 115058 (2020).
- [20] G. Yang, B. Yang, B. Hou, and H. Bi, Single production of vector-like top partner in the Wb channel at $e\gamma$ collision in the LHT model, Int. J. Mod. Phys. A **34**, 1950093 (2019).
- [21] B. Yang, H. Shao, and J. Han, Search for single production of vector-like top partner decaying to Wb at $e\gamma$ collision, Eur. Phys. J. C **78**, 184 (2018).
- [22] L. Shang, D. Zhang, and B. Yang, Search for vectorlike T quark through tZ channel at $e\gamma$ collider, Phys. Rev. D **100**, 075032 (2019).
- [23] A. Arhrib, R. Benbrik, M. Boukidi, B. Manaut, and S. Moretti, Anatomy of Vector-Like Top-Quark Models in the Alignment Limit of the 2-Higgs Doublet Model Type-II, (2024), arXiv:2401.16219 [hep-ph].
- [24] A. Arhrib, R. Benbrik, M. Boukidi, and S. Moretti, Anatomy of Vector-Like Bottom-Quark Models in the Alignment Limit of the 2-Higgs Doublet Model Type-II, (2024), arXiv:2403.13021 [hep-ph].
- [25] A. Arhrib, R. Benbrik, M. Berrouj, M. Boukidi, and B. Manaut, Search for Charged Higgs Bosons through Vector-Like Top Quark Pair Production at the LHC, (2024), arXiv:2407.01348 [hep-ph].
- [26] R. Benbrik, M. Berrouj, M. Boukidi, A. Habjia, E. Ghourmin, and L. Rahili, Search for single production of vector-like top partner $T \rightarrow H^+b$ and $H^{\pm} \rightarrow tb$ at the LHC Run-III, Phys. Lett. B **843**, 138024 (2023).
- [27] A. Arhrib, R. Benbrik, S. J. D. King, B. Manaut, S. Moretti, and C. S. Un, Phenomenology of 2HDM with vectorlike quarks, Phys. Rev. D 97, 095015 (2018), arXiv:1607.08517 [hep-ph].
- [28] M. Badziak, Interpreting the 750 GeV diphoton excess in minimal extensions of Two-Higgs-Doublet models, Phys. Lett. B 759, 464 (2016), arXiv:1512.07497 [hep-ph].
- [29] A. Angelescu, A. Djouadi, and G. Moreau, Scenarii for interpretations of the LHC diphoton excess: two Higgs doublets and

vector-like quarks and leptons, Phys. Lett. B **756**, 126 (2016), arXiv:1512.04921 [hep-ph].

- [30] J. A. Aguilar-Saavedra, Identifying top partners at LHC, JHEP 11, 030, arXiv:0907.3155 [hep-ph].
- [31] A. De Simone, O. Matsedonskyi, R. Rattazzi, and A. Wulzer, A First Top Partner Hunter's Guide, JHEP 04, 004, arXiv:1211.5663 [hep-ph].
- [32] S. Kanemura, M. Kikuchi, and K. Yagyu, Fingerprinting the extended Higgs sector using one-loop corrected Higgs boson couplings and future precision measurements, Nucl. Phys. B 896, 80 (2015), arXiv:1502.07716 [hep-ph].
- [33] L. Lavoura and J. P. Silva, The Oblique corrections from vector - like singlet and doublet quarks, Phys. Rev. D 47, 2046 (1993).
- [34] C.-Y. Chen, S. Dawson, and E. Furlan, Vectorlike fermions and Higgs effective field theory revisited, Phys. Rev. D 96, 015006 (2017), arXiv:1703.06134 [hep-ph].
- [35] A. Carvalho, S. Moretti, D. O'Brien, L. Panizzi, and H. Prager, Single production of vectorlike quarks with large width at the Large Hadron Collider, Phys. Rev. D 98, 015029 (2018), arXiv:1805.06402 [hep-ph].
- [36] S. Moretti, D. O'Brien, L. Panizzi, and H. Prager, Production of extra quarks at the Large Hadron Collider beyond the Narrow Width Approximation, Phys. Rev. D 96, 075035 (2017), arXiv:1603.09237 [hep-ph].
- [37] H. Prager, S. Moretti, D. O'Brien, and L. Panizzi, Large width effects in processes of production of extra quarks decaying to Dark Matter at the LHC, PoS DIS2017, 300 (2018), arXiv:1706.04007 [hep-ph].
- [38] H. Prager, S. Moretti, D. O'Brien, and L. Panizzi, Extra Quarks Decaying to Dark Matter Beyond the Narrow Width Approximation, in 5th Large Hadron Collider Physics Conference (2017) arXiv:1706.04001 [hep-ph].
- [39] S. Moretti, D. O'Brien, L. Panizzi, and H. Prager, Production of extra quarks decaying to Dark Matter beyond the Narrow Width Approximation at the LHC, Phys. Rev. D 96, 035033 (2017), arXiv:1705.07675 [hep-ph].
- [40] A. Deandrea and A. M. Iyer, Vectorlike quarks and heavy colored bosons at the LHC, Phys. Rev. D 97, 055002 (2018), arXiv:1710.01515 [hep-ph].
- [41] J. A. Aguilar-Saavedra, D. E. López-Fogliani, and C. Muñoz, Novel signatures for vector-like quarks, JHEP 06, 095, arXiv:1705.02526 [hep-ph].
- [42] J. a. M. Alves, G. C. Branco, A. L. Cherchiglia, C. C. Nishi, J. T. Penedo, P. M. F. Pereira, M. N. Rebelo, and J. I. Silva-Marcos, Vector-like singlet quarks: A roadmap, Phys. Rept. 1057, 1 (2024), arXiv:2304.10561 [hep-ph].
- [43] R. Dermíšek, E. Lunghi, and S. Shin, Hunting for Vectorlike Quarks, JHEP 04, 019, [Erratum: JHEP 10, 058 (2020)], arXiv:1901.03709 [hep-ph].
- [44] R. Dermisek, E. Lunghi, N. McGinnis, and S. Shin, Signals with six bottom quarks for charged and neutral Higgs bosons, JHEP 07, 241, arXiv:2005.07222 [hep-ph].
- [45] R. Dermisek, E. Lunghi, N. Mcginnis, and S. Shin, Tau-jet signatures of vectorlike quark decays to heavy charged and neutral Higgs bosons, JHEP 08, 159, arXiv:2105.10790 [hep-ph].

- [46] R. Benbrik, M. Boukidi, and S. Moretti, Probing charged Higgs bosons in the two-Higgs-doublet model type II with vectorlike quarks, Phys. Rev. D 109, 055016 (2024), arXiv:2211.07259 [hep-ph].
- [47] N. Vignaroli, Discovering the composite Higgs through the decay of a heavy fermion, JHEP 07, 158, arXiv:1204.0468 [hepph].
- [48] N. Vignaroli, Z-peaked excess from heavy gluon decays to vectorlike quarks, Phys. Rev. D 91, 115009 (2015), arXiv:1504.01768 [hep-ph].
- [49] N. Vignaroli, Δ F=1 constraints on composite Higgs models with LR parity, Phys. Rev. D 86, 115011 (2012), arXiv:1204.0478 [hep-ph].
- [50] Y.-B. Liu and S. Moretti, Search for single production of a top quark partner via the $T \rightarrow th$ and $h \rightarrow WW^*$ channels at the LHC, Phys. Rev. D **100**, 015025 (2019), arXiv:1902.03022 [hep-ph].
- [51] J. F. Gunion, H. E. Haber, G. L. Kane, and S. Dawson, *The Higgs Hunter's Guide*, Vol. 80 (2000).
- [52] S. Kanemura, T. Kubota, and E. Takasugi, Lee-Quigg-Thacker bounds for Higgs boson masses in a two doublet model, Phys. Lett. B 313, 155 (1993), arXiv:hep-ph/9303263.
- [53] A. Barroso, P. M. Ferreira, I. P. Ivanov, and R. Santos, Metastability bounds on the two Higgs doublet model, JHEP 06, 045, arXiv:1303.5098 [hep-ph].
- [54] N. G. Deshpande and E. Ma, Pattern of Symmetry Breaking with Two Higgs Doublets, Phys. Rev. D 18, 2574 (1978).
- [55] H. Abouabid, A. Arhrib, R. Benbrik, M. Boukidi, and J. E. Falaki, The oblique parameters in the 2HDM with vector-like quarks: confronting M _W CDF-II anomaly, J. Phys. G 51, 075001 (2024), arXiv:2302.07149 [hep-ph].
- [56] W. Grimus, L. Lavoura, O. M. Ogreid, and P. Osland, A Precision constraint on multi-Higgs-doublet models, J. Phys. G 35, 075001 (2008), arXiv:0711.4022 [hep-ph].
- [57] M. J. Molewski and B. J. P. Jones, Scalable qubit representations of neutrino mixing matrices, Phys. Rev. D 105, 056024 (2022), arXiv:2111.05401 [quant-ph].
- [58] D. Eriksson, J. Rathsman, and O. Stal, 2HDMC: Two-Higgs-Doublet Model Calculator Physics and Manual, Comput. Phys. Commun. 181, 189 (2010), arXiv:0902.0851 [hep-ph].
- [59] P. Bechtle, D. Dercks, S. Heinemeyer, T. Klingl, T. Stefaniak, G. Weiglein, and J. Wittbrodt, HiggsBounds-5: Testing Higgs Sectors in the LHC 13 TeV Era, Eur. Phys. J. C 80, 1211 (2020), arXiv:2006.06007 [hep-ph].
- [60] P. Bechtle, S. Heinemeyer, T. Klingl, T. Stefaniak, G. Weiglein, and J. Wittbrodt, HiggsSignals-2: Probing new physics with precision Higgs measurements in the LHC 13 TeV era, Eur. Phys. J. C 81, 145 (2021), arXiv:2012.09197 [hep-ph].
- [61] H. Bahl, T. Biekötter, S. Heinemeyer, C. Li, S. Paasch, G. Weiglein, and J. Wittbrodt, HiggsTools: BSM scalar phenomenology with new versions of HiggsBounds and HiggsSignals, Comput. Phys. Commun. 291, 108803 (2023), arXiv:2210.09332 [hep-ph].
- [62] P. Bechtle, O. Brein, S. Heinemeyer, G. Weiglein, and K. E. Williams, HiggsBounds: Confronting Arbitrary Higgs Sectors

with Exclusion Bounds from LEP and the Tevatron, Comput. Phys. Commun. **181**, 138 (2010), arXiv:0811.4169 [hep-ph].

- [63] P. Bechtle, O. Brein, S. Heinemeyer, G. Weiglein, and K. E. Williams, HiggsBounds 2.0.0: Confronting Neutral and Charged Higgs Sector Predictions with Exclusion Bounds from LEP and the Tevatron, Comput. Phys. Commun. 182, 2605 (2011), arXiv:1102.1898 [hep-ph].
- [64] P. Bechtle, O. Brein, S. Heinemeyer, O. Stål, T. Stefaniak, G. Weiglein, and K. E. Williams, HiggsBounds – 4: Improved Tests of Extended Higgs Sectors against Exclusion Bounds from LEP, the Tevatron and the LHC, Eur. Phys. J. C 74, 2693 (2014), arXiv:1311.0055 [hep-ph].
- [65] P. Bechtle, S. Heinemeyer, O. Stal, T. Stefaniak, and G. Weiglein, Applying Exclusion Likelihoods from LHC Searches to Extended Higgs Sectors, Eur. Phys. J. C 75, 421 (2015), arXiv:1507.06706 [hep-ph].
- [66] G. Aad *et al.* (ATLAS), Search for single production of a vectorlike *T* quark decaying into a Higgs boson and top quark with fully hadronic final states using the ATLAS detector, Phys. Rev. D 105, 092012 (2022), arXiv:2201.07045 [hep-ex].
- [67] G. Aad *et al.* (ATLAS), Search for single production of vector-like T quarks decaying into Ht or Zt in pp collisions at $\sqrt{s} = 13$ TeV with the ATLAS detector, JHEP **08**, 153, arXiv:2305.03401 [hep-ex].
- [68] G. Aad *et al.* (ATLAS), Search for singly produced vector-like top partners in multilepton final states with 139 fb⁻¹ of *pp* collision data at $\sqrt{s} = 13$ TeV with the ATLAS detector, (2023), arXiv:2307.07584 [hep-ex].
- [69] G. Aad *et al.* (ATLAS), Search for new particles in final states with a boosted top quark and missing transverse momentum in proton-proton collisions at $\sqrt{s} = 13$ TeV with the ATLAS detector, JHEP **05**, 263, arXiv:2402.16561 [hep-ex].
- [70] Search for a vector-like quark $T' \rightarrow tH$ via the diphoton decay mode of the Higgs boson in proton-proton collisions at $\sqrt{s} = 13$ TeV, (2023), arXiv:2302.12802 [hep-ex].
- [71] C. Degrande, C. Duhr, B. Fuks, D. Grellscheid, O. Mattelaer, and T. Reiter, UFO - The Universal FeynRules Output, Comput. Phys. Commun. 183, 1201 (2012), arXiv:1108.2040 [hep-ph].
- [72] A. Alloul, N. D. Christensen, C. Degrande, C. Duhr, and B. Fuks, FeynRules 2.0 - A complete toolbox for tree-level phenomenology, Comput. Phys. Commun. 185, 2250 (2014), arXiv:1310.1921 [hep-ph].
- [73] J. Alwall, R. Frederix, S. Frixione, V. Hirschi, F. Maltoni, O. Mattelaer, H. S. Shao, T. Stelzer, P. Torrielli, and M. Zaro, The automated computation of tree-level and next-to-leading order differential cross sections, and their matching to parton shower simulations, JHEP 07, 079, arXiv:1405.0301 [hep-ph].
- [74] A. De Roeck, Physics at a γγ, eγ and e⁻e⁻ option for a linear collider, in 4th ECFA / DESY Workshop on Physics and Detectors for a 90-GeV to 800-GeV Linear e+ e- Collider (2003) pp. 69–78, arXiv:hep-ph/0311138.
- [75] T. Sjöstrand, S. Ask, J. R. Christiansen, R. Corke, N. Desai, P. Ilten, S. Mrenna, S. Prestel, C. O. Rasmussen, and P. Z. Skands, An introduction to PYTHIA 8.2, Comput. Phys. Commun. **191**, 159 (2015), arXiv:1410.3012 [hep-ph].

- [76] J. de Favereau, C. Delaere, P. Demin, A. Giammanco, V. Lemaître, A. Mertens, and M. Selvaggi (DELPHES 3), DELPHES 3, A modular framework for fast simulation of a generic collider experiment, JHEP 02, 057, arXiv:1307.6346 [hep-ex].
- [77] ILD international large detector, https://www.ilcild. org/.
- [78] ILD card, https://cp3.irmp.ucl.ac.be/ projects/delphes/ticket/765.
- [79] M. Cacciari, G. P. Salam, and G. Soyez, FastJet User Manual, Eur. Phys. J. C 72, 1896 (2012), arXiv:1111.6097 [hep-ph].
- [80] E. Conte and B. Fuks, MadAnalysis 5: status and new developments, J. Phys. Conf. Ser. 523, 012032 (2014), arXiv:1309.7831 [hep-ph].
- [81] G. Cowan, K. Cranmer, E. Gross, and O. Vitells, Asymptotic formulae for likelihood-based tests of new physics, Eur. Phys. J. C 71, 1554 (2011), [Erratum: Eur.Phys.J.C 73, 2501 (2013)], arXiv:1007.1727 [physics.data-an].