Monotone Arc Diagrams with few Biarcs

Maastricht University, The Netherlands

Henry Förster ⊠**⋒**®

Universität Tübingen, Germany

Michael Hoffmann ☑ 😭 📵

Department of Computer Science, ETH Zürich, Switzerland

Michael Kaufmann ☑��

Universität Tübingen, Germany

Abstract

We show that every planar graph has a monotone topological 2-page book embedding where at most (4n-10)/5 (of potentially 3n-6) edges cross the spine, and every edge crosses the spine at most once; such an edge is called a *biarc*. We can also guarantee that all edges that cross the spine cross it in the same direction (e.g., from bottom to top). For planar 3-trees we can further improve the bound to (3n-9)/4, and for so-called Kleetopes we obtain a bound of at most (n-8)/3 edges that cross the spine. The bound for Kleetopes is tight, even if the drawing is not required to be monotone. A *Kleetope* is a plane triangulation that is derived from another plane triangulation T by inserting a new vertex v_f into each face f of T and then connecting v_f to the three vertices of f.

2012 ACM Subject Classification Mathematics of computing \rightarrow Combinatorics; Mathematics of computing \rightarrow Graph theory; Human-centered computing \rightarrow Graph drawings

Keywords and phrases planar graph, topological book embedding, linear layouts

Funding Steven Chaplick: supported by DFG grant WO 758/11-1

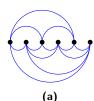
Michael Hoffmann: supported by the Swiss National Science Foundation within the collaborative D-A-CH project *Arrangements and Drawings* as SNSF project 200021E-171681.

Acknowledgements This work started at the workshop on *Graph and Network Visualization* (GNV 2017) in Heiligkreuztal, Germany. Preliminary results were presented at the 36th European Workshop on Computational Geometry (EuroCG 2020). We thank Stefan Felsner and Stephen Kobourov for useful discussions.

1 Introduction

Arc diagrams (Figure 1) are drawings of graphs that represent vertices as points on a horizontal line, called *spine*, and edges as *arcs*, consisting of a sequence of halfcircles centered on the spine. A *proper arc* consists of one halfcircle. In *proper arc diagrams* all arcs are proper (see Figure 1a). In *plane* arc diagrams no two edges cross. Note that proper plane arc diagrams are also known as 2-page book embeddings. Bernhard and Kainen [1] characterized the graphs that admit proper plane arc diagrams: subhamiltonian planar graphs, i.e., subgraphs of planar graphs with a Hamiltonian cycle. In particular, non-Hamiltonian maximal planar graphs do not admit proper plane arc diagrams.

To represent all planar graphs as a plane arc diagram, it suffices to allow each edge to cross the spine once [8]. The resulting arcs composed of two halfcircles are called biarcs (see Figure 1b). Additionally, all edges can be drawn as monotone curves w.r.t. the spine [5]; such a drawing is called a monotone topological (2-page) book embedding (see Figure 1c). A monotone biarc is either up-down or down-up, depending on whether the left halfcircle is drawn above or below the spine, respectively. Note that a monotone topological book embedding is not necessarily a book embedding, even though the terminology suggests it.



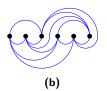




Figure 1 Arc diagrams of the octahedron: (a) proper, (b) general, and (c) monotone.

In general, biarcs are needed, but many edges can be drawn as proper arcs. Cardinal, Hoffmann, Kusters, Tóth, and Wettstein [2] gave bounds on the required number of biarcs by showing that every planar graph on $n \geq 3$ vertices admits a plane arc diagram with at most $\lfloor (n-3)/2 \rfloor$ biarcs and how this quantity is related to the diameter of the so-called combinatorial flip graph of triangulations. However, they allow general, not necessarily monotone biarcs. When requiring biarcs to be monotone, Di Giacomo, Didimo, Liotta, and Wismath [5] gave an algorithm to construct a monotone plane arc diagram that may create close to 2n biarcs for an n-vertex planar graph. Cardinal, Hoffmann, Kusters, Tóth, and Wettstein [2] improved this bound to at most n-4 biarcs.

As a main result, we improve the upper bound on the number of monotone biarcs.

▶ **Theorem 1.** Every n-vertex planar graph admits a plane arc diagram with at most $\left\lfloor \frac{4}{5}n \right\rfloor - 2$ biarcs that are all down-up monotone.

It is an intriguing open question if there is a monotonicity penalty, that is, is there a graph G and a plane arc diagram of G with k biarcs such that every monotone plane arc diagram of G has strictly more than k biarcs? No such graph is known, even if for the stronger condition that all biarcs are monotone of the same type, such as down-up.

For general plane arc diagrams, in some cases $\lfloor (n-8)/3 \rfloor$ biarcs are required [2]. The (only) graphs for which this lower bound is known to be tight belong to the class of Kleetopes. A Kleetope is a plane triangulation¹ that is derived from another plane triangulation T by inserting a new vertex v_f into each face f of T and then connecting v_f to the three vertices of f. One might think that Kleetopes are good candidates to exhibit a monotonicity penalty. However, we show that this is not the case, but instead the known lower bound is tight.

▶ **Theorem 2.** Every Kleetope on n vertices admits a monotone plane arc diagram with at most $\lfloor (n-8)/3 \rfloor$ biarcs, where every biarc is down-up.

So, to discover a monotonicity penalty we have to look beyond Kleetopes. We investigate another class of planar graphs: planar 3-trees. A planar 3-tree is built by starting from a (combinatorial) triangle. At each step we insert a new vertex v into a (triangular) face f of the graph built so far, and connect v to the three vertices of f. As a third result we give an improved upper bound on the number of monotone biarcs needed for planar 3-trees.

▶ **Theorem 3.** Every planar 3-tree admits a plane arc diagram with at most $\lfloor \frac{3}{4}(n-3) \rfloor$ biarcs that are all down-up monotone.

¹ A *plane* triangulation is a triangulation associated with a combinatorial embedding. For the scope of this paper, we also consider the outer face to be fixed.

Related work. Giordano, Liotta, Mchedlidze, Symvonis, and Whitesides [7] showed that every upward planar graph admits an *upward topological book embedding* in which all edges are either proper arcs or biarcs. These embeddings are also monotone arc diagrams that respect the orientations of the edges and use at most one spine crossing per edge. One of their directions for future work is to minimize the number of spine crossings. We believe that our approach for undirected graphs may provide some insights. Everett, Lazard, Liotta, and Wismath [6] used monotone arc diagrams to construct small universal point sets for 1-bend drawings of planar graphs, heavily using the property that all biarcs have the same *shape* (e.g., all are down-up biarcs). This result has been extended by Löffler and Tóth [9] by restricting the set of possible bend positions. They use the existence of monotone arc diagrams with at most n-4 biarcs to build universal point sets of size 6n-10 (vertices and bend points) for 1-bend drawings of planar graphs on n vertices. Using Theorem 1, we can decrease the number of points by about n/5.

Outline. We sketch the proof of Theorem 1 in Sections 2–4, then in Section 5 the proof of Theorem 2, and finally, in Section 6 the proof of Theorem 3. Due to space constraints, some proofs are provided in the appendix only; their statements are marked with $\Delta \nabla$. In the PDF, Δ links to the statement in the main text and ∇ links to the proof in the appendix.

2 Overview of our Algorithm

To prove Theorem 1 we describe an algorithm to incrementally construct an arc diagram for a given planar graph G = (V, E) on $n \ge 4$ vertices. Without loss of generality we assume that G is a combinatorial triangulation, that is, a maximal planar graph. Further, we consider G to be embedded, that is, G is a plane graph. As every triangulation on $n \ge 4$ vertices is 3-connected, by Whitney's Theorem selecting one facial triangle as the outer face embeds it into the plane. This choice also determines a unique outer face for every biconnected subgraph. For a biconnected plane graph G denote the outer face (an open subset of \mathbb{R}^2) by $F_{\circ}(G)$ and denote by $C_{\circ}(G)$ the cycle that bounds $F_{\circ}(G)$. A plane graph is internally triangulated if it is biconnected and every inner face is a triangle. A central tool for our algorithm is the notion of a canonical ordering [4]. Consider an internally triangulated plane graph G on the vertices v_1, \ldots, v_n , and let $V_k = \{v_j : 1 \le j \le k\}$. The sequence v_1, \ldots, v_n forms a canonical ordering for G if the following conditions hold for every $i \in \{3, \ldots, n\}$:

- (C1) the induced subgraph $G_i = G[V_i]$ is internally triangulated;
- (C2) the edge v_1v_2 is an edge of $C_{\circ}(G_i)$; and
- (C3) for all j with $i < j \le n$, we have $v_j \in F_{\circ}(G_i)$.

Every internally triangulated plane graph admits a canonical ordering, for any starting pair v_1, v_2 where v_1v_2 is an edge of $C_{\circ}(G)$ [4]. Moreover, such an ordering can be computed by iteratively selecting v_i , for $i=n,\ldots,3$, to be a vertex of $C_{\circ}(G_i)\setminus\{v_1,v_2\}$ that is not incident to a chord of $C_{\circ}(G_i)$. This computation can be done in O(n) time [3]. In general, a triangulation may admit many canonical orderings. We will use this freedom to adapt the canonical ordering we work with to our needs. To this end, we compute a canonical ordering for G incrementally, starting with v_1, v_2, v_3 , where v_1v_2 is an arbitrary edge of $C_{\circ}(G)$, and v_3 is the unique vertex of G such that $v_1v_2v_3$ bounds a triangular face of G and G is not a vertex of G. A canonical ordering G, where G is a canonical ordering for G.

▶ Lemma 4. A canonical ordering v_1, \ldots, v_i for G_i is extensible $\iff V \setminus V_i \subset F_o(G_i)$. $\triangle \nabla$

4 Monotone Arc Diagrams with few Biarcs

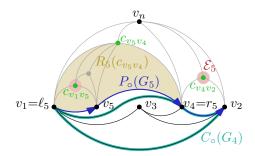


Figure 2 Overview of notation used throughout the paper.

We set up some terminology used throughout the paper; refer also to Figure 2. Consider an extensible canonical ordering v_1, \ldots, v_i for G_i and some vertex $v \in V \setminus V_i$. Let $P_{\circ}(G_i)$ denote the path $C_{\circ}(G_i) - v_1 v_2$ and direct it from v_1 to v_2 . As G_i is an induced subgraph of the plane graph G and $v \in F_{\circ}(G_i)$ (by extensibility), all neighbors of v in G_i are on $P_{\circ}(G_i)$. We associate a planar region $R_i(v)$ to v as follows. If $d_i(v) = \deg_{G_i}(v) \leq 1$, then $R_i(v) = F_{\circ}(G_i)$; else, let $R_i(v)$ be the open bounded region bounded by the simple closed curve formed by the part of $P_{\circ}(G_i)$ between ℓ and r together with the edges ℓv and rv of G, where ℓ and r are the first and last, respectively, neighbor (in G) of v on $P_{\circ}(G_i)$. We partially order the vertices in $V \setminus V_i$ by defining $v \prec v'$ if $R_i(v) \subseteq R_i(v')$.

A vertex $v \in V \setminus V_i$ is eligible (for G_i) if setting $v_{i+1} = v$ yields an extensible canonical ordering v_1, \ldots, v_{i+1} for G_{i+1} . Denote the set of vertices eligible for G_i by \mathcal{E}_i . Let e = uw be an arbitrary edge of $P_{\circ}(G_i)$, for i < n. As G is a triangulation, there exists a unique vertex $c_e \in V \setminus V_i$ such that uwc_e bounds a triangular face of G; we say that c_e covers e. Given a canonical ordering v_1, \ldots, v_n , vertex v_i covers exactly the edges of $P_{\circ}(G_{i-1})$ that are not on $P_{\circ}(G_i)$. Similarly, we say that v_i covers a vertex v of $P_{\circ}(G_{i-1})$ if v is not part of $P_{\circ}(G_i)$. The following observations are direct consequences of these definitions and Lemma 4.

▶ Corollary 5. A vertex $v \in V \setminus V_i$ is eligible \iff $R_i(v) \cap V = \emptyset \iff$ $R_i(v) \cap \mathcal{E}_i = \emptyset$.

While computing a canonical ordering v_1, \ldots, v_n , we also maintain an arc diagram, for short, diagram of G_i . This diagram must satisfy certain properties to be considered valid, as detailed below. In some cases we apply induction to handle a whole induced subgraph of G, for instance, within a (separating) triangle, at once. As a result, in certain steps, subgraph G_i may not correspond to a valid arc diagram.

Every vertex v_i arrives with $1-\chi$ credits, for some constant $\chi \geq 0.^2$ For these credits we can either create biarcs (at a cost of one credit per biarc), or we place them on edges of the outer face of the diagram for later use. The costs cost(D) of a diagram D is the sum of credits on its edges. An edge in the diagram can be one of three different types: mountain (proper arc above the spine), pocket (proper arc below the spine), or down-up biarc. So the diagram is determined by (1) the spine order (left-to-right) of the vertices and crossings along with (2) for every edge, its type and number of credits. The lower envelope of a diagram consists of all vertices and edges that are vertically visible from below, that is, there is no other vertex or edge of the diagram vertically below it. Analogously, the upper envelope consists of all vertices and edges that are vertically visible from above.

A diagram for v_1, \ldots, v_i and $i \in \{3, \ldots, n\}$, is valid if it satisfies the following invariants:

² For Theorem 1 we will set $\chi = 1/5$. But we think it is instructive to keep χ as a general constant in our argumentation. For instance, this way it is easier to see in which cases our analysis is tight.

- (I1) Every edge is either a proper arc or a down-up biarc. Every edge on the upper envelope is a proper arc.
- (I2) Every mountain whose left endpoint is on $C_{\circ}(G_i) \setminus \{v_2\}$ carries one credit.
- (I3) Every biarc carries (that is, is paid for with) one credit.
- (I4) Every pocket on $P_{\circ}(G_i)$ carries χ credits³.

Moreover, a valid drawing is extensible if it also satisfies

(I5) Vertex v_1 is the leftmost and v_2 is the rightmost vertex on the spine. Edge v_1v_2 forms the lower envelope of $C_{\circ}(G_i)$. The edges of $P_{\circ}(G_i)$ form the upper envelope.

To prove Theorem 1 it suffices to prove the following.

▶ **Lemma 6.** Let G be a maximal plane graph on $n \geq 3$ vertices, let v_1, \ldots, v_i be an extensible canonical ordering for G_i , for some $3 \leq i < n$, and let D be an extensible arc diagram for G_i . Then, for any $\chi \leq \frac{1}{5}$, D can be extended to an extensible arc diagram D' for G with $cost(D') \leq cost(D) + (n-i)(1-\chi) + \xi$, for some $\xi \leq 2\chi$.

Proof of Theorem 1 assuming Lemma 6. We may assume $n \geq 4$, as the statement is trivial for $n \leq 3$. Let $C_{\circ}(G) = v_1 v_2 v_n$, and let v_3 be the other (than v_n) vertex that forms a triangle with $v_1 v_2$ in G. Then v_1, v_2, v_3 is an extensible canonical ordering for G_3 in G. To obtain an extensible diagram D for G_3 , place $v_1 v_3 v_2$ on the spine in this order from left to right. All three edges are drawn as pockets so that $v_1 v_2$ is below $v_1 v_3$ and $v_3 v_2$. On the latter two edges we put χ credits each. It is easily verified that D is extensible and $cost(D) = 2\chi$. By Lemma 6 we obtain an extensible diagram D' for G with $cost(D') \leq 2\chi + (n-3)(1-\chi) + 2\chi = n(1-\chi) + 7\chi - 3$. Setting $\chi = 1/5$ yields $cost(D') \leq \frac{4}{5}n - \frac{8}{5}$. As v_n is incident to a mountain on the outer face by (I5) which carries a credit by (I2), cost(D') - 1 is an upper bound for the number of biarcs in D' and the theorem follows.

We can avoid the additive term ξ in Lemma 6 by dropping (I5) for D':

▶ Lemma 7. Let G be a maximal plane graph on $n \geq 4$ vertices, let v_1, \ldots, v_i be an extensible canonical ordering for G_i , for $3 \leq i < n$, and let D be an extensible arc diagram for G_i . Then, for any $\chi \leq \frac{1}{5}$, D can be extended to a valid arc diagram D' for G such that (1) $\cos(D') \leq \cos(D) + (n-i)(1-\chi)$, (2) Vertex v_1 is the leftmost and v_n is the rightmost vertex on the spine. The mountain v_1v_n forms the upper envelope, and the pocket v_1v_2 along with edge v_2v_n forms the lower envelope of D', and (3) v_2v_n is not a pocket.

3 Default vertex insertion

We prove both Lemma 6 and Lemma 7 together by induction on n. For Lemma 6, the base case n=3 is trivial, with D'=D. For Lemma 7, the base case is n=4 and i=3. We place v_4 as required, to the right of v_2 , and draw all edges incident to v_4 as mountains. To establish (I2) it suffices to put one credit on v_1v_4 because v_3 is covered by v_4 and mountains with left endpoint v_2 are excluded in (I2). The edge of D with left endpoint v_3 is covered by v_4 ; thus, we can take the at least χ credits on it. The invariants (I1), (I3), and (I4) are easily checked to hold, as well as the statements in Lemma 7.

In order to describe a generic step of our algorithm, assume that we already have an extensible arc diagram for G_{i-1} , for i = 4, ..., n. We have to select an eligible vertex $V_i \in$

³ As in the Greek word for pocket money: γαρτζιλίχι.

 $V \setminus V_{i-1}$ and add it using at most $1 - \chi$ credits obtaining an extensible diagram for G_i . In this section we discuss some cases where a suitable vertex exists that can easily be added to the arc diagram, using what we call a *default insertion*. Let v_i be any vertex in \mathcal{E}_{i-1} .

We call the sequence of (at least one) edges of $P_{\circ}(G_{i-1})$ between the leftmost neighbor ℓ_i of v_i and the rightmost neighbor r_i of v_i the profile $\operatorname{profile} \operatorname{pr}(v_i)$ of v_i . By (I1) each edge on the profile is a pocket or a mountain, i.e., writing \smile and \frown for pocket and mountain, respectively, each profile can be described by a string over $\{\smile, \frown\}$. For a set A of characters, let A^* , A^k and A^+ denote the set of all strings, all strings of length exactly k and all strings of length at least one, respectively, formed by characters from A. Let d_i denote the degree of v_i in G_i .

▶ **Lemma 8.** If $\operatorname{pr}(v_i) \in \{\smile, \frown\}^* \smile \frown^*$, then we can insert v_i and use ≤ 1 credit to obtain an extensible arc diagram for G_i . At most $1 - \chi$ credits suffice, unless $\operatorname{pr}(v_i) = \frown \smile$. $\triangle \nabla$

Proof Sketch. We place v_i into the rightmost pocket $p_\ell p_r$ it covers, draw $p_\ell v_i$ and $v_i p_r$ as pockets and all other new edges as mountains; see Figure 3. We take the χ credits from $p_\ell p_r$. If $d_i = 2$, then we place χ credits on each of the two pockets incident to v_i so as to establish (I4), for a cost of $\chi \leq 1 - \chi$, assuming $\chi \leq 1/2$.



Figure 3 Inserting a vertex v_i into a pocket, using $1 - \chi$ credits (Lemma 8).

For $d_i \geq 3$ each new mountain m from v_i to the right covers a mountain m' of $P_{\circ}(G_{i-1})$ whose left endpoint is covered by v_i , Thus, we can take the credit from m' and place it on m. Among all mountains from v_i to the left, a credit is needed for the leftmost one only. If there is such a mountain, then we do not need the χ credits on $p_{\ell}v_i$. And if v_i covers two or more edges to the left of p_{ℓ} , we gain at least χ credits from the rightmost such edge.

It is more difficult to insert v_i if it covers mountains only, at least if d_i is small. But if the degree of v_i is large, then we can actually gain credits by inserting v_i (see Figure 4).

▶ **Lemma 9.** If $\operatorname{pr}(v_i) \in {}^{-+}$ and $d_i \geq 5$, then we can insert v_i and gain at least $d_i - 5$ credits to obtain an extensible arc diagram for G_i .

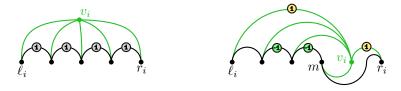


Figure 4 Inserting a vertex v_i into mountains, using $5 - d_i$ credits (Lemma 9).

An eligible vertex is *problematic* if it is of one of the four specific types depicted in Figure 5. Using Lemmas 8 and 9 we insert vertices using at most $1 - \chi$ credits per vertex, unless all eligible vertices are problematic. This specific situation is discussed in the next section.

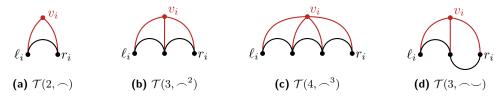


Figure 5 The four types of problematic vertices where default insertion fails.

4 When default insertion fails

In this section we discuss how to handle the case where all eligible vertices are problematic, that is, they cannot be handled by our default insertion. Let v be an arbitrary vertex in \mathcal{E}_{i-1} , and let ℓ and r denote the leftmost and rightmost neighbor of v on $P_{\circ}(G_{i-1})$, respectively.

A special case arises if $v = v_n$ is the last vertex of the canonical ordering. This case is easy to resolve, see Appendix C for details. Otherwise, we have i < n and pick a pivot vertex p(v) as follows: If v is $\mathcal{T}(3, \sim)$ we set p(v) = r and say that v has right pivot type, in the three remaining cases we set $p(v) = \ell$ and say that v has left pivot type. Let $pc(v) \in V \setminus V_i$ denote the unique vertex that covers the pivot edge vp(v).

▶ Lemma 10. Assume there is a vertex $v \in \mathcal{E}_{i-1}$ such that pc(v) has only one neighbor on $P_{\circ}(G_{i-1})$. Then we can set $v_i = v$ and $v_{i+1} = p(v)$ and spend at most $1 + 2\chi$ credits to obtain an extensible arc diagram for G_{i+1} .

Proof. The resulting diagram is shown in Figure 6. The costs to establish are $1 + \chi$ for $\mathcal{T}(3, \sim)$ and $1 + 2\chi$ for the other types. Note that $1 + 2\chi \leq 2(1 - \chi)$, for $\chi \leq 1/4$.

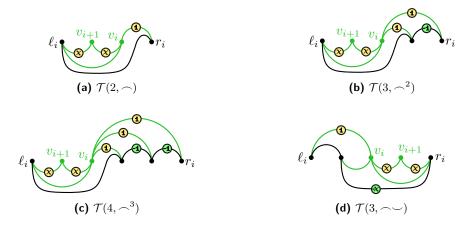


Figure 6 Insertion of v_i and v_{i+1} if $v_{i+1} = pc(v_i)$ has degree two in G_{i+1} .

▶ Lemma 11. Assume that there are $v, v' \in \mathcal{E}_{i-1}$ such that pc(v) = v' and at least one of v, v' has right pivot type. Then we can set $v_i = v$ and $v_{i+1} = v'$ and spend at most one credit to obtain an extensible arc diagram for G_{i+1} .

Proof. If both v and v' have right pivot type, then we use the diagram shown in Figure 7 (left). The costs are $1 - \chi \le 2(1 - \chi)$, for $\chi \le 1$. Otherwise, one of v, v' has left pivot type and the other has right pivot type, then p(v) = p(v') and pc(v') = v. As the roles of v and v' are symmetric, we may assume w.l.o.g. that v has right pivot type and v' has left pivot type. We

use the diagram shown in Figure 7 (right) for the case where v' is $\mathcal{T}(3, \sim^2)$; other types are handled analogously. The costs to establish the invariants are $1 \le 2(1-\chi)$, for $\chi \le 1/2$.

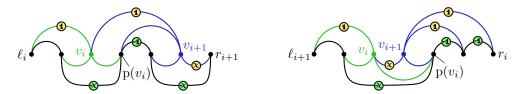


Figure 7 Insertion of v_i and $v_{i+1} = pc(v_i) \in \mathcal{E}_{i-1}$ if v_i has right pivot type.

If we can apply one of Lemmas 10 and 11, we make progress by inserting two vertices v_i and v_{i+1} . Hence, from now on, we assume that neither of Lemmas 10 and 11 can be applied. Our goal in the remainder of this section is to show that in this case we can find a vertex u that is not eligible but sufficiently close to being eligible—in a way described in the following—that we can aim to insert u next, along with some other vertices.

More specifically, the vertex u has neighbors w_1, \ldots, w_k on $P_{\circ}(G_{i-1})$, for $k \geq 2$, and each subregion X_i of $R_{i-1}(u)$ bounded by the edges uw_i and uw_{i+1} has a particularly simple structure. First of all, there exists an integer $s = s(X_i)$ such that we have $X_i \cap \mathcal{E}_{i-1} =$ $\{c_1,\ldots,c_s\}$, and every c_ℓ , for $1\leq\ell\leq s$, is adjacent to u in G. We distinguish three types of regions, depending on whether X_i contains eligible vertices of left, right, or both pivot types.

Left-pivot region. (see Figure 8a)

- Every c_{ℓ} , for $1 \leq \ell \leq s$, has left pivot type.
- We have $pc(c_1) = u$ and $pc(c_\ell) = c_{\ell-1}$, for all $2 \le \ell \le s$.
- All vertices in $(V \setminus \mathcal{E}_{i-1}) \cap X_j$ lie inside the face bounded by $uc_s w_{j+1}$.

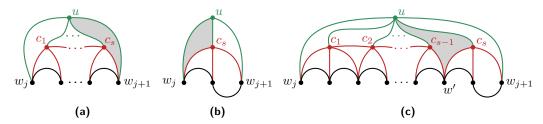


Figure 8 Structure of regions that our to-be-inserted-next vertex u spans with $P_{\circ}(G_{i-1})$. All eligible vertices (shown red) are adjacent to u, all other vertices lie inside the shaded region.

Right-pivot region. (see Figure 8b)

- We have s = 1, the vertex c_1 has right pivot type, and $pc(c_1) = u$.
- All vertices in $(V \setminus \mathcal{E}_{i-1}) \cap X_j$ lie inside the face bounded by $uw_j c_1$.

Both-pivot region. (see Figure 8c)

- Every c_{ℓ} , for $1 \leq \ell \leq s-1$, has left pivot type and c_s has right pivot type.
- We have $pc(c_1) = pc(c_s) = u$ and $pc(c_\ell) = c_{\ell-1}$, for all $2 \le \ell \le s-1$.
- The rightmost neighbor of c_{s-1} on $P_{\circ}(G_{i-1})$ is the same as the leftmost neighbor of c_s on $P_{\circ}(G_{i-1})$; denote this vertex by w'.
- All vertices in $(V \setminus \mathcal{E}_{i-1}) \cap X_i$ lie inside the quadrilateral $uc_{s-1}w'c_s$.

How to select u. In the remainder of this section we will sketch how to select a suitable vertex u such that all regions spanned by u and $P_{\circ}(G_{i-1})$ have the nice structure explained above. The first part of the story is easy to tell: We select u to be a minimal (w.r.t. \prec) element of the set $\mathcal{U} := \{ \operatorname{pc}(v) \colon v \in \mathcal{E}_{i-1} \} \setminus \mathcal{E}_{i-1}$. Such a vertex always exists because

► Lemma 12. We have
$$\mathcal{U} \neq \emptyset$$
.

As there is a vertex $v \in \mathcal{E}_{i-1}$ with $u = \mathrm{pc}(v)$, we know that $u \in \mathcal{U}$ has at least one neighbor on $P_{\circ}(G_{i-1})$, which is $\mathrm{p}(v)$. By Lemma 10 we may assume $d_{i-1}(u) \geq 2$. Let w_1, \ldots, w_k denote the sequence of neighbors of u along $P_{\circ}(G_{i-1})$. The edges uw_j , for $2 \leq j \leq k-1$, split $R_{i-1}(u)$ into k-1 subregions; let X_j denote the (open) region bounded by $w_j uw_{j+1}$ and the part of $P_{\circ}(G_{i-1})$ between w_j and w_{j+1} , for $1 \leq j < k$.

- ▶ Lemma 13. In every region X_j , for $1 \le j < k$, there is at most one eligible vertex v of each pivot type for which pc(v) = u.
- ▶ **Lemma 14.** In every region X_j , at most one eligible vertex has right pivot type. If there exists a vertex $v \in X_j \cap \mathcal{E}_{i-1}$ that has right pivot type, then pc(v) = u.
- ▶ Lemma 15. Let Q denote the set of vertices in $X_j \cap \mathcal{E}_{i-1}$ that have left pivot type. If $Q \neq \emptyset$, then the vertices in Q form a sequence x_1, \ldots, x_q , for some $q \geq 0$, such that $x_j = \operatorname{pc}(x_{j+1})$, for $1 \leq j \leq q-1$, and $\operatorname{pc}(x_1) = u$.
- ▶ **Lemma 16.** Let $e \in P_{\circ}(G_{i-1}) \cap \partial X_j$, for some $1 \leq j < k$, and let $c_e \in V \setminus V_{i-1}$ denote the vertex that covers e. Then either $c_e = u$ or $c_e \in \mathcal{E}_{i-1}$.

We process the regions X_1,\ldots,X_{k-1} together with u. Consider region X_j such that $X_j\cap V\neq\emptyset$, and denote $E_j=P_\circ(G_{i-1})\cap\partial X_j$. By Lemma 16 the vertices that cover one or more edges of E_j are exactly the vertices in $\mathcal{E}_{i-1}\cap X_j$. Thus, we can order these vertices from left to right, according to the edge(s) in E_j they cover. Denote this sequence by c_1,\ldots,c_s . By Lemma 14 the only vertex in $X_j\cap V$ that may have right pivot type is c_s . Denote s'=s-1 if c_s has right pivot type, and s'=s, otherwise; i.e., $c_{s'}$ is the rightmost vertex of the sequence that has left pivot type. By Lemma 15 we have $c_h=\operatorname{pc}(c_{h+1})$, for $1\leq h\leq s'-1$, and $\operatorname{pc}(c_1)=u$. It follows that the rightmost vertex w' of $P_\circ(G_{i-1})$ that is adjacent to $c_{s'}$ is the only vertex of $P_\circ(G_{i-1})$ that can be adjacent to a vertex in $(X_j\cap V)\setminus\mathcal{E}_{i-1}$. So the general situation inside X_j can be summarized as depicted in Figure 9. Neither the sequence of left pivot vertices nor the right pivot vertex may exist, but if neither is present, then $X_j\cap V=\emptyset$.

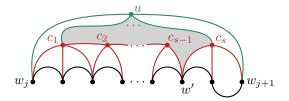


Figure 9 The structure of eligible vertices within a region X_j . All triangular faces here are empty, only the central face (shaded) may contain other vertices or edges uc_h , for $2 \le h < s$. The left pivot vertices could be of any type $\mathcal{T}(z, \sim^{z-1})$.

The following lemma allows us to assume that the central face in each region X_j is subdivided into empty (of vertices) triangles and at most one—not necessarily empty—triangle or quadrilateral (the latter if X_j contains eligible vertices of both pivot types).

▶ Lemma 17. Let X_j be a region s.t. there exist $v, v' \in \mathcal{E}_{i-1} \cap X_j$ with pc(v) = v', let v'' be the vertex that covers vv'. If $v'' \neq u$ and $\chi \leq 1/5$, there exist v_i, \ldots, v_{i+h-1} with $h \geq 3$ s.t. a valid diagram for G_{i+h-1} can be obtained by spending at most $(1-\chi)h$ credits.

Proof. By Lemma 14 both v and v' have left pivot type. In particular, if $c_s \neq c_{s'}$, this implies that we have $v, v' \neq c_s$ (see also Figure 9). By planarity and as $v'' \neq u$, we have $v'' \in X_j$. If v'' is not adjacent to w', then v'' is eligible after adding v and v' and we can set $v_i = v$, $v_{i+1} = v'$, and $v_{i+2} = v''$ and use the diagram for G_{i+2} shown in Figure 10 (left), for a cost of $2 + 2\chi \leq 3 - 3\chi$, for $\chi \leq 1/5$. The figure shows the drawing where both v and v' are $\mathcal{T}(2, \sim)$; it easily extends to the types $\mathcal{T}(3, \sim^2)$ and $\mathcal{T}(4, \sim^3)$ because more mountains to the right of v can be paid for by the corresponding mountains whose left endpoint is covered by v and for more mountains to the left of v' their left endpoint is covered by v'.

Otherwise, v'' is adjacent to w'. We claim that we may assume $v = c_{s'}$ and $v' = c_{s'-1}$. To see this let $\tilde{v} \neq v''$ be the vertex that covers $c_{s'-1}c_{s'}$ and observe that \tilde{v} is enclosed by a cycle formed by vv''w' and the part of $P_{\circ}(G_{i-1})$ between the right neighbor of v and w'. In particular, we have $\tilde{v} \neq u$ and so $c_{s'-1}, c_{s'}, \tilde{v}$ satisfy the conditions of the lemma, as claimed. We set $v_i = v$ and $v_{i+1} = v'$, and use the diagram shown in Figure 10 (right). If v'' is eligible in G_{i+1} , that is, the triangle vv''w' is empty of vertices, then we set $v_{i+2} = v''$ and have a diagram for G_{i+2} for a cost of $2 + \chi \leq 3 - 3\chi$, for $\chi \leq 1/4$.

Otherwise, by Lemma 7 we inductively obtain a valid diagram D for the subgraph of G induced by taking vv''w' as an outer triangle together with all vertices inside, with v''v as a starting edge and w' as a last vertex. Then we plug D into the triangle vv''w' as shown in Figure 10 (right). All mountains of D with left endpoint v'' carry a credit by (I2) for D. Thus, the resulting diagram is extensible. For the costs we have to account for the fact that w' is considered to contribute $1 - \chi$ credits to D, whereas we had already accounted for w' in the diagram for G_{i-1} . On the other hand, the edge v''w' is paid for as a part of D. Thus, the additional costs to handle v, v', v'' are $(1 - \chi) + 1 + \chi = 2 \le 3 - 3\chi$, for $\chi \le 1/3$.



Figure 10 Two vertices v, v' that have left pivot type and $v'' \neq u$ covers the edge vv'.

To complete the proof of Lemmas 6 and 7 it remains to insert u along with the set $\mathcal{V}_u := V \cap R_{i-1}(u)$ of all vertices inside X_1, \ldots, X_{k-1} , at a cost of $1-\chi$ credits per vertex. We process these regions from right to left in two phases: In Phase 1, we select a suitable collection X_j, \ldots, X_{k-1} of regions, for some $j \in \{1, \ldots, k-1\}$, so that we can insert u together with all the vertices inside these regions. Then in Phase 2, we process the remaining regions, assuming that u is already placed on the spine, somewhere to the right. To achieve this we do a case analysis, depending on the four types of regions: left, right, both pivot, or empty. In Appendix E, we show that in all cases $u \cup \mathcal{V}_u$ can be inserted as required.

5 Triangulations with many degree three vertices

▶ **Theorem 18.** Let G be a triangulation with n vertices, and let d denote the number of degree three vertices in G. Then G admits a monotone plane arc diagram with at most n-d-4 biarcs, where every biarc is down-up.

Proof Sketch. Let T denote the triangulation that results from removing all degree-3 vertices from G, i.e., T has k = n - d vertices. We proceed in two steps; see Appendix F for details.

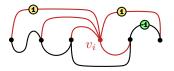




Figure 11 Insert a vertex using at most one credit and make every triangle cross the spine.

First step. We draw T while maintaining Invariants (I1)–(I3) and (I5) using the following modifications of our default insertion rules; see Figure 11. First, if we insert v_i into a pocket, we always ensure that the leftmost edge incident to v_i is a mountain. Second, if all edges covered by v_i are mountains, we push down the leftmost such mountain m, that is, we redraw m and all mountains having the same left endpoint as m into down-up biarcs. Third, instead of assigning credits to covered mountains whose left endpoint remains on the outer face, we immediately transform them into biarcs. Fourth, each vertex aside from v_1, v_2, v_3, v_n contributes 1 credit to the charging scheme. As a result, the arc diagram of T has at most n-d-4 biarcs and all created faces have a non-empty intersection with the spine—note that the latter property does not follow from from the result by Cardinal et al. [2].

Second step. We insert each degree-three vertex v in its containing face f of T. Using that f crosses the spine we can place v there and then realize each edge to a vertex of f as a proper arcs. Thus, no new biarcs are created in the second step.

▶ **Theorem 2.** Every Kleetope on n vertices admits a monotone plane arc diagram with at most $\lfloor (n-8)/3 \rfloor$ biarcs, where every biarc is down-up.

Proof. Let G be a Kleetope on n vertices, and let d denote the number of degree three vertices in G. By Theorem 18 the graph G admits a monotone plane arc diagram with at most n-d-4 biarcs, where every biarc is down-up. Removing the degree three vertices from G we obtain a triangulation T on n-d vertices, which by Euler's formula has 2(n-d)-4 triangular faces. As G is a Kleetope, it is obtained by inserting a vertex into each of these faces, that is, we have n=(n-d)+2(n-d)-4 and thus d=(2n-4)/3. So there are at most n-d-4=(n-8)/3 biarcs in the diagram.

6 Planar 3-Trees

For 3-trees it is natural to follow their recursive construction sequence and build a corresponding diagram incrementally. A planar 3-tree G is built by starting from a (combinatorial) triangle. At each step we insert a new vertex v into a (triangular) face f of the graph built so far, and connect v to the three vertices of f. Every planar 3-tree G on at least four vertices is 3-connected. So its combinatorial embedding is unique, and for each triangle of the abstract graph we know whether it is facial or separating. In the former case, there is exactly one vertex of G that is adjacent to all vertices of the triangle, in the latter case there are exactly two such vertices. In particular, we can pick any facial triangle to be the starting triangle of our construction sequence for G and become the outer face of our diagram.

Let v_1, \ldots, v_n be such a construction sequence for G. For $i \in \{3, \ldots, n\}$, let $V_i = \{v_1, \ldots, v_i\}$ and $G_i = G[V_i]$. Each vertex v_i , for $i \in \{4, \ldots, n\}$, is inserted into a face $F(v_i) = \{1, \ldots, n\}$.

uvw of G_{i-1} , creating three child faces uvv_i , vwv_i and wuv_i of uvw in G_i . We also say that v_i is the face vertex v(uvw) of face uvw. We call a face f of G_i active if it has a face vertex in $V \setminus V_i$; otherwise, it is inactive. The grand-degree gd(f) is the maximum number of active child faces of f in all of G_3, \ldots, G_n . Observe that by construction $gd(f) \in \{0, \ldots, 3\}$ and that f is active for some G_i if and only if gd(f) > 0. Similarly, a vertex is a gd-i vertex, for $i \in \{0, 1, 2, 3\}$, if it is the face vertex of a face f with gd(f) = i. For a construction sequence we define its dual face tree \mathcal{T} on the faces of all G_i such that the root of \mathcal{T} is $v_1v_2v_3$, and each active face uvw has three children: the faces uvz, vwz, and wuz, where z = v(uvw). Note that the leaves of \mathcal{T} are inactive for all G_i . Let us first observe that no biarcs are needed if all faces have small grand-degree. To this end, also recall that G admits a plane proper arc diagram if and only if it is subhamiltonian and planar.

▶ **Theorem 19.** Let G be a planar 3-tree that has a construction sequence v_1, \ldots, v_n such that for each face f in its dual tree $gd(f) \leq 2$. Then G admits a plane proper arc diagram.

Proof. We start by drawing the face $v_1v_2v_3$ as a drop, that is, a face where the two short edges are proper arcs on different sides of the spine; see Figure 12. Then we iteratively insert the vertices v_i , for i = 4, ..., n, such that every face that corresponds to an internal vertex of the dual tree \mathcal{T} is a drop in the diagram D_i for G_i . This can be achieved because by assumption at least one of the three faces of D_i created by inserting v_i is a leaf of \mathcal{T} , which need not be realized as a drop. But we can always realize the two other faces as drops, as shown in Figure 12. In this way we obtain a diagram for G without any biarc.

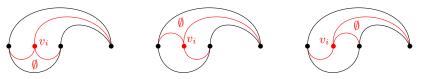


Figure 12 Insert a vertex v_i into a drop s.t. any chosen two of the faces created are drops.

As \mathcal{T} is a tree, we can relate the number of internal vertices to the number of leaves.

▶ Lemma 20. Let f_d denote the number of faces in \mathcal{T} with grand-degree exactly d, and let n_{inact} denote the number of face vertices that create inactive faces only. Then $n_{\mathrm{inact}} \geq 2f_3 + f_2$.

Proof. Consider the rooted tree \mathcal{T}' obtained by removing all leaves of \mathcal{T} , and observe that the grand-degree in \mathcal{T} corresponds to the vertex degree in \mathcal{T}' .

We are now ready to describe our drawing algorithm for general planar 3-trees.

▶ **Theorem 3.** Every planar 3-tree admits a plane arc diagram with at most $\lfloor \frac{3}{4}(n-3) \rfloor$ biarcs that are all down-up monotone.

Proof. Our algorithm is iterative and draws G in the sequence prescribed by \mathcal{T} . Namely, at each step of our algorithm, we select an arbitrary already drawn face uvw and insert its face vertex v(uvw), possibly together with the face vertex of a child face. We will consider faces of a particular shape mostly. Consider a face f = uvw such that u, v, w appear in this order along the spine and uw forms the upper envelope of f. (There is a symmetric configuration, obtained by a rotation by an angle of π where uw forms the lower envelope of f.) We say that f is ottifant-shaped⁴ if it contains a region bounded by a down-up biarc between u

⁴ An ottifant is a cartoon abstraction of an elephant designed and popularized by the artist Otto Waalkes. Use of the term ottifant with kind permission of Ottifant Productions GmbH.

and w, a down-up biarc between u and v and a mountain between v and w; see Figure 13a. Note the word "contains" in the definition of ottifant-shaped, which allows the actual face to be larger. For instance, the top boundary could be a mountain, but we treat it as if it was a biarc for the purposes of drawing edges; that is, we only connect to u from below the spine.

To control the number of biarcs drawn we maintain a charge ch(v) for each vertex v. We require additional flexibility from the edge vw of an ottifant-shaped face f = uvw, which we call the *belly* of f. To this end, we call a mountain vw transformable if it can be redrawn as a down-up biarc for at most 3/2 units of charge. (Note that every edge can be drawn as a biarc for only one credit. But in some cases redrawing an edge as a biarc requires another adjacent edge to be redrawn as a biarc as well. Having an extra reserve of half a credit turns out sufficient to cover these additional costs, as shown in the analysis below.)

More specifically, we maintain the following invariants:

- (O1) Each internal active face is ottifant-shaped.
- (O2) If the belly of an active face is a mountain, it is transformable.
- (O3) The sum of the charges of all vertices is at least the number of biarcs drawn.
- (O4) For each vertex v we have $ch(v) \leq \frac{3}{4}$.

It is easy to see that a drawing D of G has at most $\lfloor \frac{3}{4}n \rfloor$ biarcs if the invariants hold for D.

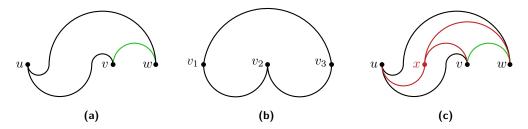


Figure 13 (a) An ottifant-shaped face uvw, where the long edge is on the top page (green edges are transformable). (b) Drawing of the initial face $v_1v_2v_3$. (c) Insertion of a gd-1 vertex x = v(uvw).

Initialization. We put $v_1v_2v_3$ on the spine in this order and draw the edges v_1v_2 and v_2v_3 as pockets and v_1v_3 as a mountain; see Figure 13b. The invariants (O1)–(O4) hold.

Charging rights. Typically we charge a vertex when it is added to the drawing. But different vertices have different needs. Specifically, we will see that no biarc/charge is used when inserting a gd-0 vertex. Therefore, for each gd-0 vertex v we distribute the rights to use the charge of v among two targets: (1) the parent of v (i.e., the vertex v(f) of the parent f of F(v) in \mathcal{T})—if it exists—may assign a charge of $\leq 1/4$ to v and (2) the so-called preferred ancestor p(v) may assign a charge of $\leq 1/2$ to v. Preferred ancestors are determined by selecting an arbitrary surjective map p from the set of gd-0 vertices to the set of gd-2 and gd-3 vertices. According to Lemma 20 there exists such a map such that every gd-2 is selected at least once and every gd-3 vertex is selected at least twice as a preferred ancestor.

Iterative step. We select an arbitrary active face f = uvw, which is ottifant-shaped by (O1), and insert its face vertex x := v(f) into f. Assume w.l.o.g. (up to rotation by an angle of π) that uw forms the top boundary of f. We make a case distinction based on gd(f).

Case 1: gd(f) = 0. Then all child faces of f are inactive so that (O1) and (O2) hold trivially. We insert x inside f between u and v on the spine, draw the edge ux as a pocket and xv and xw as mountains; see Figure 13c. No biarcs are created, so (O3)–(O4) hold.

Case 2: $gd(f) \geq 2$. We insert x as in Case 1, except that xv is drawn as a biarc rather than as a mountain; see Figure 14a. All created child faces are ottifant-shaped (O1) and all bellies are transformable (O2). We created one biarc. So to establish (O3)-(O4) it suffices to set $ch(x) = \frac{3}{4}$ and add a charge of $\frac{1}{4}$ to one of the (at least one) gd-0 vertices in $p^{-1}(x)$.

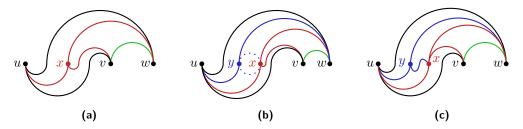


Figure 14 Insertion of (a) a gd-2 vertex x; (b) a gd-1 vertex y; (c) a gd-2 vertex y.

Case 3: gd(f) = 1. Then only one of the three child faces of f is active. If uvx is the active child face, then we use the same drawing as for a gd-0 vertex (see Figure 13c) and all invariants hold. However, if one of the other child faces is active, then we cannot use this drawing because xw is not transformable and xvw is not ottifant-shaped.

So we also consider the face vertex y of the unique child face f' of x and insert both x and y into the drawing together. We consider two subcases, according to f'.

Case 3A: f' = uxw. If gd(f') = 0, then we can once again use the drawing for a gd-0 vertex (see Figure 13c) because f' is ottifant-shaped and none of its child faces are active.

If gd(f') = 1, then we add first x as described for a gd-2 vertex above (see Figure 14a). Then we add y into f' and draw all incident edges as proper arcs; the edge yx can be drawn either as a mountain (if uxy is the active child face of f') or as a pocket (otherwise); see Figure 14b. In either case, invariants (O1)–(O2) hold. We added one biarc (xv). To establish (O3)-(O4) we set $ch(x) = ch(y) = \frac{1}{2} < \frac{3}{4}$.

Otherwise, we have $gd(f') \geq 2$. We first add x as described above for a gd-0 vertex and then y as a gd-2 vertex; see Figure 14c. Invariant (O1) holds. To establish (O2) we have to make the bellies xw and uy of yxw and uyx, respectively, transformable. To this end, we put 1/2 units of charge aside so that both xv and xw could be redrawn as biarcs for 3/2 units of charge, as required. Moreover, we observe that uy can be transformed into a biarc for 1 units of charge if necessary as there is no other edge that must be transformed in this scenario. We also added a biarc, namely, yx. To establish (O3)-(O4) we set $ch(x) = ch(y) = \frac{3}{4}$.

Case 3B: f' = xvw. We consider several subcases according to gd(f'). If gd(f') = 0, we first insert x as described above for a gd-2 vertex and then y as a gd-0 vertex; see Figure 15a. Invariants (O1)–(O2) hold trivially. We used one biarc (xv). To establish (O3)–(O4), we set $ch(x) = \frac{3}{4}$ and increase ch(y) by $\frac{1}{4}$. The latter is allowed because x is the parent of y.

We use the same drawing if gd(f') = 1 and the (only) active child face of f' is xvy or xyw. If xvy is active, then we set $ch(x) = ch(y) = \frac{1}{2} < \frac{3}{4}$ to establish (O3)-(O4). If xyw is active,

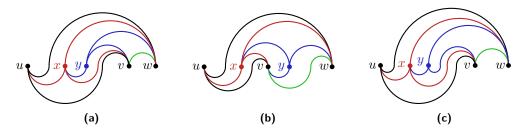


Figure 15 Insertion of (a) a gd-2 vertex x; (b) a gd-1 vertex y; (c) a gd-2 vertex y.

then we put 1/2 units of charge aside to make yw transformable and establish (O2). Then we set $ch(x) = ch(y) = \frac{3}{4}$ to establish (O3)–(O4).

If gd(f') = 1, then it remains to consider the case that the (only) active child face of f' is yvw. We transform vw into a biarc, then insert x between u and v, and finally insert y between v and w on the spine inside f. All edges incident to x and y are drawn as proper arcs; see Figure 15b. The only active (grand)child face of f is yvw, and (O1)–(O2) hold. We have spent 3/2 units of charge to transform vw, and we did not create any biarc. Thus, it suffices to set $ch(x) = ch(y) = \frac{3}{4}$ to establish (O3)–(O4).

If $gd(f') \geq 2$, then we first insert x between u and v and then y between x and v on the spine inside f. Then we draw xv and yv as biarcs and the remaining edges as proper arcs such that xy is a pocket; see Figure 15c. Invariants (O1)–(O2) hold. We created two biarcs (xv and yv). To establish (O3)–(O4), we set $ch(x) = ch(y) = \frac{3}{4}$ and we increase the charge of a vertex in $p^{-1}(y)$ by 1/2. It follows that (O1)–(O4) hold after each step .

7 Conclusions

We proved the first upper bound of the form $c \cdot n$, with c < 1, for the number of monotone biarcs in arc diagrams of planar graphs. In our analysis, only some cases require $\chi \le 1/5$, indicating a possibility to further refine the analysis to achieve an even better bound. It remains open whether there exists a "monotonicity penalty" in this problem, but we ruled out the probably most prominent class of non-Hamiltonian maximal planar graphs, the Kleetopes, as candidates to exhibit such a phenomenon. It would be very interesting to close the gap between upper and lower bounds, both in the monotone and in the general settings.

References

- Frank Bernhart and Paul C. Kainen. The book thickness of a graph. *J. Combin. Theory Ser. B*, 27:320–331, 1979. URL: http://dx.doi.org/10.1016/0095-8956(79)90021-2.
- Jean Cardinal, Michael Hoffmann, Vincent Kusters, Csaba D. Tóth, and Manuel Wettstein. Arc diagrams, flip distances, and Hamiltonian triangulations. *Comput. Geom. Theory Appl.*, 68:206–225, 2018. URL: https://doi.org/10.1016/j.comgeo.2017.06.001.
- 3 Marek Chrobak and Thomas H. Payne. A linear-time algorithm for drawing a planar graph on a grid. *Inform. Process. Lett.*, 54:241–246, 1995. URL: http://dx.doi.org/10.1016/0020-0190(95)00020-D.
- 4 Hubert de Fraysseix, János Pach, and Richard Pollack. How to draw a planar graph on a grid. Combinatorica, 10(1):41-51, 1990. URL: http://dx.doi.org/10.1007/BF02122694.
- Emilio Di Giacomo, Walter Didimo, Giuseppe Liotta, and Stephen K. Wismath. Curve-constrained drawings of planar graphs. *Comput. Geom. Theory Appl.*, 30(1):1–23, 2005. URL: http://dx.doi.org/10.1016/j.comgeo.2004.04.002.

16

- Hazel Everett, Sylvain Lazard, Giuseppe Liotta, and Stephen K. Wismath. Universal sets of n points for one-bend drawings of planar graphs with n vertices. Discrete Comput. Geom., $43(2):272-288,\ 2010.\ doi:10.1007/s00454-009-9149-3.$
- Francesco Giordano, Giuseppe Liotta, Tamara Mchedlidze, Antonios Symvonis, and Sue Whitesides. Computing upward topological book embeddings of upward planar digraphs. *J. Discrete Algorithms*, 30:45–69, 2015. doi:10.1016/j.jda.2014.11.006.
- Michael Kaufmann and Roland Wiese. Embedding vertices at points: Few bends suffice for planar graphs. J. Graph Algorithms Appl., 6(1):115–129, 2002. URL: http://dx.doi.org/10.7155/jgaa.00046.
- 9 Maarten Löffler and Csaba D. Tóth. Linear-size universal point sets for one-bend drawings. In *Proc. 23rd Int. Sympos. Graph Drawing Network Visualization (GD 2015)*, volume 9411 of *LNCS*, pages 423–429, 2015. URL: https://doi.org/10.1007/978-3-319-27261-0_35.

A Proof of Lemma 4

▶ **Lemma 4.** A canonical ordering v_1, \ldots, v_i for G_i is extensible $\iff V \setminus V_i \subset F_o(G_i)$. $\triangle \nabla$

Proof. The \Rightarrow direction is a direct consequence of (C3). For the proof of the other implication, let v_1, \ldots, v_i be a canonical ordering for G_i , let $C_i = \{c_e : e \in P_{\circ}(G_i)\} \neq \emptyset$, and let v be a minimal element of C_i (w.r.t. \prec). We claim that $v_{i+1} := v$ is eligible. To see this it suffices to show that v_1, \ldots, v_{i+1} is a canonical ordering for G_{i+1} with $V \setminus V_{i+1} \subset F_{\circ}(G_{i+1})$. Then the claim and the lemma follow by induction on n-i.

(C2) trivially holds for all permutations of V that start with v_1, v_2 , where v_1v_2 is an edge of $C_{\circ}(G)$. To prove (C1) and (C3) we use that v is a minimal element of C_i and our assumption $v \in V \setminus V_i \subset F_{\circ}(G_i)$. Note that $d_i(v) \geq 2$ (because of the edge $e \in P_{\circ}(G_i)$ for which $v = c_e$). Therefore, the region $R_i(v)$ is bounded by a cycle of the plane graph G through v and $P_{\circ}(G_i)$. We claim that $R_i(v) \cap V = \emptyset$.

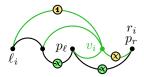
Suppose to the contrary that there exists a vertex $w \in R_i(v) \cap V$. Then $w \notin V_i$ because G_i is biconnected (so $C_{\circ}(G_i)$ is a cycle), $w \in F_{\circ}(G_i)$, and G is plane. Thus, while $w \in F_{\circ}(G_i)$ by the assumption of the implication, w lies in a bounded face f of G_{i+1} . Then there exists an edge $xy \in P_{\circ}(G_i)$ on the boundary ∂f of f in G_{i+1} . But f is not a face of G because $w \in f$. So we have $z = c_{xy} \in V \setminus V_{i+1}$ which, as G is plane, implies $R_i(z) \subset R_i(v)$, in contradiction to v being a minimal element of C_i . Therefore, there exists no such vertex w and $R_i(v) \cap V = \emptyset$, as claimed.

As G is plane, G_{i+1} is an induced subgraph, and $R_i(v) \cap V = \emptyset$, all faces of G_{i+1} in $R_i(v)$ are also bounded faces of G. Thus, (C1) holds for v_1, \ldots, v_{i+1} because G is internally triangulated. The additional condition $V \setminus V_{i+1} \subset F_{\circ}(G_{i+1})$ is implied by $F_{\circ}(G_{i+1}) = F_{\circ}(G_i) \setminus \operatorname{cl}(R_i(v_{i+1}))$ and $R_i(v) \cap V = \emptyset$, where $\operatorname{cl}(A)$ denotes the closure of A.

B Omitted proofs from Section 3

▶ **Lemma 8.** If $\operatorname{pr}(v_i) \in \{\smile, \frown\}^* \smile \frown^*$, then we can insert v_i and use ≤ 1 credit to obtain an extensible arc diagram for G_i . At most $1 - \chi$ credits suffice, unless $\operatorname{pr}(v_i) = \frown \smile$. $\triangle \nabla$

Proof. We place v_i into the rightmost pocket $p_\ell p_r$ it covers and draw all edges incident to v_i as proper arcs. The path $p_\ell v_i p_r$ is drawn as two pockets, all other new edges are drawn as mountains; see Figure 16. As the pocket $p_\ell p_r$ is not on $C_\circ(G_i)$, we can take and spend the χ credits on it. If $d_i = 2$, then we place χ credits on each of the two pockets incident to v_i so as to establish (I4), for a cost of $\chi \leq 1 - \chi$. It is easily checked that the invariants are maintained, which completes the proof in this case.



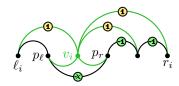


Figure 16 Inserting a vertex v_i into a pocket, using $1 - \chi$ credits (Lemma 8).

It remains to consider the case $d_i \geq 3$. Here, we describe how to assign credits to the edges incident to v_i . First, consider edges $v_i u$ with $u \notin \{p_\ell, p_r\}$. Note that the edge $v_i u$ is drawn as a mountain. First, assume that u lies to the right of p_r on $P_{\circ}(G_{i-1})$, then v_i covers the edge e_u of $P_{\circ}(G_i)$ whose right endpoint is u. By the choice of $p_\ell p_r$ (as the rightmost pocket covered by v_i), the edge e_u is a mountain, which by (I2) carries one credit. As e_u is not on $C_{\circ}(G_i)$, we can transfer this credit to the edge $v_i u$, so as to satisfy (I2) for $v_i u$ since for two such edges uv_i and $u'v_i$ with u and u' to the right of p_r we have that $e_u \neq e_{u'}$. Second, consider case where the vertex u lies to the left of p_ℓ on $P_{\circ}(G_{i-1})$. Note that the left endpoint of uv_i is not on $C_{\circ}(G_i)$, unless $u = \ell_i$. Therefore, it suffices to pay one credit in total and place it on $\ell_i v_i$ to establish (I2) for the resulting diagram.

As no biarc is created by the insertion of v_i , the only remaining possible sources of costs are pockets of $P_{\circ}(G_i)$ incident to v_i . If $\ell_i = p_{\ell}$, then there is such a pocket to the left of v_i and if $r_i = p_r$, then there is such a pocket to the right of v_i on $P_{\circ}(G_i)$. As $d_i \geq 3$, we face at most one of these pockets. To pay the χ credits for this pocket (if it exists) to establish (I4) we can use the χ credits from the pocket $p_{\ell}p_r$, which is covered by v_i .

Overall, we pay at most one credit to insert v_i , which proves the first statement of the lemma. To prove the second statement, we need to argue how to save χ credits if $\operatorname{pr}(v_i) \neq \sim$. If there is no pocket incident to v_i in $P_{\circ}(G_i)$, then we save the χ credits that we accounted for such a pocket, which completes the proof in this case. Thus, it remains to consider the two cases $\ell_i = p_\ell$ and $r_i = p_r$ only.

If $\ell_i = p_\ell$, then we save the one credit that we accounted for the mountain $\ell_i v_i$ in the previous analysis as $\ell_i v_i$ is actually a pocket here. So, the overall costs are zero in this case. Otherwise, we have $r_i = p_r$. If $d_i = 3$, then we have $\operatorname{pr}(v_i) = \smile$ as we explicitly exclude the profile \frown . So v_i covers two pockets and we can take the χ credits from both, whereas we spend only χ credits on the pocket $v_i p_r$. Thus, the overall costs are $1 - \chi$, which completes the proof in this case. The situation is similar in the remaining case $d_i \geq 4$ because v_i covers at least two edges of $P_{\circ}(G_i)$ to the left of p_{ℓ} . In particular, at least one edge e to the left of p_{ℓ} is covered by v_i such that the left endpoint of e is not on $C_{\circ}(G_i)$. Either e is a mountain, in which case we can take the one credit it carries, or it is a pocket, and we can take the χ credits it carries. Either way, we gain at least χ credits, for overall costs of at most $1 - \chi$.

▶ **Lemma 9.** If $\operatorname{pr}(v_i) \in \curvearrowright^+$ and $d_i \geq 5$, then we can insert v_i and gain at least $d_i - 5$ credits to obtain an extensible arc diagram for G_i .

Proof. We push down the rightmost mountain mr_i in $\operatorname{pr}(v_i)$ and place v_i above it. By push down we mean that each mountain in G_{i-1} with left endpoint m (there is only one such mountain on $P_{\circ}(G_{i-1})$, but there may be many more underneath) is transformed into a down-up biarc; see Figure 17. The costs for these biarcs, so as to maintain (I3), are covered by the credits that each mountain whose left endpoint is on $C_{\circ}(G_i)$ carries according to (I2).

The insertion of v_i creates a new pocket and $d_i - 2$ new mountains. Out of these new edges only two mountains, namely $\ell_i v_i$ and $v_i r_i$, appear on $P_{\circ}(G_i)$. Therefore, two credits

18 Monotone Arc Diagrams with few Biarcs

suffice to establish the invariants. As v_i covers d_i-1 mountains, it covers d_i-2 left endpoints of mountains from $P_{\circ}(G_{i-1})$. One of these mountains is pushed down, consuming the credit it carries. But the at least d_i-3 credits on the remaining d_i-3 mountains are now free to be used. Thus, the overall costs of inserting v_i as described are at most $2-(d_i-3)=5-d_i$.

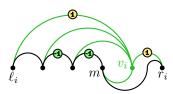


Figure 17 Inserting a vertex v_i into mountains, using $5 - d_i$ credits (Lemma 9).

C Lemmas 6 and 7 hold for i = n

A special case arises if $v = v_n$ is the last vertex of the canonical ordering. Then $i = n, d_i \geq 3$, and v_n is the only vertex in \mathcal{E}_{i-1} . To complete the proof of Lemma 6 in this case, we insert v as shown in Figure 18 and observe that the insertion costs are at most $1 + \chi$ in all cases. The extra costs of at most 2χ compared to the regular costs of $1 - \chi$ per vertex are taken care of by the $+\xi$ term in the costs bound of Lemma 6. These are the only cases where we need $\xi > 0$; that is, we actually prove the following, stronger version of Lemma 6.

▶ Lemma 21. Lemma 6 holds with $\xi = 0$ or D can be extended to an extensible arc diagram D' for $G \setminus \{v_n\}$ with $\cos(D') \le \cos(D) + (n-i-1)(1-\chi)$ such that v_n is problematic for D'.

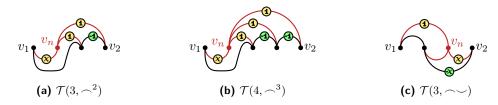


Figure 18 Inserting a final problematic vertex v_n for a cost of $\leq 1 + \chi$.

To complete the proof of Lemma 7 for i = n, we insert v as shown in Figure 19.

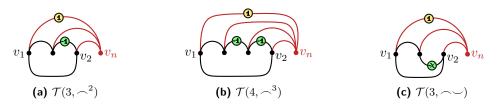


Figure 19 Inserting a final problematic vertex v_n for a cost of $\leq 1 - \chi$.

D Omitted Proofs from Section 4

▶ Lemma 12. We have $\mathcal{U} \neq \emptyset$.

Proof. We know that $\mathcal{E}_{i-1} \neq \emptyset$ and that all vertices in \mathcal{E}_{i-1} are problematic. Assume for the sake of a contradiction that for every $v \in \mathcal{E}_{i-1}$ we have $\operatorname{pc}(v) \in \mathcal{E}_{i-1}$. Then there exists a cyclic sequence u_0, \ldots, u_k of eligible vertices, for $k \geq 1$, such that $\operatorname{pc}(u_j) = u_{(j+1) \mod k}$, for all $0 \leq j \leq k$. We may assume that all vertices u_0, \ldots, u_k have left pivot type as otherwise we can apply Lemma 11.

Every edge of $P_{\circ}(G_{i-1})$ is covered by at most one vertex from \mathcal{E}_{i-1} , and conversely every vertex in \mathcal{E}_{i-1} covers some subpath of at least one consecutive edge(s) of $P_{\circ}(G_{i-1})$. Thus, we can order the vertices in \mathcal{E}_{i-1} from left to right according to the part of $P_{\circ}(G_{i-1})$ they cover. Without loss of generality let u_0 be the leftmost vertex among u_0, \ldots, u_k , and let ℓ be the leftmost neighbor of u_0 on $P_{\circ}(G_{i-1})$. Then by the left-to-right order the edges of $P_{\circ}(G_{i-1})$ covered by u_1 are to the right of the edges of $P_{\circ}(G_{i-1})$ covered by u_0 . At the same time u_1 is adjacent to ℓ because $u_1 = \operatorname{pc}(u_0)$. It follows that $R_{i-1}(u_1) \supset R_{i-1}(u_0)$, which by Corollary 5 is in contradiction to $u_1 \in \mathcal{E}_{i-1}$.

- ▶ **Lemma 13.** In every region X_j , for $1 \le j < k$, there is at most one eligible vertex v of each pivot type for which pc(v) = u.
- **Proof.** Let $v \in X_j \cap \mathcal{E}_{i-1}$ with pc(v) = u. Then u is adjacent to p(v) in G. As u has only two neighbors on $P_{\circ}(G_{i-1}) \cap \partial X_j$, we have $p(v) \in \{w_j, w_{j+1}\}$. So, if v has left pivot type, then $p(v) = w_j$ and v is the unique vertex that covers the edge of $P_{\circ}(G_{i-1})$ whose left endpoint is w_j . Else v has right pivot type, $p(v) = w_{j+1}$, and v is the unique vertex that covers the edge of $P_{\circ}(G_{i-1})$ whose right endpoint is w_{j+1} .
- ▶ **Lemma 14.** In every region X_j , at most one eligible vertex has right pivot type. If there exists a vertex $v \in X_j \cap \mathcal{E}_{i-1}$ that has right pivot type, then pc(v) = u.
- **Proof.** For every $v \in X_j$, we have $pc(v) \in X_j \cup \{u\}$ by planarity. Therefore, by the choice of u as a minimal element of \mathcal{U} , we have $pc(v) \in \mathcal{E}_{i-1} \cup \{u\}$. If v has right pivot type, then by Lemma 11 we have $pc(v) \notin \mathcal{E}_{i-1}$ and, therefore, pc(v) = u. Now the statement follows from Lemma 13.
- ▶ Lemma 15. Let Q denote the set of vertices in $X_j \cap \mathcal{E}_{i-1}$ that have left pivot type. If $Q \neq \emptyset$, then the vertices in Q form a sequence x_1, \ldots, x_q , for some $q \geq 0$, such that $x_j = \operatorname{pc}(x_{j+1})$, for $1 \leq j \leq q-1$, and $\operatorname{pc}(x_1) = u$.
- **Proof.** For every $x \in Q$, we have $pc(x) \in X_j \cup \{u\}$ by planarity. Thus, by the choice of u (as a minimal element of \mathcal{U}) either pc(x) = u or $x' = pc(x) \in \mathcal{E}_{i-1}$. By Lemma 13 the former case applies to at most one vertex of Q. In the latter case we may assume that $x' \in Q$ as otherwise we can apply Lemma 11. Each $y \in \mathcal{E}_{i-1}$ covers a subpath $\sigma(y)$ of $P_{\circ}(G_{i-1})$ and has no other neighbors on $P_{\circ}(G_{i-1})$. As x' = pc(x), we know that x' is adjacent to p(x), which is the left endpoint of $\sigma(x)$; thus p(x) is also the right endpoint of $\sigma(x')$. Therefore, we can order the vertices in Q from left to right, according to the order of the corresponding paths $\sigma(\cdot)$ on $P_{\circ}(G_{i-1})$. For the leftmost vertex x_1 in this order, we must have $pc(x_1) = u$.
- ▶ Lemma 16. Let $e \in P_{\circ}(G_{i-1}) \cap \partial X_j$, for some $1 \leq j < k$, and let $c_e \in V \setminus V_{i-1}$ denote the vertex that covers e. Then either $c_e = u$ or $c_e \in \mathcal{E}_{i-1}$.
- **Proof.** Assume for a contradiction that $c_e \neq u$ and $c_e \notin \mathcal{E}_{i-1}$. As $c_e \neq u$, by planarity $c_e \in X_j$ and, theferore, $R_{i-1}(c_e) \subsetneq R_{i-1}(u)$ and $c_e \prec u$. As $c_e \notin \mathcal{E}_{i-1}$, by Corollary 5 there exists a vertex $v \in R_{i-1}(c_e) \cap \mathcal{E}_{i-1}$. By planarity $v' = \operatorname{pc}(v) \in R_{i-1}(c_e) \cup \{c_e\} \subsetneq R_{i-1}(u)$, and by the choice of u (as a minimal element of \mathcal{U}) we have $v' \in \mathcal{E}_{i-1}$. In particular, as $c_e \notin \mathcal{E}_{i-1}$, we have $v' \neq c_e$. By Lemma 14 both v and v' have left pivot type. Thus, by Lemma 15

there is a sequence x_1, \ldots, x_q of eligible vertices, with $x_{q-1} = v'$ and $x_q = v$, such that $x_h = \operatorname{pc}(x_{h+1})$, for all $1 \leq h \leq q-1$, and $\operatorname{pc}(x_1) = u$. In particular, we have $x_1 \notin R_{i-1}(c_e)$ because $u \notin R_{i-1}(c_e) \cup \{c_e\}$. Let $h \geq 1$ be maximal such that $x_h \notin R_{i-1}(c_e)$, and note that $1 \leq h \leq q-2$. Then $x_{h+1} \in R_{i-1}(c_e)$ and, therefore, $x_h = \operatorname{pc}(x_{h+1}) \in R_{i-1}(c_e) \cup \{c_e\}$. It follows that $x_h = c_e$, which, in particular, implies that $c_e \in \mathcal{E}_{i-1}$, a contradiction.

E Processing regions

Using the insights on the type and structure of eligible vertices within the regions covered by our selected "minimally noneligible" vertex $u \in \mathcal{U}$ that we have developed in Section 4 we can now describe how to handle the generic case. It consists of processing u along with all regions X_1, \ldots, X_{k-1} covered by u, thereby adding $\nu := |R_{i-1}(u) \cap V| + 1$ vertices to the diagram. So our main goal is to extend the given extensible arc diagram for G_{i-1} to an extensible (for Lemma 6) or at least valid (for Lemma 7) arc diagram for $G_{i-1+\nu}$.

We can classify the regions covered by u into four different types. Each region is either empty, left pivot, right pivot, or both pivot—depending on whether it contains no vertices of G, or at least one eligible vertex of left, right, or both pivot types, respectively. An empty region has a unique edge of $P_{\circ}(G_{i-1})$ on its boundary; depending on whether this edge is a pocket or mountain we call the corresponding region an empty pocket or an empty mountain, respectively.

We proceed in several steps. As a general rule, we process X_{k-1}, \ldots, X_1 in this order from right to left. When processing X_j we assume that X_j is not empty and that u and all edges and vertices inside or on the boundary of X_h , for all h > j, are placed already; specifically, the edge uw_{j+1} , which is shared between X_{j+1} and X_j , is drawn already, and it is already paid for.

(I6) The region X_j is not empty. If uw_{j+1} is a mountain, then it carries $1-\chi$ credits, and if uw_{j+1} is a pocket, then it carries 2χ credits.

As an initialization we process some regions X_{j+1}, \ldots, X_{k-1} so as to establish (I6) for X_j . Note that there exists a region X_j , with $1 \leq j < k$, that is nonempty because $u \notin \mathcal{E}_{i-1}$. Moreover, in the following procedure, if all regions $X_{h'}$ with $h' \in \{j-1, \ldots, j'+1\}$ are empty for some j', we process $X_j, X_{j-1}, \ldots, X_{j'+1}$ together so that the next region $X_{j'}$ to be processed is non-empty again.

E.1 Initialization: Placing u and selecting X_i

Special case in the proof of Lemma 7: $u=v_n$. In this case, the placement of u is determined, as u must be the rightmost vertex on the spine. As $w_k=v_2$, we have to ensure that the edge uw_k is not drawn as a pocket. Let X_j be the rightmost region that is not empty. We place u as the rightmost vertex on the spine and draw all edges uw_k, \ldots, uw_{j+1} as mountains and put $1-\chi$ credits, paid by the new vertex u, on uw_{j+1} so as to establish (16) for X_j .

General cases. In all other cases, we have to place u somewhere between v_1 and v_2 on the spine. To this end, we will select a region X_j , for some $1 \leq j < k$, and place u as a part of processing X_j . We start with the rightmost region X_{k-1} and work our way from there to the left. We may suppose without loss of generality that X_{k-1} is not an empty mountain. To see this, suppose that X_{k-1} is an empty mountain. Then we continue as if X_{k-2} was the

rightmost region. Once all regions are processed, we add the edge uw_k to the diagram as a mountain. The costs can be paid for by a mountain in X_{k-1} whose left endpoint is covered by u.

If X_{k-1} is an empty pocket, then we place u into this pocket. Let X_j be the rightmost region that is not empty. We pay χ credits for the pocket uw_k , which can be paid for using the χ credits on the pocket of X_{k-1} . Then to establish (I6) we have to pay $1-\chi$ credits for uw_{j+1} , which is exactly what the new vertex u provides. So it remains to consider the case $X_{k-1} \cap V \neq \emptyset$ only. We distinguish three subcases according to the type of X_{k-1} . In all of them, we consider the plane graph $G' = G[V_{i-1} \cup X_{k-1} \cup \{u\}]$.

 X_{k-1} is a left pivot region. Then, by Lemma 17 we may assume that at most one face of G' may contain other vertices of G, namely the triangle $\Delta = uc_s w_k$ (shaded in figures).

If s=1, then we insert c_1 by pushing down the leftmost mountain it covers and place u into the pocket to the left of c_1 , see Figure 20 (left). The figure shows the case that c_1 is $\mathcal{T}(2, \frown)$; if c_1 covers more mountains to the right, then the additional mountain(s) at c_1 can be paid for using the credit(s) on the mountains that are covered, see Figure 20 (middle).

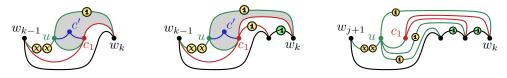


Figure 20 Only one vertex in X_{k-1} and it has left pivot type.

If $\Delta \cap V = \emptyset$, then the costs are $1 + 2\chi \leq 2(1 - \chi)$, for $\chi \leq 1/4$, which the two new vertices u and c_1 can pay. This suffices to establish (I6) for X_{k-2} if X_{k-2} is nonempty. If X_{k-2} is empty and $\Delta \cap V = \emptyset$, then we use the following diagram instead. Let j be minimal such that all of X_{j+1}, \ldots, X_{k-2} are empty. We place u into the unique edge of X_{j+1} on $P_{\circ}(G_{i-1})$, pushing it down if it is a mountain, and add all edges $uw_{j+1}, \ldots, uw_{k-1}$ as proper arcs. Then we push down all mountains with left endpoint u and place c_1 to the right of u. Finally, add uw_k as a mountain; see Figure 20 (right). Since by assumption, c_1 has left pivot type, u covers only mountains. Thus, the costs for the biarcs at u can be paid for by the mountains covered by u, if j+1 < k-2, plus by the at least one mountain covered by c_1 . So to establish (I6) for x_j we only have to pay 2χ credits for the pocket to the left of u and one credit for uw_k . This amounts to $1+2\chi \leq 2(1-\chi)$, for $\chi \leq 1/4$, which the two new vertices u and c_1 can pay. This approach also works in case j=0, we even paid χ credits too much for uw_1 .

Else we have $\Delta \cap V \neq \emptyset$, and using Lemma 7 we inductively obtain a valid diagram D for the subgraph of G induced by taking Δ as an outer triangle together with all vertices inside, with uc_1 as a starting edge and w_k as a last vertex. Then we plug D into Δ . If the edge c_1w_k is drawn as a biarc in D, then we push down all mountains with left endpoint c_1 (if any exist) to make room. This is where we need the credits on these mountains if $d_{i-1}(c_1) > 2$. All mountains of D with left endpoint u carry a credit by (I2) for D. As for the costs, let c' be the vertex that covers uc_1 in D. We pay 2χ credits to initialize the pockets incident to c' in D. We also have to account for the fact that w_k is considered to contribute $1 - \chi$ credits to D, whereas we had already accounted for w_k in G_{i-1} . In return the edge uw_k is paid for as a part of D. Finally, we have to place 2χ credits on $w_{k-1}u$ to establish (I6) for X_{k-2} if X_{k-2} is nonempty. Otherwise, let j be minimal such that all of X_{j+1}, \ldots, X_{k-2} are empty and add all edges $uw_{j+1}, \ldots, uw_{k-1}$ as mountains. This costs one credit, for the leftmost

mountain uw_{j+1} . So in any case the costs are at most $2\chi + (1-\chi) + 1 = 2 + \chi \le 3(1-\chi)$, for $\chi \le 1/4$, which the three new vertices u, c_1, c' can pay. Either we have established (I6) for some X_j or, if j = 0, that is, if X_{k-1} is the only nonempty region, then this step is complete.

It remains to consider the case s > 1. If $s \ge 3$, then for each vertex c_h , with $h \ne s - 1$, we push down the leftmost mountain it covers. Then we place first c_{s-1} and then u into the pocket to the left of c_s ; see Figure 21 (left). If s = 2, then we push down the leftmost mountain covered by c_1 and place first u and then c_2 into the pocket to the left of c_1 ; see Figure 21 (right). By (I2) the costs for the biarcs created can be paid for by using the credits on the mountains that are pushed down. If there are any mountains with left endpoint c_s other than $c_s w_k$, they can be paid for using the credits on the mountains covered by c_s to the right. We pay at most one credit for the edge uw_{k-1} .

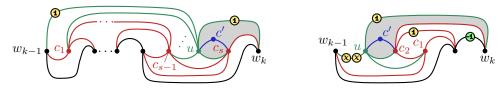


Figure 21 All $s \geq 2$ vertices have left pivot type in X_{k-1} .

If $\Delta \cap V = \emptyset$, then we also pay one credit for uw_k , for overall costs of at most $2 \le 3(1-\chi) \le (s+1)(1-\chi)$, for $\chi \le 1/3$. Else we have $\Delta \cap V \ne \emptyset$, and using Lemma 7 we inductively obtain a valid diagram D for the subgraph of G induced by taking Δ as an outer triangle together with all vertices inside, with uc_s as a starting edge and w_k as a last vertex. Then we plug D into Δ . Regarding the costs we argue as above in the case s=1 to bound them by $2\chi + (1-\chi) + 1 = 2 + \chi \le 4(1-\chi) \le (s+2)(1-\chi)$, for $\chi \le 2/5$.

Note that in all cases above we accounted for a cost of one credit for the edge uw_{k-1} (even though for s=2 we would have to pay 2χ credits only). Therefore, for any sequence X_{k-2}, \ldots, X_{j+1} of empty regions, we can afford to add the edges $uw_{k-2}, \ldots, uw_{j+2}$ and put one credit on uw_{j+2} so as to establish (I6) for X_j if it is nonempty, or even complete this step in case j=0 (that is, if X_{k-1} is the only nonempty region).

 \mathbf{X}_{k-1} is a right pivot region. If k=2 or if X_{k-2} is nonempty, then we push down the mountain covered by c_1 and then place u into the pocket to the left of c_1 , see Figure 22 (left). If $\Delta \cap V = \emptyset$, then the costs to either finish this step (if k=2) or establish (I6) for X_{k-2} are $1+\chi \leq 2(1-\chi)$, for $\chi \leq 1/3$, which the two new vertices u and c_1 can pay. Otherwise, using Lemma 21 we inductively obtain an extensible diagram D for the subgraph G_{Δ} of G induced by taking Δ as an outer triangle together with all vertices inside, with $w_{k-1}c_1$ as a starting edge and u as a last vertex. Then we plug D into Δ and add the edge uw_k . Let c' be the vertex that covers $w_{k-1}c_1$ in D. The costs are 2χ credits to initialize the two pockets incident to c' in D, one credit for the mountain uw_k , and possibly an additional χ credits if the edge $w_{k-1}u$ is a pocket in D. To compensate we may take the χ credits on the pocket covered by c_1 . Thus, by Lemma 21 the costs to add c_1 and c' are at most $1+2\chi \leq 2(1-\chi)$, for $\chi \leq 1/4$, or there exists an appropriate extensible diagram D' for $G_{\Delta} \setminus \{u\}$ for which u is problematic. In the latter case, we just plug D' into Δ . Then, we distinguish two cases.

If u has left pivot type in G_{Δ} , we push down the leftmost arc covered by u in D' to place u there. In this case we pay 2χ credits to initialize the pockets incident to c'. Then we put 2χ credits on the pocket $w_{k-1}u$ and two credits on mountains with left endpoint u. There could be three or four mountains with left endpoint u, but any but the first and the last can be

paid using the credit on a corresponding mountain covered by the insertion of u. Finally, we can take the χ credits on the pocket covered by c_1 . So the costs to add c_1, c', u and establish (16) for X_{k-2} are at most $4\chi + 2 - \chi = 2 + 3\chi$. This is too much by χ because in order to be upper bounded by $3(1-\chi)$ we would need $\chi \leq 1/6$. However, recall that either k=2or X_{k-2} is nonempty by assumption. If k=2, then there is no need to place 2χ credits on $w_{k-1}u$ and we can take the missing χ credits from there. Otherwise, we undo the insertion of u but keep the drawing $G_{\Delta} \setminus \{u\}$. Next, we pretend that X_{k-2} is the rightmost region and process it accordingly, as described in this section. Doing so also places u, somewhere to the left of w_{k-1} . Finally, in order to incorporate X_{k-1} we add the missing edges to u as mountains and put one credit on each of them. The credits for those mountains that cover $G_{\Delta} \setminus \{u\}$ can be taken from the mountains of $G_{\Delta} \setminus \{u\}$ that are covered by u. We need to pay one credit for the mountain uw_k only. In addition, to insert c_1 and c' we pay 2χ credits to initialize the pockets incident to c', but we can take the χ credits from the pocket covered by c_1 . Thus, these costs are $1+2\chi-\chi=1+\chi$, and we can afford to pay another χ credits, to cover the missing χ credits in case that we end up in this very same case when processing X_{k-2} . So in total we account for $1+2\chi \leq 2(1-\chi)$ credits to insert c_1 and c', for $\chi < 1/4$.

Otherwise, the vertex u has right pivot type in G_{Δ} and we just place it into the pocket of D' it covers. We pay 2χ credits to initialize the pockets incident to c', which can be paid by the χ credits each from the pockets covered by c_1 and u. Then we put $1 - \chi$ credits on the mountain $w_{k-1}u$ and one credit on uw_k . So the costs to add c_1, c', u and establish (I6) for X_{k-2} are at most $2 - \chi \leq 3(1 - \chi)$, for $\chi \leq 1/4$.



Figure 22 Exactly one eligible vertex in X_{k-1} and it has right pivot type.

It remains to consider the case that X_{k-2} is empty. Select j to be minimal such that all of X_{j+1},\ldots,X_{k-2} are empty. If $\Delta\cap V=\emptyset$, then we place c_1 into the pocket it covers and then place u into the pocket to the right of c_1 , see Figure 22 (right). We place one credit on the mountain uw_{j+1} and χ credits on the pocket uw_k . As we can take $1+\chi$ credits from the edges covered by c_1 , the costs are zero to establish (I6) for X_j , or end this step if j=0. Otherwise, we have $\Delta\cap V\neq\emptyset$ and proceed exactly as described above for the case that X_{k-2} is nonempty—except that we also include all of the regions X_{j+1},\ldots,X_{k-2} in the induction. To formally obtain a triangulation, we add virtual edges $c_1w_{j+1},\ldots,c_1w_{k-2}$, which we immediately remove from the resulting drawing again. The analysis remains unchanged.

 X_{k-1} is a both pivot region. By Lemma 14 there is exactly one vertex c_s of right pivot type in $X_j \cap \mathcal{E}_{i-1}$ and we have $pc(c_s) = u$. All vertices in $(X_j \cap V) \setminus \mathcal{E}_{i-1}$ (if any exist) are in the open quadrilateral $\square = c_{s-1}w'c_su$.

If $\Box \cap V = \emptyset$, then for each c_h , with $1 \leq h \leq s$, we push down the leftmost mountain covered by c_h and place c_h there. Then we place u into the pocket to the left of c_s ; see Figure 23 (left), which shows the case s = 2. The costs are $2 - \chi \leq 3(1 - \chi)$, for $\chi \leq 1/2$, which the at least three new vertices u, c_{s-1}, c_s can pay. As $w_{k-1}u$ is a mountain that carries one credit, we can add more mountains from u to the left in case there are empty regions

there and then move the credit to the leftmost such mountain. So we either establish (I6) for some X_j , with $1 \le j \le k-2$, or we finish this step if X_{k-1} is the only nonempty region.

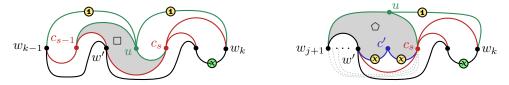


Figure 23 There are eligible vertices of both pivot types in X_{k-1} .

Otherwise, let j be minimal such that all of X_{j+1}, \ldots, X_{k-2} are empty. Note that we may have j = k-2 if X_{k-2} is nonempty or j = 0 if X_{k-1} is the only nonempty region. Let c' be the vertex inside \Box that forms a triangle with $w'c_s$ in G, and note that w' is the only neighbor of c'on $P_{\circ}(G_{i-1})$. We place c_s by pushing down the mountain it covers. Let \circlearrowleft be the open region bounded the path $w'c'c_suw_{i+1}$ together with the part of $P_{\circ}(G_{i-1})$ between w_{i+1} and w' in G, and let G_{\bigcirc} be the graph obtained by adding the virtual edges $w_{j+1}c_s, \ldots, w_{k-1}c_s$ (which are not in G) to the subgraph of G induced by the cycle $\partial \bigcirc$ together with all vertices inside; see Figure 23 (right). Using Lemma 6 we inductively obtain an extensible diagram D for G_{\bigcirc} , with $w_{j+1}c_s$ as a starting edge, the profile (w_{j+1}, w', c', c_s) shown in Figure 23 (right), and uas a last vertex. Then we remove the virtual edges from D, plug the resulting diagram into \bigcirc , add the edge uw_k as a mountain, and place one credit on it. We also pay 2χ credits to initialize the two pockets incident to c' in D and another 2χ credits for Lemma 6. But we can take χ credits from the pocket covered by c_s . So the costs to add c_s and c' are at most $1+3\chi \leq 2(1-\chi)$, for $\chi \leq 1/5$, to either establish (I6) for X_j or finish this step.

Processing the remaining regions

If the initialization described in the previous section does not complete processing of u and its regions already, then it establishes (I6) for some region X_j , with $1 \le j \le k-1$. Denote the current working diagram (for $G[V_{i-1} \cup \bigcup_{h=j+1}^{k-1} X_h \cup \{u\}]$) by Γ . As X_j is nonempty by (16) the region X_i is either left, right, or both pivot. These three different cases are discussed below. In all cases the edge uw_i is drawn as a mountain and we place one credit on it. Therefore, any number of empty regions X_h, \ldots, X_{j-1} , for $1 \le h \le j$, are easy to handle: Just add the edges uw_h, \ldots, uw_{j-1} and move the credit from uw_j to uw_h , to establish (I6) for X_{h-1} or finish this step if h = 1.

 X_i is a left pivot region. If s=1 and $\Delta \cap V=\emptyset$, then we place c_1 by pushing down the leftmost mountain it covers. We pay one credit for the mountain $w_j u$, but we can take the credits on $w_{i+1}u$; see Figure 24 (left). So by (I6) we pay at most $1-2\chi$ credits, which the new vertex c_1 is happy to supply. If s=1 and $\Delta \cap V \neq \emptyset$, then we distinguish two cases.



Figure 24 Exactly one eligible vertex in X_j , for j < k, and it has left pivot type. Also observe that the solutions for subproblems reinserted into the gray shaded regions are actually rotated by π .

If the edge $w_{j+1}u$ is a mountain, then we push down the leftmost mountain covered by c_1 . Using Lemma 21 we inductively obtain an extensible diagram D for the subgraph G_{Δ} of G induced by taking Δ as an outer triangle together with all vertices inside, with uc_1 as a starting edge and w_{j+1} as a last vertex. Note that D appears upside down compared to Γ . But this 180° rotation is fine because down-up biarcs remain down-up biarcs when turned upside down. Let c' be the vertex that covers uc_1 in D.

The statement of Lemma 21 specifies two options. First we consider the case that a valid diagram D for G_{Δ} is obtained. In order to plug D into Δ in Γ , we push down all mountains with left endpoint u or w_{j+1} in D and all mountains with left endpoint w_{j+1} in Γ ; see Figure 24 (right). By (I2) for D and Γ these biarcs can be paid for using the corresponding mountain credits. We pay 2χ to initialize the two pockets incident to c' in D and $1-\chi$ for w_{j+1} , which is part of Γ already. Further, as we pay for uw_{j+1} as a part of D, we get a refund for the $1-\chi$ credits that according to (I6) are placed on uw_{j+1} . We also need to place one credit on the mountain w_ju . So the costs to add c_1 and c' are $2\chi + (1-\chi) - (1-\chi) + 1 = 1 + 2\chi \leq 2(1-\chi)$, for $\chi \leq 1/4$.

The other option in Lemma 21 is that we obtain an extensible diagram D' for $G_{\Delta} \setminus \{w_{j+1}\}$ such that w_{j+1} is problematic for D'. Then we complete D' to a valid diagram D for G_{Δ} as follows. As w_{j+1} has degree at least three in G_{Δ} , there are three possibilities. If w_{j+1} is $\mathcal{T}(3, \sim)$ in D', then we just insert w_{i+1} into the pocket it covers, for a cost of one (for the incident mountain). Then we proceed exactly as described above for the first option of Lemma 21, noting that we can save the χ credits from the pocket incident to w_{i+1} in D, so that in fact the costs for inserting w_{j+1} into D' are $1-\chi$, as they should be. Otherwise, the vertex w_{i+1} is $\mathcal{T}(z, \neg^{z-1})$ in D', for $z \in \{3, 4\}$. We complete D' to D by placing w_{i+1} as the rightmost vertex on the spine and drawing the edges incident to w_{i+1} as mountains, in a similar fashion as for Lemma 7. Next, we plug D into Δ , making room by pushing down all mountains with left endpoint u in D and all mountains with left endpoint w_{j+1} in Γ ; see Figure 25 (left). As for the costs, we pay 2χ credits to initialize the two pockets incident to c' in D and χ credits for the biarc uw_{j+1} , which already carries $1-\chi$ credits by (I6). We also pay one credit each for the mountains $w_i c_1$ and $w_i u$, and we can take one credit from one of the mountains covered by w_{i+1} in D that is not incident to u. So the costs to insert c_1 and c' are at most $2\chi + \chi + 2 - 1 = 1 + 3\chi \le 2(1 - \chi)$, for $\chi \le 1/5$.



Figure 25 Exactly one eligible vertex in X_j , for j < k, and it has left pivot type.

Otherwise, the edge $w_{j+1}u$ is a pocket. Using Lemma 21 we inductively obtain an extensible diagram D for the subgraph G_{Δ} of G induced by taking Δ as an outer triangle together with all vertices inside, with $w_{j+1}u$ as a starting edge and c_1 as a last vertex; see Figure 25 (right). Let c' be the vertex that covers $w_{j+1}u$ in D. Then we plug D into Δ . The 2χ credits to initialize the two pockets incident to c' in D can be paid for by the credits that are on $w_{j+1}u$ by (I6). Then we need to pay one credit each for the mountains w_jc_1 and w_ju . But in return we can take the at least $1 + \chi$ credits on the upper envelope of D because its edges are not incident to the outer face anymore after adding the edge uw_j . So by Lemma 21 the costs to add c' are $2 - (1 + \chi) = 1 - \chi$, or there exists an appropriate extensible diagram D' for $G_{\Delta} \setminus \{c_1\}$ for which c_1 is problematic. In the latter case, we just

plug D' into Γ and then push down $w_j w_{j+1}$ to place c_1 and draw all its edges to D' as mountains. None of these edges remain on the outer face after adding $w_j u$. So the costs are one for $w_j u$ and $1 \leq 2(1-\chi)$, for $\chi \leq 1/2$, for the two new vertices c_1 and c'.

It remains to consider the case s>1. We place each vertex c_h , with $1 \leq h < s$, by pushing down the leftmost mountain it covers, and handle c_s in exactly the same way as in the case s=1 described above. See Figure 26 for an example of the case where $\Delta \cap V \neq \emptyset$ and $w_{j+1}u$ is a mountain. The edge w_jc_1 is always a pocket, the only mountain that remains on the outer face is w_ju , and no additional biarc is created. Therefore, the same bounds on the costs as for s=1 also hold for s>1, and in fact decrease by $(s-1)(1-\chi)$, due to the larger number of vertices added.

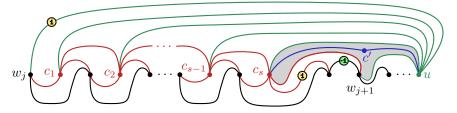


Figure 26 All ≥ 2 eligible vertices in X_j , for j < k, have left pivot type.

 $\mathbf{X_j}$ is a right pivot region. By Lemma 14 there is exactly one vertex c_1 in $X_j \cap \mathcal{E}_{i-1}$ and $\mathrm{pc}(c_1) = u$. Let Δ denote the open triangle $w_k c_1 u$. We push down the leftmost mountain covered by c_1 , see Figure 27. If $\Delta \cap V = \emptyset$, then the costs are at most $1 - 3\chi$, which the new vertex c_1 can pay. Otherwise, we have $\Delta \cap V \neq \emptyset$ and using Lemma 7 we inductively obtain an extensible diagram D for the subgraph of G induced by taking Δ as an outer triangle together with all vertices inside, with $w_j c_1$ as a starting edge and u as a last vertex. Then we plug D into Δ . Let c' be the vertex that covers $w_j c_1$ in D. The at least 2χ credits that are on uw_{j+1} by (I6) can pay the initialization of the two pockets incident to c'. We can also take the χ credits from the pocket covered by c_1 . We pay $1 - \chi$ credits for u in D. So the total costs to insert c_1 and c' are at most $1 - 2\chi < 2(1 - \chi)$.

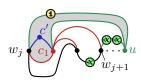


Figure 27 All eligible vertices in X_j , for j < k, have right pivot type.

 X_j is a both pivot region. By Lemma 14 there is exactly one vertex c_s of right pivot type in $X_j \cap \mathcal{E}_{i-1}$ and we have $\operatorname{pc}(c_s) = u$. All vertices in $(X_j \cap V) \setminus \mathcal{E}_{i-1}$ are in the open quadrilateral $\square = c_{s-1}w'c_su$. We argue in the same way as above in Appendix E.1, except that now u is placed to the right of w_k and so we use Lemma 7 for the induction; see Figure 28.

F Omitted Proofs from Section 5

▶ **Theorem 18.** Let G be a triangulation with n vertices, and let d denote the number of degree three vertices in G. Then G admits a monotone plane arc diagram with at most n-d-4

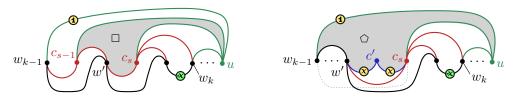


Figure 28 There are eligible vertices of both pivot types in X_j , for j < k.

biarcs, where every biarc is down-up.

 $\Delta \nabla$

Proof. Let G be as in the statement, and let T denote the triangulation that results from removing all degree three vertices from G. Then T has k = n - d vertices. We proceed in two steps.

In the first step, we obtain a monotone plane arc diagram for T with at most k-4=n-d-4 biarcs, where every biarc is down-up and such that every triangle t in the diagram crosses the spine, that is, the interior of t intersects the spine in a line segment. In the second step, we place all degree three vertices of $G \setminus T$ in the drawing, each vertex on the spine segment of the triangle in T that contains it in G and connect it to each of the three vertices of the triangle by a proper arc. As no biarcs are created in the second step, it suffices to argue how to obtain a diagram for T fulfilling Invariants (I1)–(I3) and (I5) in the first step.

We choose any canonical ordering w_1, \ldots, w_k for T. Then we start off by drawing the edge w_1w_2 as a pocket, into which we insert w_3 and draw the edge w_1w_3 as a pocket and the edge w_3w_2 as a mountain, onto which we place one credit. It is easily verified that this diagram satisfies (I1)–(I3) and (I5) and that each triangle in the diagram crosses the spine. Then we insert the vertices w_4, \ldots, w_k one by one while maintaining an arc diagram for $T_i = T[\{v_1, \ldots, v_i\}]$ that satisfies (I1)–(I3) and (I5), for $i = 4, \ldots, k$, along with the property that all triangles cross the spine. Note that for each biarc both incident triangles cross the spine. Hence, pushing down a mountain maintains the spine crossing property. When inserting a new vertex v_i we distinguish two cases.

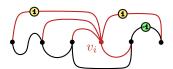




Figure 29 Insert vertices so as to make every triangle cross the spine.

If v_i covers at least one pocket, then we place it into the rightmost pocket it covers; see Figure 29 (left). All edges to vertices to the left of v_i are drawn as mountains. Only the mountain to the leftmost neighbor requires a credit so as to establish (I2). Every mountain covered by v_i to the left of v_i we push down, transforming it into a biarc. This transformation is paid for by the credit that is on the mountain by (I2). In this way we ensure that all triangles to the left of v_i cross the spine. The edge to the immediate neighbor of v_i to the right is drawn as a pocket. If there are further neighbors of v_i to the right, then we draw the edge to the rightmost neighbor as a mountain and all other edges in between as biarcs. The costs for each such mountain or biarc are paid using the credit on the mountain underneath whose left endpoint is covered by v_i (all underneath edges are mountains because we insert v_i into the rightmost pocket it covers). In this way we ensure that all triangles to the right of v_i cross the spine. Overall, the insertion of v_i costs one credit in this case.

Otherwise, all edges covered by v_i are mountains; see Figure 29 (right). We push down the leftmost such mountain to place v_i there. The edge to the immediate neighbor of v_i to the left is drawn as a pocket. The edge to the rightmost neighbor of v_i is drawn as a mountain, on which we place one credit. All other edges (which are to vertices in between that are to the right of v_i) are drawn as biarcs. To pay for such a biarc we use the credit on the mountain underneath whose left endpoint is covered by v_i . In this way we ensure that all triangles incident to v_i cross the spine. Overall, the insertion of v_i costs one credit in this case.

It is easily checked that the Invariants (I1)-(I3) and (I5) are maintained by the algorithm described above. Inserting each of v_3, \ldots, v_k costs one credit, which is k-2 credits in total. Furthermore, we can (1) take the credit spent to insert v_k because this mountain remains a mountain in the final diagram and (2) observe that the edge on the outer face that is incident to v_2 is a mountain in the diagram for T_j , for all $3 \le j \le k$. In particular, as v_k has degree at least three in T, its insertion covers the mountain on the outer face of the diagram for T_{k-1} , and so we can also take back the credit on this mountain. Therefore, no more than k-4credits are spent in total. As by (I3) every biarc in the diagram corresponds to a credit, the theorem follows.