BOUNDING THE RIBBON NUMBERS OF KNOTS AND LINKS

STEFAN FRIEDL, FILIP MISEV, AND ALEXANDER ZUPAN

ABSTRACT. The ribbon number r(K) of a ribbon knot $K \subset S^3$ is the minimal number of ribbon intersections contained in any ribbon disk bounded by K. We find new lower bounds for r(K) using det(K) and $\Delta_K(t)$, and we prove that the set $\mathfrak{R}_r = \{\Delta_K(t) : r(K) \leq r\}$ is finite and computable. We determine \mathfrak{R}_2 and \mathfrak{R}_3 , applying our results to compute the ribbon numbers for all ribbon knots with 11 or fewer crossings, with three exceptions. Finally, we find lower bounds for ribbon numbers of links derived from their Jones polynomials.

1. INTRODUCTION

At the inception of knot theory, crossing number emerged as the original knot invariant, the minimal number of crossings in any diagram D for K. Crossing numbers have been used for over a century to organize knot tables by complexity, guided by the principle that for a given n, it is possible to enumerate all of the finitely many possible knot diagrams with exactly n crossings (distinguishing them is a more subtle task). In this paper, we seek to understand another invariant, the *ribbon number* of a ribbon knot $K \subset S^3$. We say that K is *ribbon* if K is the boundary of an immersed disk \mathcal{D} in S^3 with only ribbon singularities (see Figure 1), called a *ribbon disk*, and the *ribbon number* r(K) of a ribbon knot K is the minimum of $r(\mathcal{D})$ taken over all ribbon disks \mathcal{D} bounded by K. Note that formally, a knot diagram D is an immersed curve in 2-space, but we can perturb D near its crossings to realize the corresponding knot K embedded in 3-space. Similarly, a ribbon disk \mathcal{D} is immersed in 3-space, but we can perturb \mathcal{D} near its ribbon intersections to construct a smoothly embedded disk in D^4 . This relationship, and the fact that both invariants involve minimizing self-intersections, gives rise to a heuristic:

Heuristic. Ribbon number is like a crossing number for ribbon disks.

In trying to compute ribbon numbers, however, one encounters an issue that threatens the heuristic: For any $r \ge 2$, there are infinitely many different knots K such that r(K) = r, and so this presents a difficulty. To address this issue, we use Alexander polynomials, proving that the set \Re_r , the set of all Alexander polynomials $\Delta_K(t)$ of ribbon knots K such that $r(K) \le r$, is a finite set.

Theorem 1.1. For each r, the set $\mathfrak{R}_r = \{\Delta_K(t) : r(K) \leq r\}$ is finite and computable. In particular,

$$\begin{aligned} \mathfrak{R}_2 &= \{1, \Delta_{3_1 \# \overline{3_1}}, \Delta_{6_1}\}; \\ \mathfrak{R}_3 &= \{1, \Delta_{3_1 \# \overline{3_1}}, \Delta_{6_1}, \Delta_{8_8}, \Delta_{8_9}, \Delta_{9_{27}}, \Delta_{9_{41}}, \Delta_{10_{137}}, \Delta_{10_{153}}, \Delta_{11n_{116}}\}. \end{aligned}$$

This theorem is sufficiently powerful to allow us to determine the ribbon numbers for all ribbon knots in the knot table up to 11 crossings, with three exceptions: 10_{123} , $11a_{164}$, and $11a_{326}$, whose (potentially minimal) ribbon disks are shown in Figure 1.

Theorem 1.2. The ribbon numbers for knots up to 11 crossings, except for 10_{123} , $11a_{164}$, and $11a_{326}$, are computed in Table 1 (knots up to 10 crossings) and Table 2 (knots with 11 crossings).

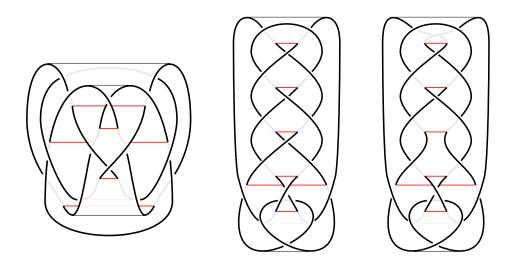


FIGURE 1. Ribbon disks for 10_{123} (left), $11a_{164}$ (center), and $11a_{326}$ (right). Do the disks realize the ribbon numbers of these knots?

The proof of Theorem 1.1 involves associating to any ribbon disk \mathcal{D} a combinatorial object called a *ribbon code*, a tree with markings on its edges, that can be used to compute $\Delta_{\partial \mathcal{D}}(t)$. We then obtain the explicit descriptions of \mathfrak{R}_2 and \mathfrak{R}_3 by enumerating all possible ribbon codes.

Along the way to finding \mathfrak{R}_2 and \mathfrak{R}_3 , we develop more general bounds for all ribbon numbers involving Alexander polynomials and knot determinants. It is well-known that if K is ribbon, then its Alexander polynomial $\Delta_K(t)$ can be expressed as $\Delta_K(t) = f(t) \cdot f(t^{-1})$ for some $f(t) \in \mathbb{Z}[t, t^{-1}]$ such that $f(1) = \pm 1$. Using a result of Yasuda [Yas18], we prove

Theorem 1.3. Suppose K is a ribbon knot such that r(K) = r. Then $\Delta_K(t)$ can be expressed as $f(t) \cdot f(t^{-1})$ for $f(t) \in \mathbb{Z}[t]$ such that

$$f(t) = a_0 + a_1 t + \dots + a_r t^r \qquad and \qquad |a_i| \le \binom{r}{i}.$$

As a corollary, we obtain

Corollary 1.4. Suppose K is a ribbon knot. Then

$$\det K \le (2^{r(K)} - 1)^2.$$

Remark 1.5. The curious reader might wonder how the bounds given by Theorem 1.1, Theorem 1.3, and Corollary 1.4 are related. For $r \leq 3$, Theorem 1.1 is strictly stronger than Theorem 1.3, and Theorem 1.3 is strictly stronger than Corollary 1.4: For example, if K is the knot $11n_{49}$ or $11n_{116}$, Theorem 1.3 implies that $r(K) \geq 2$, while $\Delta_K(t) \notin \Re_2$, and so Theorem 1.1 implies $r(K) \geq 3$. For $K' = 10_3$, Theorem 1.3 yields $r(K') \geq 3$, while $\Delta_{K'}(t) \notin \Re_3$, and so Theorem 1.1 says $r(K') \geq 4$. For $K'' = 10_{153}$, we have det(K'') = 1and so Corollary 1.4 provides no useful information. Theorem 1.3, however, asserts that $r(K'') \geq 3$. Finally, we prove an analogue of Corollary 1.4 for ribbon links, where a ribbon link L bounds a collection of immersed disks in S^3 with only ribbon singularities. In [Eis09], Eisermann proved that if L is an *n*-component ribbon link, then its Jones polynomial $V_L(q)$ is divisible by the Jones polynomial of the *n*-component unlink, $(q + q^{-1})^{n-1}$, and so the generalized Jones determinant det_n(V_L) can be defined as

$$\det_n(V_L) = \left(\frac{V_L(q)}{(q+q^{-1})^{n-1}}\right)_{q=i}$$

where the classical determinant det(L) agrees with $|det_1(V_L)|$. We prove

Theorem 1.6. Suppose L is an n-component ribbon link. Then

$$|det_n(V_L)| \leq 9^{r(L)}.$$

Remark 1.7. The invariant r(K) has seen relatively little attention in the knot theory literature. To the best of our knowledge, it first appeared in [Miz06], in which Mizuma proved that that for K the Kinoshita-Terasaka knot 11n42, r(K) = 3. In [Ace14], Aceto examined the relationship between ribbon numbers and symmetric ribbon numbers. A related notion is the ribbon crossing number of a ribbon 2-knot, which has been more thoroughly examined (see, for instance, [KT21, Yas01, Yas18]). The reader should be aware that although there are earlier references to knots of "ribbon number one" (see, for example, [BEMn90] and [Tan00]), these instances refer to an invariant defined as the minimum number of bands in a disk-band presentation for a ribbon disk \mathcal{D} bounded by K, now more commonly referred to as the fusion number $\mathcal{F}(K)$ of K. We define a disk-band presentation below in Section 2.

Remark 1.8. A forthcoming manuscript [ABC⁺] will compute the set \Re_4 and will use this information to extend the work in this paper to the collection of 12-crossing ribbon knots.

1.1. Organization. In Section 2, we introduce some elementary bounds on ribbon numbers, and as a proof of concept, we use these bounds to find the ribbon numbers of the knots $T_{p,q}\#\overline{T_{p,q}}$. In Section 3, we relate ribbon disks to ribbon 2-knots, prove a folk theorem (Lemma 3.1) about the Alexander polynomial of a ribbon knot, and establish Theorem 1.3 and Corollary 1.4. In Section 4, we introduce ribbon codes and explain a procedure by which a ribbon code determines the Alexander polynomial for the corresponding knot (Proposition 4.3 and Corollary 4.5). In Section 5, we discuss simplification of ribbon codes and prove Propositions 5.11 and 5.12, enumerating all possible Alexander polynomials of ribbon knots with ribbon number at most 2 and 3, respectively. In Section 6, we combine our results to tabulate ribbon numbers for ribbon knots up to 11 crossings, with data shown in Tables 1 and 2. In Section 7, we pivot to ribbon links and prove Theorem 1.6, a generalization of Corollary 1.4. Finally, in Section 8, we state several conjectures and questions to motivate future work.

1.2. Acknowledgements. Part of this work was completed while the third author was a guest at MPIM, and he is grateful for the institute's support. The third author also appreciates the hospitality of the first two authors during visits to the University of Regensburg, thanks Jeffrey Meier for helpful conversations, and acknowledges his Polymath Jr. REU group from the summer of 2023 for their energy and insights. Finally, we thank the authors of [KSTI21] for email exchanges related to their work. The first and second author were supported by the CRC 1085 "higher invariants" at the University of Regensburg. The third author was supported by NSF awards DMS-2005518 and DMS-2405301 and a Simons Fellowship.

2. Preliminaries

We work in the smooth category. In this section, we state several elementary bounds for ribbon numbers and use these bounds to determine the ribbon numbers $r(T_{p,q} \# \overline{T_{p,q}})$, where \overline{K} denotes the mirror image of K and $T_{p,q}$ is the (p,q)-torus knot. First, we explore upper bounds, which we obtain by explicit construction and which are related to symmetric union presentations of ribbon knots. A knot diagram D^* is a symmetric union presentation if D^* has a vertical axis of symmetry L such that

- (1) Outside a small neighborhood of L, the diagram D^* has reflection symmetry over L, and
- (2) D^* meets L in two horizontal strands and some number (possibly zero) of additional crossings.

See the left panel of Figure 2 for an example. A more precise definition appears in [Lam00]. It is known that every knot with a symmetric union presentation is ribbon (examples of ribbon disks arising from symmetric union presentations are shown in Figure 1). In addition, all ribbon knots with 10 or fewer crossings admit a symmetric union presentation, but it is open whether every ribbon knot admits such a presentation [Lam00, EL07, Lam21].

Given a symmetric union presentation D^* , we form the corresponding *partial diagram* D by cutting D^* along the axis of symmetry L, vertically smoothing each crossing, and connecting the two horizontal strands by a vertical arc, as shown at right in Figure 2. It can be shown that since D^* represents a knot, D is connected. In the special case that D^* has no crossings on L, then $D^* = D \# \overline{D}$, and so we see that a symmetric union presentation for a ribbon knot generalizes the well-known fact that for any knot K, the connected sum $K \# \overline{K}$ is ribbon.

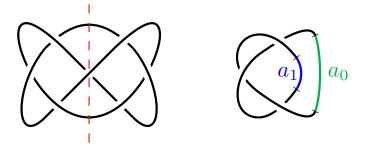


FIGURE 2. At left, an example of a symmetric union presentation D^* for 6_1 . At right, the corresponding partial diagram D, with vertical arcs labeled as in the proof of Lemma 2.1.

Lemma 2.1. Suppose D^* is a symmetric union presentation for a ribbon knot K, where D^* has partial diagram D, and a horizontal strand of D is adjacent to ℓ consecutive undercrossings away from the axis of symmetry L. Then

$$r(K) \le c(D) - \ell.$$

Proof. Consider D as a diagram with underlying surface S^2 , let a_0 denote the vertical arc of D obtained by connecting horizontal strands of D^* , and let a_1, \ldots, a_k denote the arcs in D obtained by smoothing the crossings of D^* along the axis of symmetry L. Remove a small disk neighborhood of a_0 to get a diagram D' for a knotted arc α with underlying surface D^2 . By hypothesis, one endpoint of α^+ is adjacent to the ℓ consecutive under-crossings.

Let $N = D^2 \times [-1 - \epsilon, 1 + \epsilon]$ be an embedded 3-ball in S^3 , and use the diagram D' to embed α^+ and $\alpha^- = \overline{\alpha^+}$ in small collar neighborhoods of $D^2 \times \{1\}$ and $D^2 \times \{-1\}$, respectively.

Now, each point $x^+ \in \alpha^+$ is connected via a subinterval I_x of a vertical fiber in N to a point $x^- \in \alpha^-$. Define

$$\mathcal{D} = \bigcup_{x^+ \in \alpha^+} I_{x^+}.$$

Let J be the knot associated to the diagram D. Then \mathcal{D} is a ribbon disk with $\partial \mathcal{D} = J \# \overline{J}$, and \mathcal{D} contains a ribbon intersection corresponding to each crossing of α , for a total of $c(\alpha) = c(D)$ ribbon intersections. However, the ℓ ribbon intersections corresponding to consecutive under-crossings can be removed via an isotopy of \mathcal{D} , resulting in a new ribbon disk \mathcal{D}' for $J \# \overline{J}$ such that $r(\mathcal{D}') = c(D) - \ell$.

Finally, for $1 \leq i \leq k$, let a_i^{\pm} denote the arcs corresponding to a_i in α^{\pm} , and for $1 \leq i \leq k$, define

$$R_i = \bigcup_{x^+ \in a_i^+} I_{x^+}.$$

Then R_i is an embedded rectangle in \mathcal{D}' , and we can replace R_i with a half-twisted rectangle $\widetilde{R_i}$ corresponding to the crossing in D^* that was smoothed in the construction of the partial diagram D. Replacing each rectangle R_i with $\widetilde{R_i}$ yields a ribbon disk \mathcal{D}^* such that $r(\mathcal{D}^*) = r(\mathcal{D}')$ and $\partial \mathcal{D}^* = K$, completing the proof.

Remark 2.2. For a diagram D, one can define the maximal bridge length $\ell(D)$ to be the maximum consecutive number of under-crossings (or over-crossings) contained in D. Lemma 2.1 then implies that if D is a diagram for a knot J, we have

$$r(J\#\overline{J}) \le c(D) - \ell(D).$$

The quantity $c(D) - \ell(D)$ appears elsewhere as an upper bound for degrees of various polynomials. See, for instance, [Kid87], [KS03], [Sto03], and [Thi88].

An example of carrying out this construction for the symmetric union presentation of 6_1 from Figure 2 is shown in Figure 3.



FIGURE 3. At left, construction of the ribbon disk \mathcal{D} from the diagram α and removing a ribbon intersection via isotopy to get \mathcal{D}' . At right, a ribbon disk for 6_1 obtained from the symmetric union presentation D^* shown in Figure 2.

Now, we turn our attention to the more difficult task of finding lower bounds for ribbon numbers. The first such bound involves the genus g(K) and was observed in [Miz06].

Lemma 2.3. Let K be a ribbon knot. Then

$$g(K) \le r(K).$$

Proof. Suppose K bounds a ribbon disk \mathcal{D} with r ribbon intersections. Each ribbon intersection can be smoothed as in Figure 4 to produce an embedded, orientable surface F such that g(F) = r and $\partial F = \partial \mathcal{D} = K$.



FIGURE 4. At left, a ribbon intersection in \mathcal{D} . At right, the smoothing of the intersection to obtain F.

A similar bound can be obtained using the unknotting number u(K).

Lemma 2.4. Let K be a ribbon knot. Then

$$\frac{u(K)}{2} \le r(K).$$

Proof. Suppose K bounds a ribbon disk \mathcal{D} with r ribbon intersections. Then there exists a diagram D for K with the property that each ribbon intersection can be removed with two crossing changes, as shown in Figure 5. The resulting knot K' bounds an embedded disk \mathcal{D}' , and it follows that $u(K) \leq 2r$.

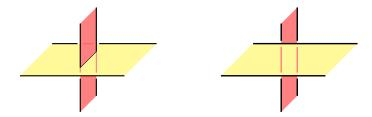


FIGURE 5. At left, a ribbon intersection in \mathcal{D} . At right, two crossing changes remove the ribbon intersection.

A disk-band presentation for a ribbon disk \mathcal{D} consists of a pair (D, B), where D is a collection of n pairwise disjoint disks in S^3 , and B is a collection of embedded pairwise disjoint rectangles, the *bands*, such that each rectangle meets the interior of each disk transversely in a collection of arcs, meets $\partial(\bigcup D)$ in a pair of boundary arcs, and such that $\mathcal{D} = (\bigcup D) \cup (\bigcup B)$. In this case, we note that B contains n-1 bands. Every ribbon disk \mathcal{D} has a disk-band presentation, and the fusion number $\mathcal{F}(K)$ is defined to be the minimum number of bands in a disk-band presentation for a ribbon disk \mathcal{D} bounded by K.

Lemma 2.5. Let K be a ribbon knot. Then

$$\mathcal{F}(K) \le r(K) - 1.$$

Proof. Let \mathcal{D} be a ribbon disk for K with r ribbon intersections. Each ribbon intersection of \mathcal{D} gives rise to two arcs in \mathcal{D} , one of which, call it a'_i has its endpoints on $\partial \mathcal{D}$, and the other of which, call it a_i , has its endpoints in $\operatorname{int}(\mathcal{D})$. For each arc a_i , let D_i be a small closed disk neighborhood of a_i in $\operatorname{int}(\mathcal{D})$, and let D be the collection of the disks D_i . In addition, let $U = \bigcup \partial D_i$, an unlink. Then the link $K \cup U$ bounds the embedded planar surface $P = \mathcal{D} \setminus (\bigcup D)$. Finally, there is a collection of r - 1 arcs in P connecting the rcomponents of ∂D_i , and thickening these arcs yields a collection B of r - 1 bands in Pconnecting components of D. Since P is planar, it follows that $P \setminus (\bigcup B)$ is an embedded annulus with K as one of its boundary components, and so K is also isotopic in S^3 to the other boundary component of $P \setminus (\bigcup B)$, as shown in Figure 6. We conclude that (D, B) is a disk-band presentation for a ribbon disk \mathcal{D}' such that $\partial \mathcal{D}' = K$, completing the proof. \Box

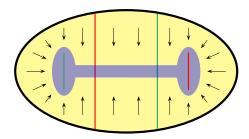


FIGURE 6. An example of the annulus $P \setminus (\bigcup B)$ from the proof of Lemma 2.5.

Remark 2.6. Lemma 2.5 gives a quick argument that no nontrivial knot has ribbon number one, since r(K) < 2 implies $\mathcal{F}(K) < 1$, and $\mathcal{F}(K) = 0$ if and only if K is the unknot. In addition, the inequality in Lemma 2.5 is equality for a nontrivial knot K with r(K) = 2.

Remark 2.7. The ribbon disk \mathcal{D}' constructed in Lemma 2.5 need not be identical to the ribbon disk \mathcal{D} used as input. A disk-band presentation for a ribbon disk \mathcal{D} with $\mathcal{F}(\mathcal{D}) = 3$ and $r(\mathcal{D}) = 3$ appears in Figure 7, where $\partial \mathcal{D}$ is the knot 9₄₁. Carrying out the process in Lemma 2.5 yields a new ribbon disk \mathcal{D}' , where $\mathcal{F}(\mathcal{D}') = 2$ but $r(\mathcal{D}') = 4$. See Figure 7.

Remark 2.8. The higher-dimensional analogue of this example is discussed in detail in [Yas01]; in the context of 2-knots, ribbon number is replaced with "crossing number" and fusion number is related to "base index." See Section 3 for further details on ribbon 2-knots.

To conclude this section, we can use these lemmas to determine exact values for $r(T_{p,q}\#\overline{T_{p,q}})$. This is a particularly nice class of ribbon knots; for instance, $\mathcal{F}(T_{p,q}\#\overline{T_{p,q}}) = \min\{p,q\} - 1$ [JMZ20], and their fibered ribbon disks have been studied in great detail (see [MZ22, MZ23]).

Proposition 2.9. Let $T_{p,q}$ denote the (p,q)-torus knot, with p,q > 0. Then

$$r(T_{p,q} \# \overline{T_{p,q}}) = (p-1)(q-1).$$

Proof. The equation above is symmetric in p and q, so suppose without loss of generality that p < q. It is well-known that $g(T_{p,q}) = \frac{1}{2}(p-1)(q-1)$ and genus is additive under connected sum, so that $g(T_{p,q} \# \overline{T_{p,q}}) = (p-1)(q-1)$. It follows from Lemma 2.3 that

$$r(T_{p,q} \# T_{p,q}) \ge (p-1)(q-1)$$

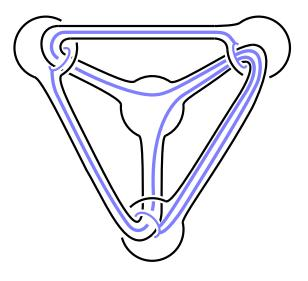


FIGURE 7. A disk-band presentation for a ribbon disk \mathcal{D} for the knot 9_{41} with $\mathcal{F}(\mathcal{D}) = r(\mathcal{D}) = 3$. Carrying out the procedure described in 2.5 yields another ribbon disk \mathcal{D}' with $\mathcal{F}(\mathcal{D}') = 2$ but $r(\mathcal{D}') = 4$.

On the other hand, the standard diagram D for $T_{p,q}$ has c(D) = q(p-1) and $\ell(D) = p-1$. Thus, by Lemma 2.1,

$$r(T_{p,q} \# \overline{T_{p,q}}) \le q(p-1) - (p-1) = (p-1)(q-1),$$

completing the proof.

Remark 2.10. The statement in Proposition 2.9 can be compared with Theorem 1.2 from [Yas06], which gives the ribbon crossing number of a spun torus knot (see Section 3 for definitions).

3. Doubles of Ribbon Disks

The notion of a ribbon knot extends to higher dimensions. A 2-knot $\mathcal{K} \subset S^4$ is a ribbon 2-knot if \mathcal{K} bounds an immersed $D^3 \subset S^4$ with only ribbon intersections. In this case, the ribbon D^3 has a higher-dimensional disk-band presentation consisting of n 3-dimensional 0-handles and n-1 3-dimensional 1-handles that can intersect the 0-handles in some number of 2-disks. A more detailed and technical description of ribbon 2-knots appears in Section 2.2 of [CKS04], in which each 0-handle is called a *base* and each 1-handle is called a *band*.

Analogous to the classical case, an intersection of a base and band, which must be a 2-disk by definition, is called a *ribbon intersection*. The *ribbon crossing number* r-cr(\mathcal{K}) of a ribbon 2-knot is defined to be the minimum number of ribbon intersections contained in an immersed D^3 as described above. If $\mathcal{D} \subset S^3$ is a ribbon disk for a classical knot K with r ribbon intersections, then as noted in the introduction, we can perturb \mathcal{D} near its ribbon disk, and which we will also denote \mathcal{D} in an abuse of notation. The union of two copies of $\mathcal{D} \subset D^4$ glued along the identity map is a ribbon 2-knot $\mathcal{K}(\mathcal{D})$ in S^4 , called the *double of* \mathcal{D} , and $\mathcal{K}(\mathcal{D})$ bounds an immersed $D^3 \subset S^4$ with the same number of ribbon singularities as the immersed disk \mathcal{D} . See, for instance, Figure 2.5 and the surrounding discussion of [CKS04] for further details. In this case, K is called the *equatorial ribbon knot* of $\mathcal{K}(\mathcal{D})$, and it is

also known that every ribbon 2-knot can arise from such a construction. In addition, we have the following lemma, a folk theorem that we have not seen elsewhere in print.

Lemma 3.1. If K is a ribbon knot bounding a ribbon disk \mathcal{D} , then $\Delta_K(t) = f(t) \cdot f(t^{-1})$, where $f(t) = \Delta_{\mathcal{K}(\mathcal{D})}(t)$ is the Alexander polynomial of the double $\mathcal{K}(\mathcal{D})$, which is also equal to the Alexander polynomial $\Delta_{\mathcal{D}}(t)$ of the embedded ribbon disk \mathcal{D} .

Proof. The statement that $\Delta_K(t) = f(t) \cdot f(t^{-1})$ with f(t) the Alexander polynomial of \mathcal{D} is the content of [FNOP24, Corollary 15.11] and is explained in detail in Chapter 15 of that same reference.

First, we briefly sketch this argument and then explain why f(t) is in fact also the Alexander polynomial of the double $\mathcal{K}(\mathcal{D})$. Let $\Lambda := \mathbb{Z}[t^{\pm 1}]$. We denote the order of a finitely generated Λ -module M by $\operatorname{ord}(M) \in \Lambda$ (see [Hil12, p.50]). By definition we have

$$\Delta_{K}(t) = \operatorname{ord}(H_{1}(S^{3} \setminus \nu K; \Lambda)),$$

$$\Delta_{\mathcal{K}(\mathcal{D})}(t) = \operatorname{ord}(H_{1}(S^{4} \setminus \nu \mathcal{K}(\mathcal{D}); \Lambda)),$$

$$\Delta_{\mathcal{D}}(t) = \operatorname{ord}(H_{1}(D^{4} \setminus \nu \mathcal{D}; \Lambda)).$$

Next we consider the following excerpt of the exact sequence of the pair

$$H_2(D^4 \setminus \nu \mathcal{D}, S^3 \setminus \nu K; \Lambda) \xrightarrow{\partial_2} H_1(S^3 \setminus \nu K; \Lambda) \xrightarrow{\imath_*} H_1(D^4 \setminus \nu \mathcal{D}; \Lambda).$$

Since \mathcal{D} is an embedded ribbon disk, the exterior of \mathcal{D} has a description by 4-dimensional handle attachments to the exterior of K that only uses 2- and 3-handles. Therefore the map i_* is an epimorphism. Using Poincaré duality, the Universal Coefficient Theorem and the fact that the exterior of K and the boundary of the exterior of \mathcal{D} have isomorphic Alexander module structures, one sees that the left hand map is a monomorphism and that $\operatorname{ord}(H_2(D^4 \setminus \nu \mathcal{D}, S^3 \setminus \nu K; \Lambda)) = \operatorname{ord}(H_1(D^4 \setminus \nu \mathcal{D}; \Lambda)) = \Delta_{\mathcal{D}}(t^{-1})$. Next we recall the following purely algebraic result: [Lev67, Lemma 5] say that given a short exact sequence $0 \to A \to B \to C \to 0$ of finitely generated Λ -modules the order of the middle module is the product of the orders of the outer modules. It follows from this discussion that $\Delta_K(t) = f(t) \cdot f(t^{-1})$ where $f(t) = \Delta_{\mathcal{D}}(t)$.

We now turn our attention to the main statement, namely that f(t) is in fact equal to the Alexander polynomial of the double $\mathcal{K}(\mathcal{D})$. To this end, we express the 4-sphere S^4 as a union of two 4-balls, $S^4 = D_1^4 \cup D_2^4$, and we denote by $\mathcal{D}_1 \subset D_1^4$ and $\mathcal{D}_2 \subset D_2^4$ two copies of the embedded ribbon disk with $\mathcal{K}(\mathcal{D}) = \mathcal{D}_1 \cup \mathcal{D}_2$. This leads to the decomposition $S^4 \setminus \nu \mathcal{K}(\mathcal{D}) = (D_1^4 \setminus \nu \mathcal{D}_1) \cup_{S^3 \setminus \nu \mathcal{K}} (D_2^4 \setminus \nu \mathcal{D}_2)$. We consider the corresponding Mayer–Vietoris sequence with Λ -coefficients:

$$H_1(S^3 \setminus \nu K; \Lambda) \to H_1(D_1^4 \setminus \nu \mathcal{D}_1; \Lambda) \oplus H_1(D_2^4 \setminus \nu \mathcal{D}_2; \Lambda) \to H_1(S^4 \setminus \nu \mathcal{K}(D); \Lambda) \to 0.$$

Since the inclusion induced maps $H_1(S^3 \setminus \nu K; \Lambda) \to H_1(D_i^4 \setminus \nu D_i; \Lambda)$ are the same as the inclusion induced epimorphism $H_1(S^3 \setminus \nu K; \Lambda) \to H_1(D^4 \setminus \nu D; \Lambda)$, we obtain from the above long exact sequence that $H_1(D^4 \setminus \nu D; \Lambda) \cong H_1(S^4 \setminus \nu \mathcal{K}(D); \Lambda)$. We set $f(t) := \Delta_{\mathcal{K}(\mathcal{D})}(t) = \operatorname{ord}(H_1(S^4 \setminus \nu \mathcal{K}(\mathcal{D}); \Lambda))$. It follows from the above discussion

We set $f(t) := \Delta_{\mathcal{K}(\mathcal{D})}(t) = \operatorname{ord}(H_1(S^4 \setminus \nu \mathcal{K}(\mathcal{D}); \Lambda))$. It follows from the above discussion that $\Delta_K(t) = \Delta_{\mathcal{D}}(t) \cdot \Delta_{\mathcal{D}}(t^{-1}) = f(t) \cdot f(t^{-1})$.

Yasuda proved the next theorem.

Theorem 3.2. [Yas18] Suppose \mathcal{K} is a ribbon 2-knot bounding a ribbon D^3 with r ribbon intersections. Then there exists a representative $f(t) = a_0 + a_1 t + \cdots + a_r t^r$ of the Alexander polynomial of \mathcal{K} such that

$$|a_i| \le \binom{r}{i}$$

for $0 \leq i \leq r$.

Proof of Theorem 1.3. Suppose K bounds a ribbon disk \mathcal{D} with r(K) = r ribbon intersections. Then the double $\mathcal{K}(\mathcal{D})$ is a ribbon 2-knot bounding a ribbon D^3 with r ribbon intersections. By Theorem 3.2, there exists a representative f(t) of the Alexander polynomial of $\mathcal{K}(\mathcal{D})$ whose coefficients satisfy the stated inequality, and by Lemma 3.1, we have $\Delta_K(t) = f(t) \cdot f(t^{-1})$, completing the proof.

Proof of Corollary 1.4. Suppose K bounds a ribbon disk \mathcal{D} with r(K) = n ribbon intersections. By Theorem 1.3, we can express $\Delta_K(t)$ as $f(t) \cdot f(t^{-1})$, where $f(t) = a_0 + a_1 t + \cdots + a_r t^r$ and $|a_i| \leq {r \choose i}$ for all *i*. Observe that det $(K) = |\Delta_K(-1)| = |f(-1)|^2$. Now, we compute

$$|f(-1)| \le |a_0| + |a_1| + \dots + |a_r| \le \binom{r}{0} + \binom{r}{1} + \dots + \binom{r}{r} = 2^r.$$

However, since det(K) is odd, |f(-1)| is also odd, and so $|f(-1)| \le 2^r - 1$, completing the proof.

4. RIBBON CODES AND ALEXANDER POLYNOMIALS

In this section, we develop new machinery to better understand the possible Alexander polynomials of ribbon knots. To each ribbon disk, we will associate a tree with marked and labeled edges, called a ribbon code. Formally, a *ribbon code* is a tree Γ with *n* vertices v_1, \ldots, v_n , such that the union of the interiors of the edges in Γ contains a finite number of distinguished points μ_1, \ldots, μ_r , called *markings*, with each marking μ_ℓ labeled with an integer in the set $\{\pm 1, \ldots, \pm n\}$.

Recall the definition of a disk-band presentation (D, B) for a ribbon disk \mathcal{D} from Section 2. Here we will also assume that a disk-band presentation is oriented, so that each disk in Dand each band in B has a positive normal direction that agrees with the positive normal direction for the ribbon disk \mathcal{D} . Suppose (D, B) is an oriented disk-band presentation, with the disks in D labeled D_1, \ldots, D_n and the bands in B labeled B_1, \ldots, B_{n-1} . Construct a graph Γ from (D, B) by associating a vertex v_i to each disk D_i and connecting two vertices v_{i_1} and v_{i_2} with an edge e_j if the corresponding band B_j has its two opposite boundary edges in the disks D_{i_1} and D_{i_2} . Note that the homotopy type of Γ is the same as that of \mathcal{D} , and so Γ is a tree.

As we follow the band B_j from D_{i_1} to D_{i_2} , we add markings to the edge e_j corresponding to the ribbon intersections of B_j with the disks in D. If a marking μ_{ℓ} corresponds to a ribbon intersection of B_j with the disk D_k , we label the marking $\pm k$, with the sign decided as follows: Each marking has a *local direction*, an arrow which points toward the component of $\Gamma \setminus \mu_{\ell}$ containing the vertex v_k associated with D_k , and this induces a local direction of the band B_j at the ribbon intersection with D_k . If the local direction on B_j agrees with the positive normal orientation of D_k at the ribbon intersection, μ_{ℓ} is labeled +k. Otherwise, the local direction of B_j disagrees with the orientation of D_k , and μ_{ℓ} is labeled -k. If (D, B) is a disk-band presentation for a disk \mathcal{D} with r ribbon intersections, and if Γ is the corresponding ribbon code, Γ contains a total of r markings.

4.1. Some guiding examples. In Figure 8, we see disk-band presentations for the Stevedore knot 6_1 (at left) and the square knot $3_1 \# \overline{3_1}$ at right, along with their corresponding ribbon codes. We have included the local direction at the markings for reference, but the reader should note that this information is redundant, since the local directions are determined uniquely by the labelings.

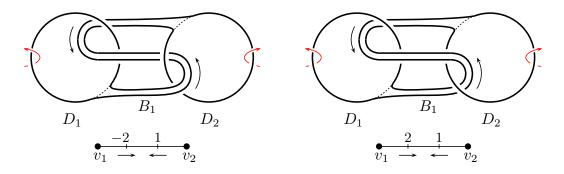


FIGURE 8. Ribbon codes induced by disk-band presentations for $3_1 \# \overline{3_1}$ (left) and 6_1 (right).

In Figure 9, we see two disk-band presentations for two different knots that induce the same ribbon code. In particular, the ribbon code is not affected by any homotopy of the bands supported outside of a small neighborhood of the interior of the disks D. While such a homotopy does not change the combinatorics of the ribbon intersections, we are allowed to pass bands through each other, tie a local knot in a band, add full twists to a band, and change the cyclic ordering along which multiple bands attach to a given disk.

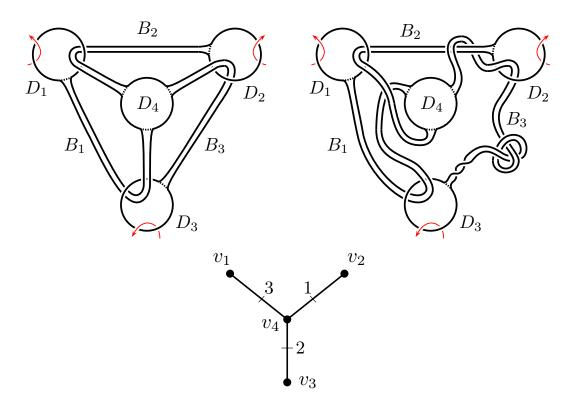


FIGURE 9. Two disk-band presentations for different knots that induce the same ribbon code

Remark 4.1. Although adding or deleting a full twist from a band does not change the corresponding ribbon code, adding a half twist can alter the code significantly, due to the

requirement that the disks and bands be consistently oriented. If a band is modified by a half-twist, then the normal direction of one of the disks attached to the band must also be changed, along with the normal direction of the bands attached to that disk, and so on.

We say that two ribbon codes Γ and Γ' are *isomorphic* if there is a isomorphism $\varphi : \Gamma \to \Gamma'$ of the underlying graphs that induces an isomorphism of the markings in the following sense: Let $\{v_1, \ldots, v_n\}$ and $\{v'_1, \ldots, v'_n\}$ denote the vertex sets of Γ and Γ' , respectively. Then φ induces a permutation $\sigma \in S_n$ by the rule $\sigma(i)$ satisfies $v'_{\sigma(i)} = \varphi(v_i)$. We also require φ induces a bijection between the markings of Γ and Γ' , and if a marking μ_ℓ is labeled $\pm i$, then the marking $\varphi(\mu_\ell)$ is labelled $\pm \sigma(i)$.

The proof of the next lemma is straightforward.

Lemma 4.2. For any fixed n, r > 0, there are finitely many possible ribbon codes with n vertices and r markings (up to isomorphism).

4.2. Alexander polynomials from ribbon codes. What is perhaps less obvious is the next lemma, which we will use to show that the Alexander polynomial of a ribbon knot K can be computed directly from its ribbon code. To this end, suppose that Γ is a ribbon code with r markings μ_1, \ldots, μ_r , and for each marking μ_ℓ , let $\operatorname{sgn}(\mu_\ell) = \pm 1$ denote the sign of its label. In addition, define $\gamma_\ell \subset \Gamma$ to be the unique path in Γ from the vertex v_i to the marking μ_ℓ . Finally, define the ℓ -th marking function $g_\ell : \{1, \ldots, r\} \setminus \{\ell\} \to \{-1, 0, 1\}$ by

 $g_{\ell}(m) = \begin{cases} \operatorname{sgn}(\mu_m) & \text{if } \mu_m \in \gamma_{\ell} \text{ and the local direction at } \mu_m \text{ agrees with the direction of } \gamma_{\ell} \\ -\operatorname{sgn}(\mu_m) & \text{if } \mu_m \in \gamma_{\ell}, \text{ the local direction at } \mu_m \text{ disagrees with the direction of } \gamma_{\ell} \\ 0 & \text{if } \mu_m \notin \gamma_{\ell}. \end{cases}$

Proposition 4.3. Suppose that K bounds a ribbon disk \mathcal{D} with r ribbon intersections and ribbon code Γ . Then K admits a $2r \times 2r$ block Seifert matrix A of the form

$$A = \begin{bmatrix} 0 & X \\ Y & Z \end{bmatrix}$$

such that the blocks X and Y are uniquely determined by Γ . In particular, the entries $x_{m\ell}$ of X and $y_{m\ell}$ of Y are determined by the following rules:

(1) If $m \neq \ell$, then $x_{m\ell} = y_{\ell m} = g_{\ell}(m)$.

(2) If $sgn(\mu_{\ell}) = 1$, then $x_{\ell\ell} = 0$ and $y_{\ell\ell} = -1$.

(3) If $sgn(\mu_{\ell}) = -1$, then $x_{\ell\ell} = 1$ and $y_{\ell\ell} = 0$.

As a consequence, $X - Y^T = Id_r$.

Proof. Suppose (D, B) is a disk-band presentation for a ribbon disk \mathcal{D} bounded by K that gives rise to a ribbon code Γ , where \mathcal{D} has r ribbon intersections. Let F be the Seifert surface obtained by smoothing the ribbon intersections of \mathcal{D} as in the proof of Lemma 2.3. We will construct a basis for $H_1(F)$ in order to find a Seifert matrix A.

Each ribbon intersection in \mathcal{D} corresponds to two arcs a_{ℓ} and a'_{ℓ} in \mathcal{D} , where a'_{ℓ} is properly embedded and a_{ℓ} is embedded in $int(\mathcal{D})$. Let N_i denote a regular neighborhood of a_{ℓ} in \mathcal{D} , and let α_{ℓ} denote ∂N_{ℓ} , oriented counterclockwise with respect to the normal direction of \mathcal{D} . In addition, let A_{ℓ} be the annulus in F whose boundary consists of α_{ℓ} and another curve made up of two arcs in K and two arcs in int(F), as shown in Figure 10. By construction, we have

$$F = \mathcal{D} \setminus \left(\bigcup N_{\ell} \cup \bigcup a_{\ell}' \right) \cup \bigcup A_{\ell}.$$

In this way, we can view the α_{ℓ} curves in both \mathcal{D} and in F, yielding half of the curves in our basis of $H_1(F)$. Since the disks N_i are pairwise disjoint, $lk(\alpha_{\ell}, \alpha_m^+) = 0$ for all ℓ and m, and so the upper left block of A is the zero block.

As above, we denote the r markings of Γ by μ_1, \ldots, μ_r , where μ_ℓ is associated to the ribbon intersection between a disk D_i and a band B_j yielding arcs a_ℓ and a'_ℓ in \mathcal{D} . Let b_ℓ be an embedded path in \mathcal{D} from a_ℓ to a'_ℓ , chosen so that b_ℓ avoids all other arcs of the form a_m and crosses a'_m at most once for $m \neq \ell$. Then b_ℓ corresponds to the path γ_ℓ in the tree Γ from the vertex v_i (associated to the disk D_i) to the marking μ_ℓ , and the arcs a'_m that b_ℓ crosses correspond to the markings μ_m contained in γ_ℓ . Construct β_ℓ in F by starting with the arc $b_\ell \setminus (\bigcup N_\ell \cup \bigcup a'_\ell)$ and connecting the endpoints in the annulus with an arc in A_ℓ , as in Figures 10 and 11. By construction, $|\alpha_\ell \cap \beta_m| = \delta_{\ell m}$, and so $\{\alpha_1, \ldots, \alpha_r, \beta_1, \ldots, \beta_r\}$ is a basis for $H_1(F)$.

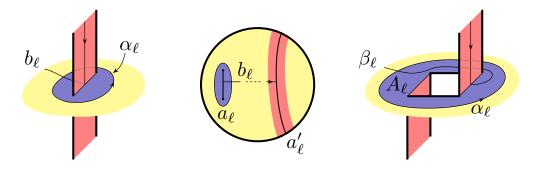


FIGURE 10. The interaction of α_{ℓ} and β_{ℓ} when $\operatorname{sgn}(\mu_{\ell}) = 1$

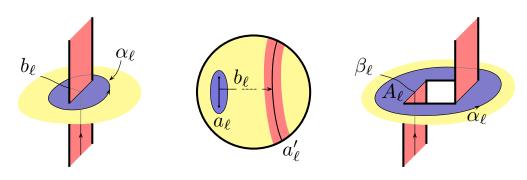


FIGURE 11. The interaction of α_{ℓ} and β_{ℓ} when $\operatorname{sgn}(\mu_{\ell}) = -1$

We can use Figures 10 and 11 to compute $lk(\alpha_{\ell}, \beta_{\ell}^{+})$ and $lk(\beta_{\ell}, \alpha_{\ell}^{+})$. The case in which $sgn(\mu_{\ell}) = 1$ is shown in Figure 10; we can verify

$$\operatorname{lk}(\alpha_{\ell}, \beta_{\ell}^{+}) = 0 \quad \text{and} \quad \operatorname{lk}(\beta_{\ell}, \alpha_{\ell}^{+}) = -1.$$

The case in which $sgn(\mu_{\ell}) = -1$ is shown in Figure 11; we have

$$\operatorname{lk}(\alpha_{\ell}, \beta_{\ell}^{+}) = 1$$
 and $\operatorname{lk}(\beta_{\ell}, \alpha_{\ell}^{+}) = 0$.

For $m \neq \ell$, we have that $lk(\alpha_m, \beta_\ell^+) = lk(\beta_\ell, \alpha_m^+) \neq 0$ if and only if β_ℓ passes through the disk N_m , as in Figure 12. These intersections correspond precisely with the markings contained in the path γ_{ℓ} . Any such marking μ_m corresponds to the ribbon intersection giving rise to N_m and α_m , and we can see that

$$\operatorname{lk}(\alpha_m, \beta_\ell^+) = \operatorname{lk}(\beta_\ell, \alpha_m^+) = \pm 1,$$

depending on whether the direction of b_{ℓ} and the normal direction at a'_m agree (+1) or disagree (-1). Note that $\operatorname{sgn}(\mu_{\ell})$ indicates whether the local direction at a_m agrees or disagrees with the normal direction at a'_m . Thus, $\operatorname{lk}(\alpha_m, \beta_{\ell}^+) = \operatorname{lk}(\beta_{\ell}, \alpha_m^+) = 1$ precisely when the direction of γ_{ℓ} agrees with the local direction at μ_{ℓ} and $\operatorname{sgn}(\mu_{\ell}) = 1$ or when the direction of γ_{ℓ} disagrees with the local direction at μ_{ℓ} and $\operatorname{sgn}(\mu_{\ell}) = -1$. Conversely, $\operatorname{lk}(\alpha_m, \beta_{\ell}^+) = \operatorname{lk}(\beta_{\ell}, \alpha_m^+) = -1$ precisely when the direction of γ_{ℓ} agrees with the local direction at μ_{ℓ} and $\operatorname{sgn}(\mu_{\ell}) = -1$ or when the direction of γ_{ℓ} disagrees with the local direction at μ_{ℓ} and $\operatorname{sgn}(\mu_{\ell}) = 1$. Succinctly,

$$\operatorname{lk}(\alpha_m, \beta_\ell^+) = \operatorname{lk}(\beta_\ell, \alpha_m^+) = g_\ell(m).$$

Noting that the (m, ℓ) -th entry of the matrix $X - Y^T$ is given by $lk(\alpha_m, \beta_\ell^+) - lk(\beta_\ell, \alpha_m^+)$, we have $X - Y^T = Id_r$, completing the proof.

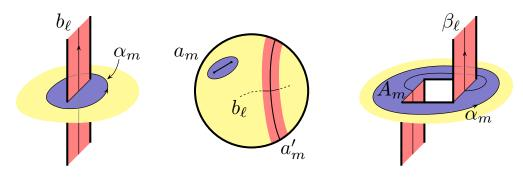


FIGURE 12. The interaction of α_m and β_ℓ when the direction of b_ℓ agrees with the normal direction at a_m

Remark 4.4. The ribbon code does not determine the block Z in Proposition 4.3 above. This block, whose entries are of the form $lk(\beta_m, \beta_\ell^+)$, is determined by the homotopy type and twisting of the bands B away from a neighborhood of the ribbon intersections. Indeed, although the X and Y blocks are the same in the Seifert matrices produced by the examples shown in Figure 9, the Z blocks are quite different.

As a corollary, we obtain

Corollary 4.5. If K and K' are two ribbon knots with ribbon disks giving rise to isomorphic ribbon codes, then $\Delta_K = \Delta_{K'}$.

Proof. Since K and K' induce the same ribbon code, it follows from Proposition 4.3 that K and K' admit Seifert matrices A and A', respectively, of the form

$$A = \begin{bmatrix} 0 & X \\ Y & Z \end{bmatrix} \quad \text{and} \quad A' = \begin{bmatrix} 0 & X' \\ Y' & Z' \end{bmatrix}.$$

We compute

$$\Delta_K(t) = \det(A - tA^T) = \begin{vmatrix} 0 & X - tY^T \\ Y - tX^T & Z \end{vmatrix}$$

Since 0 commutes with $Y - tX^T$, it follows from elementary linear algebra that

$$\begin{vmatrix} 0 & X - tY^T \\ Y - tX^T & Z \end{vmatrix} = \det(0 \cdot Z - (X - tY^T) \cdot (Y - tX^T)) = \det((X - tY^T)(Y - tX^T)).$$

An identical calculation shows that

$$\Delta_{K'}(t) = \det((X - tY^T)(Y - tX^T)).$$

Another nice application of Proposition 4.3 helps us understand knots with similar but non-identical ribbon codes. Although this is not relevant to our later analysis, it may be of independent interest for the future study of ribbon codes.

Corollary 4.6. Suppose ribbon knots K and K' bound disks with ribbon codes that are identical except for the sign of a single marking. Then det(K) = det(K').

Proof. Suppose that K bounds a disk giving rise to Γ and K' bounds a disk giving rise to Γ' , where Γ and Γ' are identical except for corresponding markings μ_m and μ'_m , which are labeled +i in Γ and -i in Γ' for some $i \geq 1$. Then K and K' admit block Seifert matrices A and A', respectively, of the form

$$A = \begin{bmatrix} 0 & X \\ Y & Z \end{bmatrix} \quad \text{and} \quad A' = \begin{bmatrix} 0 & X \\ Y & Z' \end{bmatrix}$$

by Proposition 4.3, where $Y^T = X - \mathrm{Id}_r$ and $(Y')^T = X' - \mathrm{Id}_r$. It follows that

$$\det(K) = \Delta_K(-1) = \det((X + Y^T)(Y + X^T)) = (\det(X + Y^T))^2.$$

Similarly, $\det(K') = (\det(X' + (Y')^T))^2$. We prove the corollary by comparing the values of $x_{ij} + y_{ji}$ and $x'_{ij} + y'_{ji}$.

Let g_{ℓ} and g'_{ℓ} denote the marking functions corresponding to Γ and Γ' , respectively. Now, observe that the only entries of the matrices $X + Y^T$ and $X' + (Y')^T$ that depend on $\operatorname{sgn}(\mu_m)$ and $\operatorname{sgn}(\mu'_m)$ are the entries $x_{\ell m} + y_{m\ell}$ and $x'_{\ell m} + y'_{m\ell}$, so that $X + Y^T$ and $X' + (Y')^T$ are identical outside of their *m*th columns. Moreover, the local directions at μ_m and μ'_m are independent of their sign, and so for any $\ell \neq m$, there are three possibilities:

(1) $g_{\ell}(m) = \operatorname{sgn}(\mu_m)$ and $g'_{\ell}(m) = \operatorname{sgn}(\mu'_m) = -\operatorname{sgn}(\mu_m)$,

(2)
$$g_{\ell}(m) = -\text{sgn}(\mu_m)$$
 and $g'_{\ell}(m) = -\text{sgn}(\mu'_m) = \text{sgn}(\mu_m)$, or

(3) $g_{\ell}(m) = g'_{\ell}(m) = 0.$

In each of the three cases, we have $x'_{\ell m} = y'_{m\ell} = -x_{\ell m} = -y_{\ell m}$, and thus $x'_{\ell m} + y'_{m\ell} = -(x_{\ell m} + y_{m\ell})$ whenever $\ell \neq m$. On the other hand, if $\operatorname{sgn}(\mu_m) = 1$, then $x_{\ell\ell} = 0$ and $y_{\ell\ell} = -1$, and $\operatorname{sgn}(\mu'_m) = -1$, so that $x'_{\ell\ell} = 1$ and $y'_{\ell\ell} = 0$. Otherwise, $\operatorname{sgn}(\mu_m) = -1$, so that $x_{\ell\ell} = 1$ and $y_{\ell\ell} = 0$, and $\operatorname{sgn}(\mu'_m) = 1$, so that $x'_{\ell\ell} = 0$ and $y'_{\ell\ell} = -1$. In either case, we again get $x'_{\ell\ell} + y'_{\ell\ell} = -(x_{\ell\ell} + y_{\ell\ell})$. We conclude that the matrices $X + Y^T$ and $X' + (Y')^T$ are identical except that the *m*th column of $X' + (Y')^T$ has entries opposite the *m*th column of $X + Y^T$, and therefore $\det(X' + (Y')^T) = -\det(X + Y^T)$, completing the proof. \Box

Remark 4.7. Eisermann noted in Remark 5.21 of [Eis09] so-called *band crossing changes* do not have any effect on the Alexander polynomial, using an argument similar to the one here. Other authors have also examined and discussed these ideas. In [KSTI21], the authors also analyzed the Seifert surfaces and matrices arising from ribbon disks so that they could obstruct knots from being *simple-ribbon knots* using Alexander polynomials. Their analysis is similar to that appearing in the proof of Proposition 4.3. In [Bai21], the author used

"ribbon diagrams" and "ribbon graphs" to compute Alexander polynomials. The work in that paper is also similar (but not identical) to the proof of Proposition 4.3.

5. Classifying low-complexity ribbon codes and Alexander polynomials

In this section, we use ribbon codes to classify possible Alexander polynomials for ribbon knots K with small ribbon numbers, which we will use in Section 6 to tabulate ribbon numbers for knots with 11 or fewer crossings.

5.1. Simplification of ribbon codes. In order to determine all possible low-complexity ribbon codes, we will use several tools to reduce certain configurations to simpler ones. We define the *fusion number* $\mathcal{F}(\Gamma)$ of a ribbon code Γ to be the number of edges in the graph Γ and the *ribbon number* $r(\Gamma)$ to be the number of markings (noting that these quantities coincide with the corresponding complexities of the ribbon disks they represent). Additionally, by Corollary 4.5, a ribbon code uniquely determines an Alexander polynomial, and so we let $\Delta_{\Gamma}(t)$ or simply Δ_{Γ} denote the Alexander polynomial determined by the ribbon code Γ . For simplicity, we also use Δ_K instead of $\Delta_K(t)$ in this section. The next five lemmas provide parameters which will allow us to narrow our search for possible Alexander polynomials.

Lemma 5.1. Suppose Γ is a ribbon code such that an edge of Γ contains no markings. Then there is a ribbon code Γ' such that $\Delta_{\Gamma'} = \Delta_{\Gamma}$, $\mathcal{F}(\Gamma') < \mathcal{F}(\Gamma)$, and $r(\Gamma') = r(\Gamma)$.

Proof. Let (D, B) be a disk-band presentation for a ribbon disk \mathcal{D} giving rise to the ribbon code Γ , where $D = \{D_1, \ldots, D_n\}$ and $B = \{B_1, \ldots, B_{n-1}\}$. Possibly after reindexing, suppose that the band B_{n-1} corresponds to the edge e in Γ with no markings, and B_{n-1} is attached to disks D_{n-1} and D_n . Since e contains no markings, the interior of B_{n-1} is disjoint from D. Let $D'_{n-1} = D_{n-1} \cup B_{n-1} \cup D_n$. Then $D' = \{D_1, \ldots, D_{n-2}, D'_{n-1}\}$ is a collection of embedded disks. If in addition we let $B' = \{B_1, \ldots, B_{n-2}\}$, we have that (D', B') is a disk-band presentation for a ribbon disk \mathcal{D}' such that $\partial \mathcal{D}' = \partial \mathcal{D}$, $\mathcal{F}(\mathcal{D}') < \mathcal{F}(\mathcal{D})$, and $r(\mathcal{D}') = r(\mathcal{D}')$. We conclude that the ribbon code Γ' for \mathcal{D}' satisfies $\Delta_{\Gamma'}(t) = \Delta_{\Gamma}(t)$ and $\mathcal{F}(\Gamma') < \mathcal{F}(\Gamma)$, as desired. \Box

Lemma 5.2. Suppose Γ is a ribbon code such that an edge of Γ contains consecutive markings with labels *i* and -i. Then there is a ribbon code Γ' such that $\Delta_{\Gamma'} = \Delta_{\Gamma}$ and $r(\Gamma') < r(\Gamma)$.

Proof. Suppose e_j is an edge of Γ with consecutive markings labeled i and -i. We can use Γ to construct a disk-band presentation (D, B) for a ribbon disk \mathcal{D} such that \mathcal{D} gives rise to Γ , and such that the band B_j corresponding to e_j passes through the disk D_i in opposite directions as shown at left in Figure 13. In particular, we arrange the construction so that there is an embedded disk E whose boundary is the endpoint union of an arc in B_j and an arc in D_i . We can use the disk E to build an isotopy of the band B_j that removes the two opposite ribbon intersections, yielding a ribbon disk \mathcal{D}' such that $\partial \mathcal{D}'$ is isotopic to $\partial \mathcal{D}$ and $r(\mathcal{D}') < r(\mathcal{D})$. Thus, the ribbon code Γ' for \mathcal{D}' satisfies $\Delta_{\Gamma'} = \Delta_{\Gamma}$ and $r(\Gamma') < r(\Gamma)$, as desired.

Lemma 5.3. Suppose Γ is a ribbon code such that an edge incident to a vertex v_i has $\pm i$ as its marking closest to v_i . Then there is a ribbon code Γ' such that $\Delta_{\Gamma'} = \Delta_{\Gamma}$ and $r(\Gamma') < r(\Gamma)$.



FIGURE 13. The local pictures described in Lemmas 5.2 and 5.3

Proof. Suppose e_j is an edge of Γ incident to a vertex v_i and the marking in e_j closest to v_i is $\pm i$. We can use Γ to construct a disk-band presentation (D, B) for a ribbon disk \mathcal{D} such that \mathcal{D} gives rise to Γ , and such that the band B_j corresponding to e_j is attached the disk D_i corresponding to the vertex v_i immediately passes through D_i as shown at right in Figure 13. In particular, we arrange the construction so that there is an embedded disk E whose boundary is the endpoint union of an arc in B_j and arc in D_i and such that $E \cap \mathcal{D} = \partial E$. We can use the disk E to build an isotopy of the band B_j that removes the ribbon intersection, yielding a ribbon disk \mathcal{D}' such that $\partial \mathcal{D}'$ is isotopic to $\partial \mathcal{D}$ and $r(\mathcal{D}') < r(\mathcal{D})$. As above, the corresponding ribbon code Γ' for \mathcal{D}' satisfies $\Delta_{\Gamma'} = \Delta_{\Gamma}$ and $r(\Gamma') < r(\Gamma)$.

Remark 5.4. Note that Lemmas 5.2 and 5.3 imply that there exist disks \mathcal{D} associated to ribbon codes satisfying the hypotheses of the lemmas such that \mathcal{D} can be simplified, but this is not necessarily the case *for all* disks corresponding to these ribbon codes. Indeed, the Kinoshita-Terasaka knot $11n_{42}$ shown in Figure 14 (adapted from Figure 2.7 of [CKS04]) bounds a disk \mathcal{D} satisfying the hypotheses of Lemma 5.3; nevertheless $r(11n_{42}) = 3$ by [Miz06] and so the ribbon number of this particular \mathcal{D} cannot be reduced, even though the corresponding ribbon code can be simplified.




FIGURE 14. A disk-band presentation for the Kinoshita-Terasaka knot $11n_{42}$

Lemma 5.5. Suppose Γ is a ribbon code containing a vertex v_i of valence one such that Γ contains no marking labeled $\pm i$. Then there is a ribbon code Γ' such that $\Delta_{\Gamma'}(t) = \Delta_{\Gamma}(t)$, $\mathcal{F}(\Gamma') < \mathcal{F}(\Gamma)$, and $r(\Gamma') \leq r(\Gamma)$.

Proof. After relabeling if necessary, suppose that e_{n-1} is the only edge incident to v_n in Γ , and that Γ contains no marking labeled $\pm n$. As above, we can use Γ to construct a diskband presentation (D, B) for a ribbon disk \mathcal{D} giving rise to Γ , where $D = \{D_1, \ldots, D_n\}$, $B = \{B_1, \ldots, B_{n-1}\}, D_n$ corresponds to v_n , and B_{n-1} corresponds to e_{n-1} . Let $D' = \{D_1, \ldots, D_{n-1}\}$ and $B' = \{B_1, \ldots, B_{n-2}\}$. Then (D', B') is a disk-band presentation for a ribbon disk \mathcal{D}' . In addition, since Γ contains no marking labeled $\pm n$, it follows that no band in B meets the disk D_n in its interior. Thus, $B_{n-1} \cup D_n$ is an embedded disk which is disjoint from the bands in B', and we can construct an isotopy of $\partial \mathcal{D}$ across this disk which pushes one arc of $\partial(B_{n-1} \cup D_n)$ to the arc of $\partial(\bigcup D')$ along which the other end of B_{n-1} is attached. It follows that $\partial \mathcal{D}'$ and $\partial \mathcal{D}$ are isotopic knots.

In addition, \mathcal{D}' has $k \geq 0$ fewer ribbon intersections than \mathcal{D} , where k is the number of markings contained on the edge e_{n-1} . Hence the ribbon code Γ' for \mathcal{D}' satisfies $\Delta_{\Gamma'} = \Delta_{\Gamma}$, $\mathcal{F}(\Gamma') < \mathcal{F}(\Gamma)$, and $r(\Gamma') \leq r(\Gamma)$, as desired.

Lemma 5.6. Suppose Γ is a ribbon code containing a vertex v_i of valence two such that Γ contains no marking labeled $\pm i$. Then there is a ribbon code Γ' such that $\Delta_{\Gamma'} = \Delta_{\Gamma}$, $\mathcal{F}(\Gamma') < \mathcal{F}(\Gamma)$, and $r(\Gamma') = r(\Gamma)$.

Proof. After relabeling if necessary, suppose e_{n-2} and e_{n-1} are the only edges incident to the vertex v_n , and no edge in Γ contains a marking labeled $\pm n$. Use Γ to construct a diskband presentation (D, B) for a ribbon disk \mathcal{D} giving rise to Γ , where $D = \{D_1, \ldots, D_n\}$ and $B = \{B_1, \ldots, B_{n-1}\}$, with indices corresponding as above. Since the marking $\pm n$ does not appear in Γ , none of the bands in B meet D_n in its interior. Thus, if we let $B'_{n-2} = B_{n-2} \cup D_n \cup B_{n-1}$, we have that B'_{n-2} is disjoint from the other bands in B and shares two boundary arcs with arcs in $\partial(\bigcup D)$, so we can view B'_{n-2} as a new band. Letting $D' = \{D_1, \ldots, D_{n-1}\}$ and $B' = \{B_1, \ldots, B_{n-3}, B'_{n-2}\}$, we have that (D', B') is another disk-band presentation for the same ribbon disk \mathcal{D} . Therefore, the corresponding ribbon code Γ' satisfies $\Delta_{\Gamma'} = \Delta_{\Gamma}$, $\mathcal{F}(\Gamma') < \mathcal{F}(\Gamma)$, and $r(\Gamma') = r(\Gamma)$.

Remark 5.7. The conclusions of Lemmas 5.5 and 5.6 do *not* hold for vertices of Γ of valence three or greater. For example, the ribbon code Γ shown in Figure 9 has no marking labeled ± 4 corresponding to the vertex v_4 of valence three, but Γ admits no obvious simplification. This is not relevant to what follows, but we note that in this case, we can make a new ribbon code Γ' such that $\mathcal{F}(\Gamma') < \mathcal{F}(\Gamma)$ but such that $r(\Gamma') > r(\Gamma)$, similar to the process shown in Figure 7.

The next lemma also helps to cut down the number of cases we consider in our analysis.

Lemma 5.8. Suppose Γ and Γ' are ribbon codes with isomorphic underlying graphs but such that every label of Γ' is opposite that of Γ . Then $\Delta_{\Gamma} = \Delta_{\Gamma'}$.

Proof. In this case, we can use Γ and Γ' to construct ribbon disks \mathcal{D} and \mathcal{D}' , respectively, such that $\partial \mathcal{D}' = \overline{\partial \mathcal{D}}$. As mirror images have identical Alexander polynomials, the statement follows immediately.

Guided by the hypotheses of the above lemmas, we call a ribbon code Γ *irreducible* if

- (1) Every edge of Γ contains at least one marking,
- (2) No edge contains consecutive markings labeled i and -i,
- (3) No marking closest to a vertex has the same label as that vertex, and

(4) Every vertex of valence one or two appears at least once as the label of some marking. Otherwise Γ is called *reducible*.

Proposition 5.9. For any reducible ribbon code Γ , there exists an irreducible ribbon code Γ' such that $r(\Gamma') \leq r(\Gamma)$ and $\Delta_{\Gamma'} = \Delta_{\Gamma}$.

Proof. If Γ is reducible, we may apply Lemma 5.1, 5.2, 5.3, 5.5, or 5.6 to produce the desired Γ' .

We have one final lemma that will aid in our search.

Lemma 5.10. If Γ is an irreducible ribbon code, then

$$\mathcal{F}(\Gamma) \le r(\Gamma).$$

Proof. If $\mathcal{F}(\Gamma) > r(\Gamma)$, then Γ contains more edges than markings, so at least one edge does not contain a marking, and Γ is reducible.

5.2. Enumerating possible Alexander polynomials for r = 2 and r = 3. For the remainder, we set the convention that (unless otherwise specified) our ribbon disks are oriented with the normal direction pointing out of the paper, as in Figures 8 and 9, and so we omit the red normal vector in the figures below. For any nonnegative integer r, define \mathfrak{R}_r to be the set of all possible Alexander polynomials of knots K such that $r(K) \leq r$. By definition, we have $\mathfrak{R}_0 \subset \mathfrak{R}_1 \subset \mathfrak{R}_2 \subset \ldots$, and by Theorem 1.3, we know \mathfrak{R}_r is finite. Additionally, $\mathfrak{R}_0 = \mathfrak{R}_1 = \{1\}$ (see Remark 2.6).

Proposition 5.11. $\Re_2 = \{1, \Delta_{3_1 \# \overline{3_1}}, \Delta_{6_1}\}.$

Proof. Suppose that Γ satisfies $r(\Gamma) = 2$. By Proposition 5.9, we can suppose without loss of generality that Γ is irreducible, in which case Lemma 5.10 implies that $\mathcal{F}(\Gamma) \leq 2$. If $\mathcal{F}(\Gamma) = 2$, then Γ has three vertices of valence one or two but only two markings, so that at least one of these vertices does not appear as a label and Γ is reducible. It follows that $\mathcal{F}(\Gamma) = 1$, so that Γ has a two vertices v_1 and v_2 and a single edge e_1 from v_1 to v_2 . Additionally, e_1 contains two marking μ_1 and μ_2 , in order. Since Γ is irreducible, it follows that the corresponding markings satisfy $x_1 = \pm 2$ and $x_2 = \pm 1$. By Lemma 5.8, we may suppose without loss of generality that $x_2 = 1$, leaving us with two possible ribbon codes Γ_1 (in which $x_1 = 2$) and Γ_2 (in which $x_1 = -2$). At right in Figure 8, we can see the ribbon code Γ_1 , which gives rise to the knot 6_1 , and at left in Figure 8, we see Γ_2 , yielding $3_1 \# \overline{3_1}$.

Proposition 5.12. $\Re_3 = \{1, \Delta_{3_1 \# \overline{3_1}}, \Delta_{6_1}, \Delta_{8_8}, \Delta_{8_9}, \Delta_{9_{27}}, \Delta_{9_{41}}, \Delta_{10_{137}}, \Delta_{10_{153}}, \Delta_{11n_{116}}\}.$

Proof. Suppose Γ satisfies $r(\Gamma) = 3$. By Proposition 5.9, we can suppose without loss of generality that Γ is irreducible, in which case Lemma 5.10 implies that $\mathcal{F}(\Gamma) \leq 3$, so that Γ has at most four vertices. We consider the cases $\mathcal{F}(\Gamma) = 1$, $\mathcal{F}(\Gamma) = 2$, and $\mathcal{F}(\Gamma) = 3$ separately.

First, suppose $\mathcal{F}(\Gamma) = 1$, so that Γ has two vertices v_1 and v_2 , a single edge e_1 from v_1 to v_2 , and three markings μ_1, μ_2, μ_3 in order with labels x_1, x_2, x_3 , respectively. Since Γ is irreducible, we have $x_1 = \pm 2$ and $x_3 = \pm 1$, and by Lemma 5.8, we may suppose that $x_3 = 1$. Again using irreducibility, the possible markings are $(x_1, x_2, x_3) = (\pm 2, 1, 1)$ or $(x_1, x_2, x_3) = (\pm 2, \pm 2, 1)$, but using a graph isomorphism, the marking $(x_1, x_2, x_3) = (-2, -2, 1)$ yields the same ribbon code as the marking (-2, 1, 1). Thus, we need only consider the cases $(x_1, x_2, x_3) = (\pm 2, 1, 1)$. In Figure 15, we see two ribbon disks which yield these two codes, and their boundaries are $11n_{116}$ (with r = 0) and 10_{153} , respectively.

Next, suppose $\mathcal{F}(\Gamma) = 2$, so that Γ has three vertices v_1 , v_2 , and v_3 and two edges e_1 (from v_1 to v_2) and e_2 (from v_2 to v_3). After applying an isomorphism if necessary, we may assume that e_1 contains two markings μ_1 and μ_2 (in order) and e_2 contains a single marking μ_3 . Moreover, since Γ is irreducible, the corresponding labels must satisfy $(x_1, x_2, x_3) = (\pm 2, \pm 3, \pm 1)$, since each marking is the closest marking to one or two of the vertices, and each label must appear exactly once. By Lemma 5.8, we may assume that $x_3 = 1$, and so the four possible labelings are $(x_1, x_2, x_3) = (\pm 2, \pm 3, 1)$. As shown in Figure 16, these ribbon codes are induced by ribbon disks whose boundaries are the knots 8_9 (with r = 0), 8_8 , 10_{137} , and 10_{129} , where $\Delta_{8_8} = \Delta_{10_{129}}$.

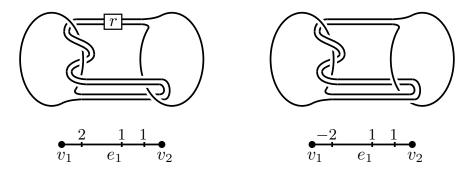


FIGURE 15. Disk-band presentations and corresponding ribbon codes for \mathcal{D} with $\partial \mathcal{D} = 11n_{116}$ (left, with r = 0) and 10_{153} (right).

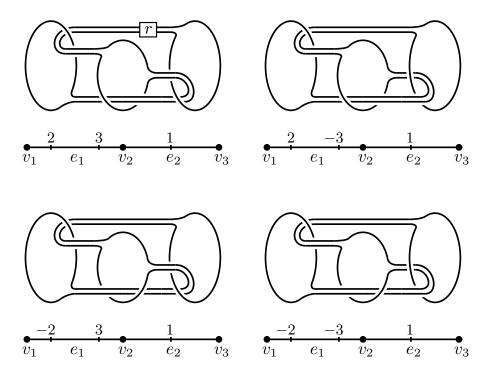


FIGURE 16. Disk-band presentations and corresponding ribbon codes for \mathcal{D} with $\partial \mathcal{D} = 8_9$ (top left, with r = 0), 8_8 (top right), 10_{137} (bottom left), and 10_{129} (bottom right).

Finally, suppose $\mathcal{F}(\Gamma) = 3$, so that Γ has four vertices v_1, v_2, v_3 , and v_4 . Since some vertex, say v_4 , does not appear as a marking, it must be the case that the valence of v_4 is at least three. It follows that the valence of v_4 is exactly three, and the other three vertices have valence one. Let e_1, e_2 , and e_3 be the edges of Γ , where e_i connects v_i and v_4 . Each edge e_i must contain one marking μ_i labeled x_i , where the label x_i is not equal to $\pm i$ by irreducibility. Up to isomorphism, the only possible labelings are $(x_1, x_2, x_3) = (\pm 3, \pm 1, \pm 2)$. Up to isomorphism and using Lemma 5.8, there are only two possibilities: Either all signs agree, so $(x_1, x_2, x_3) = (3, 1, 2)$, or one sign differs from the other two, so $(x_1, x_2, x_3) = (3, 1, -2)$. The two cases are shown at left and right in Figure 17, in which the ribbon disks have boundary 9_{41} (with r = 0) and 9_{27} (with r = s = t = 0), respectively. This exhausts all possibilities for Γ , completing the proof.

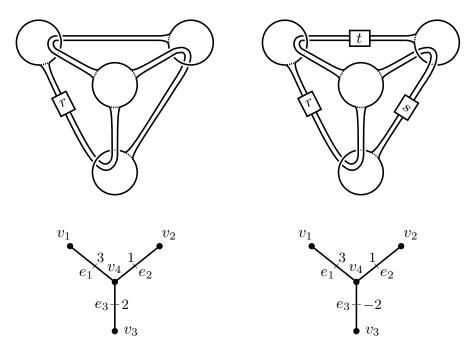


FIGURE 17. Disk-band presentations and corresponding ribbon codes for \mathcal{D} with $\partial \mathcal{D} = 9_{41}$ (left, with r = 0) and 9_{27} (right, with r = s = t = 0).

6. TABULATING RIBBON NUMBERS UP TO 11 CROSSINGS

In this section, we tabulate the ribbon numbers for ribbon knots in the knot table up to 11 crossings. Tables 1 and 2 include the knot name, Alexander polynomial, genus, determinant, ribbon number, and justification for the upper and lower bounds for the ribbon numbers. Except for the ribbon numbers, the data in the tables was retrieved from the KnotInfo database [LM24]. For succinctness, we list Δ_K as a tuple of coefficients, and we omit coefficients implied by the symmetry of Δ_k . For example, $\Delta_{6_1}(t) = 2t^{-1} - 5 + 2t$ is written as (2, -5) in the table.

One additional justification we need comes from a proposition of Mizuma and Tsutsumi and uses the *crosscap number* $\gamma(K)$ of K, the minimum nonorientable genus of a nonorientable surface bounded by K.

Proposition 6.1. [MT08] If K is a ribbon knot such that r(K) = 2, then either g(K) = 1 or $\gamma(K) \leq 2$.

For the upper bounds, we typically use a known disk-band presentation or a known symmetric union presentation in conjunction with Lemma 2.1. For instance, in the template at left in Figure 15, the box labeled r represents some number of full twists on two strands, and when r = -1, the corresponding knot is $11n_{49}$. In the template at top left in Figure 16, the box labeled r also represents full twists and when r = 1, the corresponding knot is $11n_{37}$. In the templates in Figure 17, boxes labeled r, s, and t also represent full twists. When r = -1 in the template at left, the corresponding knot is $11n_{83}$. In the template at right, when (r, s, t) = (-1, 0, 0), (0, -1, 0), or (0, 0, 1), the corresponding knots are $11n_{21}$, $11n_4$, or $11n_{172}$, respectively.

In Tables 1 and 2, the justification [Lam00] refers to the symmetric union presentations depicted in Figure 16 of that paper. The justification [EL07] refers to Figure 3 (for the knot 10_{87}) and Figure 4 (for the other knots in the table). The justification [Lam21] refers to Table 2 (for the knots $11n_{67}$, $11n_{73}$, $11n_{74}$, and $11n_{97}$), Table 3 (for the knots 10_{99} , $11a_{58}$, $11a_{103}$, $11a_{165}$, $11a_{201}$, $3_1\#8_{10}$, $3_1\#8_{11}$), or the Appendix (for the other knots in the table). For the knots for which we have not determined the exact ribbon number, we give multiple possibilities.

For the lower bound on the ribbon number of $K \in \{11n_{42}, 11n_{67}, 11n_{74}, 11n_{97}\}$, we used KnotInfo [LM24] to verify that $\gamma(K) > 2$, and so Proposition 6.1 can be applied (note, however, that we cited [Miz06] for $11n_{42}$, since historically that result appeared before Proposition 6.1). The upper bounds for 10_{42} , 10_{75} , 10_{87} , and $11n_{39}$ use the ribbon disks shown in Figure 18, and the upper bounds for $11a_{28}$, $11a_{35}$, $11a_{36}$, $11a_{87}$, $11a_{96}$, $11a_{115}$, $11a_{169}$, and $11a_{316}$ are shown in Figure 19.

K	Δ_K	$\det(K)$	g(K)	r(K)	lower	upper
01	(1)	1	0	0		
6_{1}	(2, -5)	9	1	2	Rmk. 2.6	Fig. 15
$\overline{3_1 \# \overline{3_1}}$	(1, -2, 3)	9	2	2	Prop. 2.9	Prop. 2.9
88	(2, -6, 9)	25	2	3	Prop. 5.11	Fig. 16
8_9	(1, -3, 5, -7)	25	2	3	Prop. 5.11	Fig. 16
820	(1, -2, 3)	9	2	2	Rmk. 2.6	[Lam00]
$4_1 \# \overline{4_1}$	(1, -6, 11)	25	2	3	Prop. 5.11	Lem. 2.1
9 ₂₇	(1, -5, 11, -15)	49	3	3	Lem. 2.3	Fig. 17
9_{41}	(3, -12, 19)	49	2	3	Prop. 5.11	Fig. 9
9_{46}	(2, -5)	9	1	2	Rmk. 2.6	[Lam00]
10_{3}	(6, -13)	25	1	4	Prop. 5.12	[Lam00]
10_{22}	(2, -6, 10, -13)	49	3	4	Prop. 5.12	[Lam00]
10_{35}	(2, -12, 21)	49	2	4	Prop. 5.12	[Lam00]
10_{42}	(1, -7, 19, -27)	81	3	4	Prop. 5.12	Fig. 18
10_{48}	(1, -3, 6, -9, 11)	49	4	4	Lem. 2.3	[Lam00]
10_{75}	(1, -7, 19, -27)	81	3	4	Prop. 5.12	Fig. 18
10_{87}	(2, -9, 18, -23)	81	3	4	Prop. 5.12	Fig. 18
10_{99}	(1, -4, 10, -16, 19)	81	4	4	Lem. 2.3	[Lam21]
10_{123}	(1, -6, 15, -24, 29)	121	4	4, 5	Lem. 2.3	[Lam00]
10_{129}	(2, -6, 9)	25	2	3	Prop. 5.11	Fig. 16
10_{137}	(1, -6, 11)	25	2	3	Prop. 5.11	Fig. 16
10_{140}	(1, -2, 3)	9	2	2	Rmk. 2.6	[Lam00]
10_{153}	(1, -1, 1, -3)	1	3	3	Lem. 2.3	Fig. 15
10_{155}	(1, -3, 5, -7)	25	3	3	Lem. 2.3	[Lam00]
$5_1 \# \overline{5_1}$	(1, -2, 3, -4, 5)	25	4	4	Prop. 2.9	Prop. 2.9
$5_2 \# \overline{5_2}$	(4, -12, 17)	49	2	4	Prop. 5.12	Lem. 2.1

TABLE 1. Ribbon number data and justifications for knots up to 10 crossings

Remark 6.2. The three ribbon disks in Figure 18 are adapted from Figure 3 of [KSTI21]; however, we note that figure has an error in the diagrams for 10_{42} and 10_{75} . The corrected

K	Δ_K	$\det(K)$	g(K)	r(K)	lower	upper
$11a_{28}$	(1, -6, 15, -24, 29)	121	4	4	Lem. 2.3	Fig. 19
$11a_{35}$	(1, -5, 14, -25, 31)	121	4	4	Lem. 2.3	Fig. 19
$11a_{36}$	(2, -12, 28, -37)	121	3	4	Prop. 5.12	Fig. 19
$11a_{58}$	(2, -9, 18, -23)	81	3	4	Prop. 5.12	[Lam21]
$11a_{87}$	(2, -11, 28, -39)	121	3	4	Prop. 5.12	Fig. 19
$11a_{96}$	(1, -9, 29, -43)	121	3	4	Prop. 5.12	Fig. 19
$11a_{103}$	(4, -20, 33)	81	2	4	Prop. 5.12	[Lam21]
$11a_{115}$	(3, -13, 27, -35)	121	3	4	Prop. 5.12	Fig. 19
$11a_{164}$	(1, -7, 20, -35, 43)	169	4	4, 5, 6	Lem. 2.3	[Lam21]
$11a_{165}$	(2, -9, 18, -23)	81	3	4	Prop. 5.12	[Lam21]
$11a_{169}$	(2, -12, 28, -37)	121	3	4	Prop. 5.12	Fig. 19
$11a_{201}$	(4, -20, 33)	81	2	4	Prop. 5.12	[Lam21]
$11a_{316}$	(1, -5, 14, -25, 31)	121	4	4	Lem. 2.3	Fig. 19
$11a_{326}$	(1, -6, 19, -36, 45)	169	4	4, 5, 6	Lem. 2.3	[Lam21]
$11n_4$	(1, -5, 11, -15)	49	3	3	Lem. 2.3	Fig. 17
$11n_{21}$	(1, -5, 11, -15)	49	3	3	Lem. 2.3	Fig. 17
$11n_{37}$	(1, -3, 5, -7)	25	3	3	Lem. 2.3	Fig. 16
$11n_{39}$	(2, -6, 9)	25	2	3	Prop. 5.11	Fig. 18
$11n_{42}$	(1)	1	2	3	[Miz06]	[Miz06]
$11n_{49}$	(1, 0, -3)	1	2	3	Prop. 5.11	Fig 15
$11n_{50}$	(2, -6, 9)	25	2	3	Prop. 5.11	[Lam21]
$11n_{67}$	(2, -5)	9	2	3	Prop. 6.1	[Lam21]
$11n_{73}$	(1, -2, 3)	9	3	3	Lem. 2.3	[Lam21]
$11n_{74}$	(1, -2, 3)	9	2	3	Prop. 6.1	[Lam21]
$11n_{83}$	(3, -12, 19)	49	2	3	Prop. 5.11	Fig. 17
$11n_{97}$	(2, -5)	9	2	3	Prop. 6.1	[Lam21]
$11n_{116}$	(1, 0, -3)	1	2	3	Prop. 5.11	Fig. 15
$11n_{132}$	(2, -6, 9)	25	2	3	Prop. 5.11	[Lam21]
$11n_{139}$	(2, -5)	9	1	2	Rmk. 2.6	[Lam21]
$11n_{172}$	(1, -5, 11, -15)	49	3	3	Lem. 2.3	Fig. 17
$3_1 \# 8_{10}$	(1, -4, 10, -16, 19)	81	4	4	Lem. 2.3	[Lam21]
$3_1 \# 8_{11}$	(2, -9, 18, -23)	81	3	4	Prop. 5.12	[Lam21]

TABLE 2. Ribbon number data and justifications for knots with 11 crossings

versions were graciously shared with us by the authors via an email exchange, and we used these to construct the presentations in Figure 18.

7. Jones determinants and ribbon numbers

A natural question arising from the work above is the following.

Question 7.1. To what extent do these results hold for ribbon links?

In the penultimate section, we prove an extension of Corollary 1.4 to links, stated above as Theorem 1.6, which replaces the knot determinant with a link invariant called the *Jones determinant* introduced by Eisermann in [Eis09].

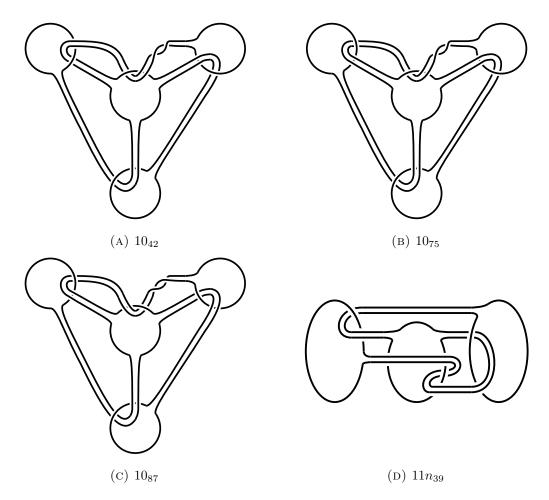


FIGURE 18. Ribbon disks realizing minimal ribbon numbers, where (A), (B), and (C) are adapted from Figure 3 of [KSTI21]; see Remark 6.2.

A ribbon surface for a link $L \subset S^3$ is a possibly disconnected, possibly nonorientable, immersed surface $S \subset S^3$ such that

(1) $\partial S = L$,

- (2) \mathcal{S} has only ribbon self-intersections, and
- (3) S has no closed components.

As with a ribbon disk \mathcal{D} , we define the ribbon number $r(\mathcal{S})$ to be the total number of ribbon intersections contained in \mathcal{S} . An *n*-component ribbon link L bounds a collection \mathcal{D} of n ribbon disks (which can intersect each other in ribbon singularities). The ribbon number r(L) of L is the minimum of $r(\mathcal{D})$ taken over all sets of ribbon disks \mathcal{D} bounded by L.

For a diagram D corresponding to a link L, we let $\langle D \rangle$ denote the well-known Kauffman bracket polynomial in the variable A, in which case the Jones polynomial $V_L(q)$ satisfies

(1)
$$V_L(q) = (-A)^{-3w(D)} \langle D \rangle$$

where w(D) is the writhe of D, and using the substitution $q = -A^{-2}$ (alternatively, $V_L(t)$ uses the substitution $t = q^2$ or $t = A^{-4}$). Evaluating V_L at q = i (or $A = e^{-i\pi/4}$), we have

$$\det(L) = |V_L(i)| = |(e^{\pi i/4})^{-3w(D)} \langle D \rangle_{A=e^{-i\pi/4}}| = |\langle D \rangle_{A=e^{-i\pi/4}}|.$$

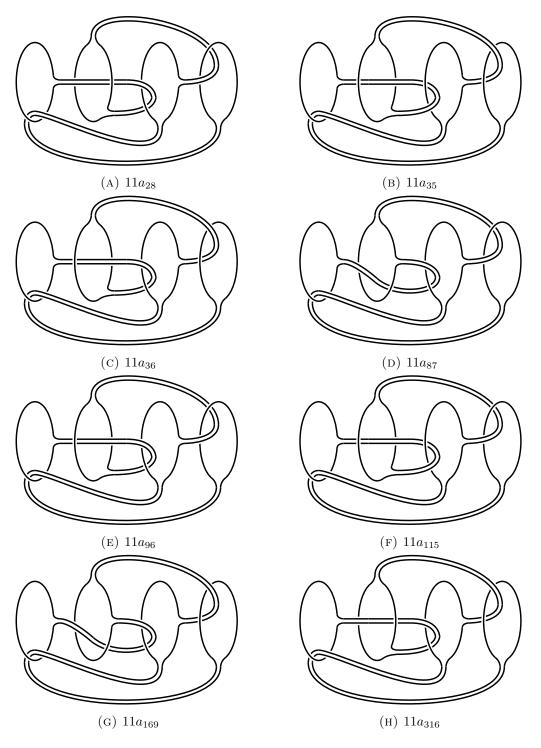


FIGURE 19. Ribbon disks realizing minimal ribbon numbers

Eisermann proved the following.

Theorem 7.2. [Eis09] Suppose L bounds a ribbon surface S such that $\chi(S) = n > 0$. Then $V_L(q)$ is divisible by the Jones polynomial of the n-component unlink, $(q + q^{-1})^{n-1}$.

By combining the theorem with Equation 1, we get the following corollary.

Corollary 7.3. Suppose L bounds a ribbon surface S such that $\chi(S) = n > 0$, and let D be a diagram for L. Then $\langle D \rangle$ is divisible by $(-A^{-2} - A^2)^{n-1}$.

As another consequence of the theorem, motivated by expression for the determinant above, Eisermann defined the *Jones determinant* $\det_n(V_L)$ of a link *L* bounding a ribbon surface S with $\chi(S) = n$,

$$\det_n(V_L) = \left(\frac{V_L(q)}{(q+q^{-1})^{n-1}}\right)_{q=i}$$

When K is a ribbon knot, we have $det(K) = |det_1(V_K)|$. As a part of the proof of Theorem 7.2, Eisermann computed the difference of the Kauffman bracket for ribbon links related by the local move shown in Figure 5. He proved

Lemma 7.4. [Eis09] Suppose L is a link bounding a ribbon surface of Euler characteristic n with ribbon number k > 0. Then there exists a diagram D for L, diagrams D_0^n , D_1^n , D_2^n , D_3^n , and D_4^n for links L_i^n bounding ribbon surfaces of Euler characteristic n and ribbon number k - 1 and diagrams D_1^{n+1} and D_2^{n+1} for links L_i^{n+1} bounding ribbon surfaces of Euler characteristic n + 1 such that

$$\langle D \rangle - \langle D_0^n \rangle = (A^2 - A^{-2}) \left(\langle D_1^{n+1} \rangle - \langle D_2^{n+1} \rangle \right) + (A^4 - 1) \left(\langle D_1^n \rangle - \langle D_2^n \rangle \right) + (A^{-4} - 1) \left(\langle D_3^n \rangle - \langle D_4^n \rangle \right).$$

Proof. If L bounds a ribbon surface of Euler characteristic n and ribbon number k, there is a diagram of L locally identical to the left frame of Figure 5. The equation above then agrees with Equation (7) from [Eis09].

Lemma 7.4 is a key ingredient in the proof of the next theorem, which specializes to Theorem 1.6 when L is a ribbon link.

Theorem 7.5. Suppose L is a link bounding a ribbon surface of Euler characteristic n > 0 with ribbon number $k \ge 0$. Then

$$|det_n(V_L)| \leq 9^k$$
.

Proof. Let $\omega = e^{-i\pi/4}$. Using the definition of the Jones determinant along with Equation 1 and the substitution $q = -A^{-2}$, we have that for any diagram D for L,

(2)
$$\left|\det_{n}(V_{L})\right| = \left|\frac{V_{L}(q)}{(q+q^{-1})^{n-1}}_{q=i}\right| = \left|\frac{(-A)^{-3w(D)}\langle D\rangle}{(-A^{-2}-A^{2})^{n-1}}_{A=\omega}\right| = \left|\frac{\langle D\rangle}{(-A^{-2}-A^{2})^{n-1}}_{A=\omega}\right|$$

We induct on the ribbon number k of the surface, call it S. For the base case, suppose that k = 0. Since $\chi(S) = n$, it follows that S has at least n disk components (since the maximal Euler characteristic of each component of S is one). By assumption, k = 0; hence, S is embedded and L is the split union of an n-component unlink U and another (possibly empty) link L'. Let $D = D' \sqcup D''$ be a split diagram in which D' is a crossingless diagram for U. If L' is the empty link, then

$$\left|\det_{n}(V_{L})\right| = \left|\frac{\langle D'\rangle}{(-A^{-2} - A^{2})^{n-1}}_{A=\omega}\right| = \left|\frac{(-A^{-2} - A^{2})^{n-1}}{(-A^{-2} - A^{2})^{n-1}}_{A=\omega}\right| = 1$$

If L' is not the empty link, then

$$\left|\det_{n}(V_{L})\right| = \left|\frac{\langle D\rangle}{(-A^{-2} - A^{2})^{n-1}}_{A=\omega}\right| = \left|\frac{(-A^{-2} - A^{2})^{n}\langle D''\rangle}{(-A^{-2} - A^{2})^{n-1}}_{A=\omega}\right| = 0.$$

In either case, $|\det_n(V_L)| \le 9^0$.

Now, suppose that the inequality holds for any link bounding a ribbon surface of Euler characteristic n > 0 and with ribbon number k - 1. Then there are links and diagrams labeled and yielding the skein identity as in Lemma 7.4. Corollary 7.3 implies that $(-A^{-2} - A^2)^n$ divides $\langle D_i^{n+1} \rangle$, which means that $-A^{-2} - A^2$ is a factor of $\frac{\langle D_i^{n+1} \rangle}{(-A^{-2} - A^2)^{n-1}}$. It follows that

$$\left| \frac{\langle D_i^{n+1} \rangle}{(-A^{-2} - A^2)^{n-1}}_{A=\omega} \right| = 0.$$

If we rewrite the equation from Lemma 7.4 by dividing by $(-A^{-2} - A^2)^{n-1}$ and evaluating at $A = \omega$, we get

$$\frac{\langle D \rangle}{(-A^{-2} - A^2)^{n-1}}_{A=\omega} = \frac{\langle D_0^n \rangle}{(-A^{-2} - A^2)^{n-1}}_{A=\omega} - \frac{2\langle D_1^n \rangle}{(-A^{-2} - A^2)^{n-1}}_{A=\omega} + \frac{2\langle D_2^n \rangle}{(-A^{-2} - A^2)^{n-1}}_{A=\omega} - \frac{2\langle D_3^n \rangle}{(-A^{-2} - A^2)^{n-1}}_{A=\omega} + \frac{2\langle D_4^n \rangle}{(-A^{-2} - A^2)^{n-1}}_{A=\omega}.$$

Taking absolute values, using Equation 2, and applying the triangle inequality yields

 $|\det_n(V_L)| \le |\det_n(V_{L_0^n})| + 2|\det_n(V_{L_1^n})| + 2|\det_n(V_{L_2^n})| + 2|\det_n(V_{L_3^n})| + 2|\det_n(V_{L_4^n})|.$

Finally, we note that the corresponding links L_i^n bound ribbon surfaces with Euler characteristic n and k-1 ribbon intersections, and as such we can use our inductive hypothesis to conclude

$$|\det_n(V_L)| \le 9^{k-1} + 2 \cdot 9^{k-1} + 2 \cdot 9^{k-1} + 2 \cdot 9^{k-1} + 2 \cdot 9^{k-1} = 9^k.$$

8. Questions and conjectures

In this section, we include several interesting avenues of investigation for future research. The first involves the behavior of ribbon knots under connected sums. If K_1 and K_2 are ribbon knots, we can take the connected sum of disks that minimize $r(K_i)$ to show that $r(K_1 \# K_2)$ is at most $r(K_1) + r(K_2)$, but it is unknown whether equality holds in general.

Conjecture 8.1. If K_1 and K_2 are ribbon knots, then

$$r(K_1 \# K_2) = r(K_1) + r(K_2).$$

We note that by Lemma 2.3 and the additivity of genus under connected sum, the conjecture holds for any ribbon knots K_1 and K_2 that satisfy $g(K_i) = r(K_i)$. For instance, it holds for the knots $T_{p,q} \# \overline{T_{p,q}}$ discussed in Proposition 2.9.

We can also consider for which knots the inequality in Lemma 2.1 is an equality. We conjecture

Conjecture 8.2. If K is a non-ribbon alternating knot, then

$$r(K \# K) = c(K) - 1.$$

Note that this conjecture is not true for ribbon knots, since $r(6_1) = 2$ and the above argument implies that $r(6_1 \# \overline{6_1}) \leq 4$. Based on our data, however, we know that the conjecture holds for the knots. $3_1, 4_1, 5_1, 5_2$, and any torus knot of the form $T_{p,2}$.

Question 8.3. Given the usefulness of Alexander polynomials in our computations, can more sophisticated tools such as knot Floer homology give effective lower bounds on ribbon numbers?

We can also consider further investigation of ribbon numbers of links:

Question 8.4. How sharp is the bound $|\det_n(V_L)| \leq 9^{r(L)}$ for ribbon links given by Theorem 1.6?

For ribbon knots, Corollary 1.4 states a stronger result, which appears to be sharp for low ribbon numbers based on our data. Can the exponent of 9 in Theorem 1.6 be replaced with something smaller?

Question 8.5. Is there a prescriptive formula for computing (some elements of) \Re_r for larger values of r?

Forthcoming work [ABC⁺] computes \mathfrak{R}_4 (by exhaustion, as in Propositions 5.11 and 5.12 above) and applies the computation to find ribbon numbers for many 12-crossing ribbon knots. With more data, patterns in the elements of \mathfrak{R}_r may begin to emerge.

References

- [ABC⁺] Matthew Aronin, Aaron Banse, David Cates, Ansel Goh, Benjamin Kirn, Josh Krienke, Minyi Liang, Samuel Lowery, Ege Malkoc, Jeffrey Meier, Max Natonson, Veljko Radiç, Yavuz Rodoplu, Bhaswati Saha, Evan Scott, Roman Simkins, and Alexander Zupan, *Ribbon numbers of 12*crossing knots, in preparation.
- [Ace14] Paolo Aceto, Symmetric ribbon disks, J. Knot Theory Ramifications 23 (2014), no. 9, 1450048. MR 3268984
- [Bai21] Sheng Bai, Alexander polynomial of ribbon knots, arXiv e-prints (2021), arXiv:2103.07128.
- [BEMn90] Steven A. Bleiler and Mario Eudave Muñoz, Composite ribbon number one knots have two-bridge summands, Trans. Amer. Math. Soc. 321 (1990), no. 1, 231–243. MR 968881
- [CKS04] Scott Carter, Seiichi Kamada, and Masahico Saito, Surfaces in 4-space, Encyclopaedia of Mathematical Sciences, vol. 142, Springer-Verlag, Berlin, 2004, Low-Dimensional Topology, III. MR 2060067
- [Eis09] Michael Eisermann, The Jones polynomial of ribbon links, Geom. Topol. 13 (2009), no. 2, 623– 660. MR 2469525
- [EL07] Michael Eisermann and Christoph Lamm, Equivalence of symmetric union diagrams, J. Knot Theory Ramifications 16 (2007), no. 7, 879–898. MR 2354266
- [FNOP24] Stefan Friedl, Matthias Nagel, Patrick Orson, and Mark Powell, A survey of the foundations of four-manifold theory in the topological category, 2024.
- [Fri04] Stefan Friedl, Eta invariants as sliceness obstructions and their relation to Casson-Gordon invariants, Algebr. Geom. Topol. 4 (2004), 893–934.
- [Hil12] Jonathan Hillman, Algebraic invariants of links, 2nd ed. ed., Ser. Knots Everything, vol. 52, Singapore: World Scientific, 2012.
- [JMZ20] András Juhász, Maggie Miller, and Ian Zemke, Knot cobordisms, bridge index, and torsion in Floer homology, J. Topol. 13 (2020), no. 4, 1701–1724. MR 4186142
- [Kid87] Mark E. Kidwell, On the degree of the Brandt-Lickorish-Millett-Ho polynomial of a link, Proc. Amer. Math. Soc. 100 (1987), no. 4, 755–762. MR 894450
- [KS03] Mark E. Kidwell and Alexander Stoimenow, Examples relating to the crossing number, writhe, and maximal bridge length of knot diagrams, Michigan Math. J. 51 (2003), no. 1, 3–12. MR 1960917
- [KSTI21] Kengo Kishimoto, Tetsuo Shibuya, Tatsuya Tsukamoto, and Tsuneo Ishikawa, Alexander polynomials of simple-ribbon knots, Osaka J. Math. 58 (2021), no. 1, 41–57. MR 4291118
- [KT21] Taizo Kanenobu and Kota Takahashi, Classification of ribbon 2-knots of 1-fusion with length up to six, Topology Appl. 301 (2021), Paper No. 107521, 12. MR 4312971
- [Lam00] Christoph Lamm, Symmetric unions and ribbon knots, Osaka J. Math. 37 (2000), no. 3, 537–550. MR 1789436
- [Lam21] _____, The search for nonsymmetric ribbon knots, Exp. Math. **30** (2021), no. 3, 349–363. MR 4309311

- [Lev67] Jerome P. Levine, A method for generating link polynomials, Am. J. Math. 89 (1967), 69–84.
- [LM24] Charles Livingston and Allison H. Moore, Knotinfo: Table of knot invariants, URL: knotinfo. math.indiana.edu, August 2024.
- [Miz06] Yoko Mizuma, An estimate of the ribbon number by the Jones polynomial, Osaka J. Math. 43 (2006), no. 2, 365–369. MR 2262340
- [MT08] Yoko Mizuma and Yukihiro Tsutsumi, Crosscap number, ribbon number and essential tangle decompositions of knots, Osaka J. Math. 45 (2008), no. 2, 391–401. MR 2441946
- [MZ22] Jeffrey Meier and Alexander Zupan, Generalized square knots and homotopy 4-spheres, J. Differential Geom. 122 (2022), no. 1, 69–129. MR 4507471
- [MZ23] Jeffrey Meier and Alexander Zupan, *Knots bounding non-isotopic ribbon disks*, arXiv e-prints (2023), arXiv:2310.17564.
- [Sto03] Alexander Stoimenow, On the coefficients of the link polynomials, Manuscripta Math. 110 (2003), no. 2, 203–236. MR 1962535
- [Tan00] Toshifumi Tanaka, On bridge numbers of composite ribbon knots, J. Knot Theory Ramifications 9 (2000), no. 3, 423–430. MR 1753803
- [Thi88] Morwen B. Thistlethwaite, Kauffman's polynomial and alternating links, Topology 27 (1988), no. 3, 311–318. MR 963633
- [Yas01] Tomoyuki Yasuda, Crossing and base numbers of ribbon 2-knots, J. Knot Theory Ramifications 10 (2001), no. 7, 999–1003. MR 1867105
- [Yas06] _____, An evaluation of the crossing number on ribbon 2-knots, J. Knot Theory Ramifications 15 (2006), no. 1, 1–9. MR 2204492
- [Yas18] _____, Ribbon crossing numbers, crossing numbers, and Alexander polynomials, Topology Appl.
 247 (2018), 72–80. MR 3846217