# Privacy-Preserving Logistic Regression Training on Large Datasets

John Chiang
 john.chiang.smith@gmail.com

## Abstract

Privacy-preserving machine learning is one class of cryptographic methods that aim to analyze private and sensitive data while keeping privacy, such as homomorphic logistic regression training over large encrypted data. In this paper, we propose an efficient algorithm for logistic regression training on large encrypted data using Homomorphic Encryption (HE), which is the mini-batch version of recent methods using a faster gradient variant called quadratic gradient. It is claimed that quadratic gradient can integrate curve information (Hessian matrix) into the gradient and therefore can effectively accelerate the first-order gradient (descent) algorithms. We also implement the full-batch version of their method when the encrypted dataset is so large that it has to be encrypted in the mini-batch manner. We compare our mini-batch algorithm with our full-batch implementation method on real financial data consisting of 422,108 samples with 200 freatures. Given the inefficiency of HEs, our results are inspiring and demonstrate that the logistic regression training on large encrypted dataset is of practical feasibility, marking a significant milestone in our understanding.

## 1 Introduction

Suppose that there were several financial institutions each of which possesses a piece of private data of their custormers. Although collecting all of their data together for training would lead to learning a better model, sharing sensitive data with other institutions would be risky in terms of data security or even be illegal in many countires. Homomorphic Encryption (HE) is an encryption scheme that can be used to dress this dilemma. With HE, private data can be shared in an encrypted form to train machine learning algorithms using various homomorphic operations. Compared to other approaches requiring additional assumptions and conditions, this HE-based approach is so flexible that the training computation can be delegated to even an untrusted third party since it need not decrypting the encrypted data, leakaging no sensitive information.

However, advanteages come with costs: even basic homomorphic operations on ciphertexts are several orders of magnitude slower than the corresponding operations in the clear setting, not to mention the ciphertext refreshing. In addition, factional number arithmetic operations on ciphertexts are quite expensive in terms of managing the magnitude of plaintext. Fortunately, various state-of-the-art research works [34, 37, 16, 58, 13, 12, 10, 11, 49, 28, 31] have contributed to migate these problemss.

There have been several studies on privacy-perserving machine learning, including logistic regression, mainly involving two types of approaches:

**HE-based approaches** Graepel et al. [36] proposed two binary classifiers, linear means and Fisher's linear discriminant, using homomorphic evaluation operations. In 2018 and 2019, the iDASH competitions have helped to accelerate the research on homomorphic logistic regression training [21, 17, 45, 15, 47, 6, 2, 30, 46]. All these works either are on small-scall training datasets onsisting of only hundruds of samples with dozens of features, or require the multiplication depth

to be bounded, performing a limited number of iterations. Along with the increases of the size of datasets and the number of iterations, it is not clear whether or not their implementations are scalable. Our mini-batch algorithm, however, is scalable in that it can perform a large number of iterations with linear time complexity. There have also been reported studies on homomorphic neural network inference [7, 8, 35, 48, 44, 9, 23, 40, 27, 43, 14]. However, the prediction phase is much simple the the training phase, especially in terms of the multiplication depth and the amount of computation, and thus HE-based neural network training [24, 25] remains a tough task.

**MPC-based approaches** Nikolaenko et al. [52] presented an multi-party computation-based protocol to train linear regression model, namely a combination of linear homomorphic encryption and the Yao's garbled circuit construction [59]. Mohassel and Zhang [51] improved this protocol and applied it to logistic regression and neural network training. However, MPC-based solutions not only result in large communication overhead increasing drastically with the increase of the number participants, but also require all of the participants to be online. An approach using the two-party computation was proposed [51] to mitigate this issue but need an additional assumption that the two delegating servers involved do not collude. Note that HE-based approach can admit a compromised derver, requiring no such a assumption.

The most related work to ours is the paper of Han et al [38, 39]. For the first time, they combine the approximate HE and the approximate bootstrapping for privacy-preserving machine learning (training), namely the logistic regression training on encrypted data. And they also propose various novel optimization techniques, such as the ones for the bootstrapping operation, which parallelizes a bootstrapping operation by carefully designing the partition of a training dataset to split a ciphertext in order not to reconstruct the split ciphertxts, significantly reducing the parallelization overhead.

The specific contributions and novelty in our work are as follows:

- 1. We present a mini-batch version of an enhanced NAG method accelerated by a faster gradient variant, using all the optimization techniques from [39]. We demonstrate that our enhanced mini-batch NAG method has better performance than the original mini-batch NAG method in terms of convengence speed.
- 2. We propose the full-batch version of the same enhanced NAG method for large datasets based on the mini-batch database encoding method. We compare this enhanced full-batch version with the enhanced mini-batch version in terms of time comsumed.

# 2 Preliminaries

We use square brackets "[]" to signify the index of a vector or matrix element in the subsequent discussion. For instance, for a vector  $v \in \mathbb{R}^{(n)}$  and a matrix  $M \in \mathbb{R}^{m \times n}$ , v[i] or  $v_{[i]}$  denotes the *i*-th element of vector v, and M[i][j] or  $M_{[i][j]}$  represents the *j*-th element in the *i*-th row of matrix M.

## 2.1 Homomorphic Encryption

Since Rivest et al. [56] proposd the concept of homomorphic encryption that allows computation on encrypted data, there have been several proposals supporting only a single operation. For example, ElGamal Encryption scheme [32] and RSA can be used for the multiplication of ciphertexts while Okamoto-Uchiyama scheme [53] and Pailler encryption scheme [54] allow the addition of ciphertexts without decryption. However, the longstanding open problem is a homomorphic encryption scheme to support both addition and multiplication operations. It is important to support both the two operations because an arbitrary computation function can be approximated by polynomials consisting of addition and multiplication.

In 2009, Gentry [33] introduced the first secure HE using lattice-based cryptography: (1) He first constructed a Somewhat Homomorphic Encryption (SHE) scheme that supports only a limited number of all kinds of operations without decryption. In this scheme, the message encrypted will not be recovered from the corresponding ciphertext after some operations mainly because the too large noise growing in the ciphertext will destroy the message in the encryption; and (2) To address this, he introduced a novel *bootstrapping* procedure that can refresh a ciphertext with large noise to produce another ciphertext encrypting the same message but with small noise to allow more operations. With

this bootstrapping technique, he demonstrated that an arbitrary function on encrypted values can be evaluated by his SHE without ever accessing the secret key. The resulting schemes are called Fully Homomorphic Encryption (FHE) schemes.

In subsequent years, extensive design and implementation work have been suggested, improving upon the early implementation by many orders of magnitude runtime performance, most of which are based on one of the following three hardness problems: Learning with Errors (LWE) problem [55], Ring-LWE problem [50] and Approximate GCD problem [58].

FHE schemes are inherently computationally intensive, and managing the magnitude of plaintext is another crucial factor contributing to performance, as highlighted by Jaschke et al. [42]. Fortunately, Cheon et al. [16] proposed an approximate homomorphic encryption scheme (CKKS) involving a rescaling procedure to effectively eliminate this technical bottleneck. Their open-source implementation, HEAAN, supports efficient floating point operations over encrypted data by rounding the encrypted message to discard its insignificant figures, as well as other common operations. For achieving better amortized time in homomorphic computation, HEAAN supports a parallel technique (known as SIMD [57]) to pack multiple numbers into a single polynomial, and provides rotation operations on plaintext slots.

Like [38], we use the approximate HE scheme, HEAAN, in our homomorphic logistic regression training algorithm. The underlying HE scheme in HEAAN is comprehensively detailed in [47, 38], and the foundational theory of abstract algebra relevant to it can be found in [3]. Supposing that there are two vectors  $m_1$  and  $m_2$  of complex numbers to be encrypted into two ciphertext  $ct_1$  and  $ct_2$ , respectively, some of its homomorphic operations applied in our work are bredfly described as follows:

- 1.  $Enc_{pk}(m_1)$ : returns a new ciphertext  $ct_1$  that encrypts the message  $m_1$ .
- 2. Dec<sub>sk</sub>(ct<sub>1</sub>): returns a vector  $m_1$  of complex numbers that is encrypted by the message ct<sub>1</sub>.
- 3. Add(ct<sub>1</sub>, ct<sub>2</sub>): returns a new ciphertext that encrypts the message  $m_1 + m_2$ .
- 4.  $cAdd(ct_1, c)$ : returns a new ciphertext that encrypts the message  $m_1 + c$ , where c is a complex number.
- 5. Mul(ct<sub>1</sub>, ct<sub>2</sub>): returns a new ciphertext that encrypts the message  $m_1 \times m_2$ .
- 6. cMul(ct<sub>1</sub>, c): returns a new ciphertext that encrypts the message  $m_1 \times c$ , where c is a complex number.
- 7. iMul(ct<sub>1</sub>): returns a new ciphertext that encrypts the message  $m_1 \times i$ , where i is the square root of -1.
- 8. bootstrap( $ct_1$ ): returns a new ciphertext that encrypts the message  $-m_1$ .

#### 2.2 Database Encoding

Assume that the training dataset, a matrix Z of order  $(n + 1) \times f$ , consists of (n + 1) samples  $x_i$  with f features and (n + 1) corresponding labels  $y_i$ , throughout this paper. Since a sample  $x_i$  and its label  $y_i$  always happen together in the training process, an efficient encoding method used in [45] is to integrate / incorprate labels into the samples, resulting in the matrix Z as follows:

$$Z = \begin{bmatrix} z_{[0][0]} & z_{[0][1]} & \dots & z_{[0][f]} \\ z_{[1][0]} & z_{[1][1]} & \dots & z_{[1][f]} \\ \vdots & \vdots & \ddots & \vdots \\ z_{[n][0]} & z_{[n][1]} & \dots & z_{[n][f]} \end{bmatrix}$$

where  $z_{[i][j]} = y_{[i]} \cdot x_{[i][j]}$  for  $0 \le i \le n$  and  $0 \le i \le f$ . Note that the original first column of matrix Z is ones inserted afterwards[in advance] for the bias of LR model and hence now  $z_{[i][0]} = y_{[i]} \times 1 = y_{[i]}$ . Kim et al. [45] proposed an efficient database-encoding method using the SIMD technique, leveraging computation and storage resources to the fullest, which is to pack the matrix Z into a single ciphertext in a row-by-row manner:

$z_{[0][0]}$	$z_{[0][1]}$	• • •	$z_{[0][f]}$		$z_{[0][0]}$	$z_{[0][1]}$		$z_{[0][f]}$
$z_{[1][0]}$	$z_{[1][1]}$	• • •	$z_{[1][f]}$	Database Encoding Method [45]	$z_{[1][0]}$	$z_{[1][1]}$		$z_{[1][f]}$
:	÷	·	:	$\vdash \xrightarrow{\text{Database Encoding Weinfor [45]}} Enc$		:	·	:
$\lfloor z_{[n][0]}$	$z_{[n][1]}$		$z_{[n][f]}$		$\lfloor z_{[n][0]}$	$z_{[n][1]}$		$z_{[n][f]}$

They treated the plaintext slots, a row vector of complex numbers, as a matrix Z and developed various operations on the ciphertext to manage the data in the matrix Z, using mainly three HE basic operations: rotation, addition and multiplication.

This encoding scheme enables manipulation of the data matrix Z by performing homomorphic encryption (HE) operations on the ciphertext Enc[Z]. Operations such as extracting specific columns or computing gradients in logistic regression models become achievable.

For instance, to filter out all columns except the first column of Enc[Z], a constant matrix F is designed with ones in the first column and zeros elsewhere. Multiplying Enc[Z] by Enc[F] yields the resulting ciphertext  $Enc[Z_p]$ :

$$Enc[F] \otimes Enc[Z] = Enc[Z_p] \quad \text{(where "$\otop$'' denotes component-wise HE multiplication)}$$
$$= Enc \begin{bmatrix} z_{[0][0]} & 0 & \dots & 0\\ z_{[1][0]} & 0 & \dots & 0\\ \vdots & \vdots & \ddots & \vdots\\ z_{[n][0]} & 0 & \dots & 0 \end{bmatrix}.$$

Further operations, such as the "SumColVec" procedure introduced by Han et al. [38], allow for more complex calculations on the ciphertexts.

## 2.2.1 Vertical Partition

This efficient database-encoding method [45] is more like an abstract concept because in some real-world cases, the training dataset is too large to be encrypted into a single ciphertext. They actually divided the dataset vertically into multiple fixed-size sub-matrices each of which encoded a fixed number (a power of two) of columns from the original matrix Z. If the last sub-matrix didn't have enough columns to be filled, zero columns would be padded in the end. Ciphertexts encoded this way can be bootstrapped efficiently but each ciphertext doesn't encrypt an intergrate example.

some operations developed by them

#### 2.2.2 Horizontal Partition

Chiang [23] proposed a novel matrix-encoding method based on the above encoding method for efficiently dealing with the multiplication between matrices and the convuluiton operation. They first divided the matrix Z horizontally so that each ciphertext encrypts one or several entrie rows of Z and then developed several operations to treat each row encrypted by a ciphertext as a virtual ciphertext. In this way, one real ciphertext seems like housing several virtual ciphertexts with the same operations like the real ciphertext's. This encoding method can be used for developing parallel algorithms but fails to efficiently bootstrap.

some operations developed by them

The horizontal partition naturally supports the mini-batch version of machine learning algorithms: Just packing a fixed number of ciphertext will do the job. Since Kim et al. [45] worked on small dataset, their vertical partition may not be for the large dataset. However, their follow-up work [38] solve this problem and divide Z into multiple  $m \times g$  sub-matrices  $Z_{[i][j]}$  as follows:

$$Z_{[i][j]} = \begin{bmatrix} z_{[0][0]} & z_{[0][1]} & \dots & z_{[0][f]} \\ z_{[1][0]} & z_{[1][1]} & \dots & z_{[1][f]} \\ \vdots & \vdots & \ddots & \vdots \\ z_{[n][0]} & z_{[n][1]} & \dots & z_{[n][f]} \end{bmatrix}$$

where  $0 \le i \le n/m$  and  $0 \le j \le f/g$ .

The number m and g are both set to a power of two such that their product is the number of maximum ciphertext slots, that is,  $m \times g = N/2$ . This will affect how to partition the weight vector in order to efficiently calculate the gradient in the training process, which in turn determains the size of a mini-batch block. Like the vertical partition [45], zero rows and columns will be padded in some limb submatrices in order to make [it] a power of two. Each sub-matrix  $Z_{[i][j]}$  is supposed to be

packed into a single cipheretxt in a row by row manner. They first represent the sub-matrix in a vector and then encrypt this vector using the SIMD technique. At the end of the day, they encrypt the whoel training dataset into (n + 1)(1 + f)/mg ciphertexts.

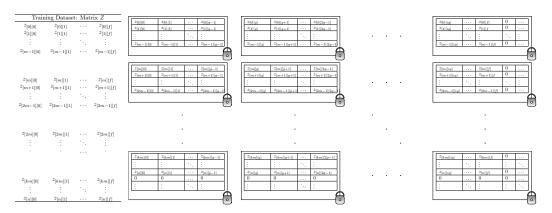


Figure 1: Dataset Mini-Batch PartitionALL

**Datasets** To study the performance of the enhanced NAG in mini-batch version mode, we consider two datasets adopted by [38]. Table 1 describes both two datasets.

	Dataset	No. Samples	No. Samples	No. Features	No. Classes		
Dataset		(training) (testing)		NO. Peatures	INO. Classes		
	MNIST	11,982	1,984	196	2		
	Financial	422,108	844,217	200	2		

Table 1: Characteristics of the two datasets used in our experiments

## 2.3 Logistic Regression

Logistic regression (LR) is a widely-used machine learning algorithm with simple structures to learn a 2-layer neural network without any hidden layers for both binary and multiclass [19] classification tasks. There are some works focusing the privacy-preserving multiclass logistic regression training based on mere HE, but in this work we only discuss the binary version. In [binary] logistic regression for binary classification tasks, we determine whether a binary-valued variable belongs to a particular class by using the sigmoid function  $\sigma(z) = 1/(1 + \exp(-z))$ . Supposing that a weight vector  $w \in \mathbb{R}^{(1+f)}$ , a vector  $x_i$  of an input sample with f features and its class label  $y_i \in \{-1, +1\}^1$ , we force:

$$\Pr(y = +1 | \mathbf{x}, \boldsymbol{w}) = \sigma(\boldsymbol{w}^{\top} \mathbf{x}) = \frac{1}{1 + e^{-\boldsymbol{w}^{\top} \mathbf{x}}}$$

and hence

$$\Pr(y = -1 | \mathbf{x}, \boldsymbol{w}) = 1 - \Pr(y = +1 | \mathbf{x}, \boldsymbol{w}) = \frac{1}{1 + e^{\boldsymbol{w}^{\top} \mathbf{x}}}.$$

Combining the above two equations, we obtain one unified equation:

$$\Pr(y = y_i | \mathbf{x}, \boldsymbol{w}) = \frac{1}{1 + e^{-y_i \boldsymbol{w}^\top \mathbf{x}}}$$

LR employs a threshold, typically 0.5, compared with the output and determine the resulting class label.

It is commonly assumed that each sample in the dataset is idd to each other and therefore the problability for/of all the samples in the dataset being true [happen together] can be approximate by  $L(\boldsymbol{w}) = \prod_{i=1}^{n} \Pr(y_i | \mathbf{x}_i, \boldsymbol{w})$ . According to the maximum likilihood estimate, LR aims to find a

<sup>&</sup>lt;sup>1</sup>The label can also be  $y_i \in \{0, 1\}$  with a different gradient formulussss.

parameter w to maximize L(w), or its log-likelihood function  $\ln L(\beta)$  for convient computation:<sup>2</sup>

$$l(\boldsymbol{w}) = \frac{1}{n} \ln L(\boldsymbol{w}) = -\frac{1}{n} \sum_{i=1}^{n} \ln(1 + e^{-y_i \boldsymbol{w}^\top \mathbf{x}_i}),$$

where *n* is the number of samples in the training dataset  $(x_i, y_i)_n$ . The function l(w) is convex but in some cases doesn't reach its maximization point [1]. Fornately, we can still find the vector *w* perfectly maximizing l(w) by using iterative methods such as gradient *ascent* algorithms and Newton-R method via the gradient  $\nabla_w l(w)$  and Hessian matrix  $\nabla^2_w l(w)$  of the log likelihood function as follows:

$$\nabla_{\boldsymbol{w}} l(\boldsymbol{w}) = \frac{1}{n} \sum_{i} (1 - \sigma(y_i \boldsymbol{w}^\top \mathbf{x}_i)) y_i \mathbf{x}_i,$$
  
$$\nabla_{\boldsymbol{w}}^2 l(\boldsymbol{w}) = \frac{1}{n} X^\top S X,$$

where S is a diagonal matrix with entries  $S_{ii} = (\sigma(y_i \boldsymbol{w}^\top \mathbf{x}_i) - 1)\sigma(y_i \boldsymbol{w}^\top \mathbf{x}_i)$  and X represents the dataset.

**Nesterov Accelerated Gradient Optimizer** Like [38], we choose Nesterov Accelerated Gradient (NAG) as the gradient descent optimization algorithm except using a faster gradient variant to accelerate it. Among various optimization methods, NAG is perhaps the best efficient candidate with decent optimization performance since other algorithms such as Adagrad-like methods are not HE-friendly due to the freqcent expensive division operation. The gradient *ascent* method for NAG can be formulated as follows:

$$w_{i+1} = v_i + \gamma_i \cdot \nabla_w l(v_i), \tag{1}$$

$$\boldsymbol{v}_{i+1} = (1 - \eta_i) \cdot w_{i+1} + \eta_i \cdot w_i, \tag{2}$$

where  $w_i$  and  $v_i$  are two weight vectors to update at each iteration *i*, and  $\gamma_i$  and  $\eta_i$  are NAG's control parameters.

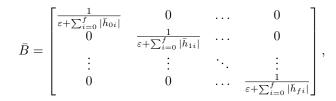
# **3** Technical Details

In this section, we explain the mini-batch version of an efficient LR algorithm [21] using a faster gradient variant. We first introduce this faster gradient variant termed quadratic gradient. Then, we explain the possible mini-batch version of algorithms using quadratic gradient and how to set its learning rate. Finally, we show that in the encrypted state we can still exact the full-batch algorithm even though the dataset is encoded and encrypted as the same in the mini-batch manner.

## 3.1 Quadratic Gradient

In 2019, Chiang [21, 22] proposed an efficient and promising gradient variant, quadratic gradient, and claimed that it can accelerate various gradient descent/ascent algorithms with the curve information. Indeed, this gradient variant can combine first-order gradient methods with the Hessian matrix, resulting in various new algorithms with clear performance in convergenceing speed. This quadratic gradient could be a game-changer to the Newton-Raphson method, showing new ways of using Hessian matrix and possiblely supertiding the line-searching technique widely-adopted currently.

For a function F(x) with its gradient g and Hessian matrix H, the construction of quadratic gradient begins by forming a diagonal matrix  $\overline{B}$  from the Hessian H itself:



<sup>&</sup>lt;sup>2</sup>A more common way is to minimize the negative log likelihood function.

where  $\bar{h}_{ii}$  represents the elements of matrix H, and  $\varepsilon$  a small positive constant.

The quadratic gradient for function  $F(\mathbf{x})$ , defined as  $G = \overline{B} \cdot g$ , has the same dimension as the original gradient g. As a result, in practice, we can apply G in a similar way as g, except that: (1) the naive gradient is replaced with the quadratic gradient; and (2) a new learning rate  $\eta$  is adopted (usually increased by 1). For instance,  $\mathbf{x} = \mathbf{x} + \eta G$  can be used to maximize the function  $F(\mathbf{x})$  while  $\mathbf{x} = \mathbf{x} - \eta G$  to minimize. Sophisticated gradient (descent) methods, such as NAG and Adagrad, can be applied to further improve performance.

To efficiently apply quadratic gradient, it is advisable to attempt obtaining a good bound constant matrix to replace the Hessian itself even though such fixed-Hessian subsititcane might not exist for most functions.

NAG with quadratic gradient replaces (1) with  $w_{i+1} = v_i + (1 + \gamma_i) \cdot \overline{B} \cdot \nabla_w l(v_i)$ .

#### 3.2 Mini-Batch Method

In machine learning on large datasets, the stochastic gradient descent method using a single sample each time not only is too inefficient in this case but also does not make full use of the maximum capacity of the packed ciphertext. The mini-batch gradient method is a training approach for large datasets that involves dividing the entire dataset into smaller mini-batches. The training process consists of epochs, each epoch has a number of iterations, and during each iteration, the algorithm processes one mini-batch at a time. This approach has several advantages in terms of computational efficiency, regularization effects, convergence speed, and memory efficiency.

**Mini-Batch Size** The batch size is a hyperparameter for mini-batch algorithm to choose and it can have an huge impact in the training process. A smaller size introduces more noise but allows for faster updates, but in an encrypted state this means more homomorphic operations, consuming more moudulus and thus requiring more bootstrapping operations. In the clear setting, the batch size is usually suggested to 32 or 64. However, we believe that in the encrypted domain it had better being set to large numbers, say 512 or 1024. This setting will be particular benificial to our mini-batch enhanced algorithm using Hessian matrix because a larger batch would contain more curve information than a smaller one does.

**Learning Rate** The problem how to set the learning rate for the mini-batch algorithm comes when extending the full-batch algorithm to the mini-batch version. In full-batch algorithm [21], the new learning rate for the enhanced algorithms using quadratic gradient is suggested to decreasing [exponentially] from a positive number greater than 1.0 such as 2.0 to 1.0, which in the later training stage will meet the convergence condition of fixed-Hessian methods [5, 6, 4]. However, in the mini-batch cases, the learning rate should eventually drop below 1.0, approching 0.0 because the Hessian matrix for each mini-batch is different from that of the entire dataset and might not guarantee the algorithm to converge.

In this paper, we suggest two distinct learning rate mechanisms, denoted as functions  $F_1$  and  $F_2$ , to achieve the following objectives: at t = 0, the function value should be the maximum value max; at t = T, the function value should be the minimum value min; and the decay rate should be controllable via the parameter  $\gamma$ .

The first function  $F_1$  is defined as:

$$F_1(t) = \min + (\max - \min) \cdot \left(1 - \left(\frac{t}{T}\right)^{\gamma}\right)$$

where  $\gamma$  determines the rate of learning rate decay. In particular, a larger value of  $\gamma$  corresponds to a faster rate of decrease.

The second function  $F_2$  is given by:

$$F_2(t) = \max - (\max - \min) \cdot \left(\frac{t}{T}\right)^{\gamma}$$

where:

- *t* represents the current iteration count.
- max is the initial value at t = 0.
- min is the target value at t = T.
- $\gamma$  is the parameter controlling the rate of decay.

In this function  $F_2(t)$ , a larger value of  $\gamma$  results in a slower rate of decrease.

These function forms allow for precise control over the behavior of the learning rate throughout the iterative process, with the parameter  $\gamma$  providing flexible adjustment of the decay rate.

The resulting mini-batch algorithm for the enhanced full-batch algorithm [21] is shown in Algorithm 1. Note that our mini-batch enhanced NAG method need to compute the  $\overline{B}_i$  for each mini-batch.

#### 3.3 Full-Batch Method

One limitation for our enhanced mini-batch algorithm is that like the first-order mini-batch algorithm the parameters of the learning-rate scheculer have to be tuned, which will to some extend damage the non-interactiaion property of HE. On the other hand, full-batch quadratic gradient algorithms don't have such annoying issues: we can just set the learning rate to 1 and the algorithm will still converge at a decent speed. As we discussed before, full-batch gradient methods is not suitable to apply on large datasets. However, in the encrypted domain, this is no longer a problem any more: each ciphertext can usually encrypt a large number of samples and compared with the time to refreshing ciphertexts homomorphic evaluation of updating the weight ciphertexts for the full-batch data might require less time and will not consume more modulus level. As a result, the full-batch gradient method using quadratic gradient might be more approprate than the mini-batch enhanced algorithm using quadratic gradient.

And it is possible and easy to perform the full-batch gradient method even though the dataset is divided into mini-batches and encrypted into multiple cipheretxts.

Moreover, the  $\bar{B}$  in quadratic gradient  $G = \bar{B}g$  for the whole dataset can be obtained from those of the mini-batches  $\bar{B}_i$ :

$$\bar{B}[i][i] = \frac{1}{\sum_{k=1}^{n} \frac{1}{\bar{B}_{k}[i][i]}}.$$

## 4 Secure Training

In this section, we explain how to train the logistic regression model in the encrypted state using our mini-batch enhanced NAG method, the process of which is very similiar to that of the full-batch enhanced NAG method.

First of all, an essential step of privacy-preserving logistic regression training is to evaluate the activation function, namely the sigmoid function  $\sigma(x) = 1/(1 + e^{-x})$ . Since HE evaluator cannot compute non-polynomial functions, most of which, forunately, can be approximate by polynomials to arbitate precious. As a result, the common solution for HE to non-polynomials is to replace them with their corresponding high precision polynomial approximations over some intervals within a given fixed maximum error.

### 4.1 Polynomial Approximation

There are various known methods that can be used to find a polynomial approximation of (activation) functions. Taylor expansion and Lagrange interpolation are classic methods to find a polynomial approximation and provide a precise approximation but only on a small range to the point of interest with drastically increase of approximation error outside the given small range. On the other hand, the least squares approach aims to find a global polynomial approximation and provides a good approximation on a large range. It is so widely adopted in real-world applications, such as in [45, 38, 21, 20], that Python and Matlab have a function named "polyfit( $\cdot$ )" to approximate non-polynomials in a least-squares sense. In addition, the minimax approximation algorithm trys to find a polynomial approximation that minimizes the maximus error of the given target function and ensures a good quality of a polynomial approximation at each point of the approximation interval.

```
Input: training-data mini-batches \{X_i | X_i \in \mathbb{R}^{m \times (1+f)}, i \in [1, m]\} where m is the number of
      mini-batches. Namely, it will take m iterations (passes) to complete one epoch; training-label
      mini-batches, \{Y_i | Y_i \in \mathbb{R}^m, i \in [1, m]\}, for each corresponding training-data mini-batches X_i;
      the number of epoches, E; and the number of iterations, K;
Output: the parameter vector W \in \mathbb{R}^{(1+f)}
 1: for i := 1 to m do
            Compute \overline{B} from X_i using the full-batch enhanced NAG algorithm, resulting in \overline{B}_i for each
 2:
                                                                                                                    \triangleright \bar{B}_i \in \mathbb{R}^{(1+f) \times (1+f)}
      mini-batch
 3: end for
 4: Set W \leftarrow \mathbf{0}
                                                                                    \triangleright Initialize the weight vector \boldsymbol{W} \in \mathbb{R}^{(1+f)}
                                                                                                 \triangleright Initialize the vector V \in \mathbb{R}^{(1+f)}
 5: Set V \leftarrow \mathbf{0}
 6: Set \alpha_0 \leftarrow 0.01
 7: Set \alpha_1 \leftarrow 0.5 \times (1 + \sqrt{1 + 4 \times \alpha_0^2})

8: for epoch := 0 to E - 1 do
           Shuffle the mini-batches \{X_i\} or Not
 9:
10:
           for k := 1 to m do
11:
                 Set Z \leftarrow \mathbf{0}
                                                                                    \triangleright Z \in \mathbb{R}^n is the inputs to sigmoid function
12:
                 for i := 1 to n do
13:
                       for j := 0 to f do
                             Z[i] \leftarrow Z[i] + Y_k[i] \times W[j] \times X_k[i][j]
14:
                                                                                                                                     \triangleright X_k[i][j]
15:
                       end for
                 end for
16:
17:
                 Set \boldsymbol{\sigma} \leftarrow \mathbf{0}
                                                                                                                                     \triangleright \boldsymbol{\sigma} \in \mathbb{R}^n
                 for i := 1 to n do
18:
19:
                       \boldsymbol{\sigma}[i] \leftarrow 1/(1 + \exp(-Z[i]))
20:
                 end for
21:
                 Set q \leftarrow 0
22:
                 for j := 0 to f do
23:
                       for i := 1 to n do
                            \boldsymbol{g}[j] \leftarrow \boldsymbol{g}[j] + (1 - \boldsymbol{\sigma}[i]) \times Y_k[i] \times X_k[i][j]
24:
25:
                       end for
                 end for
26:
                 Set G \leftarrow \mathbf{0}
27:
                 for j := 0 to f do
28:
                       G[j] \leftarrow \bar{B}[j][j] \times \boldsymbol{g}[j]
29:
30:
                 end for
                 Set \eta \leftarrow (1 - \alpha_0)/\alpha_1
31:
                 Set \gamma \leftarrow 1/n \times F_2(t)
32:
                                                                                  \triangleright F_2(t) is the adopted learning rate setting.
                 for j := 0 to f do
33:
                       V_{temp} \leftarrow W[j] + (1 + \gamma) \times G[j]
W[j] \leftarrow (1 - \eta) \times V_{temp} + \eta \times V[j]
34:
35:
36:
                       V[j] \leftarrow V_{temp}
37:
                 end for
                 if epoch \times E + k \ge K then
38:
                       return W
39:
40:
                 end if
41:
                 \alpha_0 \leftarrow \alpha_1
                 \alpha_1 \leftarrow 0.5 \times (1 + \sqrt{1 + 4 \times \alpha_0^2})
42:
43:
           end for
44: end for
45: return W
```

There are also researches on polynomial approximation on large intervals. Cheon et al. [18] introduce domain extension polynomials that can be repeatedly used with to perform iterative domain-extension precess, efficiently approximating sigmoid-like functions over significantly large intervals. This efficient solution for homomorphic evaluation on large intervals cannot deal with all shape functions and Chiang et al. [26] presented a simple complemental solution to approximating all shape function over large intervals, just using the neural netowrks for regression.

For a fair comparison with [38], we adopt their degree 3 polynomial approximations using the least square approach to approximate the sigmoid function over the domain intervals [-8, +8] and [-16, +16], respectively:  $g_8(x) = 0.5 + 0.15 \cdot x - 0.0015 \cdot x^3$ , and

$$g_{16}(x) = 0.5 + 0.0843 \cdot x - 0.0002 \cdot x^3.$$

#### 4.2 Usage Model

Like [38], our approach can be used in several usage scenarios.

One typical scenario is in which there is only one party that own the private data. This party first encrypts its sensitive data with some given HE libiray, uploads the resulting ciphertexts to a cloud server and later downloads the target encrypted model from the same cloud that has performed the machine learning training on the uploaded and encrypted data. The single party exclusively owns the private key of the HE scheme and and don't need to share the secret key with anyone else while the cloud can have various public parameters and evaluation public keys.

Another situation in which our approach can also be helpful is the mutiple party owning their different data. In that case, the public key of the HE scheme is issued to each data owner and all the data is encrypted with the same public key under the same HE scheme. The cloud does the same task as before and outputs an encrypted model which can be decrypted by a single entity who owns the private key, or a group of entities having a random share of the private key [41, 29], jointly generating the public key by an additional key sharing protocol.

Note that, as long as the underlying HE scheme works normalily and its secret key is not disclosed, no infromation other than the encrypted well-learned model is revealed to each other in the protocol, even if the cloud is compromised. Hence, our approach, as well as others based on mere HE shceme could be the ultimate solution for privacy-preserving machine learning applications on analyzing sensitive data while keeping privacy.

#### 4.3 Whole Pipeline

Our approach can be deployed in several practical scenarios, which could be the model in [38] or [47]. Without paying attention to the usage model, we assume that a third-party authority, which could even be the client itself, is needed to build a homomorphic encryption system. This third party issues secret key, public key, encryption algorithm, and decryption algorithm to the client. Another duty of this third party is to deploy the main HE system, including all public keys to the cloud, as well as the privacy-preserving LR training algorithm.

Given the training dataset  $X \in \mathbb{R}^{(1+n)\times(1+f)}$  and training label  $Y \in \mathbb{R}^{(1+n)\times 1}$ , we adopt the same database-encoding method that Han et al. [] developed and for simplicity we assume that the whole dataset can be encrypted into a single ciphretext.[For the sake of simplicity, we adopt the assumptions that the entire dataset can be encrypted into a single ciphretext, and that the training data have been normalized into the range (0, 1) and the training labels have been transferred to  $\{-1, +1\}$ , if not. ] The client first combines X with Y into the matrix Z and prepares  $\overline{B}$  using  $-\frac{1}{4}X^{\top}X$  for building quadratic gradient and restruct  $\overline{B}$  into a vector form with its diagnoal elements. Next, the client encrypts the matrix Z, the vector form  $\overline{B}$  and the weight vector  $W^{(0)}$  into ciphertexts  $ct_Z$ ,  $ct_{\overline{B}}$  and  $ct_{W^{(0)}}$ . The vector  $\overline{B}$  and the weight vector are both copied (1 + n) times to fill the plaintext slots.

Using the database encoding methods [45], the resulting ciphertexts are described as follows:

$$\operatorname{ct}_{Z} = \operatorname{Enc} \begin{bmatrix} y_{[0]} & y_{[0]}x_{[1][1]} & \dots & y_{[0]}x_{[0][f]} \\ y_{[1]} & y_{[1]}x_{[1][1]} & \dots & y_{[1]}x_{[1][f]} \\ \vdots & \vdots & \ddots & \vdots \\ y_{[n]} & y_{[n]}x_{[n][1]} & \dots & y_{[n]}x_{[n][f]} \end{bmatrix} = \begin{bmatrix} z_{[0][0]} & z_{[0][1]} & \dots & z_{[0][f]} \\ z_{[1][0]} & z_{[1][1]} & \dots & z_{[1][f]} \\ \vdots & \vdots & \ddots & \vdots \\ z_{[n][0]} & z_{[n][1]} & \dots & z_{[n][f]} \end{bmatrix},$$

$$\operatorname{ct}_{\bar{B}} = \operatorname{Enc} \begin{bmatrix} \bar{B}_{[0][0]} & \bar{B}_{[1][1]} & \dots & \bar{B}_{[f][f]} \\ \bar{B}_{[0][0]} & \bar{B}_{[1][1]} & \dots & \bar{B}_{[f][f]} \\ \vdots & \vdots & \ddots & \vdots \\ \bar{B}_{[0][0]} & \bar{B}_{[1][1]} & \dots & \bar{B}_{[f][f]} \end{bmatrix},$$

$$\operatorname{ct}_{W}^{(0)} = \operatorname{Enc} \begin{bmatrix} w_{0}^{(0)} & w_{1}^{(0)} & \dots & w_{f}^{(0)} \\ w_{0}^{(0)} & w_{1}^{(0)} & \dots & w_{f}^{(0)} \\ \vdots & \vdots & \ddots & \vdots \\ w_{0}^{(0)} & w_{1}^{(0)} & \dots & w_{f}^{(0)} \end{bmatrix}$$

Finally, the client sends these ciphertexts to the public cloud. The public cloud takes these ciphertexts  $\operatorname{ct}_Z$ ,  $\operatorname{ct}_W^{(0)}$  and  $\operatorname{ct}_{\bar{B}}$  to evaluate the enhanced mini-batch NAG algorithm to find a decent weight vector. At each iteration, the algorithm evaluates the quadratic gradient and aims to update the modeling vector  $W^{(t)}$ . At the end of the training, the public server return to the client the ciphertext encrypting the resulting weight vector.

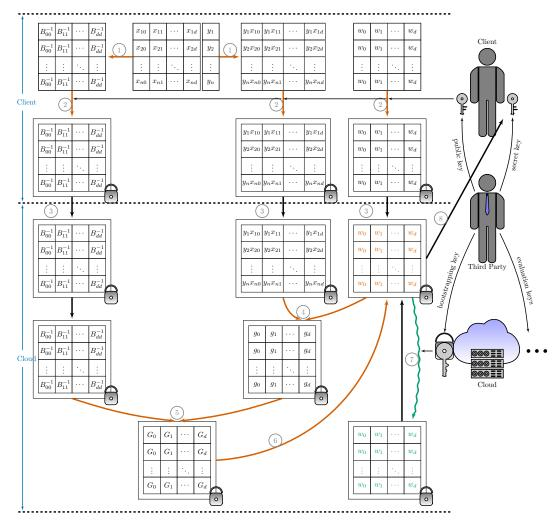


Figure 2: the entire process of logistic regression training via homomorphic encryption

The full pipeline of privacy-preserving logistic regression training is illustrated in Figure 2, which consists of the following steps:

Step 1: The client prepares two data matrices,  $\overline{B}$  and Z, using the training dataset.

Step 2: The client then encrypts three matrices,  $\overline{B}$ , Z and weight matrix  $W^{(0)}$ , into three ciphertexts  $\operatorname{ct}_Z$ ,  $\operatorname{ct}_W^{(0)}$  and  $\operatorname{ct}_{\overline{B}}$ , using the public key given by the third party under the assigned HE system. We recommend adopting the zero matrix as the initial weight matrix, if a already-trained weight matrix is not provided.

Step 3: The client finally uploads the ciphertexts to the cloud server and finished its part of precess, waiting for the result.

Step 4: The public cloud begins its work by evaluating the gradient ciphertext  $\operatorname{ct}_{g}^{(0)}$  with  $\operatorname{ct}_{Z}$  and  $\operatorname{ct}_{W}^{(0)}$  using various homomorphic operations. Kim et al. [45] give a full and detail description about homomorphic evaluation of the gradient descent method.

Step 5: The public cloud computes the quadratic gradient with one homomorphic multiplication from  $\operatorname{ct}_{\bar{B}}^{(0)}$  and  $\operatorname{ct}_{q}^{(0)}$ , resulting in the ciphertext  $\operatorname{ct}_{G}^{(0)}$ .

Step 6: This step is to update the weight ciphertext with the quadratic gradient ciphertext using our enhanced mini-batch NAG method. This will consume some modulus level of the weight ciphertext, finally.

Step 7: This step checks if the remaining modulus level of the weight ciphertext enable another round of updating the weight ciphertext. If not, the algorithm would bootstrap only the weight ciphertexts using some public keys, obtaining a new ciphertext encrypting the same weight but with a large modulus.

Step 8: This public cloud completes the whole iterations of homomorphic LR training, obtain the resulting weight ciphertext, and finishes its work by returning a ciphertext encrypting the updated modeling vector to the client.

Now, the client could decipher the received ciphertext using the secret key and has the LR model for its only use.

Han et al. [38] give a detailed description of their HE-friendly LR algorithm with HE-optimized body of the iteration loop using HE programming in the encrypted domain. Our enhanced mini-batch NAG method is significantly similar to theirs except for needing one more ciphertext multiplication between the gradient ciphertext and the uploaded ciphertext encrypting  $\bar{B}_i$  for each mini batch, and therefore please refer to [38] for more information.

# **5** Experiments

We evaluate our enhanced mini-batch and full-batch algorithms of logistic regression training on two encrypted datasets from the baseline work [38]: a real financial training dataset and the restructed MNIST dataset. The C++ source code with the HEAAN library is openly accessible at https://github.com/petitioner/HE.LR.

For a fair comparison with [38], we use the same HE scheme setting, involving the following parameters: the regular scaling factor  $\Delta$  (like for multiplications between ciphertexts); the constant scaling factor  $\Delta_c$  used for multiplying constant matrices and scalars; the number of ciphertext slots N/2 and the initial ciphertext modulus Q. We set these HE scheme parameters according to the baseline work [38] while due to the difference of algorithms we set our learning rate to be 1 greater than theirs.

# 6 Conclusion

In this paper, we presented an efficient algorithm for privacy-preserving logistic regression training on large datasets, and evaluated it over both the private financial data and the public restructed MNIST dataset.

# References

[1] Allison, P. D. (2008). Convergence failures in logistic regression.

Datasets	Financial			
No. Samples (training)	422,108			
No. Samples (validation)	844,217			
No. Features	200			
Methods	[38]	Mini-Batch	Full-Batch	
No. Iterations	200	41	57	
Learning Rate	0.01	$2 - (t/81)^{2.5}$	$2 - (t/81)^{2.5}$	
Block Size (mini-batch)	512	1,024	1,024	
Accuracy	80%	79.5%	79.5%	
AUROC	0.8	0.687	0.686	
Encrypted Block Size	4.87 MB	4.6 MB	4.6 MB	
Average Weight-Updating Time		$\approx 5 \text{ sec}$	$\approx 60 \text{ sec}$	
Average Weight-Refreshing Time		$\approx$ 38 sec	$\approx 30 \text{ sec}$	
# of iterations per bootstrapping	5	1	1	
Average Running Time	318 sec	$\approx$ 45 sec	$\approx 90 \text{ sec}$	
Ciphertexts $ct_{\bar{B}}$ Size		$27 \times 4.6 = 124.2 \text{ MB}$	$1 \times 4.6 = 4.6 \text{ MB}$	
HE Scheme Parameter: N	$2^{16}$	$2^{16}$	$2^{16}$	
HE Scheme Parameter: Q	$2^{635}$	$2^{275}$	$2^{275}$	
HE Scheme Parameter: $\Delta$	$2^{30}$	$2^{30}$	$2^{30}$	
HE Scheme Parameter: $\Delta_c$	$2^{15}$	$2^{20}$	$2^{20}$	
Polynomial Approximation	$g_8$	$g_8$	$g_8$	

Table 2: Result of machine learning on encrypted data

Datasets	MNIST			
No. Samples (training)	11,982			
No. Samples (validation)	1,984			
No. Features	196			
Methods	[38]	Mini-Batch	Full-Batch	
No. Iterations	32	25	26	
Learning Rate	1.0	$2 - (t/36)^{2.5}$	$2 - (t/36)^{2.5}$	
Block Size (mini-batch)	1,024	1,024	1,024	
Accuracy	96.4%	96.33%	96.27%	
AUROC	0.99	0.992	0.99	
Encrypted Block Size	3.96 MB	4.6 MB	4.6 MB	
Average Weight-Updating Time		$\approx 12 \text{ sec}$	$\approx 60 \text{ sec}$	
Average Weight-Refreshing Time		$\approx 130 \text{ sec}$	$\approx 126 \text{ sec}$	
# of iterations per bootstrapping	3	1	1	
Average Running Time	247 sec	$\approx 142 \text{ sec}$	$\approx 186 \text{ sec}$	
Ciphertexts $ct_{\bar{B}}$ Size	—	$84 \times 4.6 = 386.4 \text{ MB}$	$7 \times 4.6 = 32.2 \text{ MB}$	
HE Scheme Parameter: N	$2^{16}$	$2^{16}$	$2^{16}$	
HE Scheme Parameter: Q	$2^{495}$	$2^{275}$	$2^{275}$	
HE Scheme Parameter: $\Delta$	$2^{40}$	$2^{30}$	$2^{30}$	
HE Scheme Parameter: $\Delta_c$	$2^{15}$	$2^{20}$	$2^{20}$	
Polynomial Approximation	$g_{16}$	$g_{16}$	$g_{16}$	

Table 3: Result of machine learning on encrypted data

- [2] Aono, Y., Hayashi, T., Trieu Phong, L., and Wang, L. (2016). Scalable and secure logistic regression via homomorphic encryption. In *Proceedings of the Sixth ACM Conference on Data* and Application Security and Privacy, pages 142–144.
- [3] Artin, M. (2011). Algebra. Pearson Prentice Hall.
- [4] Böhning, D. (1999). The lower bound method in probit regression. *Computational statistics & data analysis*, 30(1):13–17.
- [5] Böhning, D. and Lindsay, B. G. (1988). Monotonicity of quadratic-approximation algorithms. Annals of the Institute of Statistical Mathematics, 40(4):641–663.
- [6] Bonte, C. and Vercauteren, F. (2018). Privacy-preserving logistic regression training. BMC medical genomics, 11(4):86.
- [7] Bos, J. W., Lauter, K., and Naehrig, M. (2014). Private predictive analysis on encrypted medical data. *Journal of Biomedical Informatics*, 50:234–243.
- [8] Bost, R., Popa, R. A., Tu, S., and Goldwasser, S. (2014). Machine learning classification over encrypted data. *Cryptology ePrint Archive*.
- [9] Bourse, F., Minelli, M., Minihold, M., and Paillier, P. (2018). Fast homomorphic evaluation of deep discretized neural networks. In Advances in Cryptology–CRYPTO 2018: 38th Annual International Cryptology Conference, Santa Barbara, CA, USA, August 19–23, 2018, Proceedings, Part III 38, pages 483–512. Springer.
- [10] Brakerski, Z. (2012). Fully homomorphic encryption without modulus switching from classical gapsvp. In Annual cryptology conference, pages 868–886. Springer.
- [11] Brakerski, Z., Gentry, C., and Vaikuntanathan, V. (2014). (leveled) fully homomorphic encryption without bootstrapping. *ACM Transactions on Computation Theory (TOCT)*, 6(3):1–36.
- [12] Brakerski, Z. and Vaikuntanathan, V. (2011). Fully homomorphic encryption from ring-lwe and security for key dependent messages. In *Annual cryptology conference*, pages 505–524. Springer.
- [13] Brakerski, Z. and Vaikuntanathan, V. (2014). Efficient fully homomorphic encryption from (standard) lwe. SIAM Journal on computing, 43(2):831–871.
- [14] Chabanne, H., De Wargny, A., Milgram, J., Morel, C., and Prouff, E. (2017). Privacy-preserving classification on deep neural network. *Cryptology ePrint Archive*.
- [15] Chen, H., Gilad-Bachrach, R., Han, K., Huang, Z., Jalali, A., Laine, K., and Lauter, K. (2018). Logistic regression over encrypted data from fully homomorphic encryption. *BMC medical genomics*, 11:3–12.
- [16] Cheon, J. H., Kim, A., Kim, M., and Song, Y. (2017). Homomorphic encryption for arithmetic of approximate numbers. In Advances in Cryptology–ASIACRYPT 2017: 23rd International Conference on the Theory and Applications of Cryptology and Information Security, Hong Kong, China, December 3-7, 2017, Proceedings, Part I 23, pages 409–437. Springer.
- [17] Cheon, J. H., Kim, D., Kim, Y., and Song, Y. (2018). Ensemble method for privacy-preserving logistic regression based on homomorphic encryption. *IEEE Access*, 6:46938–46948.
- [18] Cheon, J. H., Kim, W., and Park, J. H. (2022). Efficient homomorphic evaluation on large intervals. *IEEE Transactions on Information Forensics and Security*, 17:2553–2568.
- [19] Chiang, J. (2022a). Multinomial logistic regression algorithms via quadratic gradient. *arXiv e-prints*, pages arXiv–2208.
- [20] Chiang, J. (2022b). On polynomial approximation of activation function. arXiv e-prints, pages arXiv–2202.
- [21] Chiang, J. (2022c). Privacy-preserving logistic regression training with a faster gradient variant. arXiv preprint arXiv:2201.10838.

- [22] Chiang, J. (2022d). Quadratic gradient: Combining gradient algorithms and newton's method as one. *arXiv preprint arXiv:2209.03282*.
- [23] Chiang, J. (2022e). Volley revolver: A novel matrix-encoding method for privacy-preserving neural networks (inference). arXiv e-prints, pages arXiv–2201.
- [24] Chiang, J. (2023a). Privacy-preserving 3-layer neural network training. *arXiv e-prints*, pages arXiv–2308.
- [25] Chiang, J. (2023b). Privacy-preserving cnn training with transfer learning: Multiclass logistic regression. arXiv e-prints, pages arXiv–2304.
- [26] Chiang, J. (2024). A simple solution for homomorphic evaluation on large intervals. *arXiv* preprint arXiv:2405.15201.
- [27] Chillotti, I., Joye, M., and Paillier, P. (2021). Programmable bootstrapping enables efficient homomorphic inference of deep neural networks. In *Cyber Security Cryptography and Machine Learning: 5th International Symposium, CSCML 2021, Be'er Sheva, Israel, July 8–9, 2021, Proceedings 5*, pages 1–19. Springer.
- [28] Coron, J.-S., Lepoint, T., and Tibouchi, M. (2014). Scale-invariant fully homomorphic encryption over the integers. In *Public-Key Cryptography–PKC 2014: 17th International Conference on Practice and Theory in Public-Key Cryptography, Buenos Aires, Argentina, March 26-28, 2014. Proceedings 17*, pages 311–328. Springer.
- [29] Cramer, R., Damgård, I., and Nielsen, J. B. (2001). Multiparty computation from threshold homomorphic encryption. In Advances in Cryptology—EUROCRYPT 2001: International Conference on the Theory and Application of Cryptographic Techniques Innsbruck, Austria, May 6–10, 2001 Proceedings 20, pages 280–300. Springer.
- [30] Crawford, J. L., Gentry, C., Halevi, S., Platt, D., and Shoup, V. (2018). Doing real work with fhe: the case of logistic regression. In *Proceedings of the 6th Workshop on Encrypted Computing & Applied Homomorphic Cryptography*, pages 1–12.
- [31] Ducas, L. and Micciancio, D. (2015). Fhew: bootstrapping homomorphic encryption in less than a second. In *Annual international conference on the theory and applications of cryptographic techniques*, pages 617–640. Springer.
- [32] ElGamal, T. (1985). A public key cryptosystem and a signature scheme based on discrete logarithms. *IEEE transactions on information theory*, 31(4):469–472.
- [33] Gentry, C. (2009). Fully homomorphic encryption using ideal lattices. In *Proceedings of the forty-first annual ACM symposium on Theory of computing*, pages 169–178.
- [34] Gentry, C., Halevi, S., and Smart, N. P. (2012). Homomorphic evaluation of the aes circuit. In Annual Cryptology Conference, pages 850–867. Springer.
- [35] Gilad-Bachrach, R., Dowlin, N., Laine, K., Lauter, K., Naehrig, M., and Wernsing, J. (2016). Cryptonets: Applying neural networks to encrypted data with high throughput and accuracy. In *International conference on machine learning*, pages 201–210. PMLR.
- [36] Graepel, T., Lauter, K., and Naehrig, M. (2012). Ml confidential: Machine learning on encrypted data. In *International conference on information security and cryptology*, pages 1–21. Springer.
- [37] Halevi, S. and Shoup, V. (2021). Bootstrapping for helib. Journal of Cryptology, 34(1):7.
- [38] Han, K., Hong, S., Cheon, J. H., and Park, D. (2018). Efficient logistic regression on large encrypted data. *Cryptology ePrint Archive*.
- [39] Han, K., Hong, S., Cheon, J. H., and Park, D. (2019). Logistic regression on homomorphic encrypted data at scale. In *Proceedings of the AAAI Conference on Artificial Intelligence*, volume 33, pages 9466–9471.
- [40] Hesamifard, E., Takabi, H., and Ghasemi, M. (2017). Cryptodl: Deep neural networks over encrypted data. arXiv preprint arXiv:1711.05189.

- [41] Jain, A., Rasmussen, P. M., and Sahai, A. (2017). Threshold fully homomorphic encryption. *Cryptology ePrint Archive.*
- [42] Jäschke, A. and Armknecht, F. (2016). Accelerating homomorphic computations on rational numbers. In *International Conference on Applied Cryptography and Network Security*, pages 405–423. Springer.
- [43] Jiang, X., Kim, M., Lauter, K., and Song, Y. (2018). Secure outsourced matrix computation and application to neural networks. In *Proceedings of the 2018 ACM SIGSAC Conference on Computer and Communications Security*, pages 1209–1222.
- [44] Juvekar, C., Vaikuntanathan, V., and Chandrakasan, A. (2018). {GAZELLE}: A low latency framework for secure neural network inference. In 27th USENIX security symposium (USENIX security 18), pages 1651–1669.
- [45] Kim, A., Song, Y., Kim, M., Lee, K., and Cheon, J. H. (2018a). Logistic regression model training based on the approximate homomorphic encryption. *BMC medical genomics*, 11:23–31.
- [46] Kim, M., Song, Y., Li, B., and Micciancio, D. (2019). Semi-parallel logistic regression for gwas on encrypted data. *IACR Cryptology ePrint Archive*, 2019:294.
- [47] Kim, M., Song, Y., Wang, S., Xia, Y., Jiang, X., et al. (2018b). Secure logistic regression based on homomorphic encryption: Design and evaluation. *JMIR medical informatics*, 6(2):e8805.
- [48] Li, P., Li, J., Huang, Z., Gao, C.-Z., Chen, W.-B., and Chen, K. (2018). Privacy-preserving outsourced classification in cloud computing. *Cluster Computing*, 21:277–286.
- [49] López-Alt, A., Tromer, E., and Vaikuntanathan, V. (2012). On-the-fly multiparty computation on the cloud via multikey fully homomorphic encryption. In *Proceedings of the forty-fourth* annual ACM symposium on Theory of computing, pages 1219–1234.
- [50] Lyubashevsky, V., Peikert, C., and Regev, O. (2010). On ideal lattices and learning with errors over rings. In Advances in Cryptology–EUROCRYPT 2010: 29th Annual International Conference on the Theory and Applications of Cryptographic Techniques, French Riviera, May 30–June 3, 2010. Proceedings 29, pages 1–23. Springer.
- [51] Mohassel, P. and Zhang, Y. (2017). Secureml: A system for scalable privacy-preserving machine learning. In 2017 IEEE symposium on security and privacy (SP), pages 19–38. IEEE.
- [52] Nikolaenko, V., Weinsberg, U., Ioannidis, S., Joye, M., Boneh, D., and Taft, N. (2013). Privacypreserving ridge regression on hundreds of millions of records. In 2013 IEEE symposium on security and privacy, pages 334–348. IEEE.
- [53] Okamoto, T. and Uchiyama, S. (1998). A new public-key cryptosystem as secure as factoring. In Advances in Cryptology—EUROCRYPT'98: International Conference on the Theory and Application of Cryptographic Techniques Espoo, Finland, May 31–June 4, 1998 Proceedings 17, pages 308–318. Springer.
- [54] Paillier, P. (1999). Public-key cryptosystems based on composite degree residuosity classes. In *International conference on the theory and applications of cryptographic techniques*, pages 223–238. Springer.
- [55] Regev, O. (2009). On lattices, learning with errors, random linear codes, and cryptography. *Journal of the ACM (JACM)*, 56(6):1–40.
- [56] Rivest, R. L., Adleman, L., Dertouzos, M. L., et al. (1978). On data banks and privacy homomorphisms. *Foundations of secure computation*, 4(11):169–180.
- [57] Smart, N. and Vercauteren, F. (2011). Fully homomorphic simd operations. Cryptology ePrint Archive, Report 2011/133. https://ia.cr/2011/133.
- [58] Van Dijk, M., Gentry, C., Halevi, S., and Vaikuntanathan, V. (2010). Fully homomorphic encryption over the integers. In Advances in Cryptology–EUROCRYPT 2010: 29th Annual International Conference on the Theory and Applications of Cryptographic Techniques, French Riviera, May 30–June 3, 2010. Proceedings 29, pages 24–43. Springer.

[59] Yao, A. C.-C. (1986). How to generate and exchange secrets. In 27th annual symposium on foundations of computer science (Sfcs 1986), pages 162–167. IEEE.