Fractional Chern Insulators in Twisted Bilayer MoTe₂: A Composite Fermion Perspective

Tianhong Lu¹ and Luiz H. Santos¹

¹Department of Physics, Emory University, 400 Dowman Drive, Atlanta, GA 30322, USA (Dated: October 10, 2024)

The discovery of Fractional Chern Insulators (FCIs) in twisted bilayer MoTe₂ has sparked significant interest in fractional topological matter without external magnetic fields. Unlike the flat dispersion of Landau levels, moiré electronic states are influenced by lattice effects within a nanometer-scale superlattice. This study examines the impact of these lattice effects on the topological phases in twisted bilayer MoTe₂, uncovering a family of FCIs with Abelian anyonic quasiparticles. Using a composite fermion approach, we identify a sequence of FCIs with fractional Hall conductivities $\sigma_{xy} = \frac{C}{2C+1}\frac{e^2}{h}$ linked to partial filling ν_h of holes of the topmost moiré valence band. These states emerge from incompressible composite fermion bands of Chern number C within a complex Hofstadter spectrum. This approach explains FCIs with Hall conductivities $\sigma_{xy} = (2/3)e^2/h$ and $\sigma_{xy} = (3/5)e^2/h$ at fractional fillings $\nu_h = 2/3$ and $\nu_h = 3/5$ observed in experiments, and uncovers other fractal FCI states. The Hofstadter spectrum reveals new phenomena, distinct from Landau levels, including a higher-order Van Hove singularity (HOVHS) at half-filling, leading to novel quantum phase transitions. This work offers a comprehensive framework for understanding FCIs in transition metal dichalcogenide moiré systems and highlights mechanisms for topological quantum criticality.

Introduction— The experimental discovery of Fractional Chern Insulators (FCIs) [1–5] in twisted bilayer MoTe₂ (tMoTe₂) [6–9] has sparked significant interest in fractional topological matter without external magnetic fields in moiré transition metal dichalcogenide (TMD) systems.[10–14] The interplay of spin-orbit interaction, moiré layer potential, and interlayer tunneling in tMoTe₂ produce moiré valence bands with spin/valley-Chern numbers [12–15], providing a platform for realizing FCIs with Hall conductivities $\sigma_{xy} = \nu_{\rm h}e^2/h$ at hole filling $\nu_{\rm h} = 2/3$ and $\nu_{\rm h} = 3/5$ [6–9] when spontaneously broken time-reversal symmetry produces partially filled spin-polarized Chern bands.

Although FCIs exhibit the same transport properties as fractional quantum Hall states created by magnetic fields [16], the microscopic origins of moiré bands and Landau levels are profoundly different. Landau levels exhibit flat dispersion because the magnetic length is significantly larger (nanometer scale) compared to the atomic separation (Angstrom scale) in conventional lattices. In contrast, moiré electronic states, formed by restructuring within a nanometer-scale superlattice[17], are heavily influenced by lattice effects. A key question in exploring FCIs in TMD moiré systems is how these lattice effects impact topological phases with fractional quasiparticles.

In this study, we uncover a family of FCIs supporting Abelian anyons in partially filled valence bands of tMoTe2 and demonstrate how quantum phase transitions (QPTs) induced by lattice effects can change topological order. Employing a composite fermion (CF) approach [18–24] characterized by binding of two flux quanta of the Chern-Simons gauge field to electrons residing on a honeycomb lattice [25] describing the spin/valley polarized Chern bands close to charge neutrality[12–15], we delineate a series of incompressible topological states at

fractional filling $0 < \nu_h < 1$ of holes on the topmost spin-polarized valence bands of tMoTe₂. The flux attachment performed on the effective Haldane-type lattice [15, 25] yields a rich fractal Hofstadter spectrum[26] describing CFs coupled to a large dynamical Chern-Simons flux within each unit cell. The emergent Hofstadter spectrum, a core aspect of our analysis, enables us to pinpoint emergent incompressible states, predict their fractional conductivities, and, notably, uncover new quantum critical phenomena that underscore key differences between CFs in Chern bands and Landau levels.

The main results of this work are:

(1) We chart the sequence of FCIs with fractional Hall conductivity $\sigma_{xy} = \frac{C}{2C+1} \frac{e^2}{h}$, which originate from gapped CF bands with integer Chern number C. Analysis of the CF spectra reveals that the most robust incompressible states are those Jain-FCI states with fractional hole filling $\nu_h = \frac{C}{2C+1}$, which fit the pattern of hierarchical Jain states [18, 19]. Among these Jain-FCIs, we identify states at $\nu_h = 2/3$ and $\nu_h = 3/5$ consistent with recent experimental observations [6–9].

While the 2/3 and 3/5 states in tMoTe₂ were studied using a continuum CF approach[27], we identify other FCIs that deviate from the usual hierarchy, such as those at filling $\nu_h = \frac{1}{5}, \frac{2}{7}, \frac{7}{9}, \frac{4}{5}$, characterized by $\sigma_{xy}/(e^2/h) = \frac{3}{5}, \frac{3}{7}, \frac{5}{9}, \frac{3}{5}$. Breaking away from the Landau-level paradigm, these *fractal-FCI* states develop from small gaps in the fractal spectrum, and their experimental observation would provide a signature of fractal composite fermions.

(2) The principal Jain-FCI staircase converges to a compressible CF state at half-filling ($\nu_{\rm h}=1/2$) characterized by a band with parabolic dispersion with effective mass m^* . We analytically determine how m^* depends on the lattice parameters that define the effective tMoTe₂ bands and, unexpectedly, discover a higher-order Van Hove

singularity (HOVHS) [28, 29] linked to the divergence of m^* . This phenomenon is distinct from the behaviors observed in half-filled Landau levels [30, 31] and other composite Fermi liquid approaches in tMoTe₂ [27, 32]. Remarkably, the proximity to this lattice-driven HOVHS leads to the rapid collapse of the CF gaps near half-filling, unveiling new mechanisms for QPTs between FCIs, which is one of the main results of this work. Leveraging this mechanism, we uncover several QPTs controlled by the hopping amplitudes. Thus, the CF predictions offer a guiding principle for experimental and numerical exploration of novel FCIs, including novel mechanisms for topological quantum criticality in TMD systems.

Composite Fermions in $tMoTe_2$ —For twist angle $\theta_{twist} \lesssim 4^\circ$, $tMoTe_2$ supports topmost valence bands with Chern numbers $C=\pm 1$ and spin-valley polarization $\sigma=\pm 1[12-15]$. We introduce an extended Haldane-like model[15, 25] up to third-nearest neighbor hopping with sublattices A and B (denoted $\ell=\pm 1$), to describe this pair of Chern bands at $\theta_{twist} \approx 3.98^\circ$,

$$H_{\sigma} = \sum_{\substack{\ell = \pm 1 \\ \langle \boldsymbol{r}, \boldsymbol{r}' \rangle, \boldsymbol{\delta}_{1}}} -t_{0} c_{\ell \sigma \boldsymbol{r}}^{\dagger} c_{-\ell \sigma \boldsymbol{r}'} -t_{1} e^{i\theta_{\sigma}^{e}} c_{\ell \sigma \boldsymbol{r}+\boldsymbol{\delta}_{1}}^{\dagger} c_{\ell \sigma \boldsymbol{r}}$$

$$\sum_{\boldsymbol{\delta}_{2}} -t_{2} c_{\ell \sigma \boldsymbol{r}+\boldsymbol{\delta}_{2}}^{\dagger} c_{-\ell \sigma \boldsymbol{r}} + \text{H.c.}$$
(1)

where the Haldane phase $\theta_{\sigma}^{e} = -2\pi\sigma/3$ is fixed by the symmetries of the emergent hexagonal moiré superlattice[15, 33], \langle , \rangle denotes nearest neighbor, δ_{1} and δ_{2} connect, respectively, next- and third-nearest neighbors, $c_{\ell\sigma r}^{\dagger}$ is the electron creation operator with spin σ at r, and $a_{1} = a (3/2, -\sqrt{3}/2), a_{2} = a (3/2, \sqrt{3}/2)$ are the two primitive vectors (henceforth, a=1) connecting a site to its next-nearest neighbors (see Fig. 1(a)). To capture the phenomenology of FCIs, we focus on electrons (holes) with fixed spin polarization $\sigma=-1$ resulting from the spontaneous breaking of time-reversal symmetry due to interactions[12–15].

To characterize FCIs at hole filling ν_h of the highest valence band[6–9], we perform a particle-hole (PH) transformation $c_{\ell\sigma} \to c_{\ell\sigma}^{\dagger}$ that maps the parameters of (1) to

$$\{-t_0, -t_1, -t_2, \theta_{\sigma}^e\} \xrightarrow{\text{PH}} \{t_0, t_1, t_2, -\theta_{\sigma}^e\},$$
 (2)

which yields a tight-binding model for holes with hopping parameters $\{t_i\}$ and phase $\theta_\sigma^h = -\theta_\sigma^e = 2\pi\sigma/3$. Fig. 1(b) shows the valley-polarized bands for holes with Chern numbers $C=\pm 1$, at a representative point $t_0,t_1,t_2=-5.83,-1.17,0.58$ (meV), or $t_0,t_1,t_2=-1,-0.2,0.1$ in the unit of $|t_0|$, in the phase space, with the partial filling $0<\nu_h<1$ of the lowest band being the subject of this work. While direct experimental access to the energy bands of tMoTe₂ is not yet available, the Haldane model (1) sufficiently captures both the topological

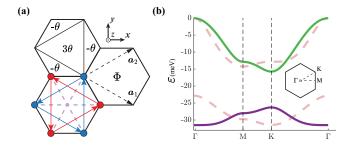


FIG. 1. Effective lattice and Chern bands of tMoTe₂. (a) Honeycomb lattice with sublattices A(B) in red (blue). The arrows denote the second-neighbor hopping $e^{i\theta_{\sigma}^{\,e}}$ in Eq. (1). Timereversal symmetry flips spin and arrow directions. Haldane (θ) and Chern-Simons fluxes $(\Phi=\Phi_0\cdot p/q)$ along +z direction are shown; (b) Energy bands of Hamiltonian (1) after particle-hole transformation (2) against 3.89° DFT bands(dashed)[12] with $\theta_{\sigma}^{\,h}=-2\pi/3$, $t_0,t_1,t_2=-5.83,-1.17,0.58$ (meV): the lower (upper) band carries Chern number C=1(-1); band gap $\Delta E=10.53$ (meV).

properties and energy scales observed in DFT bands at a twist angle of $\theta_{twist} = 3.89^{\circ}$ [12], offering a viable framework for studying FCI states in tMoTe₂.

We characterize the onset of incompressible states at partial band filling via a Chern-Simons flux attachment that maps a partially filled Chern band into a set of filled CF bands [21–24]. Restricting analysis to *uniform* particle density states with two Chern-Simons flux quanta $(2\Phi_0)$ per electron results in the uniform flux per unit cell Φ (see Fig. 1(a)) proportional to the electron lattice filling $n \in [0,1]$ (or the electron band filling $\nu_e = 2n \in [0,2]$),

$$\Phi/\Phi_0 = 2 \cdot 2n = 2\nu_e = 2(2 - \nu_h), \tag{3}$$

where the coefficient of n in the first equality of Eq. (3) represents the product of 2 fluxes and 2 sublattices, and the last equality follows from charge conservation $\nu_e + \nu_h = 2$. We emphasize that, although we analyze the onset of incompressible CF states by examining the Hofstadter spectrum of holes as a function of filling $0 < \nu_h < 1$, it is important to note that *Chern-Simons flux attachment is performed on electrons, not on holes*. This distinction is crucial because flux attachment to electrons accurately captures the FCI states observed in experiments, as we will discuss further. Additionally, we have verified that the Hofstadter spectrum of electrons exhibits the same Jain sequence at the corresponding electron filling $1 < \nu_e < 2$.

The Chern-Simons field is incorporated into $H_{\sigma=-1}$ in Eq. (1) using the Peierls substitution

$$t_{\boldsymbol{r},\boldsymbol{r}'} c_{\boldsymbol{r}}^{\dagger} c_{\boldsymbol{r}'} \rightarrow t_{\boldsymbol{r},\boldsymbol{r}'} e^{i(2\pi/\Phi_0) \int_{\boldsymbol{r}'}^{\boldsymbol{r}} d\boldsymbol{l} \cdot \boldsymbol{a}} c_{\boldsymbol{r}}^{\dagger} c_{\boldsymbol{r}'},$$
 (4)

where a is the Chern-Simons vector potential in the gauge $a=\frac{\Phi}{3\sqrt{3}/2}(x+\sqrt{3}y)\,\hat{e}_y$. More details are provided in the Supplemental Materials[33]. For rational

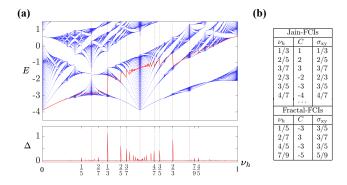


FIG. 2. Composite fermion spectrum and emergent FCIs for $\theta_n^h = -2\pi/3$, and $(t_0, t_1, t_2) = (-1, -0.2, 0.1)$ in the unit of $|t_0|$. (a) Upper part: Hofstadter spectrum E versus ν_h , with the red curve showing the Fermi energy. Lower part: The composite fermion gap Δ . Red dashed lines show compressible states at the 1/4, 1/2, 3/4 hole fillings; (b) Fractional Hall conductance: table of Jain-FCI and fractal-FCI states at hole band filling ν_h .

Chern-Simons flux $\Phi/\Phi_0=p/q$ (with p and q coprime), the $C=\pm 1$ bands splits into 2q CF bands, resulting in the Hofstadter spectrum of CFs shown in Fig. 2(a). This spectrum has $\Phi\to\Phi+6\Phi_0$ periodicity since the smallest triangle subunit pierced by flux shown in Fig. 1(a) is 1/6 of the unit cell area. We observe incompressible CF states, indicated by vertical jumps in the composite fermion Fermi energies (red line in Fig. 2(a)) whenever integer bands are filled. This identifies composite fermion gaps Δ as a function of hole filling ν_h .

The Chern number $C \in \mathbb{Z}$ [34] of the CF insulator is related to the Hall conductance of as[21, 33]

$$\sigma_{xy} = C/(2C+1). \tag{5}$$

Applying Eqs. (3) and (5) to CF gaps shown in Fig. 2(a), uncovers two classes of candidate FCIs in tMoTe₂. First, we identify states where $\sigma_{xy} = \nu_h \frac{e^2}{h}$, dubbed Jain-FCI states for the analogy to hierarchical Jain states [18, 19] in Landau level systems. Alternatively, we also identify fractal-FCI states with $\sigma_{xy} \neq \nu_h \frac{e^2}{h}$ originating from gapped fractal bands distinct from Landau levels.

In Fig. 2(a) and the upper part of Fig. 2(b), we depict a series of Jain-FCI states, in the unit of $|t_0|$, for $t_0=-1$, $\tau_1\equiv t_1/|t_0|=-0.2$, and $\tau_2\equiv t_2/|t_0|=0.1$. Despite recent variations in the spectrum of Chern bands in tMoTe₂ observed in density functional methods [12–14], our results are robust for a range of hoppings. The most prominent gaps occur at $\nu_h=1/3$ and $\nu_h=2/3$, with noted particle-hole asymmetry. Then, the composite fermion gap Δ decreases starting from the 2/5,3/5 hole filling towards $\nu_h=1/2$. Notably, we identify Jain-FCIs at $\nu_h=2/3,3/5$, with the same topological properties as those recently observed [6–9]. The joint phase diagram in Fig.3 maps the stability of the FCIs at hole fillings of 2/3 and 3/5, demonstrating their robustness over vary-

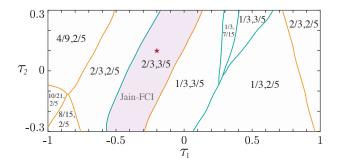


FIG. 3. Phase diagram of Hall conductance $\sigma_{xy}^{2/3}$, $\sigma_{xy}^{3/5}$ for $\nu_h = 2/3, 3/5$, as function of (τ_1, τ_2) . Star: $(\tau_1, \tau_2) = (-0.2, 0.1)$, the representative point in Figs. 1 and 2.

ing normalized hopping strengths τ_1 and τ_2 . The CF approach predicts a significant $\nu_h=1/3$ gap, but experimental evidence for this FCI remains elusive, possibly due to competing states.

The Jain-FCI sequence extends and converges to a composite Fermi liquid at half-filling. Outside this region, we identify fractal-FCI states shown in the lower part of Fig. 2(b). These originate from the fractal nature of the CF spectrum and possess gaps significantly smaller than most of the Jain-FCI gaps, e.g. at $\nu_{\rm h}=2/3$ and $\nu_{\rm h}=3/5$. This indicates that observing fractal-FCIs may necessitate more stringent conditions, such as lower temperatures or higher sample quality.

Quantum Phase Transitions—We now shift our attention to the states at half-filling ($\nu_{\rm h}=1/2$), to which the Jain sequence converges. For simplicity, we focus on the line $\tau_2=0$ in Fig. 3; generalization to $\tau_2\neq 0$ is discussed in [33]. The Chern-Simons flux per unit cell at $\nu_{\rm h}=1/2$ is $\Phi=3\Phi_0$ (see Eq.3), and to gain generality, we treat the Haldane phase as an independent variable θ . Then the compressible CF states are described by the Hamiltonian $H_{\nu_{\rm h}=1/2}=h_0({\bf k})\sigma_0+\sum_{i=1}^3h_i({\bf k})\sigma_i$, with

$$h_0(\mathbf{k}) = 2t_1 \cos \theta \left(\cos k_1 - \cos k_2 + \cos(k_1 - k_2)\right),$$

$$h_1(\mathbf{k}) = t_0 (1 - \cos k_1 + \cos k_2),$$

$$h_2(\mathbf{k}) = t_0 (-\sin k_1 + \sin k_2),$$

$$h_3(\mathbf{k}) = 2t_1 \sin \theta \left(-\sin k_1 - \sin k_2 + \sin(k_1 - k_2)\right),$$
(6)

where σ_{μ} ($\mu=0,1,2,3$) represents the 2×2 identity and three Pauli matrices, and $\mathbf{k}=\frac{k_1}{2\pi}\mathbf{g}_1+\frac{k_2}{2\pi}\mathbf{g}_2$ ($\mathbf{g}_1,\mathbf{g}_2$ are the reciprocal vectors). The lowest energy band $\varepsilon(\mathbf{k})=h_0(\mathbf{k})-\left(\sum_i h_i^2(\mathbf{k})\right)^{1/2}$ has parabolic dispersion $\varepsilon_{\mathbf{p}}\approx\varepsilon_0+\mathbf{p}^2/(2m^*)$ near its minimum with effective mass

$$m^* = \frac{m_0^*}{1 + 6\,\tau_1\,\cos\theta}\,,\tag{7}$$

where $m_0^* = 2\hbar^2/(3|t_0|)$.

An intuitive account of the Jain-FCI states then follows. From Eq. (3), a small change $\delta \nu_h = \nu_h - 1/2 \ll \mathcal{O}(1)$

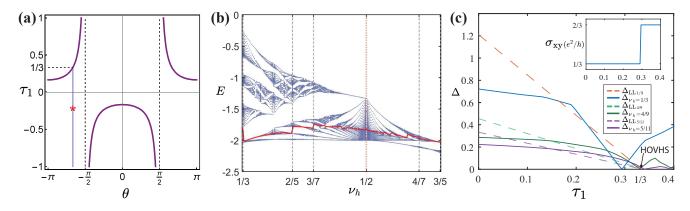


FIG. 4. QPT correlated with the HOVHS at $\nu_h=1/2$. (a) Curve shows the boundaries where the inverse of effective mass at $\nu_h=1/2$ is 0, as a function of θ and $\tau_1=t_1/|t_0|$, the star symbol indicates the set of θ,τ_1 used in Fig. 2(a); (b) The Hofstadter spectrum at $t_0=-1,\tau_1=1/3$ and $\theta=-2\pi/3$, zoomed in to show that the composite fermion gaps are nearly closed; (c) The composite fermion gap versus τ_1 : solid and dashed curves are, respectively, the CF gaps and the effective mass prediction (9), at three different fillings $\nu_h=1/3,4/9,5/11$. The gap closing points converge to $\tau_1=1/3$ where the HOVHS emerges. The inset plots the transition of the Hall conductance σ_{xy} for the $\nu_h=1/3$ state.

away from half-filling is connected to a perturbation in the Chern-Simons field δB ,

$$\delta\nu_{\rm h} = \frac{1}{2}\delta\Phi/\Phi_0 = \frac{1}{2}\delta B \cdot \mathcal{A}_{u.c.}/\Phi_0 \tag{8}$$

where $A_{u.c.} = \frac{3\sqrt{3}}{2}$ is the unit cell area. This extra field δB , in turn, gives rise to a Landau fan with characteristic energy splitting

$$\Delta_{LL} = \hbar \frac{e \, \delta B}{m^*} = \frac{2\Phi_0}{\mathcal{A}_{u.c.}} \frac{\hbar e}{m^*} |\nu_h - 1/2| \ .$$
 (9)

This Landau fan structure is clearly seen in Fig. 2(a), and Eq. (9) provides the correct energy scales as $\nu_h \to \frac{1}{2}$ [33]. Furthermore, according to Eq. (9), $\Delta_{LL} \to 0$ as $m^* \to \infty$, when the band curvature vanishes near the minimum, signaling the onset of a higher order Van Hove singularity (HOVHS)[28, 29], which forms along the $\tau_1 \cos \theta = -1/6$ curves shown in Fig. 4(a), where the denominator of Eq. (7) vanishes. Except for $\theta = \pm \pi/2$, a HOVHS occurs for a certain finite ratio of first and second neighbor hopings; for tMoTe₂ with $\theta = -2\pi/3$, this occurs for $\tau_1 = 1/3$, shown in the solid vertical line in Fig. 4(a).

Fig. 4(b) displays the Hofstadter spectrum at the HOVHS for $\tau_{\text{HOVHS}} = 1/3$, where a significant reduction in gaps in the range $\nu_{\text{h}} = 1/3, 2/5 \dots, 3/5$ is observed, associated with the collapsing of the scale Δ_{LL} .

This feature captures the influence of lattice effects on the structure of CFs in Chern bands, in stark contrast with Landau levels [30, 31]. While the role of HOVHS in promoting competing electronic orders in Chern bands has been recently emphasized[35–38], to our knowledge, the connection between HOVHS and CF states has not received earlier consideration, and is one of the central results of this work.

Remarkably, the proximity to a HOVHS provides a scenario to explore QPTs for a group of composite fermion bands induced by closing of their topological gaps due to lattice effects. To test this scenario, we plot in Fig. 4(c) the CF gap of the $\nu_h = 1/3, 4/9, 5/11$ states as a function of τ_1 for $\theta = -2\pi/3$. Near $\tau_{\text{HOVHS}} = 1/3$, we observe these gaps following a trend similar to that predicted by Eq. (9), with the gap closing approaching τ_{HOVHS} as $|\delta \nu_h| \to 0$, as seen at $\nu_h = 4/9 \approx 0.44$ and $\nu_h = 5/11 \approx 0.45$. The deviation at $\nu_h = 1/3$ represents a correction to the asymptotic expression Eq. (9) due to $\delta \nu_h \sim \mathcal{O}(1)$. For the 1/3 state, the inset shows that this gap closing marks a QPT between a Jain-FCI (C = 1) and a fractal-FCI (C = -2) state with Hall conductances $e^2/3h$ and $2e^2/3h$, respectively. We have also observed similar QPTs for other FCI states such as $\nu_h = 2/5, 3/7, 6/13$ [33], confirming the generality of the quantum criticality in proximity to a HOVHS.

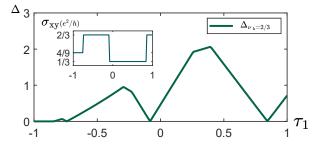


FIG. 5. Composite fermion gap Δ as a function of τ_1 at $\nu_h=2/3$ showing phase transitions at $\Delta=0$. $\theta=-2\pi/3, t_0=-1$. The inset plots the phase transition of σ_{xy} . The domain of $\sigma_{xy}=2/3$ ($\sigma_{xy}=1/3$) corresponds to $-0.74<\tau_1<-0.08$ ($-0.08<\tau_1<0.84$).

We note that a fractal Hofstadter spectrum can also support QPTs outside the HOVHS mechanisms due to individual band touchings. In fact, an important case occurs at $\nu_{\rm h}=2/3$, which does not follow the Landau fan emanating from the compressible state at half-filling. In Fig. 5, we trace the CF gap and Hall conductance at $\nu_{\rm h}=2/3$ in a wide range of $\tau_{\rm l}$. QPTs are observed at multiple ratios $\tau_{\rm l}=t_{\rm l}/|t_{\rm o}|$. Notably, for $-0.74<\tau_{\rm l}<-0.08$, the incompressible state is a Jain-FCI with Hall conductance $2e^2/3h$ topologically consistent with experiments.[6–9] Furthermore, our analysis predicts that interesting behavior may emerge at $\tau_{\rm l}\approx-0.08$ due to competition between distinct FCI states, opening new opportunities for experimental and numerical investigations.

Discussion- In summary, employing a composite fermion theory, we have characterized the topological properties of fractional Chern insulators in tMoTe₂. In addition to the experimentally observed FCI states at 2/3 and 3/5 fillings, our approach reveals several other candidate FCI states, suggesting new pathways to realize topologically ordered phases sans external magnetic fields. We highlight the influence of lattice effects on the stability of fractal CF states and their role in inducing quantum phase transitions through higherorder Van Hove singularities. The development of an effective Haldane-type model for the low-energy bands of tMoTe2 opens the door for future numerical exploration of FCIs via large-scale density matrix renormalization group simulations[39-42]. Expanding this approach to characterize FCIs in multilayer graphene heterostructures [43] is a promising avenue. Furthermore, a time-reversal symmetric generalization of the composite fermion approach can shed light on the experimental evidence[44] for the fractional quantum spin Hall effect [45–48] in moiré tMoTe₂. We leave these open questions for future investigation.

Acknowledgments—We are grateful to Andrei Bernevig, Jainendra Jain, and Nicolas Regnault for stimulating discussions. This research was supported by the U.S. Department of Energy, Office of Science, Basic Energy Sciences, under Award DE-SC0023327.

- T. Neupert, L. Santos, C. Chamon, and C. Mudry, Phys. Rev. Lett. 106, 236804 (2011).
- [2] D. N. Sheng, Z.-C. Gu, K. Sun, and L. Sheng, Nature Communications 2, 389 EP (2011).
- [3] E. Tang, J.-W. Mei, and X.-G. Wen, Phys. Rev. Lett. 106, 236802 (2011).
- [4] K. Sun, Z. Gu, H. Katsura, and S. Das Sarma, Phys. Rev. Lett. 106, 236803 (2011).
- [5] N. Regnault and B. A. Bernevig, Phys. Rev. X 1, 021014 (2011).
- [6] J. Cai, E. Anderson, C. Wang, X. Zhang, X. Liu, W. Holtzmann, Y. Zhang, F. Fan, T. Taniguchi, K. Watanabe, et al., Nature 622, 63 (2023).

- [7] Y. Zeng, Z. Xia, K. Kang, J. Zhu, P. Knüppel, C. Vaswani, K. Watanabe, T. Taniguchi, K. F. Mak, and J. Shan, Nature 622, 69 (2023).
- [8] H. Park, J. Cai, E. Anderson, Y. Zhang, J. Zhu, X. Liu, C. Wang, W. Holtzmann, C. Hu, Z. Liu, et al., Nature 622, 74 (2023).
- [9] F. Xu, Z. Sun, T. Jia, C. Liu, C. Xu, C. Li, Y. Gu, K. Watanabe, T. Taniguchi, B. Tong, et al., Physical Review X 13, 031037 (2023).
- [10] H. Li, U. Kumar, K. Sun, and S.-Z. Lin, Physical Review Research 3, L032070 (2021).
- [11] V. Crépel and L. Fu, Physical Review B 107, L201109 (2023).
- [12] C. Wang, X.-W. Zhang, X. Liu, Y. He, X. Xu, Y. Ran, T. Cao, and D. Xiao, Physical Review Letters 132, 036501 (2024).
- [13] A. P. Reddy, F. Alsallom, Y. Zhang, T. Devakul, and L. Fu, Physical Review B 108, 085117 (2023).
- [14] Y. Jia, J. Yu, J. Liu, J. Herzog-Arbeitman, Z. Qi, H. Pi, N. Regnault, H. Weng, B. A. Bernevig, and Q. Wu, Physical Review B 109, 205121 (2024).
- [15] F. Wu, T. Lovorn, E. Tutuc, I. Martin, and A. MacDonald, Physical review letters 122, 086402 (2019).
- [16] B. I. Halperin and J. K. Jain, *Fractional quantum hall effects: new developments* (World Scientific, 2020).
- [17] E. Y. Andrei, D. K. Efetov, P. Jarillo-Herrero, A. H. Mac-Donald, K. F. Mak, T. Senthil, E. Tutuc, A. Yazdani, and A. F. Young, Nature Reviews Materials 6, 201 (2021).
- [18] J. K. Jain, Physical review letters 63, 199 (1989).
- [19] A. Lopez and E. Fradkin, Phys. Rev. B 44, 5246 (1991).
- [20] A. Kol and N. Read, Phys. Rev. B 48, 8890 (1993).
- [21] G. Möller and N. R. Cooper, Phys. Rev. Lett. **115**, 126401 (2015).
- [22] G. Murthy and R. Shankar, Phys. Rev. B 86, 195146 (2012).
- [23] R. Sohal, L. H. Santos, and E. Fradkin, Phys. Rev. B 97, 125131 (2018).
- [24] J. Wang and L. H. Santos, Phys. Rev. Lett. 125, 236805 (2020).
- [25] F. D. M. Haldane, Phys. Rev. Lett. 61, 2015 (1988).
- [26] D. R. Hofstadter, Physical Review B 14, 2239 (1976), publisher: American Physical Society.
- [27] H. Goldman, A. P. Reddy, N. Paul, and L. Fu, Phys. Rev. Lett. 131, 136501 (2023).
- [28] A. Shtyk, G. Goldstein, and C. Chamon, Physical Review B **95**, 035137 (2017).
- [29] N. F. Yuan, H. Isobe, and L. Fu, Nature communications 10, 5769 (2019).
- [30] B. I. Halperin, P. A. Lee, and N. Read, Physical Review B 47, 7312 (1993).
- [31] D. T. Son, Physical Review X 5, 031027 (2015).
- [32] J. Dong, J. Wang, P. J. Ledwith, A. Vishwanath, and D. E. Parker, Phys. Rev. Lett. 131, 136502 (2023).
- [33] See Supplemental Material for details on derivation of the effective Hamiltonian in the presence of Chern-Simons gauge field, Chern-Simons theory of flux attachment and its relation to composite fermions, analytic calculation of the effective mass at half-filling, the Landau-fan close to half-filling and more examples of the correlation between QPT and HOVHS.
- [34] D. J. Thouless, M. Kohmoto, M. P. Nightingale, and M. den Nijs, Physical Review Letters **49**, 405 (1982), publisher: American Physical Society.
- [35] P. Castro, D. Shaffer, Y.-M. Wu, and L. H. Santos, Phys. Rev. Lett. 131, 026601 (2023).
- [36] Ö. M. Aksoy, A. Chandrasekaran, A. Tiwari, T. Neupert, C. Chamon, and C. Mudry, Physical Review B 107, 205129

- (2023).
- [37] L. Pullasseri and L. H. Santos, arXiv preprint arXiv:2402.16772 (2024).
- [38] Z. Wu, Y.-M. Wu, and F. Wu, Physical Review B 107, 045122 (2023).
- [39] L. Cincio and G. Vidal, Phys. Rev. Lett. 110, 067208 (2013).
- [40] A. G. Grushin, J. Motruk, M. P. Zaletel, and F. Pollmann, Phys. Rev. B 91, 035136 (2015).
- [41] T.-S. Zeng and D. N. Sheng, Phys. Rev. B 97, 035151 (2018).
- [42] B. Andrews, T. Neupert, and G. Möller, Physical Review B 104, 125107 (2021).
- [43] Z. Lu, T. Han, Y. Yao, A. P. Reddy, J. Yang, J. Seo, K. Watanabe, T. Taniguchi, L. Fu, and L. Ju, Nature 626, 759 (2024).
- [44] K. Kang, B. Shen, Y. Qiu, Y. Zeng, Z. Xia, K. Watanabe, T. Taniguchi, J. Shan, and K. F. Mak, Nature 628, 522 (2024).
- [45] B. A. Bernevig and S.-C. Zhang, Physical review letters 96, 106802 (2006).
- [46] M. Levin and A. Stern, Physical review letters 103, 196803 (2009).
- [47] L. Santos, T. Neupert, S. Ryu, C. Chamon, and C. Mudry, Physical Review B 84, 165138 (2011).
- [48] T. Neupert, L. Santos, S. Ryu, C. Chamon, and C. Mudry, Physical Review B 84, 165107 (2011).

Supplemental Materials

Tianhong Lu¹ and Luiz H. Santos¹

¹Department of Physics, Emory University, 400 Dowman Drive, Atlanta, GA 30322, USA (Dated: Aug 16, 2024)

Sec. I describes the Haldane Hamiltonian for the two top bands of tMoTe $_2$. In Sec. II, we derive the effective Hamiltonian coupled to the Chern-Simons gauge field. Sec. III discussed the Chern-Simons theory of flux attachment and its relation to composite fermions. In Sec. IV, we provide details of the analytical calculation of the effective mass at half-filling ($\nu_h=1/2$), and perform linear regression on the Hofstadter spectrum close to half-filling. Furthermore, we provide three more examples of Fig. 4(c) at $\nu_h=2/5,3/7,6/13$, as well as generalize the HOVHS to the $\tau_2\neq 0$ scenario.

I. EFFECTIVE HAMILTONIAN IN THE REAL SPACE

We chose nearest neighbor vectors to be $\boldsymbol{\xi}_1=a(1,0)$, $\boldsymbol{\xi}_2=a(-1/2,+\sqrt{3}/2)$, $\boldsymbol{\xi}_3=a(-1/2,-\sqrt{3}/2)$. Henceforth, a=1. The primitive vectors of the Bravais lattice are $\boldsymbol{a}_1=\boldsymbol{\xi}_1-\boldsymbol{\xi}_2=(3/2,-\sqrt{3}/2)$ and $\boldsymbol{a}_2=\boldsymbol{\xi}_1-\boldsymbol{\xi}_3=(3/2,\sqrt{3}/2)$. The lattice vectors are thus $\boldsymbol{r}=m\,\boldsymbol{a}_1+n\,\boldsymbol{a}_2$ with $m,n\in\mathbb{Z}$. We arrange the honeycomb lattice such that $A_{m,n}=\psi_{\boldsymbol{r}=m\,\boldsymbol{a}_1+n\,\boldsymbol{a}_2}$ and $B_{m,n}=\psi_{\boldsymbol{r}+\boldsymbol{t}_1=m\,\boldsymbol{a}_1+n\,\boldsymbol{a}_2+\boldsymbol{t}_1}$, as shown in the Fig. S1.

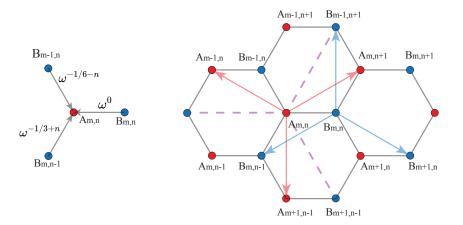


FIG. S1. Left: arrows indicate direction of hopping (i.e. towards site $A_{m,n}$) and the Peierls phase accumulated. Right: arrows indicate direction of NNN hopping amplitude $t_1e^{i\theta}$. Dashed line denotes the third-neighbor hopping. The accumulated Peierls phase in along the NNN hopping can be directly obtained from the phases on the left and the fact that the Aharonov-Bohm phase experience by a charged particle is $e^{\pm i2\pi\phi_{\rm triangle}/\phi_0}$ where \pm indicates CCW/CW directions and $\phi_{\rm triangle}=\phi_0/6$ is the flux in a triangle that has a blue arrow as one of the edges.

A. The origin of the phase factor

The low energy description of tMoTe₂ can be modeled via a two-layer spin-polarized continuum model[15], take spin $\sigma = 1$ for example,

$$\mathcal{H}_{\uparrow} = \begin{pmatrix} -\frac{\hbar^{2}(\mathbf{k} - \mathbf{\kappa}_{+})^{2}}{2m^{*}} + \Delta_{\mathfrak{b}}(\mathbf{r}) & \Delta_{T}(\mathbf{r}) \\ \Delta_{T}^{\dagger}(\mathbf{r}) & -\frac{\hbar^{2}(\mathbf{k} - \mathbf{\kappa}_{-})^{2}}{2m^{*}} + \Delta_{\mathfrak{t}}(\mathbf{r}) \end{pmatrix}$$
(S1)

where $\kappa_{\pm} = (-\sqrt{3}, \pm 1) \cdot 2\pi/(3a_0)\theta$ is the relative momentum shift caused by the twisting (θ) of the two layers, and a_0 is the lattice constant of mono-layer MoTe₂.

The momentum shift produces a phase factor $\exp(-i\kappa_{\pm}\cdot r)c_{\ell=\pm,\sigma=1,r}$ in the tight binding model (1) when hopping within the same sublattices (same layers). Take counterclockwise AA hopping (t_1) for example, $\delta_1 \in \{\vec{a_2}, -\vec{a_1}, \vec{a_1} - \vec{a_2}\}$ where $|\delta_1| = a_0/\theta$ connect two A sites. The full hopping term is $t_1 \exp(i\kappa_{+} \cdot \delta_1)c_{+,\sigma=1,r+\delta_1}^{\dagger}c_{+,\sigma=1,r}$, where

$$\kappa_{+} \cdot \vec{a_{2}} = (-\sqrt{3}, 1) \cdot 2\pi/(3a_{0})\theta \cdot (\sqrt{3}/2, 1/2)a_{0}/\theta = -2\pi/3$$

$$\kappa_{+} \cdot (-\vec{a_{1}}) = (-\sqrt{3}, 1) \cdot 2\pi/(3a_{0})\theta \cdot (-\sqrt{3}/2, 1/2)a_{0}/\theta = 4\pi/3 = -2\pi/3$$

$$\kappa_{+} \cdot (\vec{a_{1}} - \vec{a_{2}}) = (-\sqrt{3}, 1) \cdot 2\pi/(3a_{0})\theta \cdot (0, -1)a_{0}/\theta = -2\pi/3$$
(S2)

which give rise to the phase $\theta_{\sigma=1}^{\,e}=-2\pi/3$. The other spin $\sigma=-1$ can be mapped to by the time reversal transformation, which can be summarized as $\theta_{\sigma}^{\,e}=-2\pi\sigma/3$.

B. Two-band Haldane model

The model contains a NN hopping of strength t_0 and a complex hopping $t_1 e^{i\theta}$ as indicated in Fig. S1 (right),

$$H = H_0 + H_1 \equiv H_0 + H_{AA} + H_{BB} \,, \tag{S3}$$

where

$$H_0 = t_0 \sum_{m,n} \left(A_{m,n}^{\dagger} B_{m,n} + A_{m,n}^{\dagger} B_{m-1,n} + A_{m,n}^{\dagger} B_{m,n-1} \right) + \text{H.c.},$$
 (S4)

$$H_{AA} = t_1 e^{i\theta} \sum_{m,n} \left(A_{m,n+1}^{\dagger} A_{m,n} + A_{m-1,n}^{\dagger} A_{m,n} + A_{m+1,n-1}^{\dagger} A_{m,n} \right) + \text{H.c.}$$
 (S5)

and

$$H_{BB} = t_1 e^{i\theta} \sum_{m,n} \left(B_{m-1,n+1}^{\dagger} B_{m,n} + B_{m,n-1}^{\dagger} B_{m,n} + B_{m+1,n}^{\dagger} B_{m,n} \right) + \text{H.c.}.$$
 (S6)

Defining the Fourier transform of the fermionic operators as

$$A_{\mathbf{r}} \equiv A_{m,n} = \frac{1}{\sqrt{N}} \sum_{\mathbf{k} \in BZ} e^{i\mathbf{k} \cdot \mathbf{r}} A_{\mathbf{k}}, \quad B_{\mathbf{r}} \equiv B_{m,r} = \frac{1}{\sqrt{N}} \sum_{\mathbf{k} \in BZ} e^{i\mathbf{k} \cdot \mathbf{r}} B_{\mathbf{k}},$$
 (S7)

leads to

$$H_0 = \sum_{\mathbf{k}} A_{\mathbf{k}}^{\dagger} B_{\mathbf{k}} t_0 (1 + e^{-ik_1} + e^{-ik_2}) + \text{H.c.},$$
 (S8)

$$H_{AA} = \sum_{\mathbf{k}} A_{\mathbf{k}}^{\dagger} A_{\mathbf{k}} t_1 e^{i\theta} (e^{-ik_2} + e^{ik_1} + e^{i(-k_1 + k_2)}) + \text{H.c.}$$
 (S9)

$$H_{BB} = \sum_{\mathbf{k}} B_{\mathbf{k}}^{\dagger} B_{\mathbf{k}} t_1 e^{i\theta} (e^{ik_2} + e^{-ik_1} + e^{i(k_1 - k_2)}) + \text{H.c.}$$
 (S10)

All in all, the model is written as

$$H = \sum_{\mathbf{k}} \left(A_{\mathbf{k}}^{\dagger} \ B_{\mathbf{k}}^{\dagger} \right) \begin{pmatrix} t_1 e^{i\theta} (e^{-ik_2} + e^{ik_1} + e^{i(-k_1 + k_2)}) + \text{c.c.} & t_0 (1 + e^{-ik_1} + e^{-ik_2}) \\ t_0 (1 + e^{ik_1} + e^{ik_2}) & t_1 e^{i\theta} (e^{ik_2} + e^{-ik_1} + e^{i(k_1 - k_2)}) + \text{c.c.} \end{pmatrix} \begin{pmatrix} A_{\mathbf{k}} \\ B_{\mathbf{k}} \end{pmatrix}$$
 (S11)

II. HOFSTADTER BANDS

Perpendicular to the plane of the lattice we consider is a uniform Chern-Simons field $\mathbf{B} = \nabla \times \mathbf{a}$ and we adopt the gauge $\mathbf{a} = B(x + \sqrt{3}y)\vec{e}_y$. The area of the unit cell is $A_{u.c.} = 3\sqrt{3}/2$ which gives a flux $\phi = B \, 3\sqrt{3}/2$. With B in the positive direction, this gives a positive counter-clockwise phase $e^{i(q/\hbar)} \oint dl \cdot \mathbf{a} = e^{i(q/\hbar)\phi} = e^{i2\pi\phi/\phi_0}$, where $\phi_0 = q/h$. Henceforth, we define $\omega = e^{i2\pi\phi/\phi_0}$ and we will be considering the case where $\phi/\phi_0 = p/q$ is a rational number.

We describe the effect of the Chern-Simons gauge field via a Peierls substitution according to

$$t_{\boldsymbol{r},\boldsymbol{r}'} \psi_{\boldsymbol{r}}^{\dagger} \psi_{\boldsymbol{r}'} \to t_{\boldsymbol{r},\boldsymbol{r}'} e^{i(2\pi/\phi_0) \int_{\boldsymbol{r}'}^{\boldsymbol{r}} d\boldsymbol{l} \cdot \boldsymbol{a}} \psi_{\boldsymbol{r}}^{\dagger} \psi_{\boldsymbol{r}'}.$$
 (S12)

A. Nearest neighbor hopping

Fig. S1 (left) shows the Peiers phases accumulated a charged particle that hops into the $A_{m,n}$ site from its nearest neighbor B sites. This leads to the tight-binding Hamiltonian

$$H_0 = t_0 \sum_{m,n} \left(A_{m,n}^{\dagger} B_{m,n} + \omega^{-1/6-n} A_{m,n}^{\dagger} B_{m-1,n} + \omega^{-1/3+n} A_{m,n}^{\dagger} B_{m,n-1} \right) + \text{H.c.}$$
 (S13)

We see that the Hamiltonian has an effective translation symmetry $(m,n) \to (m+1,n+q)$, which embodies the magnetic translation symmetry of the Hamiltonian in the presence of an external magnetic field. Naturally, we extend the unit cell along the a_2 direction such that the system has a magnetic unit cell with $2 \times q$ sites and the primitive lattice vectors are $a_1' = a_1$ and $a_2' = q \, a_2$. Accordingly, we define reciprocal lattice vectors of the magnetic BZ as g_1' and g_2' via $a_i' \cdot g_j' = 2\pi \delta_{ij}$, and parameterized momentum via $k = k_1 g_1' + k_2 g_2'$.

Letting n = q r + s with $r \in \mathbb{Z}$ and s = 0, ..., q - 1, we introduce subalttice operators as

$$A_{m,n} = A_{m,q\,r+s} \equiv A_{m,r}^{(s)} \equiv A_{\mathbf{R}}^{(s)}, \quad B_{m,n} = B_{m,q\,r+s} \equiv B_{m,r}^{(s)} \equiv B_{\mathbf{R}}^{(s)},$$
 (S14)

where $R = ma_1^{'} + ra_2^{'}$ is the position of the magnetic unit cell, and their Fourier transforms

$$A_{m,r}^{(s)} = \frac{1}{\sqrt{N}} \sum_{k \in MBZ} e^{ik \cdot R} A_k^{(s)}, \quad B_{m,r}^{(s)} = \frac{1}{\sqrt{N}} \sum_{k \in MBZ} e^{ik \cdot R} B_k^{(s)}$$
 (S15)

and express each of the terms of the Hamiltonian (S13) as

$$X_1 = \sum_{m,n} A_{m,n}^{\dagger} B_{m,n} = \sum_{m,r} \sum_{s=0}^{q-1} (A_{m,r}^s)^{\dagger} B_{m,r}^s = \sum_{k} \sum_{s=0}^{q-1} (A_k^s)^{\dagger} B_k^s,$$
 (S16)

$$X_{2} = \sum_{m,n} \omega^{-1/6-n} A_{m,n}^{\dagger} B_{m-1,n} = \sum_{m,r} \sum_{s=0}^{q-1} \omega^{-1/6-s} (A_{m,r}^{s})^{\dagger} B_{m-1,r}^{s} = \sum_{k} \sum_{s=0}^{q-1} \omega^{-1/6-s} e^{-ik_{1}} (A_{k}^{s})^{\dagger} B_{k}^{s}, \qquad (S17)$$

and

$$X_{3} = \sum_{m,n} \omega^{-1/3+n} A_{m,n}^{\dagger} B_{m,n-1} = \sum_{m,r} \sum_{q=0}^{q-1} \omega^{-1/3+s} A_{m,qr+s}^{\dagger} B_{m,qr+s-1}$$

$$= \sum_{m,r} \left[\omega^{-1/3} A_{m,qr}^{\dagger} B_{m,qr-1} + \sum_{q=1}^{q-1} \omega^{-1/3+s} A_{m,qr+s}^{\dagger} B_{m,qr+s-1} \right]$$

$$= \sum_{m,r} \left[\omega^{-1/3} \left(A_{m,r}^{(0)} \right)^{\dagger} B_{m,r-1}^{(q-1)} + \sum_{q=1}^{q-1} \omega^{-1/3+s} \left(A_{m,r}^{(s)} \right)^{\dagger} B_{m,r}^{(s-1)} \right]$$

$$= \sum_{k} \left[\omega^{-1/3} e^{-ik_{2}} \left(A_{k}^{(0)} \right)^{\dagger} B_{k}^{(q-1)} + \sum_{q=1}^{q-1} \omega^{-1/3+s} \left(A_{k}^{(s)} \right)^{\dagger} B_{k}^{(s-1)} \right]$$

$$= \sum_{k} \left[\omega^{-1/3} e^{-ik_{2}} \left(A_{k}^{(0)} \right)^{\dagger} B_{k}^{(q-1)} + \sum_{q=1}^{q-1} \omega^{-1/3+s} \left(A_{k}^{(s)} \right)^{\dagger} B_{k}^{(s-1)} \right]$$

Then the nearest neighbor Hamiltonian $H_0 = t_0 (X_1 + X_2 + X_3) + \text{H.c.}$ then reads

$$H_{0} = t_{0} \sum_{\mathbf{k}} \sum_{s=0}^{q-1} (1 + \omega^{-1/6-s} e^{-ik_{1}}) (A_{\mathbf{k}}^{s})^{\dagger} B_{\mathbf{k}}^{s} + \text{H.c.}$$

$$t_{0} \sum_{\mathbf{k}} \left[\omega^{-1/3} e^{-ik_{2}} (A_{\mathbf{k}}^{(0)})^{\dagger} B_{\mathbf{k}}^{(q-1)} + \sum_{q=1}^{q-1} \omega^{-1/3+s} (A_{\mathbf{k}}^{(s)})^{\dagger} B_{\mathbf{k}}^{(s-1)} \right] + \text{H.c.}$$
(S19)

B. Next-nearest neighbor hopping

The next-nearest neighbor Hamiltonian

$$H_1 = H_{AA} + H_{BB} \tag{S20}$$

corresponds to hopping between equal sublattices.

The AA hopping - with the arrows in Fig. S1 (right) indicates the direction with topological hopping $t_1e^{i\theta}$ - is given by

$$H_{AA} = t_1 e^{i\theta} \sum_{m,n} \left(\omega^{n+1/2} A_{m,n+1}^{\dagger} A_{m,n} + \omega^n A_{m-1,n}^{\dagger} A_{m,n} + \omega^{1-2n} A_{m+1,n-1}^{\dagger} A_{m,n} \right) + \text{H.c.}$$
 (S21)

Fourier transforming,

$$H_{AA} = t_{1}e^{i\theta} \sum_{\mathbf{k}} \left[\sum_{s=0}^{q-2} \omega^{s+1/2} A_{\mathbf{k}}^{s+1\dagger} A_{\mathbf{k}}^{s} + \omega^{(q-1)+1/2} e^{-ik_{2}} A_{\mathbf{k}}^{0\dagger} A_{\mathbf{k}}^{q-1} \right]$$

$$+ t_{1}e^{i\theta} \sum_{\mathbf{k}} \sum_{s=0}^{q-1} \omega^{s} e^{ik_{1}} A_{\mathbf{k}}^{s\dagger} A_{\mathbf{k}}^{s}$$

$$+ t_{1}e^{i\theta} \sum_{\mathbf{k}} \left[\omega^{1} e^{-ik_{1}+ik_{2}} A_{\mathbf{k}}^{q-1\dagger} A_{\mathbf{k}}^{0} + \sum_{s=1}^{q-1} \omega^{1-2s} e^{-ik_{1}} A_{\mathbf{k}}^{s-1\dagger} A_{\mathbf{k}}^{s} \right]$$

$$+ \text{H.c.}$$
(S22)

The BB hopping - with the arrows in Fig. S1 (right) indicates the direction with topological hopping $t_1e^{i\theta}$ - is given by

$$H_{BB} = t_1 e^{i\theta} \sum_{m,n} \left(\omega^{2n+5/3} B_{m-1,n+1}^{\dagger} B_{m,n} + \omega^{1/6-n} B_{m,n-1}^{\dagger} B_{m,n} + \omega^{-1/3-n} B_{m+1,n}^{\dagger} B_{m,n} \right) + \text{H.c.}$$
 (S23)

By Fourier transform, we get

$$H_{BB} = t_{1}e^{i\theta} \sum_{\mathbf{k}} \left[\sum_{s=0}^{q-2} \omega^{5/3+2s} e^{ik_{1}} B_{\mathbf{k}}^{s+1\dagger} B_{\mathbf{k}}^{s} + \omega^{5/3+2(q-1)} e^{ik_{1}-ik_{2}} B_{\mathbf{k}}^{0\dagger} B_{\mathbf{k}}^{q-1} \right]$$

$$+ t_{1}e^{i\theta} \sum_{\mathbf{k}} \left[\sum_{s=1}^{q-1} \omega^{1/6-s} B_{\mathbf{k}}^{s-1\dagger} B_{\mathbf{k}}^{s} + \omega^{1/6} e^{ik_{2}} B_{\mathbf{k}}^{q-1\dagger} B_{\mathbf{k}}^{0} \right]$$

$$+ t_{1}e^{i\theta} \sum_{\mathbf{k}} \sum_{s=0}^{q-1} \omega^{-1/3-s} e^{-ik_{1}} B_{\mathbf{k}}^{s\dagger} B_{\mathbf{k}}^{s}$$

$$+ H c$$
(S24)

C. Third-nearest neighbor hopping

The third-nearest neighbor Hamiltonian

$$H_2 = t_2 \sum_{m,n} \left(\omega^{2n+4/3} B_{m-1,n+1}^{\dagger} A_{m,n} + \omega^{2/3-2n} B_{m+1,n-1}^{\dagger} A_{m,n} + \omega^0 B_{m-1,n-1}^{\dagger} A_{m,n} \right) + \text{H.c.}$$
 (S25)

corresponds to hopping between sublattices across the hexagon as denoted in Fig. S1.

Fourier transforming,

$$H_2 = t_2(X_1 + X_2 + X_3) + \text{H.c.}$$
 (S26)

where

$$X_{1} = \sum_{m,n} \omega^{2n+4/3} B_{m-1,n+1}^{\dagger} A_{m,n} = \sum_{m,r} \sum_{s=0}^{q-1} \omega^{2s+4/3} B_{m-1,qr+s+1}^{\dagger} A_{m,qr+s}$$

$$= \sum_{m,r} (\omega^{2(q-1)+4/3} B_{m-1,qr+q}^{\dagger} A_{m,qr+q-1} + \sum_{s=0}^{q-2} \omega^{2s+4/3} B_{m-1,qr+s+1}^{\dagger} A_{m,qr+s})$$

$$= \sum_{k} \sum_{s=0}^{q-2} \omega^{2s+4/3} e^{ik_{1}} B_{k}^{(s+1)\dagger} A_{k}^{(s)} + \omega^{-2/3} e^{ik_{1}-ik_{2}} B_{k}^{(0)\dagger} A_{k}^{(q-1)}$$
(S27)

$$X_{2} = \sum_{m,n} \omega^{2/3 - 2n} B_{m+1,n-1}^{\dagger} A_{m,n} = \sum_{m,r} \sum_{s=0}^{q-1} \omega^{2/3 - 2s} B_{m+1,qr+s-1}^{\dagger} A_{m,qr+s}$$

$$= \sum_{m,r} (\sum_{s=1}^{q-1} \omega^{2/3 - 2s} B_{m+1,qr+s-1}^{\dagger} A_{m,qr+s} + \omega^{2/3} B_{m+1,qr-1}^{\dagger} A_{m,qr+0})$$

$$= \sum_{k} (\sum_{s=1}^{q-1} e^{-ik_{1}} \omega^{2/3 - 2s} B_{k}^{(s-1)\dagger} A_{k}^{(s)} + \omega^{2/3} e^{-ik_{1} + ik_{2}} B_{k}^{(q-1)\dagger} A_{k}^{(0)})$$
(S28)

$$X_{3} = \sum_{m,n} B_{m-1,n-1}^{\dagger} A_{m,n} = \sum_{m,r} \sum_{s=0}^{q-1} B_{m-1,qr+s-1}^{\dagger} A_{m,qr+s}$$

$$= \sum_{m,r} \sum_{s=1}^{q-1} B_{m-1,qr+s-1}^{\dagger} A_{m,qr+s} + B_{m-1,qr-1}^{\dagger} A_{m,qr+0}$$

$$= \sum_{k} \sum_{s=1}^{q-1} e^{ik_{1}} B_{k}^{(s-1)\dagger} A_{k}^{(s)} + e^{ik_{1}+ik_{2}} B_{k}^{(q-1)\dagger} A_{k}^{(0)}$$
(S29)

III. CHERN-SIMONS THEORY OF FLUX ATTACHMENT

The composite fermion theory characterizes an incompressible state of a partially filled topological band in terms of a band insulator of composite fermions, which are bound states of an electron (or hole) and an even number 2p of flux quanta $\phi_0 = h/e = 2\pi$ (in units where $\hbar = e = 1$).

To accomplish the flux attachment, we introduce a Chern-Simons statistical gauge field a_{μ} and impose the condition

$$(2p) J^{\mu} = \frac{1}{2\pi} \varepsilon^{\mu\nu\lambda} \partial_{\nu} a_{\lambda} , \qquad (S30)$$

where J^{μ} is the number current density. To understand the significance of Eq. S30, consider the $\mu=0$ equation

$$(2p) J^0 = \frac{1}{2\pi} \varepsilon^{0ij} \partial_i a_j , \qquad (S31)$$

where J^0 is the number density. Integrating over space and using Stoke's equation

$$(2p) \int d^2 \mathbf{r} J^0 = \frac{1}{2\pi} \int d^2 \mathbf{r} \varepsilon^{0ij} \partial_i a_j = \frac{1}{2\pi} \oint \mathbf{a} \cdot d\mathbf{\ell}.$$
 (S32)

Since the right hand side gives the Chern-Simons flux divided by the flux quantum (recall $\phi_0 = 2\pi$), this equation establishes that each particle is attached to 2p flux quanta.

It turns out that Eq. S30 can be obtained as the Euler-Lagrange equation of motion of a *local* field theory as follows. First, because J^{μ} is a conserved current, that is $\partial_{\mu}J^{\mu}=0$, it can be expressed in terms of the gradient of a gauge field b_{μ} as follows,

$$J^{\mu} \equiv \frac{1}{2\pi} \varepsilon^{\mu\nu\lambda} \partial_{\nu} b_{\lambda} \,. \tag{S33}$$

Eq. S33 describes a particle-vortex duality transformation in (2 + 1) dimensions. Consider now the action

$$S_1 = \int d^3x \mathcal{L} = \int d^3x \left(-\frac{2p}{4\pi} \varepsilon^{\mu\nu\lambda} b_\mu \partial_\nu b_\lambda + \frac{1}{2\pi} \varepsilon^{\mu\nu\lambda} a_\mu \partial_\nu b_\lambda \right)$$
 (S34)

Then, it is straightforward to verify that

$$\frac{\delta S_1}{\delta b_{\mu}} = 0 \quad \Leftrightarrow \quad \frac{2p}{2\pi} \varepsilon^{\mu\nu\lambda} \partial_{\nu} b_{\lambda} = \frac{1}{2\pi} \varepsilon^{\mu\nu\lambda} \partial_{\nu} a_{\lambda} \,, \tag{S35}$$

which is the flux attachment condition Eq. S30.

Now, we write general action that contains fermions and the gauge fields

$$S_2 = \int d^3x \mathcal{L} = \int d^3x \left(\mathcal{L}(\psi^{\dagger}, \psi, a_{\mu}) - \frac{2p}{4\pi} \varepsilon^{\mu\nu\lambda} b_{\mu} \partial_{\nu} b_{\lambda} + \frac{1}{2\pi} \varepsilon^{\mu\nu\lambda} a_{\mu} \partial_{\nu} b_{\lambda} \right)$$
 (S36)

where $\mathcal{L}(\psi^{\dagger}, \psi, a_{\mu})$ is the Lagrangian describing fermions coupled to the statistical gauge field a_{μ} . When fermions forms a gapped insulator state, integrating out fermions results in a *universal* Chern-Simons response

$$S_3 = \int d^3x \mathcal{L} = \int d^3x \left(\frac{C}{4\pi} \varepsilon^{\mu\nu\lambda} a_\mu \partial_\nu a_\lambda - \frac{2p}{4\pi} \varepsilon^{\mu\nu\lambda} b_\mu \partial_\nu b_\lambda + \frac{1}{2\pi} \varepsilon^{\mu\nu\lambda} a_\mu \partial_\nu b_\lambda \right)$$
 (S37)

where C is the Chern-number of the fermionic insulator, which in this case is the Chern number of the composite fermion state.

To probe this state's response, we turn on an external probe field A_{μ} minimally coupled to the charge current $q J^{\mu}$ (q=-e for the electron) by adding the term $-J^{\mu}A_{\mu}=-\frac{1}{2\pi}\varepsilon^{\mu\nu\lambda}A_{\mu}\partial_{\nu}b_{\lambda}$, which results in the action

$$S_4 = \int d^3x \mathcal{L} = \int d^3x \left(\frac{C}{4\pi} \varepsilon^{\mu\nu\lambda} a_\mu \partial_\nu a_\lambda - \frac{2p}{4\pi} \varepsilon^{\mu\nu\lambda} b_\mu \partial_\nu b_\lambda + \frac{1}{2\pi} \varepsilon^{\mu\nu\lambda} a_\mu \partial_\nu b_\lambda - \frac{1}{2\pi} \varepsilon^{\mu\nu\lambda} A_\mu \partial_\nu b_\lambda \right)$$
 (S38)

We introduce a two-component gauge field

$$a_{\mu}^{I} = \begin{pmatrix} b_{\mu} \\ a_{\mu} \end{pmatrix} \,, \tag{S39}$$

and express the action as

$$S_4 = \int d^3x \mathcal{L} = \int d^3x \left(\frac{1}{4\pi} K_{IJ} \varepsilon^{\mu\nu\lambda} a^I_{\mu} \partial_{\nu} a^J_{\lambda} - Q_I \frac{1}{2\pi} \varepsilon^{\mu\nu\lambda} A_{\mu} \partial_{\nu} a^I_{\lambda} \right)$$
 (S40)

where

$$K = \begin{pmatrix} -2p & 1\\ 1 & C \end{pmatrix}, \quad Q = \begin{pmatrix} 1\\ 0 \end{pmatrix} \tag{S41}$$

are, respectively, the symmetric K-matrix and the charge vector.

Integrating out a^{I} fields gives the response action for the external probe field

$$S_{eff} = \int d^3x \mathcal{L} = -Q^T \cdot K^{-1} \cdot Q \int d^3x \frac{1}{4\pi} \varepsilon^{\mu\nu\lambda} A_\mu \partial_\nu A_\lambda . \tag{S42}$$

From $J^{\mu}=rac{\delta S_{eff}}{\delta A_{\mu}}$, one recovers the Hall conductivity

$$\sigma_{xy} = \frac{C}{2nC+1} \,. \tag{S43}$$

IV. COMPOSITE FERMION GAPS CORRELATED WITH EMERGENT HOVHS

A. Effective mass

At half-filling ($\nu_h = 1/2$), p = 3, q = 1, the Hamiltonian is 2×2 . The nearest neighbor Hamiltonian reads

$$H_{0} = t_{0} \sum_{\mathbf{k}} \sum_{s=0}^{q-1} (1 + \omega^{-1/6 - s} e^{-ik_{1}}) (A_{\mathbf{k}}^{s})^{\dagger} B_{\mathbf{k}}^{s} + \text{H.c.}$$

$$+ t_{0} \sum_{\mathbf{k}} \left[\omega^{-1/3} e^{-ik_{2}} (A_{\mathbf{k}}^{(0)})^{\dagger} B_{\mathbf{k}}^{(q-1)} + \sum_{s=1}^{q-1} \omega^{-1/3 + s} (A_{\mathbf{k}}^{(s)})^{\dagger} B_{\mathbf{k}}^{(s-1)} \right] + \text{H.c.}$$

$$= t_{0} (1 + \omega^{-1/6} e^{-ik_{1}} + \omega^{-1/3} e^{-ik_{2}}) A_{\mathbf{k}}^{\dagger} B_{\mathbf{k}} + \text{H.c.}$$
(S44)

The AA-hopping reads

$$H_{AA} = t_{1}e^{i\theta} \sum_{\mathbf{k}} \left[\sum_{s=0}^{q-2} \omega^{s+1/2} A_{\mathbf{k}}^{s+1\dagger} A_{\mathbf{k}}^{s} + \omega^{(q-1)+1/2} e^{-ik_{2}} A_{\mathbf{k}}^{0\dagger} A_{\mathbf{k}}^{q-1} \right]$$

$$+ t_{1}e^{i\theta} \sum_{\mathbf{k}} \sum_{s=0}^{q-1} \omega^{s} e^{ik_{1}} A_{\mathbf{k}}^{s\dagger} A_{\mathbf{k}}^{s}$$

$$+ t_{1}e^{i\theta} \sum_{\mathbf{k}} \left[\omega^{1} e^{-ik_{1}+ik_{2}} A_{\mathbf{k}}^{q-1\dagger} A_{\mathbf{k}}^{0} + \sum_{s=1}^{q-1} \omega^{1-2s} e^{-ik_{1}} A_{\mathbf{k}}^{s-1\dagger} A_{\mathbf{k}}^{s} \right]$$

$$+ \text{H.c.}$$

$$= t_{1}e^{i\theta} (\omega^{1/2} e^{-ik_{2}} + e^{ik_{1}} + \omega e^{-ik_{1}+ik_{2}}) A_{\mathbf{k}}^{\dagger} A_{\mathbf{k}} + \text{H.c.}$$

$$(S45)$$

The BB-hopping reads

$$H_{BB} = t_{1}e^{i\theta} \sum_{\mathbf{k}} \left[\sum_{s=0}^{q-2} \omega^{5/3+2s} e^{ik_{1}} B_{\mathbf{k}}^{s+1\dagger} B_{\mathbf{k}}^{s} + \omega^{5/3+2(q-1)} e^{ik_{1}-ik_{2}} B_{\mathbf{k}}^{0\dagger} B_{\mathbf{k}}^{q-1} \right]$$

$$+ t_{1}e^{i\theta} \sum_{\mathbf{k}} \left[\sum_{s=1}^{q-1} \omega^{1/6-s} B_{\mathbf{k}}^{s-1\dagger} B_{\mathbf{k}}^{s} + \omega^{1/6} e^{ik_{2}} B_{\mathbf{k}}^{q-1\dagger} B_{\mathbf{k}}^{0} \right]$$

$$+ t_{1}e^{i\theta} \sum_{\mathbf{k}} \sum_{s=0}^{q-1} \omega^{-1/3-s} e^{-ik_{1}} B_{\mathbf{k}}^{s\dagger} B_{\mathbf{k}}^{s}$$

$$+ H.c.$$

$$= t_{1}e^{i\theta} (\omega^{5/3} e^{ik_{1}-ik_{2}} + \omega^{1/6} e^{ik_{2}} + \omega^{-1/3} e^{-ik_{1}}) B_{\mathbf{k}}^{\dagger} B_{\mathbf{k}} + H.c.$$

$$(S46)$$

Collecting previous terms leads to the 2x2 Hamiltonian is

$$H[k_1, k_2, \theta, t_0, t_1] = \begin{pmatrix} H_{AA} & H_0 \\ H_0^* & H_{BB} \end{pmatrix} = h_0(\mathbf{k})\sigma_0 + \sum_{i=1}^3 h_i(\mathbf{k})\sigma_i,$$
 (S47)

with

$$h_{0}(\mathbf{k}) = 2t_{1} \cos \theta \left(\cos k_{1} - \cos k_{2} + \cos(k_{1} - k_{2})\right)$$

$$h_{1}(\mathbf{k}) = t_{0}(1 - \cos k_{1} + \cos k_{2})$$

$$h_{2}(\mathbf{k}) = t_{0}(-\sin k_{1} + \sin k_{2})$$

$$h_{3}(\mathbf{k}) = 2t_{1} \sin \theta \left(-\sin k_{1} - \sin k_{2} + \sin(k_{1} - k_{2})\right)$$
(S48)

The energy of the lower band is directly obtained

$$\varepsilon_{-}(\mathbf{k}) = \frac{H_{AA} + H_{BB}}{2} - \frac{1}{2} \sqrt{(H_{AA} - H_{BB})^2 + 4H_0 H_0^*} = h_0(\mathbf{k}) - |\mathbf{h}(\mathbf{k})|.$$
 (S49)

At $k_1 = -p \cdot \frac{\pi}{3}$, $k_2 = -p \cdot \frac{2\pi}{3}$, E_{low} reaches the minimum, i.e.

$$\partial_{k_1} \varepsilon_{-}(\mathbf{k}) = \partial_{k_2} \varepsilon_{-}(\mathbf{k}) = 0$$

$$\partial_{k_1}^2 \varepsilon_{-}(\mathbf{k}) = \partial_{k_2}^2 \varepsilon_{-}(\mathbf{k}) = \frac{2}{3} |t_0| + 4t_1 \cos(\theta)$$

$$\partial_{k_1} \partial_{k_2} \varepsilon_{-}(\mathbf{k}) = -\frac{1}{3} |t_0| - 2t_1 \cos(\theta)$$
(S50)

Expanding $\varepsilon_{-}(\mathbf{k})$ around the minimum,

$$\varepsilon_{-}(\mathbf{k}) = \varepsilon_{-}^{*} + \frac{1}{2} \left(\frac{2}{3} |t_0| + 4t_1 \cos(\theta) \right) \left(k_1 \quad k_2 \right) \begin{pmatrix} 1 & -1/2 \\ -1/2 & 1 \end{pmatrix} \begin{pmatrix} k_1 \\ k_2 \end{pmatrix}$$
 (S51)

Considering $\mathbf{k} = \frac{k_1}{2\pi} \vec{g}_1 + \frac{k_2}{2\pi} \vec{g}_2$, with $\vec{g}_1 = \frac{4\pi}{3} (1/2, -\sqrt{3}/2)$ and $\vec{g}_2 = \frac{4\pi}{3} (1/2, \sqrt{3}/2)$, gives

resulting in the rotationally invariant parabolic expansion

$$\varepsilon_{-}(\mathbf{k}) = \varepsilon_{-}^{*} + \frac{1}{2} \left(\frac{2}{3} |t_{0}| + 4t_{1} \cos(\theta) \right) \begin{pmatrix} k_{x} & k_{y} \end{pmatrix} \begin{pmatrix} 9/4 & 0 \\ 0 & 9/4 \end{pmatrix} \begin{pmatrix} k_{x} \\ k_{y} \end{pmatrix}$$
 (S53)

from which

$$\varepsilon_{\text{eff}} = \frac{\hbar^2}{2m^*} k^2 = \left(\frac{3}{4} |t_0| + \frac{9}{2} t_1 \cos(\theta)\right) k^2 \tag{S54}$$

yields the effective mass in Eq. (7).

Following the same approach of Eq. (9), we can approximate the slopes of the energy bands in the Landau-fan asymptotically close to the half-filling($\nu_h = 1/2$) according to

$$E_n = E^* + (n+1/2)\hbar\omega_c = E^* + (n+1/2)\frac{4}{3\sqrt{3}}\Phi_0\frac{\hbar e}{m^*}|\nu_h - 1/2| \Rightarrow dE_n/d\delta\nu_h = \pm (n+1/2)\frac{4}{3\sqrt{3}}\Phi_0\frac{\hbar e}{m^*}$$
 (S55)

To compare the slopes in Eq. (S55) with the Hofstadter spectrum, we perform linear regression on the lowest three bands in the Hofstadter spectrum close to the half-filling at $\theta = -2\pi/3$, $t_0 = -1$, $t_1 = -0.2$ as shown in Fig. S2.

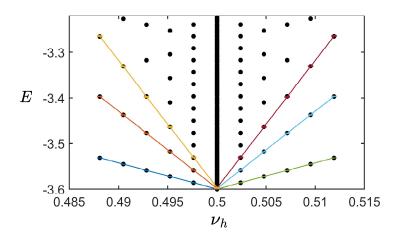


FIG. S2. Linear regression of the lowest three bands in the Landau-fan at $\theta = -2\pi/3$, $t_0 = -1$, $t_1 = -0.2$. Solid dots are the Hofstadter spectrum, solid lines with error bars show the linear regression.

The fitting result compared with Eq. (S55) is summarized in Table. S1, their agreement supports the Landau-fan picture accounted by the effective mass at half-filling.

| Landau-fan Slope | | | |
|--|-----------------------|----------------------|---------------|
| | | | Eq. (S55) |
| | $\nu_{\rm h} < 1/2$ | $\nu_{\rm h} > 1/2$ | - |
| $\Delta E_0 = (0 + 1/2)\hbar\omega_c$ $\Delta E_1 = (1 + 1/2)\hbar\omega_c$ | -5.7128 ± 0.0107 | 5.7171 ± 0.0099 | ± 5.8042 |
| $\Delta E_1 = (1 + 1/2)\hbar\omega_c$ | -16.9621 ± 0.0523 | 16.9793 ± 0.0488 | ± 17.4125 |
| $\Delta E_2 = (2 + 1/2)\hbar\omega_c$ | -27.8583 ± 0.1342 | 27.9012 ± 0.1256 | ± 29.0208 |

TABLE S1. The Landau-fan slopes from linear regression and predicted by Eq. (S55) at $\theta = -2\pi/3$, $t_0 = -1$, $t_1 = -0.2$.

B. QPT correlated with HOVHS for $\nu_h = 2/5, 3/7, 6/13$

Here we present three more examples of Fig. 4(c) at $\nu_h = 2/5, 3/7, 6/13$ (in Fig. S3) to show that the correlation between QPTs and HOVHS is extensive in the Jain-FCI states.

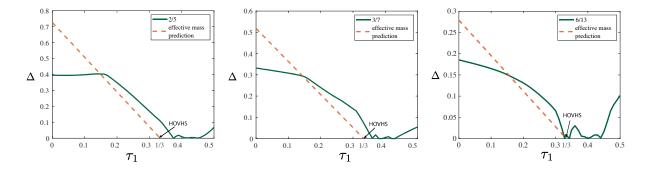


FIG. S3. $\sigma = -1$, $\theta = -2\pi/3$, $t_0 = -1$. The composite fermion gap versus τ_1 . left: $\nu_h = 2/5$, middle: $\nu_h = 3/7$, right: $\nu_h = 6/13$. The green curve shows the gap, the orange line shows the gap predicted for each hole filling by effective mass at $\nu_h = 1/2$ which vanishes at $\tau_1 = 1/3$ as the HOVHS emerges.

C. Generalization of HOVHS to $\tau_2 \neq 0$

In this section, we present generalized results for the HOVHS for $\tau_2 \neq 0$. At half-filling, p = 3, q = 1, then Eq. (S26) reads

$$H_2 = t_2 \left(\omega^{-2/3} e^{ik_1 - ik_2} + \omega^{2/3} e^{-ik_1 + ik_2} + e^{-ik_1 - ik_2} \right) A_{\mathbf{k}}^{\dagger} B_{\mathbf{k}} + \text{H.c.}$$
 (S56)

adding the third-neighbor hopping to Eq. (S47), we can get

$$H[k_1, k_2, \theta, t_0, t_1, t_2] = \begin{pmatrix} H_{AA} & H_0 + H_2 \\ H_0^* + H_2^* & H_{BB} \end{pmatrix} = h_0(\mathbf{k})\sigma_0 + \sum_{i=1}^3 h_i(\mathbf{k})\sigma_i,$$
 (S57)

where

$$h_{0}(\mathbf{k}) = 2t_{1}\cos\theta\left(\cos k_{1} - \cos k_{2} + \cos\left(k_{1} - k_{2}\right)\right)$$

$$h_{3}(\mathbf{k}) = 2t_{1}\sin\theta\left(-\sin k_{1} - \sin k_{2} + \sin\left(k_{1} - k_{2}\right)\right)$$

$$h_{1}(\mathbf{k}) = t_{0}\left(1 - \cos k_{1} + \cos k_{2}\right) + t_{2}\left(2\cos(k_{1} - k_{2}) + \cos(k_{1} + k_{2})\right)$$

$$h_{2}(\mathbf{k}) = t_{0}\left(-\sin k_{1} + \sin k_{2}\right) + t_{2}\sin(k_{1} + k_{2})$$
(S58)

And the dispersion follows Eq. (S49), for simplicity, we fix $\theta = -2\pi/3$ and $t_0 = -1$.

There are three phases as shown in Fig. S4. In phase I, the global minimum of the lower band is fixed at $k_1 = \pi$, $k_2 = 2\pi$, and the parabolic expansion is

$$\varepsilon_{\text{eff}} = \frac{\hbar^2}{2m^*} k^2 = \left(\frac{3}{4} - \frac{9}{4}\tau_1 + 3\tau_2\right) k^2 \tag{S59}$$

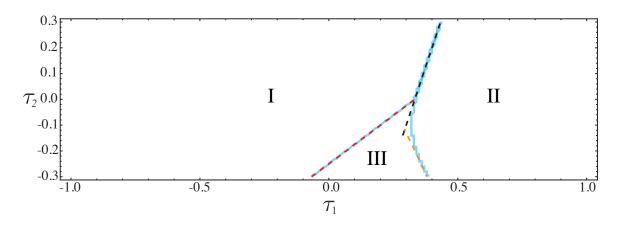


FIG. S4. Phase diagram of global minimum in Eq. (S49). In phase I, the global minimum is fixed at $k_1 = \pi, k_2 = 2\pi$. In phase II, the global minimum is fixed at $k_1 = 5/3\pi, k_2 = 4/3\pi$. In phase III, the minimum forms a Mexican-hat dispersion. Dashed lines mark the theoretic boundaries between each phase, the blue curves show the boundaries by numerical calculations.

and in phase II, the global minimum of the lower band is fixed at $k_1 = 5/3\pi$, $k_2 = 4/3\pi$, and the parabolic expansion is

$$\varepsilon_{\text{eff}} = \frac{\hbar^2}{2m^*} k^2 = \left(\frac{9}{2}\tau_1 - \frac{1}{\tau_1} (-\frac{1}{2} + \tau_2)^2\right) k^2 \tag{S60}$$

while in phase III, the minimum of $\varepsilon_{-}(\mathbf{k})$ forms a Mexican-hat dispersion.

At the interface between phase I and II (black dashed line in Fig. S4), there is no HOVHS observed, while the transition is described by

$$3\tau_1 - \tau_2 - 1 = 0 \tag{S61}$$

At the interface between phase I and III (red dashed line in Fig. S4), the HOVHS occurs when effective mass m^* diverges, which is characterized by

$$\frac{3}{4} - \frac{9}{4}\tau_1 + 3\tau_2 = 0 \tag{S62}$$

At the interface between phase II and III (orange dashed line in Fig. S4), the HOVHS is observed when effective mass m^* diverges, which is characterized by

$$\frac{9}{2}\tau_1 - \frac{1}{\tau_1}(-\frac{1}{2} + \tau_2)^2 = 0 \tag{S63}$$