# Spectral functions with infinite projected entangled-pair states

Juan Diego Arias Espinoza<sup>1,\*</sup> and Philippe Corboz<sup>1</sup>

<sup>1</sup>Institute for Theoretical Physics, Institute of Physics, University of Amsterdam, Science Park 904, 1098 XH Amsterdam, The Netherlands

Infinite projected entangled-pair states (iPEPS) provide a powerful tool to study two-dimensional strongly correlated systems directly in the thermodynamic limit. In this work, we extend the iPEPS toolbox by a method to efficiently evaluate non-equal time two-point correlators, enabling the computation of spectral functions. It is based on an iPEPS ansatz of the ground state in a large unit cell, with an operator applied in the center of the cell, which is evolved in real-time using the fast-full update method. At every time step, the two-point correlators within a cell are computed based on the corner transfer matrix renormalization group method. Benchmark results for the 2D transverse field Ising model show that the main features of the dynamical structure factor can already be reproduced at relatively small bond dimensions and unit cell sizes. The results for the magnon dispersion are found to be in good agreement with previous data obtained with the iPEPS excitation ansatz.

### I. INTRODUCTION

Tensor networks provide very accurate variational ansätze for strongly-correlated ground states of local Hamiltonians, where the accuracy is systematically controlled by the bond dimension of the tensors. The best known example is the matrix product state (MPS), the underlying ansatz of the density matrix renormalization group (DMRG) method [1], which has had an enormous impact in the study of (quasi) 1D systems. Projected entangled-pair states (PEPS) [2, 3] are a higherdimensional generalization of MPS, enabling the efficient representation of large 2D systems, or even infinite 2D systems, called infinite PEPS (iPEPS) [4]. PEPS and iPEPS have proven to be powerful tools for a broad range of challenging problems, ranging from frustrated magnets to strongly correlated electron systems, not only for ground states, but also at finite temperature, see e.g. Refs. [5–26].

Recently, iPEPS has been extended to study also lowenergy excitations, based on an excitation ansatz which was originally developed for MPS [27, 28] and later generalized to iPEPS [29]. It relies on the idea that a quasiparticle-like excitation can be constructed based on a local perturbation of the ground state, combined with a momentum superposition, such that the ansatz has a well-defined momentum by construction. Several methods to optimize and evaluate the ansatz have been developed and tested for various models [30–34]. Based on the set of all excitations, it is possible to compute spectral functions (dynamical structure factors) [32–35], enabling a direct comparison with experiments, e.g. from inelastic neutron scattering or angle resolved photo emission spectroscopy. Due to the nature of the excitation ansatz, it can accurately represent spectral features associated with quasiparticle-like excitations, whereas a continuum of excitations can only be resolved in a limited way.

A complementary way to obtain spectral functions is based computing the non-equal time two-point correlators via a real-time evolution. A common approach is to time evolve the ground state with an operator applied, corresponding to a local quench of the ground state, from which the dynamical correlation functions can be extracted at each time step. This approach has been successfully applied to a broad range of problems using MPS in 1D and 2D systems on cylinders, see e.g. Refs. [36–42]. More recently, results based on isometric tensor networks states [43] (a subclass of PEPS) or Neural Quantum states [44] have been obtained for 2D systems. A similar scheme based on iPEPS would be desirable. However, while there have been several works on iPEPS time-evolution methods [45–54], these were mostly focused on global quenches. An approach to study local quench dynamics was introduced in Ref. [55], based on a translational invariant iPEPS with additional ancilla sites to represent a superposition of local perturbations. However, the time evolution of such a superposition may require a larger bond dimension, due to a larger entanglement, than in a standard local quench.

In this work, we introduce a practical approach to compute spectral functions based on local quench dynamics with iPEPS. The main idea is to start from the iPEPS ground state in a periodically repeated unit cell with an operator applied in its center, which is evolved in real-time. At each time step, the two-point correlators with respect to the center site are evaluated based on the corner transfer matrix renormalization group (CTMRG) method. The unit cell size is kept large enough such that interaction effects between neighboring cells are negligible. We present benchmark results for the transversefield Ising model for different field strengths, and compare them with previous data obtained from the iPEPS excitation ansatz. Our results provide a proof of principle that real-time evolution-based methods can be used to study spectral properties of 2D systems with iPEPS.

This paper is organized as follows. We first provide a brief introduction to iPEPS in Sec. II A and summarize the full-update real-time evolution algorithm in Sec. II B.

<sup>\*</sup> j.d.ariasespinoza2@uva.nl

In Sec. II C, we introduce the main algorithm of this work, the finite-cell dynamical iPEPS method, to compute spectral functions, where we focus on the dynamical structure factor in spin systems. In Sec. III we present and discuss the benchmark results for the transverse field Ising model, first for the local quench dynamics, followed by the dynamical structure factor data. We analyze the finite bond dimension and finite cell size effects on the results, and discuss the limitations on the maximal simulation times. Finally, in Sec. IV we summarize or main conclusions and outline possible future directions for further improving the approach.

## II. METHOD

#### A. Introduction to iPEPS

An iPEPS is a variational tensor network ansatz to represent 2D wave functions in the thermodynamic limit [2–4]. It consists of a of a set of tensors  $\{\mathbf{A}[\vec{r}] \mid \vec{r} \in \mathbb{C}\}$  in a unit cell  $\mathbb{C}$  which is periodically repeated on the lattice, with one tensor per lattice site. Each tensor acts as a map from four auxiliary Hilbert spaces of dimension D into a local physical Hilbert space of dimension d, with d = 2 for a spin S = 1/2 system. D is called the bond dimension and controls the accuracy of the ansatz. For translationally invariant states, a unit cell of size L = 1 with a only single tensor  $\mathbf{A}$  can be used.

To calculate an expectation value of some local operator O of an iPEPS  $|\Psi\rangle$ , i.e.  $\langle O\rangle \coloneqq \langle \Psi | O | \Psi \rangle / \langle \Psi | \Psi \rangle$ , the corresponding infinite tensor network needs to be contracted in an approximate way, which in this work is done using the CTMRG method [56–59]. In CTMRG the infinite tensor network surrounding a central site is effectively encoded in an environment & consisting of four corner and four edge tensors. These environment tensors are obtained iteratively by a real-space renormalization type of procedure, starting from a small system and letting it grow in all directions until convergence is reached. The accuracy of the approximate contraction is systematically controlled by the bond dimension  $\chi$  of the environment tensors. The CTMRG algorithm can also be extended to general unit cell sizes, where separate environment tensors are kept for each position  $\vec{r}$  in the unit cell, see Refs. [58, 59] for details.

To obtain the tensor network representation of the ground state of a given Hamiltonian, the optimal variational parameters in the tensors need to be determined. This can be achieved either by performing an imaginary time evolution [4, 60, 61], or by directly minimizing the energy [62–64]. Here we use the variational optimization from Ref. [62] to obtain the initial ground states for the time evolution.

### B. Real-time evolution of a state

To perform a real-time evolution of a state we apply the full-update scheme from Ref. [45] (which is also used for imaginary time evolution [4, 61, 65, 66])). It is based on a Trotter-Suzuki decomposition of the time-evolution operator

$$e^{-i\hat{\mathcal{H}}t} = \left(e^{-i\hat{\mathcal{H}}dt}\right)^k \approx \left(\prod_{\langle m,n\rangle} \hat{g}_{mn}\right)^k \tag{1}$$

where dt = t/k is a small time-step and  $\hat{\mathcal{H}} = \sum_{\langle m,n \rangle} \hat{h}_{mn}$ a Hamiltonian with nearest-neighbor terms  $\hat{h}_{mn}$ . Each two-body time evolution gate  $\hat{g}_{mn} = e^{-i\hat{h}_{mn}dt}$  can be written as a product of two order-three tensors, with  $\tilde{D}$ the bond dimension of the common index. Contracting a single gate  $\hat{g}_{mn}$  with neighboring tensors **A** and **B** of some initial state  $|\Psi\rangle$  with bond dimension D, results in tensors  $\tilde{\mathbf{A}}$  and  $\tilde{\mathbf{B}}$  with bond dimension  $D \times \tilde{D}$  in between them. Thus, the exact contraction of Eq. (1) with  $|\Psi\rangle$  results in a time-evolved state with bond dimension growing exponentially with k.

To avoid the exponential growth, one approximates the tensors  $\tilde{\mathbf{A}}$ ,  $\tilde{\mathbf{B}}$  by new tensors  $\mathbf{A}'$ ,  $\mathbf{B}'$  of dimension D. Let  $\left|\tilde{\Psi}\right\rangle = \hat{g}_{mn} \left|\Psi\right\rangle$  and  $\left|\Psi'\right\rangle$  the network where the two modified tensors  $\tilde{\mathbf{A}}$ ,  $\tilde{\mathbf{B}}$  are replaced by the (to be found) approximations  $\mathbf{A}'$ ,  $\mathbf{B}'$ . In the full-update approach this is achieved by the following minimization,

$$\min_{\mathbf{A}',\mathbf{B}'} \left\| \left| \tilde{\Psi} \right\rangle - \left| \Psi' \right\rangle \right\| = \min_{\mathbf{A}',\mathbf{B}'} \left( \left\langle \tilde{\Psi} \right| \tilde{\Psi} \right\rangle + \left\langle \Psi' \right| \Psi' \right\rangle - \left\langle \tilde{\Psi} \right| \Psi' \right\rangle - \left\langle \Psi' \right| \tilde{\Psi} \right\rangle), \quad (2)$$

where the CTMRG algorithm is used to compute the environment of the pair of tensors  $\mathbf{A}'$  and  $\mathbf{B}'$ , based on which the four overlaps can be evaluated [61, 65]. In principle, for every gate application, a new set of environment tensors would need to be recalculated from scratch. However, as the change in the state is only small after an update step, the previous environment tensors can be recycled, such that in most cases doing a single renormalization step of the CTMRG suffices to update the environment tensors. This variant is known as the fastful update due to its lower computational cost, and we refer to Ref. [61] for the details.

We note that, as an alternative to the full update, one may use the simple update [60] or cluster update [67] optimization. These methods are typically computationally cheaper, because they do not require a full contraction of the network, but also less accurate than the (fast-) full update. These cheaper updates are particularly beneficial in the case of imaginary-time evolution-based ground state calculations, as the network only needs to be contracted once in the large imaginary time  $\beta$  limit. However, in the present context the situation is different, because observables need to be evaluated at each time step,

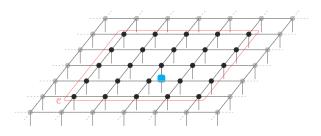


Figure 1. iPEPS representation of  $|\Psi(t=0)\rangle = \hat{S}_0^x |\Psi_0\rangle$  which is used as an initial state for the time evolution. Starting from a translational invariant iPEPS ground state  $|\Psi_0\rangle$ , a square unit cell  $\mathcal{C}$  of size  $L \times L$  is defined, with the operator  $\hat{S}_0^x$ (light-blue) applied in the center. The unit cell is periodically repeated and chosen sufficiently large, such that  $\hat{S}_0^x$  in one cell does not affect the neighboring cells.

i.e. a contraction is anyway needed. Therefore, there is no significant computational benefit in using the cheaper updates.

## C. Finite-cell dynamical iPEPS method

In this section we introduce the main approach of this work for the computation of spectral functions, based on the existing real-time evolution and CTMRG algorithm discussed in the previous sections. The spectral function we consider in this work is the dynamical structure factor (DSF) of a spin system with Hamiltonian  $\hat{\mathcal{H}}$ 

$$S^{\alpha,\alpha}(\vec{k};\omega) = \frac{1}{2\pi} \int_{-\infty}^{\infty} \mathrm{dt} \, e^{i\omega t} \left\langle \hat{S}^{\alpha}_{\vec{k}}(t) \hat{S}^{\alpha}_{-\vec{k}}(0) \right\rangle_{c} \qquad (3)$$

defined in terms of plane waves with momentum  $\vec{k}$ ,  $\hat{S}^{\alpha}_{\vec{k}}(t) = \frac{1}{\sqrt{N}} \sum_{\vec{r}} e^{-i\vec{k}\cdot\vec{r}} \hat{S}^{\alpha}_{\vec{r}}(t)$ , with  $\hat{S}^{\alpha}_{\vec{r}}(t) = e^{i\hat{\mathcal{H}}t} \hat{S}^{\alpha}_{\vec{r}} e^{-i\hat{\mathcal{H}}t}$  the time-dependent local spin-operators at site  $\vec{r}$  ( $\alpha \in \{x, y, z\}$ ,  $\hat{S}^{\alpha}_{\vec{r}} = \frac{1}{2}\hat{\sigma}^{\alpha}_{\vec{r}}$ ), and  $\langle \ldots \rangle_c$  indicates the connected correlation function with respect to the ground state  $|\Psi_0\rangle$ . For the sake of concreteness we focus on  $\alpha = x$  in the following.

To calculate the spectral function within the scope of our method, we rewrite Eq. (3) as

$$S^{x,x}(\vec{k};\omega) = \frac{1}{2\pi} \sum_{\vec{r}} \int_{-\infty}^{\infty} \mathrm{dt} \, e^{i(\omega t - \vec{k} \cdot \vec{r})} \left\langle \hat{S}^x_{\vec{r}}(t) \hat{S}^x_0(0) \right\rangle_c$$
$$\approx \frac{1}{\pi} \sum_{\vec{r}} \int_{0}^{t_{\mathrm{max}}} \mathrm{dt} \, e^{-i\vec{k} \cdot \vec{r}} \operatorname{Re} \left[ e^{i\omega t} \left\langle \hat{S}^x_{\vec{r}}(t) \hat{S}^x_0(0) \right\rangle_c \right]$$
(4)

where in the second line we consider the case where the two-point correlator is known only for a finite time interval  $[0, t_{\text{max}}]$ . Expressing the two point correlator as

$$\left\langle \hat{S}_{\vec{r}}^x(t)\hat{S}_0^x(0)\right\rangle = e^{iE_0t} \left\langle \Psi_0 | \hat{S}_{\vec{r}}^x e^{-i\hat{\mathcal{H}}t} \hat{S}_0^x | \Psi_0 \right\rangle, \quad (5)$$

highlights the sequence of steps needed for its calculation. First, we start from tensor network representation of the ground state  $|\Psi_0\rangle$  which in this work we obtain using variational optimization [62] based on a translational invariant (L = 1) iPEPS. Next, we apply the operator  $\hat{S}_0^x$ , however, this breaks the translation invariance of the ground state, in other words, an exact representation of  $\hat{S}_0^x | \Psi_0 \rangle$  would require an infinite size unit cell. Instead, we use an iPEPS with a large square unit cell of size L, with  $S_0^x$  located at the center of  $\mathcal{C}$ , repeated infinitely on the lattice (Fig. 1). This approximation is justified as long as the correlation length  $\xi$  is much smaller than cell size, i.e.  $L \gg \xi$ , as in this case the effect of a  $S_0^x$  within its unit cell does not affect neighboring unit cells. That is, the perturbation on the ground state of individual copies of the operator can be treated as uncorrelated.

This representation of  $\hat{S}_0^x |\Psi_0\rangle := |\Psi(t=0)\rangle$  allows us to use existing methods to perform the time evolution and to contract the tensor network using CTMRG. To calculate the time-evolved state  $|\Psi(t)\rangle := e^{-i\mathcal{H}t} |\Psi(t=0)\rangle$  we employ the fast-full update scheme, where we use larger bond dimensions of the iPEPS  $(D_t)$  and environment tensors  $(\chi_t)$  than those of the ground state, to cope with the growth of entanglement during the time-evolution. In practice, the time-evolution is reliable up to a time  $t_{\text{max}}$  after which stability issues affect the results (see Sec. III D), and our assumption of uncorrelated perturbations is no longer valid.

To evaluate Eq. 5 at each time step, we rewrite it in the following way, also taking into account that  $|\Psi_0\rangle$  is in general not normalized:

$$\left\langle \hat{S}_{\vec{r}}^{x}(t)\hat{S}_{0}^{x}(0)\right\rangle = \frac{e^{iE_{0}t}\left\langle \Psi_{0}\right|\hat{S}_{\vec{r}}^{x}\left|\Psi(t)\right\rangle}{\left\langle \Psi_{0}\right|\Psi(t)\right\rangle}\frac{\left\langle \Psi_{0}\right|\Psi(t)\right\rangle}{\left\langle \Psi_{0}\right|\Psi_{0}\right\rangle},$$

$$= \frac{\left\langle \Psi_{0}\right|\hat{S}_{\vec{r}}^{x}\left|\Psi(t)\right\rangle}{\left\langle \Psi_{0}\right|\Psi(t)\right\rangle}\frac{\left\langle \Psi_{0}\right|\hat{S}_{0}^{x}\left|\Psi_{0}\right\rangle}{\left\langle \Psi_{0}\right|\Psi_{0}\right\rangle}.$$

$$(6)$$

The first term can be computed by contracting the tensor network representing the overlap  $\langle \Psi_0 | \Psi(t) \rangle$  using CTMRG, and evaluating the local observable  $\hat{S}_{\vec{r}}^x$  at each position  $\vec{r}$  in the unit cell. The second term in Eq. 6 simply corresponds to the ground state expectation value of  $\hat{S}_0^x$ .

Finally, to reduce nonphysical signatures in the spectral function due to the finite time window, we multiply the time dependence of the correlator with a Gaussian envelope of the form  $\exp\left(-\alpha \left(\frac{t}{t_{\max}}\right)^2\right)$  when transforming to frequency space. We also define the normalized real quantity  $\tilde{S}^{x,x}(\vec{k};\omega) = \operatorname{Re}\left[S^{x,x}(\vec{k};\omega) / \int d\omega S^{x,x}(\vec{k};\omega)\right]$ .

We note that the spectral function may also be computed based on finite PEPS. The main advantage of using iPEPS instead is that it allows one to obtain results

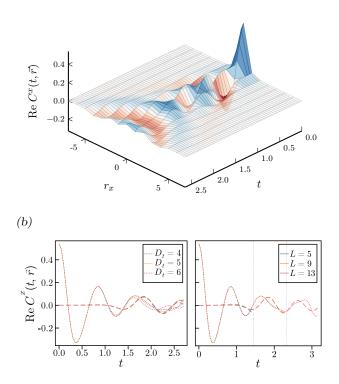


Figure 2. (a) Non-equal time two-point correlator along a cross-section in the unit cell  $(\vec{r} = (r_x, 0))$  for L = 15,  $\lambda = 2.5$  and  $D_t = 5$ . (b) Convergence of non-equal time two-point correlators (for  $\lambda = 2.5$ ) at two locations  $\vec{r} = (0,0)$  (dotted) and  $\vec{r} = (2,2)$  (dashed) as a function of  $D_t$  (left panel, L = 11) and L (right panel,  $D_t = 5$ ). The vertical dotted lines indicate the maximal simulation time  $t_{\text{max}}$  (cf. Sec. III D) for L = 5 and L = 9, respectively.

directly in the thermodynamic limit, thereby avoiding boundary and finite-size effects. Another advantage is that one can start from the iPEPS ground state tensor, which is just a single tensor for a translationally invariant state. For a finite PEPS with open boundaries, one would first need to find the  $L \times L$  different ground state tensors, which is typically more challenging than optimizing a single tensor in the iPEPS case [68].

## III. RESULTS

As a benchmark of our method we consider the ferromagnetic transverse-field 2D Ising model on a square lattice

$$\hat{\mathcal{H}} = -J \sum_{\langle i,j \rangle} \hat{\sigma}_i^z \hat{\sigma}_j^z - \lambda \sum_i \hat{\sigma}_i^x, \tag{7}$$

with J nearest-neighbor coupling and  $\lambda$  the transverse magnetic field strength. The model exhibits a second-order phase transition between a ferromagnetic phase and

a disordered phase at  $\lambda_c/J \approx 3.044$  [69]. In the following we set J = 1.

For all our simulations, we use a ground state optimized for bond dimensions of  $D_0 = 3$  and  $\chi_0 = 40$ . We chose a time step dt = 0.05, which is small enough such that the Trotter error remains small. For the time-evolution, we use bond dimensions in the range of  $D_t = 3 - 7$  and a sufficiently large  $\chi_t = 50 - 100$ , such that contraction errors are small. Finally, for the Gaussian smoothing of the correlator,  $\alpha$  is fixed to 2.0.

### A. Local quench dynamics

We first present example results for the non-equal twopoint correlator  $C^x(t, \vec{r}) = \langle \hat{\sigma}^x_{\vec{r}}(t) \hat{\sigma}^x_0(0) \rangle_c$  based on a L = 15 unit cell and  $\lambda = 2.5$  in Fig. 2(a), from where the propagation of the perturbation  $\hat{S}^x_0$  on the ground state can be observed. As for any local system, the correlations (carried by quasiparticles) propagate with a finite velocity until reaching the boundary of the unit cell. Consequently, the finite cell size constrains the simulation times, as will be discussed in Sec. III D.

The accuracy of the time evolution is controlled on the one hand by the finite bond dimension  $D_t$ , restricting the amount of entanglement the ansatz can reproduce, and the finite unit cell size L. In Fig. 2(b) we study the effect of  $D_t$  and L on the non-equal time correlator for two different distances  $\vec{r}$  and  $\lambda = 2.5$ . We find that finite  $D_t$  effects are small up to  $t \sim 1.5$ , beyond which they become visible in the longer-distance correlator.

Regarding the dependence on L, small differences can be observed only when approaching the maximum simulation times (cf. Sec. III D) for each L.

#### B. Dynamical structure factor

Based on the data for the non-equal time correlators we calculate the dynamical structure factor for four values of  $\lambda$  in the ferromagnetic phase ( $\lambda = 1, 2, 2.5, 2.75$ ) for a path through the Brillouin zone as shown in Fig. 3. We can clearly identify a sharp feature with the largest spectral weight, corresponding to the single-particle excitation (magnon) of the system, which has energy 8J in the classical  $\lambda = 0$  limit. An additional distinct feature at higher energies is observed, particularly for  $\lambda \leq 2$ , which can be associated with a bound state of two magnons, corresponding to a pair of spin-flips on neighboring sites. In the limit  $\lambda = 0$  it has an energy of 12J as opposed to 16J of two free magnons. For  $\lambda > 2$  this feature becomes less distinct, in particular around the  $\Gamma$  point, and a broader region with enhanced spectral weight can be identified, compatible with a continuum of two-magnon excitations.

In Fig. 4 we show data for the dependence of the dynamical structure factor on  $D_t$  and L for  $\lambda = 2.5$  at momentum  $\vec{k} = (\pi, \pi)$  as an example. The finite  $D_t$  and

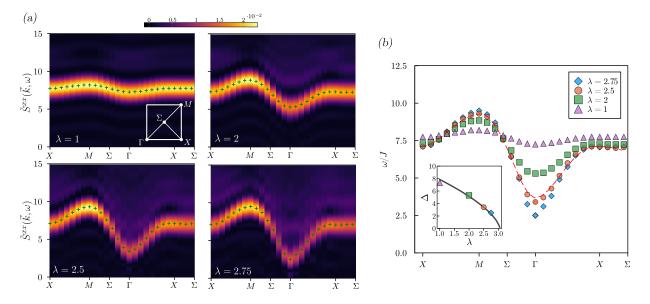


Figure 3. (a) Dynamical structure factor,  $\tilde{S}^{xx}(\vec{k},\omega)$  for  $\lambda = \{1, 2, 2.5, 2.75\}$ , L = 15, and  $t_{\max} = 2.65$ . The location of the maximal spectral weight at each momentum, corresponding to the magnon, is indicated by green crosses. A second (weak) feature due to the bound state can be observed (upon zooming) at higher energies. (b) Magnon dispersion curve obtained from the location of the maxima in the dynamical structure factor (Fig. 3). The dashed curve is the result obtained with the iPEPS excitation ansatz [31]. Inset: spectral gap,  $\Delta$ , as a function of  $\lambda$ , obtained at the  $\Gamma$  point, where the excitation energy has a minimum.

L effects are found to be rather weak, except that for the smallest cell size L = 5 an artificial small peak appears at low energy, which vanishes for the larger cell sizes. Thus, already relatively small values of  $D_t$  and L are sufficient here to reproduce the main features in the dynamical structure factor. Stronger effects may be found for longer time scales  $t_{\rm max}$ , which, however, is limited by the cell size, as we discuss in the next section.

From the location of the maximum in the dynamical structure factor for each value of  $\vec{k}$ , we extract the magnon dispersion curves plotted in Fig. 3(b). For  $\lambda = 2.5$  we also present a comparison with results obtained with the iPEPS excitation ansatz [31], showing good agreement with our results, apart from a slight deviation at the  $\Gamma$  point. We can also extract the spectral gap from the values at momentum  $\vec{k} = (0,0)$  ( $\Gamma$ point), plotted in Fig. 3(b). Its dependence on  $\lambda$  follows closely the expected scaling law  $\Delta \propto |\lambda - \lambda_c|^{\nu}$ , with  $\nu = 0.63012$  [70]. Deviations are expected when approaching the critical point  $\lambda_c$  as the finite bond dimension in the ground state induces an effective finite correlation length at criticality [71, 72].

#### C. Maximal simulation times

As seen in the previous sections, it is possible to reproduce the main features of the non-equal time correlation functions and dynamical structure factor for moderate values of  $D_t$ , indicating that the entanglement growth during the time evolution can be sufficiently captured

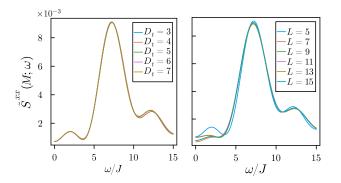


Figure 4. Effect of  $D_t$  (left, fixed L = 5) and L (right, fixed  $D_t = 5$ ) on dynamical structure factor at the  $M = (\pi, \pi)$  point for  $\lambda = 2.5$ . All results are obtained up to a  $t_{\text{max}} = 1.4$ .

with our ansatz up to the  $t_{\text{max}}$  considered. Thus, in the present simulations, the finite  $D_t$  is not the limiting factor on the maximal simulation times, but rather the cell size L, as we discuss in the following.

It is clear that when the propagating correlations from the initial perturbation reach the boundary of the cell, they are going to be influenced by the propagating correlations from the neighboring cell, such that the assumption of uncorrelated cells is no longer valid. What is more, we observe that after a characteristic time when the correlations reach the boundary, the time evolution becomes numerically unstable, which manifests itself by an abrupt change of observables.

For example, we can asses the stability of the simulations by monitoring the growth of entanglement through

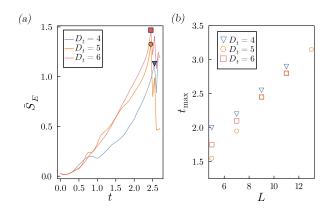


Figure 5. (a) Average value of  $S_E$  for L = 9. (b) Maximum simulation times  $t_{\text{max}}$  as a function of cell size L for different bond dimensions  $D_t$ , extracted from the discontinuity in the growth of  $\bar{S}_E$ .  $\lambda = 2.5$  in both figures.

the quantity  $S_E = -\sum_j \eta_j \log \eta_j$ , obtained from the eigenvalues  $\{\eta_j\}$  of a corner tensor of the environment, and its mean value,  $\bar{S}_E$ , given by the average over all corner tensors. This quantity has the form of a von Neumann entropy and we expect it to increase with increasing entanglement entropy of an infinite quadrant of the wavefunction.

In Fig. 5(a) we observe that after a certain time the growth of  $\bar{S}_E$  exhibits a sudden change and we identify the last time step before the instability occurs as the maximum simulation time  $t_{\rm max}$  up to which we can extract reliable data. We find that  $t_{\rm max}$  increases roughly linearly with cell size L, as shown in Fig. 5(b), suggesting that  $t_{\rm max}$  can be related to the characteristic time scale when the propagating correlations reach the boundary of the cell. The dependence of  $t_{\rm max}$  on  $D_t$  is found to be rather weak for the larger system sizes.

Thus, we conclude that in order to reach longer time scales, the cell size L has to be increased, which comes with a computational cost that scales as  $\mathcal{O}(L^2)$ .

#### D. Complementarity of methods

As mentioned in the introduction, the dynamical structure factor can also be obtained based on the iPEPS excitation ansatz [29]. This ansatz is based on the ground state iPEPS with a local perturbation, i.e. where one of the ground state tensors is replaced by a new tensor B,

$$|\Psi_0\rangle \to |\Phi(B)_{\vec{r}}\rangle$$
. (8)

By taking an infinite sum over all positions of B with a appropriate phase factors, the ansatz exhibits a well defined momentum by construction,

$$|\Phi(B)_{\boldsymbol{k}}\rangle = \sum_{\boldsymbol{\vec{r}}} e^{i\boldsymbol{k}\cdot\boldsymbol{\vec{r}}} |\Phi(B)_{\boldsymbol{\vec{r}}}\rangle.$$
(9)

Several methods to optimize this ansatz have been developed; see Refs. [31–34] for details. From the set of all

excitations, the dynamical structure factor can then be obtained via a spectral decomposition of  $S(\vec{k}; \omega)$ .

The real-time evolution based method and the excitation ansatz provide two complementary tools to study spectral functions, each with its own strengths and weaknesses. Due to the nature of the excitation ansatz, it can resolve single quasiparticle-like excitations (or bound states) with high accuracy, especially also at low energies. However, a disadvantage is that it can only approximately resolve a continuum of excitations, which may result in spurious sharp spectral features in the dynamical structure factor instead of a clear continuum at small D [73].

In contrast, the time-evolution-based approach is not inherently biased towards single-particle excitations, allowing it to more naturally resolve a continuum of excitations. Another advantage is that a single calculation provides the full dynamical structure factor for all momenta, whereas a separate calculation is needed for each value of k for the excitation ansatz. However, to reach the same level of accuracy for single-particle excitations at low energies as the excitation ansatz, progress on the time-scales reachable by the time-evolution method is needed.

### IV. CONCLUSION

In this work, we have shown how current iPEPS methods for infinite 2D quantum systems can be combined to evaluate non-equal time correlators to compute spectral functions. Our approach is based on an iPEPS ansatz consisting of copies of large unit cells with an operator applied in the center of each cell, which is time-evolved using the fast full-update, and 2-point correlators are evaluated with CTMRG. We have presented benchmark results for the transverse field Ising model, and found that the main features in the dynamical structure factor can be reproduced already at relatively small bond dimensions  $D_t$  and cell size L.

We obtained results for the magnon dispersion which are in good agreement with the ones based on the iPEPS excitation ansatz [31]. Due to the nature of the ansatz, the latter is more accurate to represent single-particle excitations (or bound states), however, it can capture multiparticle continua only in a limited way, in contrast to time-evolution based methods. Thus, the two approaches provide complementary tools to study spectral functions.

In future it would be desirable to push the simulations to longer times to improve the resolution of spectral features. In the present approach we found that the maximal simulation time is mostly limited by the finite cell size, and related to the characteristic time when correlation effects between neighboring cells become nonnegligible, leading to instabilities in the time evolution. While longer time scales may be obtained using larger cell sizes, another possible direction could be to use a modified ansatz consisting of only a single cell with an operator applied, surrounded by an effective environment of the unperturbed state. The challenge is then to time evolve the latter alongside with the iPEPS tensors in the cell. This could potentially be achieved based on a singlelayer CTMRG scheme [66, 74], which keeps separate braand ket- environment tensors with an effective physical index in between. A similar idea has successfully been tested for infinite MPS in Ref. [75]. Other interesting directions include the study of real-time scattering of interacting quasiparticles in 2D [76, 77], which could potentially be done based on the present real-time evolution approach, and the extension to time-evolutions of a per-

- [1] S. R. White, Density matrix formulation for quantum renormalization groups, Phys. Rev. Lett. **69**, 2863 (1992).
- [2] F. Verstraete and J. I. Cirac, Renormalization algorithms for Quantum-Many Body Systems in two and higher dimensions, arXiv:cond-mat/0407066 (2004).
- [3] Y. Nishio, N. Maeshima, A. Gendiar, and T. Nishino, Tensor Product Variational Formulation for Quantum Systems, Preprint (2004), arXiv:cond-mat/0401115.
- [4] J. Jordan, R. Orús, G. Vidal, F. Verstraete, and J. I. Cirac, Classical Simulation of Infinite-Size Quantum Lattice Systems in Two Spatial Dimensions, Phys. Rev. Lett. 101, 250602 (2008).
- [5] P. Corboz and F. Mila, Crystals of bound states in the magnetization plateaus of the Shastry-Sutherland model, Phys. Rev. Lett. **112**, 147203 (2014).
- [6] H. J. Liao, Z. Y. Xie, J. Chen, Z. Y. Liu, H. D. Xie, R. Z. Huang, B. Normand, and T. Xiang, Gapless Spin-Liquid Ground State in the S = 1/2 Kagome Antiferromagnet, Phys. Rev. Lett. **118**, 137202 (2017).
- [7] B.-X. Zheng, C.-M. Chung, P. Corboz, G. Ehlers, M.-P. Qin, R. M. Noack, H. Shi, S. R. White, S. Zhang, and G. K.-L. Chan, Stripe order in the underdoped region of the two-dimensional Hubbard model, Science **358**, 1155 (2017).
- [8] I. Niesen and P. Corboz, Emergent Haldane phase in the S = 1 bilinear-biquadratic Heisenberg model on the square lattice, Phys. Rev. B **95**, 180404(R) (2017).
- [9] J.-Y. Chen, L. Vanderstraeten, S. Capponi, and D. Poilblanc, Non-Abelian chiral spin liquid in a quantum antiferromagnet revealed by an iPEPS study, Phys. Rev. B 98, 184409 (2018).
- [10] H.-Y. Lee and N. Kawashima, Spin-one bilinearbiquadratic model on a star lattice, Phys. Rev. B 97, 205123 (2018).
- [11] S. S. Jahromi and R. Orús, Spin-<sup>1</sup>/<sub>2</sub> Heisenberg antiferromagnet on the star lattice: Competing valence-bondsolid phases studied by means of tensor networks, Phys. Rev. B 98, 155108 (2018).
- [12] H. Yamaguchi, Y. Sasaki, T. Okubo, M. Yoshida, T. Kida, M. Hagiwara, Y. Kono, S. Kittaka, T. Sakakibara, M. Takigawa, Y. Iwasaki, and Y. Hosokoshi, Fieldenhanced quantum fluctuation in an \$S=\frac{1}{2}\$ frustrated square lattice, Phys. Rev. B 98, 094402 (2018).

turbation in momentum space [78].

## ACKNOWLEDGMENTS

We acknowledge discussions with R. Gerritsma and A. Safavi-Naini. This project has received funding from the European Research Council (ERC) under the European Union's Horizon 2020 research and innovation programme (grant agreement Nos. 677061 and 101001604). This work is part of the D-ITP consortium, a program of the Netherlands Organization for Scientific Research (NWO) that is funded by the Dutch Ministry of Education, Culture, and Science (OCW).

- [13] A. Kshetrimayum, C. Balz, B. Lake, and J. Eisert, Tensor network investigation of the double layer Kagome compound  $Ca_{10}Cr_7O_{28}$ , arXiv:1904.00028 [cond-mat, physics:quant-ph] (2019).
- [14] H.-Y. Lee, R. Kaneko, L. E. Chern, T. Okubo, Y. Yamaji, N. Kawashima, and Y. B. Kim, Magnetic field induced quantum phases in a tensor network study of Kitaev magnets, Nat. Comm. 11, 1639 (2020).
- [15] O. Gauthé, S. Capponi, M. Mambrini, and D. Poilblanc, Quantum spin liquid phases in the bilinear-biquadratic two-SU(4)-fermion Hamiltonian on the square lattice, Phys. Rev. B 101, 205144 (2020).
- [16] J. Hasik, D. Poilblanc, and F. Becca, Investigation of the Néel phase of the frustrated Heisenberg antiferromagnet by differentiable symmetric tensor networks, SciPost Physics 10, 012 (2021).
- [17] Z. Shi, S. Dissanayake, P. Corboz, W. Steinhardt, D. Graf, D. M. Silevitch, H. A. Dabkowska, T. F. Rosenbaum, F. Mila, and S. Haravifard, Discovery of quantum phases in the Shastry-Sutherland compound SrCu<sub>2</sub>(BO<sub>3</sub>)<sub>2</sub> under extreme conditions of field and pressure, Nat. Comm. 13, 2301 (2022).
- [18] W.-Y. Liu, J. Hasik, S.-S. Gong, D. Poilblanc, W.-Q. Chen, and Z.-C. Gu, Emergence of Gapless Quantum Spin Liquid from Deconfined Quantum Critical Point, Phys. Rev. X 12, 031039 (2022).
- [19] B. Ponsioen, S. S. Chung, and P. Corboz, Superconducting stripes in the hole-doped three-band Hubbard model, Phys. Rev. B 108, 205154 (2023).
- [20] E. L. Weerda and M. Rizzi, Fractional quantum hall states with variational projected entangled-pair states: a study of the bosonic harper-hofstadter model, arXiv:2309.12811 (2023).
- [21] J. Hasik and P. Corboz, Incommensurate order with translationally invariant projected entangled-pair states: Spiral states and quantum spin liquid on the anisotropic triangular lattice, arXiv:2311.05534 [cond-mat] (2023).
- [22] P. Czarnik, A. Francuz, and J. Dziarmaga, Tensor network simulation of the kitaev-heisenberg model at finite temperature, Phys. Rev. B 100, 165147.
- [23] J. L. Jiménez, S. P. G. Crone, E. Fogh, M. E. Zayed, R. Lortz, E. Pomjakushina, K. Conder, A. M. Läuchli, L. Weber, S. Wessel, A. Honecker, B. Normand, C. Rüegg, P. Corboz, H. M. Rønnow, and F. Mila, A

- [24] P. Czarnik, M. M. Rams, P. Corboz, and J. Dziarmaga, Tensor network study of the  $m = \frac{1}{2}$  magnetization plateau in the Shastry-Sutherland model at finite temperature, Phys. Rev. B 103, 075113 (2021).
- [25] O. Gauthé and F. Mila, Thermal Ising Transition in the Spin-1/2  $J_1 J_2$  Heisenberg Model, Phys. Rev. Lett. **128**, 227202 (2022).
- [26] A. Sinha, M. M. Rams, P. Czarnik, and J. Dziarmaga, Finite-temperature tensor network study of the Hubbard model on an infinite square lattice, Phys. Rev. B 106, 195105 (2022).
- [27] J. Haegeman, S. Michalakis, B. Nachtergaele, T. J. Osborne, N. Schuch, and F. Verstraete, Elementary Excitations in Gapped Quantum Spin Systems, Phys. Rev. Lett. 111, 080401 (2013).
- [28] J. Haegeman, T. J. Osborne, and F. Verstraete, Postmatrix product state methods: To tangent space and beyond, Phys. Rev. B 88, 075133 (2013).
- [29] L. Vanderstraeten, M. Mariën, F. Verstraete, and J. Haegeman, Excitations and the tangent space of projected entangled-pair states, Phys. Rev. B 92, 201111(R) (2015).
- [30] L. Vanderstraeten, J. Haegeman, and F. Verstraete, Simulating excitation spectra with projected entangled-pair states, Phys. Rev. B 99, 165121 (2019).
- [31] B. Ponsioen and P. Corboz, Excitations with projected entangled pair states using the corner transfer matrix method, Phys. Rev. B 101, 195109 (2020).
- [32] B. Ponsioen, F. Assaad, and P. Corboz, Automatic differentiation applied to excitations with projected entangled pair states, SciPost Physics 12, 006 (2022).
- [33] B. Ponsioen, J. Hasik, and P. Corboz, Improved summations of *n*-point correlation functions of projected entangled-pair states, Phys. Rev. B 108, 195111.
- [34] W.-L. Tu, L. Vanderstraeten, N. Schuch, H.-Y. Lee, N. Kawashima, and J.-Y. Chen, Generating function for projected entangled-pair states, PRX Quantum 5, 010335.
- [35] R. Chi, Y. Liu, Y. Wan, H.-J. Liao, and T. Xiang, Spin Excitation Spectra of Anisotropic Spin-1/2 Triangular Lattice Heisenberg Antiferromagnets, Phys. Rev. Lett. 129, 227201 (2022).
- [36] A. J. Daley, C. Kollath, U. Schollwöck, and G. Vidal, Time-dependent density-matrix renormalization-group using adaptive effective Hilbert spaces, J. Stat. Mech. 2004, P04005 (2004).
- [37] S. R. White and A. E. Feiguin, Real-Time Evolution Using the Density Matrix Renormalization Group, Phys. Rev. Lett. 93, 076401 (2004).
- [38] M. P. Zaletel, R. S. K. Mong, C. Karrasch, J. E. Moore, and F. Pollmann, Time-evolving a matrix product state with long-ranged interactions, Phys. Rev. B 91, 165112 (2015).
- [39] M. Gohlke, R. Verresen, R. Moessner, and F. Pollmann, Dynamics of the Kitaev-Heisenberg Model, Phys. Rev. Lett. 119, 157203 (2017).
- [40] R. Verresen, F. Pollmann, and R. Moessner, Quantum dynamics of the square-lattice Heisenberg model, Phys. Rev. B 98, 155102 (2018).
- [41] R. Verresen, R. Moessner, and F. Pollmann, Avoided quasiparticle decay from strong quantum interactions, Nat. Phys. 15, 750 (2019).

- [42] S. Paeckel, T. Köhler, A. Swoboda, S. R. Manmana, U. Schollwöck, and C. Hubig, Time-evolution methods for matrix-product states, Annals of Physics 411, 167998 (2019).
- [43] S.-H. Lin, M. P. Zaletel, and F. Pollmann, Efficient simulation of dynamics in two-dimensional quantum spin systems with isometric tensor networks, Phys. Rev. B 106, 245102 (2022).
- [44] T. Mendes-Santos, M. Schmitt, and M. Heyl, Highly resolved spectral functions of two-dimensional systems with neural quantum states, Phys. Rev. Lett. 131, 046501 (2023).
- [45] P. Czarnik, J. Dziarmaga, and P. Corboz, Time evolution of an infinite projected entangled pair state: An efficient algorithm, Phys. Rev. B 99, 035115 (2019).
- [46] C. Hubig and J. I. Cirac, Time-dependent study of disordered models with infinite projected entangled pair states, SciPost Physics 6, 031 (2019).
- [47] A. Kshetrimayum, M. Goihl, and J. Eisert, Time evolution of many-body localized systems in two spatial dimensions, Phys. Rev. B 102, 235132 (2020).
- [48] J. Dziarmaga, Time evolution of an infinite projected entangled pair state: Neighborhood tensor update, Phys. Rev. B 104, 094411 (2021).
- [49] A. Kshetrimayum, M. Goihl, D. M. Kennes, and J. Eisert, Quantum time crystals with programmable disorder in higher dimensions, Phys. Rev. B 103, 224205 (2021).
- [50] J. Dziarmaga, Time evolution of an infinite projected entangled pair state: A gradient tensor update in the tangent space, Phys. Rev. B 106, 014304 (2022).
- [51] R. Kaneko and I. Danshita, Tensor-network study of correlation-spreading dynamics in the two-dimensional Bose-Hubbard model, Commun Phys 5, 1 (2022), publisher: Nature Publishing Group.
- [52] R. T. Ponnaganti, M. Mambrini, and D. Poilblanc, Tensor network variational optimizations for real-time dynamics: Application to the time-evolution of spin liquids, SciPost Physics 15, 158 (2023).
- [53] R. Kaneko and I. Danshita, Dynamics of correlation spreading in low-dimensional transverse-field Ising models, Phys. Rev. A 108, 023301 (2023).
- [54] J. Dziarmaga and J. M. Mazur, Tensor network simulation of the quantum Kibble-Zurek quench from the Mott to the superfluid phase in the two-dimensional Bose-Hubbard model, Phys. Rev. B 107, 144510 (2023), publisher: American Physical Society.
- [55] C. Hubig, A. Bohrdt, M. Knap, F. Grusdt, and I. Cirac, Evaluation of time-dependent correlators after a local quench in iPEPS: Hole motion in the t-J model, SciPost Phys. 8, 021 (2020).
- [56] T. Nishino and K. Okunishi, Corner Transfer Matrix Renormalization Group Method, J. Phys. Soc. Jpn. 65, 891 (1996).
- [57] R. Orús, A. C. Doherty, and G. Vidal, First Order Phase Transition in the Anisotropic Quantum Orbital Compass Model, Phys. Rev. Lett. **102**, 077203 (2009).
- [58] P. Corboz, S. R. White, G. Vidal, and M. Troyer, Stripes in the two-dimensional t-J model with infinite projected entangled-pair states, Phys. Rev. B 84, 041108(R) (2011).
- [59] P. Corboz, T. M. Rice, and M. Troyer, Competing States in the t-J Model: Uniform d-Wave State versus Stripe State, Phys. Rev. Lett. 113, 046402 (2014).

- [60] H. C. Jiang, Z. Y. Weng, and T. Xiang, Accurate Determination of Tensor Network State of Quantum Lattice Models in Two Dimensions, Phys. Rev. Lett. 101, 090603 (2008).
- [61] H. N. Phien, J. A. Bengua, H. D. Tuan, P. Corboz, and R. Orús, Infinite projected entangled pair states algorithm improved: Fast full update and gauge fixing, Phys. Rev. B 92, 035142 (2015).
- [62] P. Corboz, Variational optimization with infinite projected entangled-pair states, Phys. Rev. B 94, 035133 (2016).
- [63] L. Vanderstraeten, J. Haegeman, P. Corboz, and F. Verstraete, Gradient methods for variational optimization of projected entangled-pair states, Phys. Rev. B 94, 155123 (2016).
- [64] H.-J. Liao, J.-G. Liu, L. Wang, and T. Xiang, Differentiable Programming Tensor Networks, Phys. Rev. X 9, 031041 (2019).
- [65] P. Corboz, R. Orus, B. Bauer, and G. Vidal, Simulation of strongly correlated fermions in two spatial dimensions with fermionic projected entangled-pair states, Phys. Rev. B 81, 165104 (2010).
- [66] M. Lubasch, J. I. Cirac, and M.-C. Bañuls, Unifying projected entangled pair state contractions, New J. Phys. 16, 033014 (2014).
- [67] L. Wang and F. Verstraete, Cluster update for tensor network states (2011), arXiv:1110.4362 [cond-mat.str-el].
- [68] A single-tensor ansatz could be used for the ground state on periodic finite systems; however, the contraction of periodic systems is substantially harder than of open boundary systems.
- [69] H. W. J. Blöte and Y. Deng, Cluster Monte Carlo simulation of the transverse Ising model, Phys. Rev. E 66,

066110 (2002).

- [70] M. Campostrini, A. Pelissetto, P. Rossi, and E. Vicari, 25th-order high-temperature expansion results for threedimensional Ising-like systems on the simple-cubic lattice, Phys. Rev. E 65, 066127 (2002).
- [71] P. Corboz, P. Czarnik, G. Kapteijns, and L. Tagliacozzo, Finite Correlation Length Scaling with Infinite Projected Entangled-Pair States, Phys. Rev. X 8, 031031 (2018).
- [72] M. Rader and A. M. Läuchli, Finite Correlation Length Scaling in Lorentz-Invariant Gapless iPEPS Wave Functions, Phys. Rev. X 8, 031030 (2018).
- [73] This limitation may be partially overcome by a twoparticle excitation ansatz, which has been tested for MPS [79], but has not yet been generalized to iPEPS.
- [74] I. Pižorn, L. Wang, and F. Verstraete, Time evolution of projected entangled pair states in the single-layer picture, Phys. Rev. A 83, 052321 (2011).
- [75] H. N. Phien, G. Vidal, and I. P. McCulloch, Infinite boundary conditions for matrix product state calculations, Phys. Rev. B 86, 245107 (2012).
- [76] M. Van Damme, L. Vanderstraeten, J. De Nardis, J. Haegeman, and F. Verstraete, Real-time scattering of interacting quasiparticles in quantum spin chains, Phys. Rev. Research 3, 013078 (2021).
- [77] L. Vanderstraeten, F. Verstraete, and J. Haegeman, Scattering particles in quantum spin chains, Phys. Rev. B 92, 125136 (2015).
- [78] M. Van Damme and L. Vanderstraeten, Momentumresolved time evolution with matrix product states, Phys. Rev. B 105, 205130 (2022).
- [79] L. Vanderstraeten, J. Haegeman, T. J. Osborne, and F. Verstraete, \$\$\$ Matrix from Matrix Product States, Phys. Rev. Lett. **112**, 257202 (2014).