## AGN constraints on neutrino-dark matter scattering

James M. Cline

CERN, Theoretical Physics Department, Geneva, Switzerland, and Department of Physics, McGill University, 3600 rue University, Montréal, Québec, Canada H3A2T8

The IceCube collaboration has identified neutrinos of energy  $\sim 10 - 100$  TeV from the blazar TXS 0506+056 and the active galaxy NGC 1068, which must have traveled through a dense dark matter spike surrounding the supermassive black holes that power the galactic nuclei. We use this to set new constraints on dark matter-neutrino scattering, and interpret the results in terms of a dark photon that couples to baryon minus lepton number.

1. Introduction. In recent years, the first two known sources of extragalactic neutrinos were identified by the IceCube collaboration: a single event of energy 290 TeV from the blazar TXS 0506+056 in 2018<sup>1</sup>, and ~ 80 events of energies up to 15 TeV from the active galaxy nucleus (AGN) of NGC 1068 in 2022<sup>2</sup>. In fact, both sources are AGNs, the blazar being one whose jet happens to point toward Earth. In both cases, the identification was made by pointing the Cerenkov cones back to the source, and correlating with electromagnetic observations that showed the AGNs to be in a flaring phase at the time of emission. In the case of NGC 1068, a neutrino spectrum going as ~  $E_{\nu}^{-3}$  was observed.

Numerous groups have developed models of the joint electromagnetic (from radio to gammaray) and neutrino emissions from the relativistic AGN jets; see for example  $^{3,4,5,6}$ . An example of the predicted spectra is shown in Fig. 1 (left). Hadronic interactions such as  $pN \to \pi^{\pm}X$ ,  $N\gamma \to \pi^{\pm}X$  produce charged pions that decay into neutrinos, while photons are produced by both hadronic and leptonic processes, including synchrotron, inverse Compton scattering, pair production and annihilation<sup>8</sup>.

2. Neutrino-dark matter interactions. If neutrinos scatter elastically with dark matter (DM), this could attenuate the signal observed by IceCube. This effect was previously studied by Ref.<sup>9</sup> to set limits on the  $\nu$ -DM scattering cross section, considering only the DM in the halo and the cosmological background. However it is known that the supermassive black hole that powers the blazar will have accreted a "spike" of DM, that is much more dense than the other components<sup>10</sup>. The precise form of the spike is uncertain, depending on whether the DM could annihilate in the galactic center, whether it experienced significant scattering with stars in this region<sup>11</sup>, or if the galaxy underwent a recent merger. Despite these uncertainties, the spike is expected to reach densities several orders of magnitude higher than the Navarro-Frenk-White halo profile, which will lead to stronger limits on the scattering cross section.

To quantify the attenuation of the neutrino signal, one can use a form of the Boltzmann equation suitable for emission along the line of sight, known as the cascade equation,

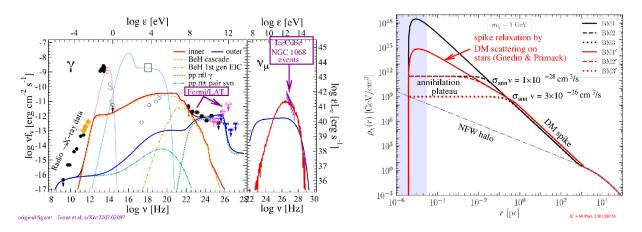


Figure 1 – Left: example of predicted multimessenger signals from NGC 1068, with electromagnetic emission on the left and neutrino flux on the right. Adapted from Ref. <sup>6</sup>. Right: examples of dark matter spike density profiles, illustrating the possible softening of the inner region by DM annihilations or DM scattering with stars. Adapted from Ref. <sup>7</sup>.

$$\frac{d\Phi}{d\tau}(E_{\nu}) = -\sigma_{\nu\chi}\Phi + \int_{E_{\nu}}^{\infty} dE'_{\nu} \frac{d\sigma_{\nu\chi}}{dE_{\nu}}(E'_{\nu} \to E_{\nu}) \Phi(E'_{\nu})$$

$$\xrightarrow{\text{scattering out of beam, or absorption}} \xrightarrow{\text{downscattering to lower energies}}$$

where  $\tau$  is the accumulated column density per DM mass,  $\tau(r) = \int_{r_{\nu}}^{r} dr' \rho_{\chi}(r')/m_{\chi}$  and  $r_{\nu} \sim 30 \times R_S$  (the Schwarzschild radius) is where the neutrinos get produced.

We applied this for the range of possible spikes shown in Fig. 1 to the TXS 0506+056 event in Ref. <sup>7</sup> (see also <sup>13</sup>), demanding at least 0.1 IceCube event at  $E_{\nu} = 290 \text{ TeV}$  to derive the 90% c.l. limits on  $\sigma_{\nu\chi}$ . The resulting limits depend on how the cross section varies with neutrino energy  $E_{\nu}$ . We considered a simple power-law dependence

$$\sigma_{\nu\chi} = \sigma_0 \left( E/E_0 \right)^n \tag{1}$$

with n = 0 or n = 1. Low-energy scattering with a heavy mediator of mass  $m_{A'}$  and  $E_{\nu} < m_{\chi}^2/m_{A'}$ , where  $m_{\chi}$  is the DM mass, leads n = 1, similarly to the standard model weak interactions of neutrinos with nucleons. For higher energies, the cross section becomes constant, so these two choices have a natural physical origin.

3. Model-independent results. Our resulting limits<sup>12</sup> from TXS 0506+056 are shown in Fig. 2 for the two possible energy dependences. In the background, previous constraints from various astrophysical and cosmological sources are shown, which include effects on the CMB and baryon acoustic oscillations, Lyman- $\alpha$  emissions, diffuse neutrinos from supernovae, detection of dark matter boosted by cosmic neutrinos, and supernova 1987A. The blazar constraints are not competitive in this case. For linear energy dependence, we must rescale previous limits, which involve neutrino energies far below  $E_0 = 290$  TeV, to the scale  $E_0$  in order to compare. In this case, the blazar limit become world-leading, even for the most pessimistic spike profiles.

To derive analogous limits from NGC 1068, we demanded at least 22 events should be observed in the energy window  $E_{\nu} = [1, 15]$  TeV to set the 90% c.l. limit. Two null hypotheses were considered. First we assumed that the standard model signal was the one observed by IceCube, which leads to a limit independent of the neutrino emission model. Second we assumed that IceCube observed only a fraction of the full emission due to scattering, taking phenomenological models such as those cited previously <sup>3,4,5,6</sup> to determine the predicted signal. Both approaches give very similar results (with the exception of one outlying model prediction). The resulting limits are shown in Fig. 3, here using the reference energy  $E_0 = 10$  TeV for rescaling the complementary constraints when linear energy dependence is assumed. Unlike TXS 0506+056,

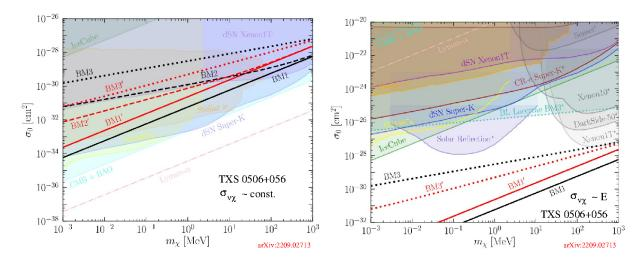


Figure 2 – Upper limits on  $\sigma_0$  versus DM mass  $m_{\chi}$  for energy-independent (left) and linear-in-energy (right) scattering from TXS 0506+056, derived in Ref.<sup>12</sup>, for the different choices of DM spike densities shown in Fig. 1.

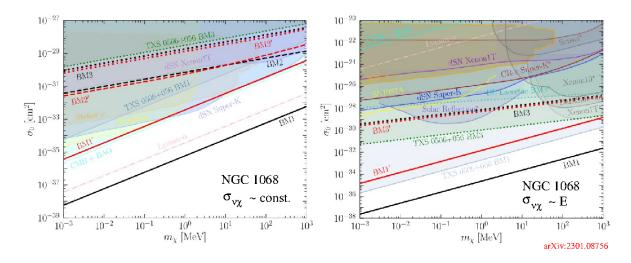


Figure 3 – Upper limits on  $\sigma_0$  versus DM mass  $m_{\chi}$  for energy-independent (left) and linear-in-energy (right) scattering from NGC 1068, derived in Ref.<sup>7</sup>, for the different choices of DM spike densities shown in Fig. 1.

here the n = 0 case can be more constraining, depending on the spike profile, while the n = 1 case can be less so, though still generally stronger than other limits. For n = 1, there is interesting overlap of the probed parameter space with values of  $\sigma_0 \sim 10^{-42.4} (m_{\chi}/\text{MeV})^{4.5} \text{ cm}^2$  and  $\sigma_0 \sim 10^{-28.5} (m_{\chi}/\text{MeV}) \text{ cm}^2$ , respectively, that could explain the DM relic density through freeze-in or freeze-out by  $\chi \bar{\chi} \to \nu \bar{\nu}$  annihilation or its inverse.

4. **B** – **L** dark photon interpretation. To make contact with a particle physics model of DM- $\nu$  scattering, we supposed that the DM carries a B - L (baryon minus lepton number) charge, coupled to a massive dark photon A', with coupling  $g_{\chi}$  to DM and  $g_{\nu}$  to neutrinos. The cross section behaves as  $\sigma = g_{\text{eff}}^4/(4\pi m_{A'}^2)$  for  $E_{\nu} \gg m_{A'}^2/m_{\chi}$ , and  $\sigma = g_{\text{eff}}^4 m_{\chi} E_{\nu}/(4\pi m_{A'}^4)$  for  $E_{\nu} \ll m_{A'}^2/m_{\chi}$ , with  $g_{\text{eff}}^2 \equiv g_{\chi}g_{\nu}$ . Fig. 4 (left) shows the constraint contours of  $\log_{10} g_{\text{eff}}$  (using the most restrictive DM spike profile), indicating the shaded region of  $m_{A'}-m_{\chi}$  parameter space not already ruled out by existing limits. Fig. 4 (right) shows how these map into the  $g_{\nu}-m_{\chi}$ plane, if  $g_{\chi} = 1$ . The limits depend on the choice of  $m_{\chi}$ , and illustrate the potential to rule out new regions of the parameter space.

5. Conclusions. The IceCube observations of neutrinos from two AGNs give us competitive new limits on neutrino-DM scattering. Although they are uncertain because of astrophysics or

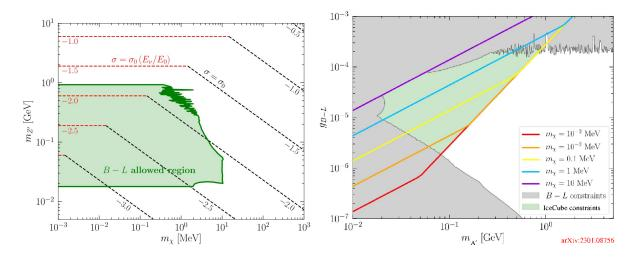


Figure 4 – Left: upper limit contours of  $\log_{10} g_{\text{eff}}$  from most stringent NGC 1068 constraint in the  $m_{A'}-m_{\chi}$  plane for the B-L dark photon model; shaded region is allowed by existing constraints. Right: new NGC 1068 limits in the  $g_{\nu}-m_{A'}$  plane corresponding to left panel, assuming  $g_{\chi} = 1$ .

particle physics processes that can affect the DM spike profile near the supermassive black hole, under reasonable assumptions they can be stronger than other constraints. This process can probe interesting regions of realistic dark photon model parameter space, such as coupling to baryon minus lepton number, and there is overlap with parameters that give the right DM relic density. Hopefully, this is just the beginning of neutrino AGN astronomy.

Acknowledgments. This work was supported by the Natural Sciences and Engineering Research Council (NSERC) of Canada. I thank the CERN theory department for its kind hospitality.

## References

- M. G. Aartsen *et al.* [IceCube, Fermi-LAT, MAGIC, AGILE, ASAS-SN, HAWC, H.E.S.S., INTEGRAL, Kanata, Kiso, Kapteyn, Liverpool Telescope, Subaru, Swift NuSTAR, VERITAS and VLA/17B-403], Science **361**, no.6398, eaat1378 (2018) doi:10.1126/science.aat1378 [arXiv:1807.08816 [astro-ph.HE]].
- 2. R. Abbasi *et al.* [IceCube], Science **378**, no.6619, 538-543 (2022) doi:10.1126/science.abg3395 [arXiv:2211.09972 [astro-ph.HE]].
- K. Murase, C. D. Dermer, H. Takami and G. Migliori, Astrophys. J. 749, 63 (2012) doi:10.1088/0004-637X/749/1/63 [arXiv:1107.5576 [astro-ph.HE]].
- A. Keivani, K. Murase, M. Petropoulou, D. B. Fox, S. B. Cenko, S. Chaty, A. Coleiro, J. J. DeLaunay, S. Dimitrakoudis and P. A. Evans, *et al.* Astrophys. J. 864, no.1, 84 (2018) doi:10.3847/1538-4357/aad59a [arXiv:1807.04537 [astro-ph.HE]].
- M. Cerruti, M. Kreter, M. Petropoulou, A. Rudolph, F. Oikonomou, M. Böttcher, S. Dimitrakoudis, A. Dmytriiev, S. Gao and S. Inoue, *et al.* PoS ICRC2021, 979 (2021) doi:10.22323/1.395.0979 [arXiv:2107.06377 [astro-ph.HE]].
- S. Inoue, M. Cerruti, K. Murase and R. Y. Liu, PoS ICRC2023, 1161 (2023) doi:10.22323/1.444.1161 [arXiv:2207.02097 [astro-ph.HE]].
- J. M. Cline and M. Puel, JCAP 06, 004 (2023) doi:10.1088/1475-7516/2023/06/004 [arXiv:2301.08756 [hep-ph]].
- 8. A. Mastichiadis, Galaxies 4, no.4, 59 (2016) doi:10.3390/galaxies4040059
- K. Y. Choi, J. Kim and C. Rott, Phys. Rev. D 99, no.8, 083018 (2019) doi:10.1103/PhysRevD.99.083018 [arXiv:1903.03302 [astro-ph.CO]].
- 10. P. Gondolo and J. Silk, Phys. Rev. Lett. **83**, 1719-1722 (1999)

doi:10.1103/PhysRevLett.83.1719 [arXiv:astro-ph/9906391 [astro-ph]].

- 11. O. Y. Gnedin and J. R. Primack, Phys. Rev. Lett. **93**, 061302 (2004) doi:10.1103/PhysRevLett.93.061302 [arXiv:astro-ph/0308385 [astro-ph]].
- J. M. Cline, S. Gao, F. Guo, Z. Lin, S. Liu, M. Puel, P. Todd and T. Xiao, Phys. Rev. Lett. 130, no.9, 091402 (2023) doi:10.1103/PhysRevLett.130.091402 [arXiv:2209.02713].
- F. Ferrer, G. Herrera and A. Ibarra, JCAP 05, 057 (2023) doi:10.1088/1475-7516/2023/05/057 [arXiv:2209.06339 [hep-ph]].