Global controllability of Boussinesq flows by using only a temperature control

Vahagn Nersesyan* Manuel Rissel[†]

Abstract

We show that buoyancy driven flows can be steered in an arbitrary time towards any state by applying as control only an external temperature profile in a subset of small measure. More specifically, we prove that the 2D incompressible Boussinesq system on the torus is globally approximately controllable via physically localized heating or cooling. In addition, our controls have an explicitly prescribed structure; even without such structural requirements, large data controllability results for Boussinesq flows driven merely by a physically localized temperature profile were so far unknown. The presented method exploits various connections between the model's underlying transport-, coupling-, and scaling mechanisms.

Keywords

Boussinesq system, incompressible fluids, controllability, global approximate controllability, decomposable controls, transported Fourier modes

MSC2020

35Q30, 35Q49, 76B75, 80A19, 93B05, 93C10

1	Introduction	2
2	Proofs of the main results	9
3	Preliminary constructions	16
4	Degenerate non-localized controls	19
5	Localizing the temperature control	22
6	Large controls in small time	28
Re	eferences	34

^{*}NYU-ECNU Institute of Mathematical Sciences at NYU Shanghai, 3663 Zhongshan Road North, Shanghai, 200062, China, e-mail: Vahagn.Nersesyan@nyu.edu

[†]NYU-ECNU Institute of Mathematical Sciences at NYU Shanghai, 3663 Zhongshan Road North, Shanghai, 200062, China, e-mail: Manuel.Rissel@nyu.edu

1 Introduction

We demonstrate the global approximate controllability of incompressible buoyancydriven flows regulated only by a physically localized temperature control; "global" means in this context that the initial and target profiles might be far apart from each other in the state space. The considered incompressible Boussinesg system is relevant to the study of, e.g., geophysical phenomena and Rayleigh-Bénard convection, and it also serves applications involving heating and ventilation (cf. [1, 14, 23]). In particular, it is desirable to uncover coupling mechanisms that facilitate the controllability of nonlinear fluids merely via regionally applied heating/cooling, without imposing smallness constraints on the data. This can matter from practical perspectives and provides deeper theoretical insights regarding the mathematical model itself. But despite the variety of motivations, all available controllability results for the Boussinesq equations steered only by a temperature control have been limited to small perturbations of linear dynamics in 2D; see Section 1.5 for bibliographical remarks. In this article, contrasting the existing literature, a truly global controllability problem for the nonlinear Boussinesq system is tackled; the present approach even allows to fix the control's structure in terms of a small finite number of universal physically localized profiles. Our proof features geometric arguments, a multi-stage scaling procedure, and the notion of transported Fourier modes from [20].

1.1 The main controllability problem

Let T > 0 and assume that the gravitational field is given by $e_{\text{grav}} := [0, 1]^{\top}$. The state of a viscous incompressible fluid in $\mathbb{T}^2 := \mathbb{R}^2/2\pi\mathbb{Z}^2$ is then described by means of its 2π -periodic velocity, temperature, and exerted pressure; respectively,

$$u: \mathbb{T}^2 \times [0,T] \longrightarrow \mathbb{R}^2, \quad \theta: \mathbb{T}^2 \times [0,T] \longrightarrow \mathbb{R}, \quad p: \mathbb{T}^2 \times [0,T] \longrightarrow \mathbb{R},$$

which are governed by the Boussinesq system

$$\partial_{t} \boldsymbol{u} - \nu \Delta \boldsymbol{u} + (\boldsymbol{u} \cdot \nabla) \boldsymbol{u} + \nabla p = \theta \boldsymbol{e}_{\text{grav}} + \boldsymbol{\Phi}_{\text{ext}}, \quad \nabla \cdot \boldsymbol{u} = 0, \quad \boldsymbol{u}(\cdot, 0) = \boldsymbol{u}_{0},$$

$$\partial_{t} \theta - \tau \Delta \theta + (\boldsymbol{u} \cdot \nabla) \theta = \mathbb{I}_{\omega} \eta + \psi_{\text{ext}}, \quad \theta(\cdot, 0) = \theta_{0},$$
(1.1)

where $\nu > 0$ is the viscosity and $\tau > 0$ denotes the thermal diffusivity. Moreover, the functions $\Phi_{\rm ext}$ and $\psi_{\rm ext}$ represent given external forces, which are assumed to be average-free for simplicity. A distinguished role is played by the unknown profile η in (1.1); it will act as the control and shall be localized in an arbitrarily thin horizontal strip (*cf.* Figure 1)

$$\omega \coloneqq \mathbb{T} \times (a, b), \quad 0 < a < b \le 2\pi.$$

Given any initial state $(\boldsymbol{u}_0, \theta_0)$, target state $(\boldsymbol{u}_T, \theta_T)$, control time T > 0, and approximation error $\varepsilon > 0$, we show (*cf.* Theorem 1.3) that there exists a temperature control η supported in ω such that the corresponding solution (\boldsymbol{u}, θ) to (1.1) approaches the target at time t = T with respect to a Sobolev norm $\|\cdot\|$; that is,

$$\|\boldsymbol{u}(\cdot,T) - \boldsymbol{u}_T\| + \|\boldsymbol{\theta}(\cdot,T) - \boldsymbol{\theta}_T\| < \varepsilon. \tag{1.2}$$

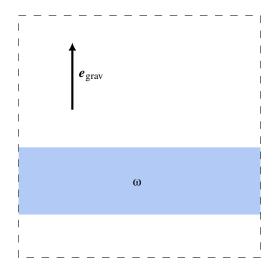


Figure 1: The control region $\omega \subset \mathbb{T}^2$ is any open horizontal strip and e_{grav} points vertically.

1.2 More degenerate controllability problems

Let us now consider the Boussinesq problem with an additional control acting parallel to gravitation on the velocity; namely,

$$\partial_{t}\boldsymbol{u} - v\Delta\boldsymbol{u} + (\boldsymbol{u} \cdot \boldsymbol{\nabla})\,\boldsymbol{u} + \boldsymbol{\nabla}p = (\theta + \mathbb{I}_{\omega}\overline{\eta})\boldsymbol{e}_{\text{grav}} + \boldsymbol{\Phi}_{\text{ext}}, \quad \boldsymbol{\nabla} \cdot \boldsymbol{u} = 0, \quad \boldsymbol{u}(\cdot, 0) = \boldsymbol{u}_{0},$$
$$\partial_{t}\theta - \tau\Delta\theta + (\boldsymbol{u} \cdot \boldsymbol{\nabla})\theta = \mathbb{I}_{\omega}\eta + \psi_{\text{ext}}, \quad \theta(\cdot, 0) = \theta_{0}.$$
(1.3)

We shall then obtain controls η and $\overline{\eta}$ that are supported in ω , composed of a few universal profiles, and ensure for the respective solution to (1.3) the property

$$\|\boldsymbol{u}(\cdot,T) - \boldsymbol{u}_T\| + \|\boldsymbol{\theta}(\cdot,T) - \boldsymbol{\theta}_T\| < \varepsilon. \tag{1.4}$$

In other words, we are going to describe a small number of universally fixed profiles (actuators) $\zeta_1, \ldots, \zeta_{18} \in L^2((0,1); C^\infty(\mathbb{T}^2; \mathbb{R}))$ that vanish outside ω and are independent of all imposed data – except the control region ω – such that

$$\eta(\boldsymbol{x},t) = \sum_{l=1}^{18} \gamma_l(t) \zeta_l(\boldsymbol{x}, \gamma(t)), \quad \overline{\eta}(x_1, x_2, t) = \overline{\gamma}(t) \zeta_1(x_2), \quad (1.5)$$

where the unknown scalar parameters $\gamma, \overline{\gamma}, \gamma_1, \ldots, \gamma_{18} \in L^2((0,T);\mathbb{R})$ resemble the actual controls; we call this type of control "finitely decomposable". More precisely, the parameter γ shall be taken as

$$\gamma(t) := \begin{cases} \delta_1^{-1}(t - T + \delta_0), & t \in [T - \delta_0, T - \delta_0 + \delta_1], \\ \delta_3^{-1}(t - T + \delta_0 - \delta_1 - \delta_2), & t \in [T - \delta_0 + \delta_1 + \delta_2, T - \delta_0 + \delta_1 + \delta_2 + \delta_3], \\ 0, & \text{otherwise,} \end{cases}$$

with four small scalars $\delta_0 > 0$ and $\delta_1, \delta_2, \delta_3 \in (0, \delta_0/3)$.

Notably – when one varies the initial and target states, the viscosity, the thermal diffusivity, the external forces, or the error – the profiles $\zeta_1, \ldots, \zeta_{18}$ in (1.5) remain unchanged. Thus, solving the controllability problem comprised by (1.3) and (1.4) means determining $\overline{\gamma}, \gamma_1, \ldots, \gamma_{18}$, and $\delta_0, \ldots, \delta_3$ such that the solution to (1.3) obeys (1.4). In fact, $\overline{\gamma}$ will be smooth with supp($\overline{\gamma}$) \subset (0, T), and it shall be possible to take ζ_1 and ζ_2 as single variable functions satisfying $\zeta_2 = \zeta_1'$. Further, as seen more detailed in Section 2.3, one may, by means of the transformation

$$\theta(x_1, x_2, t) \mapsto \theta(x_1, x_2, t) + \overline{\gamma}(t)\zeta_1(x_2),$$

interchange the controls in (1.5) with $\overline{\eta} = 0$ and a single finitely decomposable temperature control plus explicit feedback term; that is,

$$\eta(x_1, x_2, t) = \left(\overline{\gamma}'(t) + \gamma_1(t)\right) \zeta_1(x_2) + \left(\overline{\gamma}(t)\boldsymbol{u}(x_1, x_2, t) \cdot \boldsymbol{e}_{\text{grav}} + \gamma_2(t)\right) \zeta_2(x_2)
- \tau \overline{\gamma}(t) \zeta_1''(x_2) + \sum_{l=3}^{18} \gamma_l(t) \zeta_l(x_1, x_2, \gamma(t)),$$
(1.6)

$$\overline{\eta}(x_1, x_2, t) = 0,$$

where η could be replaced by a smooth function without destroying (1.4). In (1.6), the term that maps $\mathbf{u} \mapsto \overline{\gamma} \zeta_2 \mathbf{u} \cdot \mathbf{e}_{\text{grav}}$ can be viewed as an explicitly given linear feedback law for the universally given actuator ζ_2 , which is independent of the imposed data. The main controllability problem described in Section 1.1, where only a physically localized temperature control is employed, is solved by finding a control η of the form stated in (1.6) for the Boussinesq problem (1.3).

Remark 1.1. As a side-note (*cf.* Remark 2.5), when allowing a non-localized spatially constant profile in the temperature control, we can also ensure (1.2) by using merely a finitely decomposable temperature control; *i.e.*, replacing $\mathbb{I}_{\omega}\eta(x,t)$ in (1.1) by

$$\overline{\gamma} + \mathbb{I}_{\omega}(\gamma_1(t)\zeta_1(\boldsymbol{x},\gamma(t)) + \cdots + \gamma_{18}(t)\zeta_{18}(\boldsymbol{x},\gamma(t))).$$

While the physical localization of one actuator (which is here a constant function) is lost in that case, achieving such a representation still extends considerably the existing literature on degenerate controls for incompressible fluids.

Another interest of our work is to relax a topological constraint previously imposed on the control region in [20], where the two-dimensional Navier–Stokes system with physically localized finitely decomposable controls is considered. There, in order to act on the velocity-average, the control zone is required to contain two cuts rendering the torus simply-connected (e.g., the union of two strips with linearly independent direction vectors). In the present article, by exploiting in an intricate way the buoyant force, coupling the velocity and temperature in the momentum equation, we are able to take ω merely as a horizontal strip. This observation indicates that including heat effects in the mathematical model might improve certain controllability properties, even when seeking controls that have vanishing components.

1.3 Notations

Given any integer $m \ge 0$, several basic L²-based Sobolev spaces of average-free functions and divergence-free vector fields are denoted by

$$\begin{aligned} \mathbf{H}_{\mathrm{avg}} &\coloneqq \left\{ f \in \mathbf{L}^2(\mathbb{T}^2; \mathbb{R}) \mid \int_{\mathbb{T}^2} f(\mathbf{x}) \, \mathrm{d}\mathbf{x} = 0 \right\}, \ \mathbf{H}_{\mathrm{div}} &\coloneqq \left\{ \mathbf{f} \in \mathbf{L}^2(\mathbb{T}^2; \mathbb{R}^2) \mid \nabla \cdot \mathbf{f} = 0 \right\}, \\ \mathbf{V}^m &\coloneqq \mathbf{H}^m(\mathbb{T}^2; \mathbb{R}^2) \cap \mathbf{H}_{\mathrm{div}}, \quad \mathbf{H}^m &\coloneqq \mathbf{V}^m \cap \mathbf{H}_{\mathrm{avg}}^2, \quad \mathbf{H}^m &\coloneqq \mathbf{H}^m(\mathbb{T}^2; \mathbb{R}) \cap \mathbf{H}_{\mathrm{avg}}, \end{aligned}$$

endowed with

$$\|\cdot\|_{m} \coloneqq \sqrt{\sum_{|\alpha| \le m} \|\partial^{\alpha} \cdot\|_{0}^{2}}, \quad \|\cdot\|_{0} \coloneqq \text{ either } \|\cdot\|_{L^{2}(\mathbb{T}^{2};\mathbb{R})} \text{ or } \|\cdot\|_{L^{2}(\mathbb{T}^{2};\mathbb{R}^{2})},$$

and the Lebesgue measure on the torus is assumed normalized: $\int_{\mathbb{T}^2} dx = 1$. The symbol \mathscr{O} refers to the Landau-big-O notation. If not specified otherwise, constants of the form C > 0 are unessential and their values may vary during estimates.

1.4 Main results

Throughout, we shall employ a universally fixed collection of so-called transported Fourier modes $\zeta_1, \ldots, \zeta_{18} \in L^2((0,1); C^{\infty}(\mathbb{T}^2; \mathbb{R}))$ as the universal building blocks for the controls described in (1.5); they shall be determined during the proof of Theorem 5.1 in a way only depending on ω , and their name is due to the involved composition of usual Fourier modes with certain flow maps. More specifically, we will select 18 elements

$$\{\zeta_1,\ldots,\zeta_{18}\}=\{\widetilde{\chi},\widetilde{\chi}'\}\cup\{(\boldsymbol{x},t)\mapsto\chi(\boldsymbol{x})\zeta(\boldsymbol{\mathcal{Y}}(\boldsymbol{x},t,\sigma(t)),\sigma(t))\mid\zeta\in\mathcal{T}\},$$

where (cf. (5.19))

$$\mathcal{T} := \widetilde{\mathcal{T}} \cup \left\{ (\boldsymbol{x}, t) \mapsto \Box \int_{0}^{x_{1}} \left(\widetilde{\zeta}(s, x_{2}, t) - \int_{\mathbb{T}} \widetilde{\zeta}(r, x_{2}, t) \, dr \right) \, ds \, \middle| \, \widetilde{\zeta} \in \widetilde{\mathcal{T}}, \, \Box \in \{1, \partial_{t}, \partial_{2}\} \right\},$$

$$\widetilde{\mathcal{T}} := \left\{ (\boldsymbol{x}, t) \mapsto \widehat{\zeta}(\boldsymbol{\mathcal{U}}(\boldsymbol{\mathcal{Y}}(\boldsymbol{x}, t, 1), 1, t)) \, \middle| \, \widehat{\zeta} \in \mathcal{M} \right\},$$

and

- $\mathcal{M} = \{x \mapsto \sin(x_1), x \mapsto \cos(x_1), x \mapsto \sin(x_1 + x_2), x \mapsto \cos(x_1 + x_2)\},$
- \mathcal{Y} and \mathcal{U} are the flows of incompressible vector fields from Section 3,
- $\sigma: [0,1] \longrightarrow [0,1]$ is the function defined in (5.18),
- $x \mapsto \chi(x_1, x_2)$ and $x \mapsto \widetilde{\chi}(x_2)$ are smooth cutoff functions supported in ω ; see Sections 3 and 5.

Remark 1.2. Let us emphasize that \mathcal{Y} , \mathcal{U} , σ , χ , $\widetilde{\chi}$, and $\widetilde{\chi}'$ will depend at most on the control region ω ; they are fixed later in Theorem 5.1's proof, independently of the initial and target states, the viscosity, the thermal diffusivity, the external forces, and the approximation accuracy (*cf.* Figure 2).

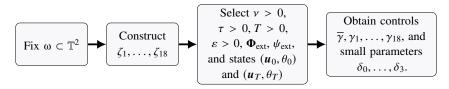


Figure 2: The order in which the building blocks for our control force are chosen.

The global approximate controllability of (1.1) by means of a physically localized temperature control is now stated as follows; its proof is concluded in Section 2.3.

Theorem 1.3. Given any $r \in \mathbb{N}$ with $r \geq 2$, assume that the following objects are fixed:

- fluid viscosity v > 0,
- thermal diffusivity $\tau > 0$,
- control time T > 0,
- velocity profiles $u_0, u_T \in \mathbf{H}^r$,
- temperature distributions $\theta_0, \theta_T \in H^r$,
- forces $(\Phi_{\text{ext}}, \psi_{\text{ext}}) \in L^2((0, T); \mathbf{H}^r \times \mathbf{H}^r),$
- approximation error $\varepsilon > 0$.

There exists a control $\eta \in C^{\infty}([0,T];C^{\infty}(\mathbb{T}^2;\mathbb{R}))$ with $supp(\eta) \subset \omega$ such that the unique solution

$$\boldsymbol{u} \in C^0([0,T]; \mathbf{V}^r) \cap L^2((0,T); \mathbf{V}^{r+1}),$$

 $\theta \in C^0([0,T]; \mathbf{H}^r(\mathbb{T}^2; \mathbb{R})) \cap L^2((0,T); \mathbf{H}^{r+1}(\mathbb{T}^2; \mathbb{R}))$

to the Boussinesq problem (1.1) satisfies

$$\|\boldsymbol{u}(\cdot,T) - \boldsymbol{u}_T\|_r + \|\boldsymbol{\theta}(\cdot,T) - \boldsymbol{\theta}_T\|_r < \varepsilon. \tag{1.7}$$

The proof of Theorem 1.3 is a consequence of the following result on the global approximate controllability of the Boussinesq system via physically localized finitely decomposable controls; both theorems are concluded in Section 2.3.

Theorem 1.4. Under the same assumptions as in Theorem 1.3, there exist control parameters $\overline{\gamma}$, $\gamma_1, \ldots, \gamma_{18} \in L^2((0,T);\mathbb{R})$ and $\delta_0, \ldots, \delta_3 \in (0,1)$ such that the unique solution

$$\begin{aligned} \boldsymbol{u} &\in \mathrm{C}^{0}([0,T];\mathbf{V}^{r}) \cap \mathrm{L}^{2}((0,T);\mathbf{V}^{r+1}), \\ \theta &\in \mathrm{C}^{0}([0,T];\mathrm{H}^{r}(\mathbb{T}^{2};\mathbb{R})) \cap \mathrm{L}^{2}((0,T);\mathrm{H}^{r+1}(\mathbb{T}^{2};\mathbb{R})) \end{aligned}$$

to the Boussinesq problem (1.3) with η and $\overline{\eta}$ of the form (1.5) (or alternatively (1.6)) satisfies the controllability property (1.7).

1.5 Related literature and contributions

The recent decades have seen various studies concerned with controllability properties of fluids exhibiting Boussinesq heat effects. A natural question – which remains in most respects widely open – is whether these systems can be steered to a desired state by merely applying external cooling or heating in a possibly small subset of the domain. Let us subdivide previous research in that or related directions into three categories.

- 1) When the controls enter all the evolution equations (or boundary conditions) for the velocity and the temperature, there exists a rich body of literature. For instance, several authors have invoked linearization techniques and then studied the controllability of linear problems; *e.g.*, see [13,15] and the references therein, where duality arguments, Carleman estimates, and local inversion theorems play crucial roles. But, due to the nonlinear effects, the aforementioned results require initial and target profiles that are sufficiently close in the state space. As a way to remove such smallness constraints, hence to achieve global controllability properties, it was shown that Coron's return method (*cf.* [8]) can be applied: *e.g.*, in [6,12,13] for both viscous and inviscid Boussinesq systems. In this context, one should also name a famous open problem posed by J.-L. Lions on the global approximate controllability of the Navier–Stokes equations, in bounded 2D and 3D domains, with the no-slip boundary condition (*cf.* [10,17]).
- 2) When the controls only act in few components of the considered system, less is known regarding its controllability. For the three-dimensional Navier–Stokes equations with the no-slip boundary condition, the work [9] demonstrates the local exact null controllability with controls vanishing in two components; even in periodic domains, and for 2D configurations, the global exact null controllability through few components in fixed time T > 0 is an open problem (see also the bibliography of [9] for related results). For the Boussinesq system in N dimensions ($N \ge 2$), the local exact controllability to certain trajectories has been shown by using controls that act only in N-1 directions, e,g, in [5,11,18].
- 3) Another important class of controls are those resembling finite combinations of fixed actuators. For the Navier–Stokes equations, finite-dimensional controls can be constructed via the Agrachev-Sarychev method [3] and its refinements, for instance, as provided in [19,21]. However, in these references, the controls are not physically localized (they act everywhere in the torus); whether their localization in space is possible constitutes an open problem due to Agrachev [2]. To achieve also physical localization, we replaced in [20] the notion of finite-dimensional controls by that of finitely decomposable ones, where some of the universally fixed actuators depend on time. Here, as a byproduct, we extend these results to the 2D Boussinesq system. By exploiting the temperature coupling, this leads now to additional improvements such as reduced constraints on the control region (in [20], the controls are not supported in a horizontal strip) and the possibility of using in the velocity equation a one-dimensional control with one vanishing component.

This article contributes a first global (large data) controllability result for the Boussinesq system via physically localized controls acting only in the temperature. Even more, the controls can be chosen finitely decomposable (of the type (1.5))

if one admits a one-dimensional control in the second component of the velocity problem. But, up to an explicit feedback supported in ω , we can also steer the system merely with a physically localized and finitely decomposable temperature control (*cf.* (1.6)). Moreover, we allow prescribed external forces in the right-hand sides of the Boussinesq problem. The main ingredients of our approach are as follows.

- a) A multi-stage scaling procedure that combines two mechanisms: i) controlling the fluid's vorticity, but ignoring the temperature; ii) steering the temperature without influencing the vorticity much. To this end, we use explicit constructions, ideas from [4, 20], and also a version of Coron's return method from [7].
- b) The physical localization of $\zeta_1, \ldots, \zeta_{18}$ is achieved via careful rearrangements of integrals that represent solutions to transport equations; in that way, we further develop several of our ideas from [20].

1.6 Outline of the proofs

As more comprehensively described in Section 2 (*cf.* Section 2.3), the proofs of Theorems 1.3 and 1.4 effectively reduce to controlling the vorticity, the temperature, and the average velocity. These sub-goals are then achieved by means of the following main steps (see also Figure 3).

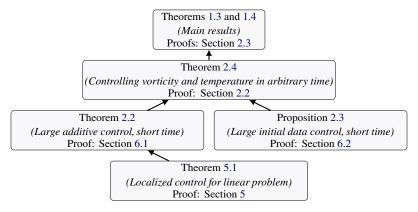


Figure 3: Subdivision of the proofs for Theorems 1.3 and 1.4.

First, our efforts concentrate on steering the temperature without significantly changing the vorticity, as stated in the form of Theorem 2.2. Hereto, several preliminary constructions are presented in Section 3. Next, finitely decomposable controls, possibly supported everywhere in the torus, are obtained in Section 4 for linear equations. Then, a localization procedure for the controls is carried out in Section 5, utilizing explicit constructions and the method of characteristics. Subsequently, Theorem 2.2 is concluded in Section 6.1 by a hydrodynamic scaling procedure that relates the final states of the nonlinear system with those of linear transport equations conveying along a special vector field which is spatially constant and vanishes in the horizontal component.

Second, we show in the form of Proposition 2.3 how the vorticity can be controlled through a well-prepared initial condition for the temperature; in this step, the thermal component of the system might approach an unwanted state. The proof involves

energy estimates for carefully chosen remainder problems, which shall be discussed in Section 6.2.

Third, the above pieces are put together in the proof of Theorem 2.4, which combines the previously described steps: 1) after a regularization stage, the temperature is driven to a well-selected state; 2) the vorticity is controlled, but the thermal part of the system behaves unfavorably; 3) the temperature is corrected while a desired vorticity profile is maintained.

2 Proofs of the main results

We reduce the verification of Theorems 1.3 and 1.4 to auxiliary controllability results which are demonstrated in the subsequent sections. To this end, a first crucial observation is that, owing to classical elliptic regularity estimates for the Laplacian (*cf.* (2.5) below), it suffices to determine forces $\eta, \overline{\eta} \in L^2((0,T); \mathbb{C}^{\infty}(\mathbb{T}^2;\mathbb{R}))$ of the type (1.5) that ensure an estimate of the form

$$\|w(\cdot,T) - \nabla \wedge \boldsymbol{u}_T\|_{r-1} + \|\theta(\cdot,T) - \theta_T\|_r + \left| \int_{\mathbb{T}^2} \boldsymbol{u}(\boldsymbol{x},T) \, \mathrm{d}\boldsymbol{x} \right| < \varepsilon, \tag{2.1}$$

where

$$w := \nabla \wedge \boldsymbol{u} := \partial_1 u_2 - \partial_2 u_1 \tag{2.2}$$

denotes the considered fluid's vorticity. In (2.1), the approximation accuracy $\varepsilon > 0$ and the regularity parameter $r \in \mathbb{N}$ with $r \ge 2$ are those selected in Theorems 1.3 and 1.4.

Vorticity-temperature formulation. Given any sufficiently regular solution (u, θ, p) to (1.1), the triple (u, w, θ) , where w is obtained from u through (2.2), satisfies in $\mathbb{T}^2 \times (0, T)$ the problem

$$\partial_t w - \nu \Delta w + (\boldsymbol{u} \cdot \boldsymbol{\nabla}) w = \partial_1 \theta + \varphi_{\text{ext}}, \quad \partial_t \theta - \tau \Delta \theta + (\boldsymbol{u} \cdot \boldsymbol{\nabla}) \theta = \mathbb{I}_{\omega} \eta + \psi_{\text{ext}},$$

$$\boldsymbol{\nabla} \wedge \boldsymbol{u} = w, \quad \boldsymbol{\nabla} \cdot \boldsymbol{u} = 0, \quad w(\cdot, 0) = w_0, \quad \theta(\cdot, 0) = \theta_0,$$
(2.3)

where φ_{ext} is related to the external force Φ_{ext} from Theorem 1.3 via

$$\varphi_{\rm ext} := \nabla \wedge \Phi_{\rm ext}$$
.

Vice versa, if the functions $(\boldsymbol{u}, w, \theta)$ are sufficiently regular, solve (2.3), and obey the identity $\int_{\mathbb{T}^2} u_2(\boldsymbol{x}, t) d\boldsymbol{x} = \int_0^t \int_{\mathbb{T}^2} \theta(\boldsymbol{x}, s) dxds$ for all $t \in [0, T]$, one can recover the pressure p, uniquely up to an additive constant depending on time, such that $(\boldsymbol{u}, \theta, p)$ is a solution to (1.1); e.g., see [22].

Inverting the curl operator. Given any $m \in \mathbb{N}$, let $\Upsilon \colon H^{m-1} \times \mathbb{R}^2 \longrightarrow \mathbf{V}^m$ be the following solenoidal realization of " $(\nabla \wedge)^{-1}$ ": for elements $z \in H^{m-1}$ and $A \in \mathbb{R}^2$, the vector field $\Upsilon(z, A) \in \mathbf{V}^m$ is defined as the unique solution to the planar div-curl problem

$$\nabla \wedge \Upsilon(z, A) = z, \quad \nabla \cdot \Upsilon(z, A) = 0, \quad \int_{\mathbb{T}^2} \Upsilon(z, A)(x) \, \mathrm{d}x = A.$$
 (2.4)

In fact, one has the representation

$$\Upsilon(z, A) = \nabla^{\perp} \psi + A, \quad \nabla^{\perp} \psi := [\partial_2 \psi, -\partial_1 \psi]^{\top},$$

where the stream function ψ solves Poisson's equation $\Delta \psi = -z$. Then, by the elliptic theory for the Laplacian, there exists a constant $C_0 > 0$ such that

$$\|\Upsilon(z,A)\|_{m} \le C_0(\|z\|_{m-1} + |A|) \tag{2.5}$$

for all $z \in \mathbb{H}^{m-1}$ and $A \in \mathbb{R}^2$.

2.1 Well-posedness

We recall that, like the Navier–Stokes system in 2D, the two-dimensional Boussinesq system is globally well-posed in the usual Sobolev type function spaces. Hereto, given any $m \in \mathbb{N}$, the solution space $X_T^m := \mathcal{A}_T^{m-1} \times \mathcal{B}_T^m$ is endowed with the norm

$$||(f,g)||_{\mathcal{X}_T^m} := ||f||_{\mathcal{A}_T^{m-1}} + ||g||_{\mathcal{B}_T^m},$$

where

$$\mathcal{A}_{T}^{m} := C^{0}([0,T]; \mathbf{H}^{m}) \cap L^{2}((0,T); \mathbf{H}^{m+1}),$$

$$\mathcal{B}_{T}^{m} := C^{0}([0,T]; \mathbf{H}^{m}(\mathbb{T}^{2}; \mathbb{R})) \cap L^{2}((0,T); \mathbf{H}^{m+1}(\mathbb{T}^{2}; \mathbb{R}))$$

and

$$\begin{split} \|\cdot\|_{\mathcal{A}_T^m} &\coloneqq \|\cdot\|_{C^0([0,T]; \mathbf{H}^m)} + \|\cdot\|_{L^2((0,T); \mathbf{H}^{m+1})}, \\ \|\cdot\|_{\mathcal{B}_T^m} &\coloneqq \|\cdot\|_{C^0([0,T]; \mathbf{H}^m(\mathbb{T}^2; \mathbb{R}))} + \|\cdot\|_{L^2((0,T); \mathbf{H}^{m+1}(\mathbb{T}^2; \mathbb{R}))}. \end{split}$$

The following well-posedness result can be shown by analysis similar to the incompressible Navier–Stokes system; *e.g.*, see [22].

Proposition 2.1. Given arbitrary initial states $(w_0, \theta_0) \in H^{m-1} \times H^m(\mathbb{T}^2; \mathbb{R})$, external forces $(h_1, h_2) \in L^2((0, T); H^{m-2} \times H^{m-1}(\mathbb{T}^2; \mathbb{R}))$, and average $A \in W^{1,2}((0, T); \mathbb{R}^2)$, there exists a unique solution $(w, \theta) \in X_T^m$ to the Boussinesq system in vorticity-temperature form

$$\partial_{t}w - \nu \Delta w + (\boldsymbol{u} \cdot \boldsymbol{\nabla}) w = \partial_{1}\theta + h_{1}, \quad \partial_{t}\theta - \tau \Delta \theta + (\boldsymbol{u} \cdot \boldsymbol{\nabla}) \theta = h_{2},$$

$$\boldsymbol{u}(\cdot, t) = \boldsymbol{\Upsilon}(w, \boldsymbol{A}),$$

$$\boldsymbol{w}(\cdot, 0) = w_{0}, \quad \theta(\cdot, 0) = \theta_{0}.$$
(2.6)

The resolving operator S_T associated with (2.6) is the mapping

$$\mathbf{H}^{m-1} \times \mathbf{H}^{m}(\mathbb{T}^{2}; \mathbb{R}) \times \mathbf{L}^{2}((0,T); \mathbf{H}^{m-2} \times \mathbf{H}^{m-1}(\mathbb{T}^{2}; \mathbb{R})) \times \mathbf{W}^{1,2}((0,T); \mathbb{R}^{2}) \longrightarrow \mathcal{X}_{T}^{m},$$

$$(w_{0}, \theta_{0}, h_{1}, h_{2}, \mathbf{A}) \longmapsto S_{T}(w_{0}, \theta_{0}, h_{1}, h_{2}, \mathbf{A}) := (w, \theta).$$

2.2 Controllability of the vorticity-temperature formulation

In order to find suitable controls and to establish an estimate of the form (2.1), we shall study now the formulation (2.3). To this end, let

$$\zeta_1, \ldots, \zeta_{18} \in L^2((0,1); C^{\infty}(\mathbb{T}^2; \mathbb{R}))$$

be the fixed profiles determined below in Theorem 5.1 independently of all imposed data (except ω). Moreover, we anticipate the universally given function

$$t \mapsto \overline{\mathbf{y}}(t) = [0, \overline{\mathbf{y}}_2(t)] \in \mathbf{C}^{\infty}((0, 1); \mathbb{R}^2), \quad \operatorname{supp}(\overline{\mathbf{y}}) \subset (0, 1)$$
 (2.7)

that shall later be described explicitly (and independently of the imposed data except the control zone ω) in Theorem 3.1.

The proof of the following small-time controllability result for the temperature is (including preliminaries) deferred to Sections 3–6 and concluded by way of Proposition 6.2.

Theorem 2.2. For any given T > 0, $m \ge 2$, $(w_0, \theta_0, \theta_1) \in H^m \times H^{m+1} \times H^{m+1}$, and $(\varphi_{\text{ext}}, \psi_{\text{ext}}) \in L^2((0, T); H^{m-2} \times H^{m-1})$, there exist parameters

$$(\alpha_{\delta,1},\ldots,\alpha_{\delta,18})_{\delta\in(0,1)}\subset \mathrm{L}^2((0,1);\mathbb{R}),\quad \sum_{l=1}^{18}\int_{\mathbb{T}^2}\alpha_{\delta,l}\zeta_l(\boldsymbol{x},\cdot)\,\mathrm{d}\boldsymbol{x}=0\ a.e.$$

such that, when $\delta \longrightarrow 0$, one has in $H^{m-1} \times H^m$ the convergence

$$S_{\delta}\left(w_{0},\theta_{0},\varphi_{\mathrm{ext}},\psi_{\mathrm{ext}}+\delta^{-2}\sum_{l=1}^{18}\alpha_{\delta,l}(\delta^{-1}\cdot)\zeta_{l}(\cdot,\delta^{-1}\cdot),\delta^{-1}\overline{\mathbf{y}}(\delta^{-1}\cdot)\right)\Big|_{t=\delta}\longrightarrow(w_{0},\theta_{1}),$$

uniformly for $(\varphi_{\text{ext}}, \psi_{\text{ext}})$ from bounded subsets of $L^2((0, T); H^{m-2} \times H^{m-1})$.

The following small-time scaling limit, which shall be shown in Section 6.2, will allow us to approximate the desired target vorticity; see Theorem 2.4 below. To this end, let $\Pi_1: \mathcal{H}_T^m \times \mathcal{B}_T^{m+1} \longrightarrow \mathcal{H}_T^m$ be the projection to the first component.

Proposition 2.3 (cf. Section 6.2). For $m \ge 2$, T > 0, average-free $\xi \in C^{\infty}(\mathbb{T}^2; \mathbb{R})$, $(w_0, \theta_0) \in H^m \times H^{m+1}$, and external forces $(\varphi_{\text{ext}}, \psi_{\text{ext}}) \in L^2((0, T); H^{m-2} \times H^{m-1})$, one has the convergence

$$\lim_{\delta \to 0} \|\Pi_1 S_{\delta}(w_0, \theta_0 - \delta^{-1} \xi, \varphi_{\text{ext}}, \psi_{\text{ext}}, \mathbf{0})|_{t=\delta} - (w_0 - \partial_1 \xi)\|_{m-1} = 0,$$

uniformly for $(\varphi_{\text{ext}}, \psi_{\text{ext}})$ from bounded subsets of $L^2((0, T); H^{m-2} \times H^{m-1})$.

The next theorem provides the combined global approximate controllability of the vorticity and the temperature in any given time. Our approach is to "energize" a certain temperature distribution, then to utilize the thereby induced "chaos" for quickly moving towards the desired vorticity, and, finally, to "calm" the system down to the target temperature profile.

Theorem 2.4. Given any $m \ge 2$, T > 0, $\varepsilon > 0$, (w_0, θ_0) , $(w_T, \theta_T) \in H^{m-1} \times H^m$, and $(\varphi_{\text{ext}}, \psi_{\text{ext}}) \in L^2((0, T); H^{m-1} \times H^m)$, there exist

$$\overline{\gamma}, \gamma_1, \dots, \gamma_{18} \in L^2((0,T); \mathbb{R}), \quad \delta_0 > 0, \quad \delta_1, \delta_2, \delta_3 \in (0, \delta_0/3)$$

such that the solution $(w, \theta) \in X_T^m$ to (2.3) with a control η as in (1.5), and with velocity average

$$\int_{\mathbb{T}^{2}} \boldsymbol{u}(\boldsymbol{x},\cdot) \, \mathrm{d}\boldsymbol{x} = \boldsymbol{\aleph} \boldsymbol{e}_{\mathrm{grav}},$$

$$\boldsymbol{\aleph} := \begin{cases}
\delta_{1}^{-1} \overline{\boldsymbol{y}} (\delta_{1}^{-1} (\cdot - T + \delta_{0})) & on \ [T - \delta_{0}, T - \delta_{0} + \delta_{1}], \\
\delta_{3}^{-1} \overline{\boldsymbol{y}} (\delta_{3}^{-1} (\cdot - T + \delta_{0} - \delta_{1} - \delta_{2})) & on \ [T - \delta_{0} + \delta_{1} + \delta_{2}, T - \delta_{0} + \delta_{1} + \delta_{2} + \delta_{3}], \\
0 & otherwise,
\end{cases}$$
(2.8)

satisfies

$$\|w(\cdot,T) - w_T\|_{m-1} + \|\theta(\cdot,T) - \theta_T\|_m < \frac{\varepsilon}{C_0},$$
 (2.9)

where $C_0 > 0$ is the constant from (2.5).

Proof. By standard energy estimates for the vorticity-temperature system (2.3), there exists a small time $\widetilde{\delta}_0 > 0$ such that the implication

$$||a - w_T||_{m-1} + ||b - \theta_T||_m < \frac{2\varepsilon}{3C_0} \implies ||w^{\delta} - w_T||_{m-1} + ||\theta^{\delta} - \theta_T||_m < \frac{\varepsilon}{C_0}$$

is true for all pairs;

$$(w^{\delta}, \theta^{\delta}) \coloneqq S_{\delta}(a, b, \varphi_{\text{ext}}(T - \delta + \cdot), \psi_{\text{ext}}(T - \delta + \cdot), \mathbf{0})|_{t = \delta}, \quad 0 < \delta \le \widetilde{\delta}_{0},$$

and where the choice of $\widetilde{\delta}_0$ depends on ε , C_0 , w_T , θ_T , and $(\varphi_{\rm ext}, \psi_{\rm ext})$. Now, the desired parameters $\overline{\gamma}, \gamma_1, \ldots, \gamma_{18} \in L^2((0,T);\mathbb{R})$ and $\delta_0, \ldots, \delta_3 \in (0,1)$ are obtained as follows.

Step 1. Starting with controls switched off. During the time interval $[0, T - \delta_0]$, no controls shall be applied. Let us denote the state of the uncontrolled trajectory at the time $t = T - \delta_0$ by

$$(\widetilde{w}_0, \widetilde{\theta}_0) := S_{T-\delta_0}(w_0, \theta_0, \varphi_{\mathsf{ext}}, \psi_{\mathsf{ext}}, \mathbf{0})|_{t=T-\delta_0} \in \mathcal{H}^{m+1} \times \mathcal{H}^{m+2},$$

where $0 < \delta_0 \le \widetilde{\delta}_0$ is arbitrarily selected outside a temporal set of zero measure on which the desired regularity $(\widetilde{w}_0, \widetilde{\theta}_0) \in H^{m+1} \times H^{m+2}$ is unknown. Indeed, due to the assumption $(\varphi_{\text{ext}}, \psi_{\text{ext}}) \in L^2((0,T); H^{m-1} \times H^m)$, it follows from parabolic smoothing effects of (2.3) (cf. [22]) that

$$S_T(w_0, \theta_0, \varphi_{\text{ext}}, \psi_{\text{ext}}, \mathbf{0}) \in L^2((a, b); H^{m+1} \times H^{m+2})$$

for arbitrarily fixed $0 < a < b \le T$.

Step 2. Energizing a special temperature profile. We choose any average-free profile $\xi \in C^{\infty}(\mathbb{T}^2; \mathbb{R})$ so that $V := \widetilde{w}_0 - \partial_1 \xi$ satisfies

$$||V - w_T||_{m-1} < \frac{\varepsilon}{9C_0},\tag{2.10}$$

and then select $0 < \delta_2 < \delta_0/3$ via Proposition 2.3 sufficiently small in order to ensure the estimate

$$\sup_{\delta_0/3 \le s \le T} \|\Pi_1 S_{\delta_2}(\widetilde{w}_0, \widetilde{\theta}_0 - \delta_2^{-1} \xi, (\varphi_{\mathrm{ext}}, \psi_{\mathrm{ext}})(T - s + \cdot), \mathbf{0})|_{t = \delta_2} - V\|_{m-1} < \frac{\varepsilon}{9C_0}.$$

Thus, an application of Theorem 2.2, with initial data $(\widetilde{w}_0, \widetilde{\theta}_0) \in H^{m+1} \times H^{m+2}$, target temperature $\widetilde{\theta}_0 - \delta_2^{-1} \xi \in H^{m+2}$, and forces $(\varphi_{\rm ext}, \psi_{\rm ext}) \in L^2((0,T); H^{m-1} \times H^m)$, provides $0 < \delta_1 < \delta_0/3$ and control parameters

$$(\alpha_1,\ldots,\alpha_{18})\subset L^2((0,1);\mathbb{R}), \quad \alpha_{\delta_1,l}(t)\coloneqq \delta_1^{-2}\alpha_l(\delta_1^{-1}t)$$

such that the solution

$$(\widetilde{w}, \widetilde{\theta}) := S_{\delta_1}(\widetilde{w}_0, \widetilde{\theta}_0, \varphi_{\text{ext}}(T - \delta_0 + \cdot), \psi_{\text{ext}}(T - \delta_0 + \cdot) + \widetilde{\eta}, \delta_1^{-1}\overline{y}(\delta_1^{-1} \cdot))$$

driven by

$$\widetilde{\eta}(\cdot,t) := \sum_{l=1}^{18} \alpha_{\delta_1,l}(t) \zeta_l(\cdot,\delta_1^{-1}t), \quad 0 \le t \le \delta_1$$

obeys

$$\|\Pi_1 S_{\delta_2}(\widetilde{w}(\cdot, \delta_1), \widetilde{\theta}(\cdot, \delta_1), (\varphi_{\text{ext}}, \psi_{\text{ext}})(T - \delta_0 + \delta_1 + \cdot), \mathbf{0})|_{t = \delta_2} - V\|_{m-1} < \frac{\varepsilon}{9C_0}. \tag{2.11}$$

In particular, to maintain (2.11), the value of δ_1 ensures that $(\widetilde{w}(\cdot, \delta_1), \widetilde{\theta}(\cdot, \delta_1))$ is sufficiently close to $(\widetilde{w}_0, \widetilde{\theta}_0 - \delta_2^{-1}\xi)$ in the norm of $H^m \times H^{m+1}$. From now on, we denote

$$(\widehat{w}_0, \widehat{\theta}_0) := S_{\delta_2}(\widetilde{w}(\cdot, \delta_1), \widetilde{\theta}(\cdot, \delta_1), (\varphi_{\text{ext}}, \psi_{\text{ext}})(T - \delta_0 + \delta_1 + \cdot), \mathbf{0})|_{t = \delta_2} \in \mathcal{H}^m \times \mathcal{H}^{m+1},$$

where the regularity follows from $(\varphi_{\text{ext}}, \psi_{\text{ext}}) \in L^2((0, T); H^{m-1} \times H^m)$ and parabolic smoothing effects.

Step 3. Calming down to the target temperature. Another application of Theorem 2.2, with any target temperature $\widehat{\theta}_T \in H^{m+1}$ satisfying $\|\widehat{\theta}_T - \theta_T\|_m < \varepsilon/9C_0$, provides $0 < \delta_3 < \delta_0/3$ and control parameters

$$(\beta_1,\ldots,\beta_{18})\subset L^2((0,1);\mathbb{R}),\quad \beta_{\delta_3,l}(t)\coloneqq \delta_3^{-2}\beta_l(\delta_3^{-1}t)$$

for which the trajectory

$$(\widehat{w}, \widehat{\theta}) := S_{\delta_3}(\widehat{w}_0, \widehat{\theta}_0, \varphi_{\text{ext}}(T - \delta_0 + \delta_1 + \delta_2 + \cdot), \psi_{\text{ext}}(T - \delta_0 + \delta_1 + \delta_2 + \cdot) + \widehat{\eta}, \delta_3^{-1} \overline{y}(\delta_3^{-1} \cdot))$$

driven by

$$\widehat{\eta}(\cdot,t) := \sum_{l=1}^{18} \beta_{\delta_3,l}(t) \zeta_l(\cdot,\delta_3^{-1}t), \quad 0 \le t \le \delta_3$$

satisfies

$$\|\widehat{w}(\cdot,\delta_3) - \widehat{w}_0\|_{m-1} + \|\widehat{\theta}(\cdot,\delta_3) - \widehat{\theta}_T\|_m < \frac{\varepsilon}{3C_0}.$$

In view of (2.10) and (2.11), it follows that

$$\|\widehat{w}(\cdot,\delta_3) - w_T\|_{m-1} + \|\widehat{\theta}(\cdot,\delta_3) - \theta_T\|_m < \frac{2\varepsilon}{3C_0}.$$

Finally, we take

$$\gamma_{l} \coloneqq \begin{cases} \alpha_{\delta_{1},l}(\cdot - T + \delta_{0}) & \text{on } [T - \delta_{0}, T - \delta_{0} + \delta_{1}], \\ \beta_{\delta_{3},l}(\cdot - T + \delta_{0} - \delta_{1} - \delta_{2}) & \text{on } [T - \delta_{0} + \delta_{1} + \delta_{2}, T - \delta_{0} + \delta_{1} + \delta_{2} + \delta_{3}], \\ 0 & \text{otherwise} \end{cases}$$

and

$$\gamma := \begin{cases} \delta_1^{-1}(\cdot - T + \delta_0) & \text{on } [T - \delta_0, T - \delta_0 + \delta_1], \\ \delta_3^{-1}(\cdot - T + \delta_0 - \delta_1 - \delta_2) & \text{on } [T - \delta_0 + \delta_1 + \delta_2, T - \delta_0 + \delta_1 + \delta_2 + \delta_3], \\ 0 & \text{otherwise,} \end{cases}$$

which yields a controlled trajectory having all the desired properties.

2.3 Conclusion of Theorems 1.3 and 1.4

Let the numbers $r \ge 2$ and T > 0 be as in Theorems 1.3 and 1.4. An application of Theorem 2.4 with m = r and $(w_0, w_T) := (\nabla \wedge u_0, \nabla \wedge u_T)$ provides a solution (u, w, θ) to (2.3) that satisfies (2.9), and which is driven by a control η of the form

$$\eta(\mathbf{x},t) = \sum_{l=1}^{18} \gamma_l(t) \zeta_l(\mathbf{x},\gamma(t)).$$

An issue is now that $u(\cdot,t)$ should for all $t \in [0,T]$ have the average $\aleph(t)e_{\text{grav}}$, as stated in (2.8), but θ obtained in Theorem 2.4 as a combination of Theorem 2.2 and Proposition 2.3 is average-free. Thus, in order to pass to the velocity-temperature formulation of the considered Boussinesq system, we shall now either add a velocity control, or modify θ appropriately.

Option 1. Using only a localized temperature control. Let $\widetilde{\chi} \in C^{\infty}(\mathbb{T}; [0, +\infty))$ with $\int_{\mathbb{T}^2} \widetilde{\chi}(x_2) dx = 1$ be fixed in a way that $\operatorname{supp}(x \mapsto \widetilde{\chi}(x_2)) \subset \omega$. Then, we replace θ by

$$\widetilde{\theta}(\mathbf{x},t) := \theta(\mathbf{x},t) + \widetilde{\chi}(\mathbf{x}_2) \mathbf{S}'(t),$$

which satisfies (cf. (2.7) and (2.8))

$$\widetilde{\theta}(\cdot,0) = \theta(\cdot,0), \quad \widetilde{\theta}(\cdot,T) = \theta(\cdot,T),$$

followed by renaming $\widetilde{\theta}$ again as θ . Then, the triple $(\boldsymbol{u} = [u_1, u_2]^\top, w, \theta)$ obeys (2.9) and solves (1.1) with a control η of the form

$$\eta(\boldsymbol{x}) = \widetilde{\chi}(x_2) \boldsymbol{\aleph}''(t) - \tau \widetilde{\chi}''(x_2) \boldsymbol{\aleph}'(t) + u_2(\boldsymbol{x}, t) \widetilde{\chi}'(x_2) \boldsymbol{\aleph}'(t) + \sum_{l=1}^{18} \gamma_l(t) \zeta_l(\boldsymbol{x}, \gamma(t)),$$

which satisfies supp $(\eta) \subset \omega$. As seen in the proof of Theorem 5.1, we can take $\zeta_1 = \widetilde{\chi}$ and $\zeta_2 = \widetilde{\chi}'$. This leads to the resolution of Theorem 1.3.

Remark 2.5. One could also correct the temperature average by adding $\aleph'(t)$ to θ obtained from Theorem 2.4. While this would allow to merely employ a finitely decomposable temperature control, there appears one term that is not physically localized in ω ; in other words, the temperature control $\mathbb{I}_{\omega}\eta(x,t)$ in (1.1) would be replaced by

$$\aleph''(t) + \mathbb{I}_{\omega} \sum_{l=1}^{18} \gamma_l(t) \zeta_l(x, \gamma(t)).$$

Option 2. One-dimensional control in the second velocity component. Let $\widetilde{\chi}$ be the function introduced above. Then, the triple (u, w, θ) obtained via Theorem 2.4 satisfies the controllability condition (2.9) and solves

$$\partial_{t}\boldsymbol{u} - v\Delta\boldsymbol{u} + (\boldsymbol{u} \cdot \boldsymbol{\nabla})\boldsymbol{u} + \boldsymbol{\nabla}p = (\theta + \mathbb{I}_{\omega}\overline{\eta})\boldsymbol{e}_{\text{grav}} + \boldsymbol{\Phi}_{\text{ext}}, \quad \boldsymbol{\nabla} \cdot \boldsymbol{u} = 0$$

$$\partial_{t}\theta - \tau\Delta\theta + (\boldsymbol{u} \cdot \boldsymbol{\nabla})\theta = \mathbb{I}_{\omega}\left(\sum_{l=1}^{18} \gamma_{l}(t)\zeta_{l}(\boldsymbol{x}, \gamma(t))\right) + \psi_{\text{ext}},$$

$$w(\cdot, 0) = w_{0}, \quad \theta(\cdot, 0) = \theta_{0},$$

where

$$\overline{\eta}(x_1, x_2, t) := \aleph'(t)\widetilde{\chi}(x_2),$$

noting that $\widetilde{\chi}$ is a universal profile which only depends on ω . Because later in (5.19) the there-appearing profile $\widetilde{\chi}$ can be taken identically to the one introduced here with the same name, we can write

$$\overline{\eta}(x_1, x_2, t) = \aleph'(t) \zeta_1(x_1, x_2).$$

This completes the proof of Theorem 1.4.

Conclusion. Since $(x_1, x_2) \mapsto \widetilde{\chi}(x_2) e_{\text{grav}}$ is curl-free, all above-listed options for the controls ensure together with the relations in (2.5) and (2.9) the target condition

$$\|\boldsymbol{u}(\cdot,T)-\boldsymbol{u}_T\|_r+\|\boldsymbol{\theta}(\cdot,T)-\boldsymbol{\theta}_T\|_r\leq C_0\|\boldsymbol{w}(\cdot,T)-\boldsymbol{w}_T\|_{r-1}+\|\boldsymbol{\theta}(\cdot,T)-\boldsymbol{\theta}_T\|_r<\varepsilon.$$

3 Preliminary constructions

This section aims to collect several technical definitions that are required later. First, in Section 3.1, a particular covering of the torus by overlapping strips is introduced. On that basis, a special convection strategy, consisting of certain vertical translations, is defined in Section 3.2 for the purpose of localizing the temperature control in Section 5. Finally, to steer certain linear transport equations via finite-dimensional controls, a so-called "generating" vector field is fixed in Section 3.3.

3.1 Partition of the torus

Select $0 < H_1 < H_2 < 2\pi$ in a way that $\mathbb{T} \times [H_1, H_2] \subset \omega$. Then, a number $K \in \mathbb{N}$ is chosen such that

$$l_K := \frac{8\pi}{3K} < \frac{H_2 - H_1}{3}.$$

As illustrated in Figure 4, the torus \mathbb{T}^2 may thus be covered by a family of overlapping strips $(O_i)_{i \in \{1,...,K\}}$ having fixed overlap length $l_K/4$ and being translated copies of the reference strip

$$O := \mathbb{T} \times (H_1 + l_K, H_1 + 2l_K).$$

For definiteness, let us take

$$O_i := \mathbb{T} \times \left(\frac{3(i-1)l_K}{4}, \frac{3(i-1)l_K}{4} + l_K\right), \quad i \in \{1, \dots, K\}.$$

On this basis, a reference cutoff function $\chi \in C^{\infty}(\mathbb{T}^2; [0,1])$ with $supp(\chi) \subset \omega$ is specified via

$$\chi(\mathbf{x}) := \mu(x_2 - H_1 - l_K), \quad \mathbf{x} = [x_1, x_2]^\top \in \mathbb{T}^2,$$
 (3.1)

where $\mu \in C^{\infty}(\mathbb{T}; [0, 1])$ satisfies

$$supp(\mu) \subset (0, l_K), \quad \forall x \in (0, l_K/4) : \mu(x) + \mu(x + 3l_K/4) = 1$$
 (3.2)

and

$$\mu(s) = 1 \iff s \in [l_K/4, 3l_K/4].$$

3.2 Convection strategy

For the purpose of localizing in Section 5 certain controls for linear transport problems in the control zone ω , a spatially constant vector field is now constructed so that all its associated integral curves pass through ω in a specific way. This profile will enable us later to utilize Coron's return method (*cf.* [8]); we already introduced similar constructions in [20]. To begin with, the reference time interval [0, 1] is equidistantly partitioned into subintervals of length $T^{\Delta} > 0$ by means of

$$0 < t_c^0 < t_a^1 < t_b^1 < t_c^1 < t_a^2 < t_b^2 < t_c^2 < \dots < t_a^K < t_b^K < t_c^K < 1, \tag{3.3}$$

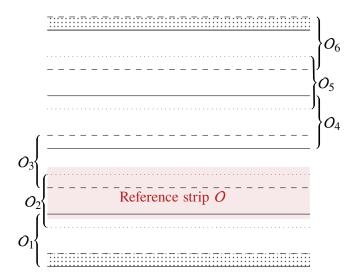


Figure 4: An exemplary open covering of \mathbb{T}^2 by K = 6 overlapping strips O_1, \ldots, O_6 , the boundaries of which are in an alternating way depicted as solid, dashed, and dotted lines. The overlapping region due to vertical periodicity is highlighted by a dotted pattern. The reference strip O contained inside the control region is displayed as a (red) filled rectangle.

where

$$t_c^0 = t_a^i - t_c^{i-1} = t_c^i - t_b^i = t_b^i - t_a^i = 1 - t_c^K = T^{\Delta}$$

for all $i \in \{1, ..., K\}$.

Theorem 3.1. There exists a function $t \mapsto \overline{y}(t) = [0, \overline{y}_2(t)] \in C_0^{\infty}((0, 1); \mathbb{R}^2)$ that satisfies together with its flow \mathcal{Y} , which is obtained by solving

$$\frac{\mathrm{d}\mathbf{\mathcal{Y}}}{\mathrm{d}t}(\mathbf{x}, s, t) = \overline{\mathbf{y}}(\mathbf{\mathcal{Y}}(\mathbf{x}, s, t), t), \quad \mathbf{\mathcal{Y}}(\mathbf{x}, s, s) = \mathbf{x}, \tag{3.4}$$

the three properties listed below.

- Supported in $[t_c^0, t_c^K]$: $\forall t \in [0, t_c^0] \cup [t_c^K, 1]$: $\overline{y}(t) = \mathbf{0}$.
- Closed integral curves: $\forall x \in \mathbb{T}^2$: $\mathcal{Y}(x, 0, 1) = x$.
- Stationary visits of $O: \forall i \in \{1, ..., K\}, \forall t \in [t_a^i, t_b^i]: \mathcal{Y}(O_i, 0, t) = O.$

Proof. The argument goes along the lines of [20, Theorem 3.3]; the idea is to glue together smooth shifts of the entire torus. For the sake of completeness, we sketch the details.

First, a collection of functions $(\beta_i)_{i\in\{1,...,K\}} \subset C_0^{\infty}((0,T^{\Delta});\mathbb{R})$ is chosen in a way that

$$O_i + e_{\text{grav}} \int_0^{T^{\Delta}} \beta_i(s) \, \mathrm{d}s = O.$$

Subsequently, for any $i \in \{1, ..., K\}$, a profile $h_i \in C_0^{\infty}((0, 3T^{\Delta}); \mathbb{R}^2)$ is piece-wise defined by means of

$$\boldsymbol{h}_i(t) = \begin{cases} \beta_i(t)\boldsymbol{e}_{\text{grav}} & \text{if } t \in [0, T^{\Delta}], \\ \boldsymbol{0} & \text{if } t \in (T^{\Delta}, 2T^{\Delta}), \\ -\beta_i(t - 2T^{\Delta})\boldsymbol{e}_{\text{grav}} & \text{if } t \in [2T^{\Delta}, 3T^{\Delta}]. \end{cases}$$

Finally, after integrating (3.4), it follows that the profile

$$\overline{\mathbf{y}}(t) \coloneqq \begin{cases} \mathbf{0} & \text{if } t \in [0, t_c^0] \cup [t_c^K, 1], \\ \mathbf{h}_i(t - (3i - 2)T^{\Delta}) & \text{if } t \in (t_c^{i-1}, t_c^i) \text{ for } i \in \{1, \dots, K\} \end{cases}$$

satisfies the desired properties.

3.3 A generating vector field

Let us setup some terminology that will be required later in Section 4, where we involve a known result from [20] for linear convection equations governed by generating drifts. Here, "generating" expresses that such vector fields are able to induce all desired directions via finite-dimensional controls, as demonstrated in, *e.g.*, [19, 20]. To this end, a key ingredient is the ensuing observability notion, which has been introduced in [16] for the study of mixing properties associated with randomly forced PDEs.

Definition 3.2. Given any T > 0 and $n \in \mathbb{N}$, a family $(\phi_j)_{j \in \{1,...,n\}} \subset L^2((0,T);\mathbb{R})$ is said to be observable if

$$\forall I \in \{\text{subintervals of } (0,T)\}, \ \forall (a_j)_{j \in \{1,\dots,n\}} \subset C^1(I;\mathbb{R}), \ \forall b \in C^0(I;\mathbb{R}):$$

$$b + \sum_{i=1}^{n} a_j \phi_j = 0 \text{ in } L^2(I; \mathbb{R}) \implies \forall t \in I: b(t) = a_1(t) = \dots = a_n(t) = 0.$$

Remark 3.3. Observable families in the sense of Definition 3.2 can be constructed in an explicit way; *e.g.*, see [19, Section 3.3] or [20, Remark 3.5] for more details.

Let $(\phi_l)_{l \in \{1,...,4\}} \subset L^2((0,1);\mathbb{R})$ be observable, and take $\phi \in C^1([0,1];\mathbb{R})$ such that $\phi(t) = 0$ if and only if t = 1. Furthermore, define the family

$$(\psi_l)_{l \in \{1,\dots,4\}} \subset W^{1,2}((0,1);\mathbb{R}), \quad \forall l \in \{1,\dots,4\} \colon \psi_l(t) \coloneqq \phi(t) \int_0^t \phi_l(s) \, \mathrm{d}s.$$

Then, a "generating" divergence-free vector field $\overline{u} \in W^{1,2}((0,1); \mathbb{C}^{\infty}(\mathbb{T}^2; \mathbb{R}^2))$ is given via (cf. [20, Section 3.4])

$$\overline{\boldsymbol{u}}(\boldsymbol{x},t) \coloneqq \begin{bmatrix} \psi_1(t)\sin(x_1+x_2) + \psi_2(t)\cos(x_1+x_2) \\ \psi_3(t)\sin(x_1) + \psi_4(t)\cos(x_1) - \psi_1(t)\sin(x_1+x_2) - \psi_2(t)\cos(x_1+x_2) \end{bmatrix}$$

and we let \mathcal{U} be the flow of \overline{u} ; that is, the function $(x, s, t) \mapsto \mathcal{U}(x, s, t)$ solves the family of differential equations

$$\frac{\mathrm{d}\mathcal{U}}{\mathrm{d}t}(\mathbf{x},s,t) = \overline{\mathbf{u}}(\mathcal{U}(\mathbf{x},s,t),t), \quad \mathcal{U}(\mathbf{x},s,s) = \mathbf{x},$$

parametrized by $x \in \mathbb{T}^2$.

4 Degenerate non-localized controls

This section collects results on linear transport type problems driven by degenerate controls supported in the whole torus; hereby, the vector fields \overline{y} and \overline{u} are those from Sections 3.2 and 3.3 respectively. To begin with, we state the following lemma whose proof is straightforward.

Lemma 4.1. Given $l \in \mathbb{N}$, the linear operator which associates to any prescribed force $g \in L^2((0,1); H^l(\mathbb{T}^2; \mathbb{R}))$ the unique solution $v \in C^0([0,1]; H^l(\mathbb{T}^2; \mathbb{R}))$ to the transport equation

$$\partial_t v + (\overline{y} \cdot \nabla)v = g, \quad v(\cdot, 0) = 0$$

maps continuously from $L^2((0,1); H^l(\mathbb{T}^2; \mathbb{R}))$ to $C^0([0,1]; H^l(\mathbb{T}^2; \mathbb{R}))$.

Next, a recent result from [20] is recalled (*cf.* [20, Theorem 5.1], and for a 3D version [19]), concerning finite-dimensional controls for linear transport equations with a generating drift as defined above in Section 3.3. Hereby, as already anticipated in Section 1.4, we denote the four-dimensional function space

$$\mathcal{H}_0 = \operatorname{span}_{\mathbb{R}} \mathcal{M}, \tag{4.1}$$

where

$$\mathcal{M} := \{ \boldsymbol{x} \mapsto \sin(x_1), \, \boldsymbol{x} \mapsto \cos(x_1), \, \boldsymbol{x} \mapsto \sin(x_1 + x_2), \, \boldsymbol{x} \mapsto \cos(x_1 + x_2) \}$$
.

Below, in the proof of Theorem 4.3, we will rely on the fact that for each $f \in \mathcal{H}_0$ there exists a smooth periodic function F with $f = \partial_1 F$.

Theorem 4.2. Given any $l \in \mathbb{N}$, $z_1 \in H^l$, and $\varepsilon > 0$, there exists $g \in L^2((0,1); \mathcal{H}_0)$ such that the unique solution $z \in C^0([0,1]; H^l) \cap W^{1,2}((0,1); H^{l-1})$ to the linear transport problem

$$\partial_t z + (\overline{\boldsymbol{u}} \cdot \nabla) z = g, \quad z(\cdot, 0) = 0$$

obeys

$$||z(\cdot,1)-z_1||_l<\varepsilon.$$

Now, we consider a linearized Boussinesq system driven by degenerate controls that are potentially supported everywhere in \mathbb{T}^2 . To prepare the localization procedure carried out later in Section 5, convection will now be realized along \overline{y} , and a finite family $\mathcal{T} \subset L^2((0,1); C^\infty(\mathbb{T}^2;\mathbb{R}))$ of non-localized transported Fourier modes shall be involved instead of \mathcal{H}_0 ; namely, we take

$$\mathcal{T} := \widetilde{\mathcal{T}} \cup \left\{ (\boldsymbol{x}, t) \mapsto \Box \int_{0}^{x_{1}} \left(\widetilde{\zeta}(s, x_{2}, t) - \int_{\mathbb{T}} \widetilde{\zeta}(r, x_{2}, t) \, \mathrm{d}r \right) \, \mathrm{d}s \, \middle| \, \widetilde{\zeta} \in \widetilde{\mathcal{T}}, \, \Box \in \{1, \partial_{t}, \partial_{2}\} \right\}, \tag{4.2}$$

where

$$\widetilde{\mathcal{T}} \coloneqq \left\{ (\boldsymbol{x},t) \mapsto \widehat{\zeta}(\boldsymbol{\mathcal{U}}(\boldsymbol{\mathcal{Y}}(\boldsymbol{x},t,1),1,t)) \, \middle| \, \widehat{\zeta} \in \mathcal{M} \right\},$$

and enumerate $\mathcal{T} = \{\zeta_1, \dots, \zeta_{16}\}$. The definition in (4.2) is motivated by the proof of the following theorem.

Theorem 4.3. For any $m \ge 2$, $v_1 \in H^{m-1}$, $\theta_1 \in H^m(\mathbb{T}^2; \mathbb{R})$, and $\varepsilon > 0$, there exist control parameters

$$\alpha_1, \ldots, \alpha_{16} \in L^2((0,1); \mathbb{R})$$

such that the unique solution

$$v \in C^{0}([0,1]; \mathbf{H}^{m-1}) \cap \mathbf{W}^{1,2}((0,1); \mathbf{H}^{m-2}),$$

$$\theta \in C^{0}([0,1]; \mathbf{H}^{m}(\mathbb{T}^{2}; \mathbb{R})) \cap \mathbf{W}^{1,2}((0,1); \mathbf{H}^{m-1}(\mathbb{T}^{2}; \mathbb{R}))$$

to the linear inviscid Boussinesq problem in vorticity form

$$\partial_t v + (\overline{\mathbf{y}} \cdot \nabla) v = \partial_1 \theta, \quad \partial_t \theta + (\overline{\mathbf{y}} \cdot \nabla) \theta = g := \sum_{l=1}^{16} \alpha_l \zeta_l,$$

$$v(\cdot, 0) = \theta(\cdot, 0) = 0$$
(4.3)

obeys at the terminal time t = 1 the estimate

$$||v(\cdot, 1) - v_1||_{m-1} + ||\theta(\cdot, 1) - \theta_1||_m < \varepsilon.$$
(4.4)

Moreover, the control's space-time average vanishes; that is,

$$\int_0^1 \int_{\mathbb{T}^2} g(x, s) \, \mathrm{d}x \, \mathrm{d}s = 0. \tag{4.5}$$

Remark 4.4. The property (4.5) will be utilized when building in Section 5 a localized and average-free temperature control.

Proof of Theorem 4.3. Through a sequence of steps, we combine Theorem 4.2 with explicit constructions and perturbation arguments. Essential will be hereby (and also later in this article) the known solution formula

$$v(\boldsymbol{x},t) = \int_0^t h(\boldsymbol{\mathcal{B}}(\boldsymbol{x},t,s),s) \, \mathrm{d}s, \quad 0 \le t \le 1$$

for the transport problem

$$\partial_t v + (\boldsymbol{b} \cdot \nabla)v = h, \quad v(\cdot, 0) = 0.$$

where $h: \mathbb{T}^2 \times [0,1] \longrightarrow \mathbb{R}$ and $\boldsymbol{b}: \mathbb{T}^2 \times [0,1] \longrightarrow \mathbb{R}^2$ are sufficiently well-behaved and the flow \mathcal{B} is obtained via

$$\frac{\mathrm{d}\mathcal{B}}{\mathrm{d}t}(\mathbf{x},s,t) = \mathbf{b}(\mathcal{B}(\mathbf{x},s,t),t), \quad \mathcal{B}(\mathbf{x},s,s) = \mathbf{x}.$$

Step 1. Steering only the temperature. By resorting to Theorem 4.2, we select a finite-dimensional control force $\overline{g} \in L^2((0,1); \mathcal{H}_0)$ that ensures the existence of a unique solution to the problem

$$\partial_t \overline{\theta} + (\overline{\boldsymbol{u}} \cdot \nabla) \overline{\theta} = \overline{g}, \quad \overline{\theta}(\cdot, 0) = 0, \quad \|\overline{\theta}(\cdot, 1) - \theta_1\|_m < \frac{\varepsilon}{2}$$

and obeys (cf. (4.1))

$$\int_{\mathbb{T}^2} \overline{g}(\mathbf{x}, s) \, \mathrm{d}\mathbf{x} = 0$$

for almost all $s \in [0, 1]$. Then, since \overline{y} is provided by Theorem 3.1, and the associated flow \mathcal{Y} is, like \mathcal{U} , volume preserving, the definitions

$$\widehat{\theta}(\boldsymbol{x},t) := \int_0^t \widehat{g}(\boldsymbol{\mathcal{Y}}(\boldsymbol{x},t,s),s) \, \mathrm{d}s, \quad \widehat{g}(\boldsymbol{x},t) := \overline{g}(\boldsymbol{\mathcal{U}}(\boldsymbol{\mathcal{Y}}(\boldsymbol{x},t,1),1,t),t)$$

ensure $\widehat{\theta}(\cdot, 1) = \overline{\theta}(\cdot, 1)$ and that

$$\begin{split} \partial_t \widehat{\theta} + (\overline{\mathbf{y}} \cdot \nabla) \widehat{\theta} &= \widehat{g}, \quad \widehat{\theta}(\cdot, 0) = 0, \quad \|\widehat{\theta}(\cdot, 1) - \theta_1\|_m < \frac{\varepsilon}{2}, \\ \int_{\mathbb{T}^2} \widehat{g}(\mathbf{x}, s) \, \mathrm{d}\mathbf{x} &= \int_{\mathbb{T}^2} \overline{g}(\mathbf{x}, s) \, \mathrm{d}\mathbf{x} = 0 \end{split}$$

for almost all $s \in [0, 1]$. We define $\widehat{v}_1 := \widehat{v}(\cdot, 1)$, where the function \widehat{v} solves

$$\partial_t \widehat{v} + (\overline{\mathbf{y}} \cdot \nabla) \widehat{v} = \partial_1 \widehat{\theta}, \quad \widehat{v}(\cdot, 0) = 0.$$

Step 2. Correcting the vorticity. Let a control $\tilde{q} \in L^2((0,1); \mathcal{H}_0)$ be chosen through Theorem 4.2 such that there exists a solution to

$$\partial_t \widetilde{a} + (\overline{\boldsymbol{u}} \cdot \boldsymbol{\nabla}) \widetilde{a} = \widetilde{q}, \quad \widetilde{a}(\cdot, 0) = 0, \quad \|\widetilde{a}(\cdot, 1) - (v_1 - \widehat{v}_1)\|_{m-1} < \frac{\varepsilon}{2}. \tag{4.6}$$

In fact, we use Lemma 4.1 to replace \widetilde{q} by a slightly perturbed function, which belongs to $C^0([0,1];\mathcal{H}_0)$ and will be denoted again by \widetilde{q} , such that $\widetilde{q}(\cdot,0)=\widetilde{q}(\cdot,1)=0$ and (4.6) remains true. Then, recalling that convection in (4.3) is governed by \overline{y} , we introduce the transformed control

$$\widetilde{p}(\boldsymbol{x},t) := \widetilde{q}(\boldsymbol{\mathcal{U}}(\boldsymbol{\mathcal{Y}}(\boldsymbol{x},t,1),1,t),t) \in L^2((0,1);C^{\infty}(\mathbb{T}^2;\mathbb{R})). \tag{4.7}$$

As a result, the solution to

$$\partial_t \widetilde{w} + (\overline{\mathbf{v}} \cdot \nabla) \widetilde{w} = \widetilde{p}, \quad \widetilde{w}(\cdot, 0) = 0$$

obeys $\widetilde{w}(\cdot, 1) = \widetilde{a}(\cdot, 1)$ and therefore

$$\|\widetilde{w}(\cdot,1)-(v_1-\widehat{v}_1)\|_{m-1}<\frac{\varepsilon}{2}.$$

Subsequently, a profile $\widetilde{\theta}$ and an associated control \widetilde{g} are defined by

$$\widetilde{\theta}(\boldsymbol{x},t) := \int_0^{x_1} \left(\widetilde{p}(s,x_2,t) - \int_{\mathbb{T}} \widetilde{p}(r,x_2,t) \, \mathrm{d}r \right) \, \mathrm{d}s, \quad \widetilde{g}(\boldsymbol{x},t) := \partial_t \widetilde{\theta}(\boldsymbol{x},t) + (\overline{\boldsymbol{y}} \cdot \boldsymbol{\nabla}) \widetilde{\theta}.$$

At this point, we emphasize that (4.6) and (4.7), together with the properties of the flow $\mathbf{\mathcal{Y}}$ from Theorem 3.1, yield

$$\int_{0}^{1} \int_{\mathbb{T}} \widetilde{p}(\boldsymbol{\mathcal{Y}}((r,x_{2}),1,s),s) \, dr ds = \int_{0}^{1} \int_{\mathbb{T}} \widetilde{q}(\boldsymbol{\mathcal{U}}((r,x_{2}),1,s),s) \, dr ds$$

$$= \int_{\mathbb{T}} \widetilde{a}(r,x_{2},1) \, dr.$$

$$(4.8)$$

Moreover, for all $x_2 \in \mathbb{T}$ and $t \in (0,1)$, we have thanks to the definition of the space \mathcal{H}_0 in (4.1) that

$$\frac{\mathrm{d}}{\mathrm{d}t} \int_{\mathbb{T}} \widetilde{a}(r, x_2, t) \, \mathrm{d}r + \int_{\mathbb{T}} (\overline{\boldsymbol{u}} \cdot \boldsymbol{\nabla}) \widetilde{a}(r, x_2, t) \, \mathrm{d}r = \int_{\mathbb{T}} \widetilde{q}(r, x_2, t) \, \mathrm{d}r = 0,$$

Since this equality is independent with respect to the choice of \tilde{q} , it follows that

$$\int_{\mathbb{T}} \widetilde{a}(r, x_2, t) dr = \int_{\mathbb{T}} \widetilde{b}(r, x_2, t) dr,$$

where \widetilde{b} solves

$$\partial_t \widetilde{b} + (\overline{\boldsymbol{u}} \cdot \nabla) \widetilde{b} = 0, \quad \widetilde{b}(\cdot, 0) = 0.$$

Since the uniqueness of solutions to linear transport equations implies $\tilde{b} \equiv 0$, we obtain from (4.8) that

$$\int_0^1 \int_{\mathbb{T}} \widetilde{p}(\boldsymbol{\mathcal{Y}}((r,x_2),1,s),s) \, \mathrm{d}r = 0$$

for all $x_2 \in \mathbb{T}$ and $t \in [0, 1]$. In particular, this ensures that the solution to

$$\partial_t \widetilde{v} + (\overline{y} \cdot \nabla) \widetilde{v} = \partial_1 \widetilde{\theta}, \quad \partial_t \widetilde{\theta} + (\overline{y} \cdot \nabla) \widetilde{\theta} = \widetilde{g}, \quad \widetilde{v}(\cdot, 0) = \widetilde{\theta}(\cdot, 0) = 0$$

obeys

$$\|\widetilde{v}(\cdot,1)-(v_1-\widehat{v}_1)\|_{m-1}<\frac{\varepsilon}{2},\quad \widetilde{\theta}(\cdot,1)=0.$$

Moreover - by construction - one has

$$\int_0^1 \int_{\mathbb{T}^2} \widetilde{g}(\boldsymbol{x}, s) \, \mathrm{d}\boldsymbol{x} \, \mathrm{d}s = 0.$$

Step 3. Conclusion. Since the problem (4.3) is linear, the proof can now be concluded by choosing

$$v := \widehat{v} + \widetilde{v}, \quad \theta := \widehat{\theta} + \widetilde{\theta}, \quad g := \widehat{g} + \widetilde{g}$$

and observing that

$$\int_0^1 \int_{\mathbb{T}^2} g(\mathbf{x}, s) \, \mathrm{d}\mathbf{x} \, \mathrm{d}s = 0.$$

Due to the definition of g, there are $\alpha_1, \ldots, \alpha_{16} \in L^2((0,1); \mathbb{R})$ with $g = \sum_{l=1}^{16} \alpha_l \zeta_l$. \square

5 Localizing the temperature control

The control obtained via Theorem 4.3 is now transformed into one that is physically localized in ω . This new control will be given in terms of 18 fixed profiles that are independent of all data – except the control region ω – imposed in Theorem 1.3. Hereto, let us recall that $\overline{y} = [0, \overline{y}_2]^{\mathsf{T}}$ from Theorem 3.1 only depends on time and is compactly supported in (0, 1).

Theorem 5.1. There exist profiles $\zeta_1, \ldots, \zeta_{18} \in L^2((0,1); C^{\infty}(\mathbb{T}^2; \mathbb{R}))$ that depend only on the control region ω , and for which the following statement holds. Given any

- regularity index $m \geq 2$,
- target states $(v_1, \theta_1) \in H^m \times H^{m+1}$,
- error $\varepsilon > 0$,

there are parameters $\alpha_1, \ldots, \alpha_{18} \in L^2((0,1);\mathbb{R})$ and a constant $C_{\varepsilon} > 0$ with

$$\eta \coloneqq \sum_{l=1}^{18} \alpha_l \zeta_l \in \mathrm{L}^2((0,1); \mathrm{C}^\infty(\mathbb{T}^2; \mathbb{R})), \quad \int_{\mathbb{T}^2} \eta(\boldsymbol{x}, \cdot) \, \mathrm{d}\boldsymbol{x} = 0 \ a.e.$$

and

$$\|\eta\|_{\mathrm{L}^2((0,1);\mathrm{H}^m)} \le C_{\varepsilon}(\|v_1\|_m + \|\theta_1\|_{m+1})$$

such that the unique solution

$$V \in C^{0}([0,1]; \mathbf{H}^{m-1}) \cap \mathbf{W}^{1,2}((0,1); \mathbf{H}^{m-2}),$$

$$\Theta \in C^{0}([0,1]; \mathbf{H}^{m}) \cap \mathbf{W}^{1,2}((0,1); \mathbf{H}^{m-1})$$

to the linear Boussinesq problem

$$\partial_t V + (\overline{\mathbf{y}} \cdot \nabla) V = \partial_1 \Theta, \quad \partial_t \Theta + (\overline{\mathbf{y}} \cdot \nabla) \Theta = \mathbb{I}_{\omega} \eta, \quad V(\cdot, 0) = \Theta(\cdot, 0) = 0$$
 (5.1)

satisfies

$$||V(\cdot, 1) - v_1||_{m-1} + ||\Theta(\cdot, 1) - \theta_1||_m < \varepsilon.$$
(5.2)

Proof. We begin with a notation that encodes for each $x \in \mathbb{T}^2$ not only the time required by y to transport information from x to a designated location in O, but also whether this ultimately happens once or twice. For this purpose, let us remind of the partition (cf. (3.3))

$$0 < t_c^0 < t_a^1 < t_b^1 < t_c^1 < t_a^2 < t_b^2 < t_c^2 < \dots < t_a^K < t_b^K < t_c^K < 1$$

with the uniform spacing

$$T^{\Delta} = 1 - t_c^K = t_c^i - t_b^i = t_b^i - t_a^i = t_a^i - t_c^{i-1} = t_c^0, \quad i \in \{1, \dots, K\}.$$

Due to Theorem 3.1, if $x \in \mathbb{T}^2$ belongs to only one member of $(O_k)_{k \in \{1,...,K\}}$, then one has $\mathcal{Y}(x,0,t) \in O$ for a unique $t \in \{t_a^1, \ldots, t_a^K\}$. In general, given any $x \in \mathbb{T}^2$, there exists a number $N_x \in \{1,2\}$ and associated instances of time

$$t_a^{k_1(\mathbf{x})} \in \{t_a^1, \dots, t_a^K\}, \quad t_a^{k_{N_{\mathbf{x}}}(\mathbf{x})} \in \{t_a^1, \dots, t_a^K\}$$

with

$$\mathbf{\mathcal{Y}}(\mathbf{x}, 0, t_a^{k_1(\mathbf{x})}) \in O, \quad \mathbf{\mathcal{Y}}(\mathbf{x}, 0, t_a^{k_{N_{\mathbf{x}}}}(\mathbf{x})) \in O, \quad t_a^{k_1(\mathbf{x})} \le t_a^{k_{N_{\mathbf{x}}}(\mathbf{x})}$$
 (5.3)

and

$$\chi(\mathcal{Y}(x,0,t_a^{k_1(x)})) = 1 \iff N_x = 1.$$

In particular, for $l \in \{1, N_x\}$, we denote

$$a_l(\boldsymbol{x}) \coloneqq \chi(\boldsymbol{\mathcal{Y}}(\boldsymbol{x}, 0, t_a^{k_l(\boldsymbol{x})})), \quad t_b^{k_l(\boldsymbol{x})} \coloneqq t_a^{k_l(\boldsymbol{x})} + T^{\Delta}$$

and notice that $\sum_{l=1}^{N_x} a_l = 1$ holds by the definitions of χ and \mathcal{Y} via (3.1) and Theorem 3.1. Finally, one can check that a smooth function is given via

$$E(\mathbf{x}) = a_1(\mathbf{x})(t_b^{k_{N_x}(\mathbf{x})} - t_b^{k_1(\mathbf{x})}) + (1 - t_b^{k_{N_x}(\mathbf{x})}). \tag{5.4}$$

Step 1. Everywhere-supported control. Let the control $g \in L^2((0,1); C^{\infty}(\mathbb{T}^2; \mathbb{R}))$ and solution (v, θ) to (4.3) be fixed by applying Theorem 4.3 with the respective choices of vorticity and temperature targets

$$\frac{v_1 - E\partial_1 \theta_1}{T^{\Delta}} \in \mathcal{H}^m, \quad \theta_1 \in \mathcal{H}^{m+1}(\mathbb{T}^2; \mathbb{R}), \tag{5.5}$$

where the spatial average of $E\partial_1\theta_1$ vanishes since the smooth function E from (5.4) is per definition constant in the horizontal direction; *i.e.*, $E\partial_1\theta_1 = \partial_1(E\theta_1)$. In particular, for (v_1, θ_1) from a bounded subset in $H^m \times H^{m+1}$, the control g in Theorem 4.3 can be selected in continuous dependence on (v_1, θ_1) while ensuring the controllability property (4.4) (*cf.* [19, Proof of Theorem 2.3] or [16, Proposition 2.6]).

Step 2. Definition of a localized control. The function g from the previous step is now replaced by a new control f that is supported in ω , and which drives the vorticity-temperature problem linearized about \overline{y} to a suitable target state. More specifically, we define

$$f(\mathbf{x},t) := \chi(\mathbf{x}) \sum_{k=1}^{K} \frac{1}{t_b^k - t_a^k} \mathbb{I}_{[t_a^k, t_b^k]}(t) g\left(\mathbf{y}\left(\mathbf{x}, t, \frac{t - t_a^k}{t_b^k - t_a^k}\right), \frac{t - t_a^k}{t_b^k - t_a^k}\right)$$
(5.6)

and then demonstrate that the solution $(v^{\#}, \theta^{\#})$ to

$$\partial_t v^{\#} + (\overline{\mathbf{y}} \cdot \nabla) v^{\#} = \partial_1 \theta^{\#}, \quad \partial_t \theta^{\#} + (\overline{\mathbf{y}} \cdot \nabla) \theta^{\#} = \mathbb{I}_{\omega} f, \quad (v^{\#}, \theta^{\#})(\cdot, 0) = (0, 0) \quad (5.7)$$

satisfies

$$||v^{\#}(\cdot, 1) - v_1||_{m-1} + ||\theta^{\#}(\cdot, 1) - \theta_1||_m < \varepsilon.$$

Step 3. Checking approximate controllability. Since θ obeys (4.3) and $\mathbf{\mathcal{Y}}$ is the flow associated with $\overline{\mathbf{y}}$ from Theorem 3.1, one finds

$$\theta(\mathbf{x}, 1) = \int_0^1 g(\mathbf{y}(\mathbf{x}, 0, r), r) \, \mathrm{d}r. \tag{5.8}$$

Thus, in view of f's definition in (5.6), the properties of χ and \mathcal{Y} (cf. (3.1), (3.2), and Theorem 3.1) imply

$$\theta(\mathbf{x}, 1) = \sum_{k=1}^{K} \int_{0}^{1} \chi \left(\mathbf{\mathcal{Y}} \left(\mathbf{x}, 0, r(t_{b}^{k} - t_{a}^{k}) + t_{a}^{k} \right) \right) g(\mathbf{\mathcal{Y}}(\mathbf{x}, 0, r), r) dr$$

$$= \sum_{k=1}^{K} \frac{1}{t_{b}^{k} - t_{a}^{k}} \int_{0}^{1} \mathbb{I}_{[t_{a}^{k}, t_{b}^{k}]}(s) \chi(\mathbf{\mathcal{Y}}(\mathbf{x}, 0, s)) g\left(\mathbf{\mathcal{Y}} \left(\mathbf{x}, 0, \frac{s - t_{a}^{k}}{t_{b}^{k} - t_{a}^{k}} \right), \frac{s - t_{a}^{k}}{t_{b}^{k} - t_{a}^{k}} \right) ds$$

$$= \int_{0}^{1} f(\mathbf{\mathcal{Y}}(\mathbf{x}, 0, s), s) ds,$$
(5.9)

where we used for $k \in \{1, ..., K\}$ the substitutions $r = (s - t_a^k)(t_b^k - t_a^k)^{-1}$. Therefore, the unique solution $(v^\#, \theta^\#)$ to the problem (5.7) satisfies

$$\theta^{\#}(\cdot, 1) = \theta(\cdot, 1). \tag{5.10}$$

Next, let us determine $v^{\#}(\cdot, 1)$; hereto, recall that $\sup(f) \subset \omega$ and that \overline{y} points vertically. Thus, employing the transport structure that governs (5.7), one finds

$$\partial_1 \theta^{\#}(\boldsymbol{\mathcal{Y}}(\boldsymbol{x},0,t),t) = \int_0^t \left[\partial_1 f\right](\boldsymbol{\mathcal{Y}}(\boldsymbol{x},0,s),s) \,\mathrm{d}s. \tag{5.11}$$

Since f is defined via (5.6), the relation (5.11) further yields

$$v^{\#}(\mathbf{x}, 1) = \int_{0}^{1} \int_{0}^{t} \left[\partial_{1} f\right] (\mathbf{y}(\mathbf{x}, 0, s), s) \, ds dt$$

$$= \int_{0}^{1} \int_{0}^{t} \sum_{k=1}^{K} \frac{\mathbb{I}_{[t_{a}^{k}, t_{b}^{k}]}(s) \chi(\mathbf{y}(\mathbf{x}, 0, s))}{t_{b}^{k} - t_{a}^{k}} \left[\partial_{1} g\right] \left(\mathbf{y}\left(\mathbf{x}, 0, \frac{s - t_{a}^{k}}{t_{b}^{k} - t_{a}^{k}}\right), \frac{s - t_{a}^{k}}{t_{b}^{k} - t_{a}^{k}}\right) \, ds dt,$$
(5.12)

where we emphasize that Theorem 3.1 and $\partial_1 \chi(x) = 0$ ensure

$$\partial_1 \left[f(\boldsymbol{x},t) \right] = \chi(\boldsymbol{x}) \sum_{k=1}^K \frac{1}{t_b^k - t_a^k} \mathbb{I}_{\left[t_a^k, t_b^k\right]}(t) \left[\partial_1 g \right] \left(\boldsymbol{\mathcal{Y}} \left(\boldsymbol{x}, t, \frac{t - t_a^k}{t_b^k - t_a^k} \right), \frac{t - t_a^k}{t_b^k - t_a^k} \right).$$

Accounting for the definition of χ in (3.1), the relation (5.12), the properties of \mathcal{Y} , and the convention that $t_a^{k_1(x)} \leq t_a^{k_{N_x}(x)}$, it can be seen that

$$v^{\#}(\mathbf{x},1) = \left[\int_{t_a^{k_1(\mathbf{x})}}^{t_b^{k_1(\mathbf{x})}} + \int_{t_b^{k_1(\mathbf{x})}}^{t_a^{k_{N_{\mathbf{x}}}(\mathbf{x})}} + \int_{t_a^{k_{N_{\mathbf{x}}}(\mathbf{x})}}^{t_{N_{\mathbf{x}}}(\mathbf{x})} + \int_{t_b^{k_{N_{\mathbf{x}}}(\mathbf{x})}}^{1} \int_{t_a^{k_1(\mathbf{x})}}^{t} \mathcal{I}(s) \, \mathrm{d}s \mathrm{d}t, \quad (5.13) \right]$$

where

$$\mathcal{J}(s) \coloneqq \sum_{k=1}^K \frac{\mathbb{I}_{[t_a^k, t_b^k]}(s) \chi(\boldsymbol{\mathcal{Y}}(\boldsymbol{x}, 0, s))}{t_b^k - t_a^k} \left[\partial_1 g \right] \left(\boldsymbol{\mathcal{Y}} \left(\boldsymbol{x}, 0, \frac{s - t_a^k}{t_b^k - t_a^k} \right), \frac{s - t_a^k}{t_b^k - t_a^k} \right).$$

In fact, for subsequent use (to derive (5.16)), one may expand

$$\int_{t_{a}^{k_{N_{x}}(x)}}^{t_{b_{N_{x}}(x)}} \int_{t_{a}^{t_{1}(x)}}^{t} \mathcal{I}(s) \, ds dt
= \int_{t_{a}^{k_{N_{x}}(x)}}^{t_{b_{N_{x}}(x)}} \int_{t_{a}^{t_{a}}}^{t} \mathcal{I}(s) \, ds dt + \int_{t_{a}^{k_{N_{x}}(x)}}^{t_{b_{N_{x}}(x)}} \int_{t_{a}^{t_{1}(x)}}^{t_{a}(x)} \mathcal{I}(s) \, ds dt.$$
(5.14)

Due to E's definition in (5.4), the change of variables performed in (5.9), the equality in (5.10), and the representation of (4.3)'s solution using the flow $\mathbf{\mathcal{Y}}$, one can express the quantity $E(\mathbf{x})\partial_1\theta^{\#}$ for any $\mathbf{x} \in \mathbb{T}^2$ via

$$E(\mathbf{x})\partial_{1}\theta^{\#}(\mathbf{x},1) = a_{1}(\mathbf{x})(t_{b}^{k_{N_{x}}(\mathbf{x})} - t_{b}^{k_{1}(\mathbf{x})})\partial_{1}\theta^{\#}(\mathbf{x},1) + (1 - t_{b}^{k_{N_{x}}(\mathbf{x})})\partial_{1}\theta^{\#}(\mathbf{x},1)$$

$$= \begin{bmatrix} \int_{t_{b}^{k_{N_{x}}(\mathbf{x})}}^{t_{b}^{k_{N_{x}}(\mathbf{x})}} \int_{0}^{t_{b}^{k_{1}(\mathbf{x})}} + \int_{t_{b}^{k_{N_{x}}(\mathbf{x})}}^{1} \int_{0}^{t} \int (s) \, ds dt \\ = \begin{bmatrix} \int_{t_{b}^{k_{1}(\mathbf{x})}}^{\max\{t_{b}^{k_{1}(\mathbf{x})}, t_{a}^{k_{N_{x}}(\mathbf{x})}\}} \int_{t_{a}^{k_{1}(\mathbf{x})}}^{t} + \int_{t_{a}^{k_{N_{x}}(\mathbf{x})}}^{t_{b}^{k_{N_{x}}(\mathbf{x})}} \int_{t_{a}^{k_{1}(\mathbf{x})}}^{t_{a}^{k_{N_{x}}(\mathbf{x})}} + \int_{t_{b}^{k_{N_{x}}(\mathbf{x})}}^{1} \int_{t_{a}^{k_{1}(\mathbf{x})}}^{t} \int (s) \, ds dt,$$

$$(5.15)$$

where we employed that (cf. (5.3)) and (5.9)

$$\sum_{l=1}^{N_x} a_l(\mathbf{x}) = 1, \quad \frac{a_{N_x}(\mathbf{x})}{a_1(\mathbf{x})} \int_{t_a^{k_1(\mathbf{x})}}^{t_b^{k_1(\mathbf{x})}} f(s) \, \mathrm{d}s = \int_{t_a^{k_{N_x}(\mathbf{x})}}^{t_{N_x}(\mathbf{x})} f(s) \, \mathrm{d}s.$$

Moreover, we used the fact that

$$\int_{t_b^{k_1(x)}}^{t_b^{k_{N_x}(x)}} \int_A^B \mathcal{f}(s) \, \mathrm{d}s \mathrm{d}t = \int_{t_b^{k_1(x)}}^{t_b^{k_{N_x}(x)}} \int_C^D \mathcal{f}(s) \, \mathrm{d}s \mathrm{d}t$$

for all

$$A,C\in [0,t_a^{k_1(\boldsymbol{x})}],\quad B,D\in \left[t_b^{k_1(\boldsymbol{x})},t_a^{k_{N_{\boldsymbol{x}}}(\boldsymbol{x})}\right].$$

As a result of (5.13)–(5.15), one obtains

$$v^{\#}(\mathbf{x}, 1) = E(\mathbf{x})\partial_{1}\theta^{\#}(\mathbf{x}, 1) + \sum_{l=1}^{N_{\mathbf{x}}} \int_{t_{a}^{k_{l}(\mathbf{x})}}^{t_{b}^{k_{l}(\mathbf{x})}} \int_{t_{a}^{k_{l}(\mathbf{x})}}^{t} \widetilde{\mathcal{F}}_{l}(s) \, \mathrm{d}s \mathrm{d}t, \tag{5.16}$$

where

$$\widetilde{\mathcal{f}_l}(s) \coloneqq \frac{\chi(\boldsymbol{\mathcal{Y}}(\boldsymbol{x}, 0, s))}{t_h^{k_l(\boldsymbol{x})} - t_a^{k_l(\boldsymbol{x})}} \left[\partial_1 g\right] \left(\boldsymbol{\mathcal{Y}}\left(\boldsymbol{x}, 0, \frac{s - t_a^{k_l(\boldsymbol{x})}}{t_h^{k_l(\boldsymbol{x})} - t_a^{k_l(\boldsymbol{x})}}\right), \frac{s - t_a^{k_l(\boldsymbol{x})}}{t_h^{k_l(\boldsymbol{x})} - t_a^{k_l(\boldsymbol{x})}}\right).$$

Now, by utilizing for $l \in \{1, N_x\}$ under the integral sign the substitutions

$$z \leftrightarrow \frac{s - t_a^{k_l(x)}}{t_b^{k_l(x)} - t_a^{k_l(x)}}, \quad r \leftrightarrow \frac{t - t_a^{k_l(x)}}{t_b^{k_l(x)} - t_a^{k_l(x)}},$$

it follows from (5.16) and the choice of g in Step 1 that

$$v^{\#}(x,1) = E(x)\partial_{1}\theta^{\#}(x,1)$$

$$+ \sum_{l=1}^{N_{x}} \int_{t_{a}^{k_{l}(x)}}^{t_{b}^{k_{l}(x)}} \int_{0}^{r_{l}(x,t)} \chi \left(\mathbf{\mathcal{Y}}(x,0,t_{l}(x,z)) \right) \left[\partial_{1}g \right] \left(\mathbf{\mathcal{Y}}(x,0,z),z \right) dzdt$$

$$= E(x)\partial_{1}\theta^{\#}(x,1)$$

$$+ \sum_{l=1}^{N_{x}} \left(t_{b}^{k_{l}(x)} - t_{a}^{k_{l}(x)} \right) \int_{0}^{1} \int_{0}^{r} \chi \left(\mathbf{\mathcal{Y}}(x,0,t_{l}(x,z)) \right) \left[\partial_{1}g \right] \left(\mathbf{\mathcal{Y}}(x,0,z),z \right) dzdr$$

$$= E(x)\partial_{1}\theta^{\#}(x,1)$$

$$+ \sum_{l=1}^{N_{x}} \left(t_{b}^{k_{l}(x)} - t_{a}^{k_{l}(x)} \right) a_{l}(x) \int_{0}^{1} \int_{0}^{r} \left[\partial_{1}g \right] \left(\mathbf{\mathcal{Y}}(x,0,z),z \right) dzdr$$

$$= E(x)\partial_{1}\theta(x,1) + T^{\Delta}v(x,1),$$

where we abbreviated

$$r_l(\boldsymbol{x},t) \coloneqq \frac{t - t_a^{k_l(\boldsymbol{x})}}{t_b^{k_l(\boldsymbol{x})} - t_a^{k_l(\boldsymbol{x})}} \quad t_l(\boldsymbol{x},z) \coloneqq \left(t_b^{k_l(\boldsymbol{x})} - t_a^{k_l(\boldsymbol{x})}\right) z + t_a^{k_l(\boldsymbol{x})}.$$

Thanks to the choices made in (5.5), the solution $(v^{\#}, \theta^{\#})$ to the linearized vorticity-temperature problem (5.7) driven by f from (5.6) is now seen to obey

$$||v^{\#}(\cdot,1)-v_1||_{m-1}+||\theta^{\#}(\cdot,1)-\theta_1||_m<\varepsilon.$$

Step 4. Average corrections. We begin with the observation that one has for all $t \in [0, 1]$ the equality

$$\int_{\mathbb{T}^2} \theta^{\#}(z,t) \, \mathrm{d}z = \int_0^t \int_{\mathbb{T}^2} f(z,s) \, \mathrm{d}z \, \mathrm{d}s.$$

Moreover, since \mathbf{y} is volume preserving, the relations (4.5), (5.8), and (5.9) yield

$$\int_0^1 \int_{\mathbb{T}^2} f(z, s) \, \mathrm{d}z \, \mathrm{d}s = 0.$$

Now, we take a cutoff $\widetilde{\chi} \in C^{\infty}(\mathbb{T}; [0, +\infty))$ with $\int_{\mathbb{T}^2} \widetilde{\chi}(x_2) dx = 1$ such that it holds $\operatorname{supp}(x \mapsto \widetilde{\chi}(x_2)) \subset \omega$; this profile can be identical to that fixed in Section 2.3 with the same name. Then, we define

$$V := v^{\#}, \quad \Theta(x_1, x_2, t) := \theta^{\#}(x_1, x_2, t) - \widetilde{\chi}(x_2) \int_0^t \int_{\mathbb{T}^2} f(z, s) \, \mathrm{d}z, \, \mathrm{d}s$$

noting that $\Theta(\cdot, 0) = \theta^{\#}(\cdot, 0)$ and $\Theta(\cdot, 1) = \theta^{\#}(\cdot, 1)$. Consequently, the functions V and Θ satisfy (5.1) with the control

$$\eta(x_1, x_2, t) := f(x_1, x_2, t) - \overline{y}_2 \widetilde{\chi}'(x_2) \int_0^t \int_{\mathbb{T}^2} f(z, s) \, dz ds - \widetilde{\chi}(x_2) \int_{\mathbb{T}^2} f(z, t) \, dz$$
(5.17)

and have the property (5.2). As ensured for g in Step 1 above, for (v_1, θ_1) from a bounded subset in $H^m \times H^{m+1}$, the control η likewise depends continuously on (v_1, θ_1) .

Step 6. Structure of the control. It remains to name the profiles $\zeta_1, \ldots, \zeta_{18}$ that where implicitly described during the preceding steps, and to emphasize that their choice only depends on the control strip ω . To this end, the function f from (5.6) is expressed by means of

$$f(\boldsymbol{x},t) = \chi(\boldsymbol{x}) \sum_{k=1}^{K} \frac{1}{t_b^k - t_a^k} \mathbb{I}_{[t_a^k, t_b^k]}(t) g\left(\boldsymbol{\mathcal{Y}}\left(\boldsymbol{x}, t, \frac{t - t_a^k}{t_b^k - t_a^k}\right), \frac{t - t_a^k}{t_b^k - t_a^k}\right)$$

$$= \sum_{k=1}^{K} \frac{\chi(\boldsymbol{x}) \mathbb{I}_{[t_a^k, t_b^k]}(t)}{t_b^k - t_a^k} g\left(\boldsymbol{\mathcal{Y}}(\boldsymbol{x}, t, \sigma(t)), \sigma(t)\right),$$

where

$$\sigma(t) := \sum_{l=1}^{K} \mathbb{I}_{[t_a^l, t_b^l]}(t) \frac{t - t_a^l}{t_b^l - t_a^l}.$$
 (5.18)

Finally, after recalling the definition of \mathcal{T} in (4.2), we take $\zeta_1, \ldots, \zeta_{18}$ as any enumeration of the set (in Section 1.2 we denoted $\zeta_1 = \widetilde{\chi}$ and $\zeta_2 = \widetilde{\chi}'$)

$$\{\widetilde{\chi}, \widetilde{\chi}'\} \cup \{(x, t) \mapsto \chi(x)\zeta(\boldsymbol{\mathcal{Y}}(x, t, \sigma(t)), \sigma(t)) \mid \zeta \in \mathcal{T}\},$$
 (5.19)

noting that $\alpha_1, \ldots, \alpha_{18} \in L^2((0,1); \mathbb{R})$ then arise from the choice of g via Theorem 4.3 and the definition of η in (5.17). Because the objects χ , \mathcal{Y} , \mathcal{U} , and σ only depend on ω (in fact, \mathcal{U} is even independent of ω), the set in (5.19) is not affected by the choice of initial and target states, the viscosity, the thermal diffusivity, the external forces, and also not by the approximation error specified in Theorems 1.3 and 1.4.

6 Large controls in small time

The goal of this section is to prove Theorem 2.2 and Proposition 2.3. Showing the former will involve large additive controls and shall be carried out via Theorem 6.1 and Proposition 6.2, while the latter is established in the form of Proposition 6.3 using large initial data controls. Before entering the respective proofs, it is reminded that \overline{y} obtained via Theorem 3.1 is smooth and independent of the spatial variables. Furthermore, given any T > 0, let us recall that the resolving operator S_T associated with the nonlinear vorticity-temperature problem (2.6) on the time interval [0, T] is defined through Proposition 2.1.

6.1 Additive controls

We employ scaled versions of the controls obtained for the linear problem (5.1) in order to steer the nonlinear vorticity-temperature formulation (2.3) on a short time interval. This approach is inspired by [7] and particularly builds on the recent works [19, 20]. However, since the problem (2.3) does not allow controls which act directly in the vorticity equation, additional obstacles arise. For instance, when time is scaled by δ^{-1} for a small parameter $\delta > 0$, the vorticity cannot be steered far away from its initial state.

Theorem 6.1. Given $m \ge 2$, let the state $(w_0, \theta_0) \in H^m \times H^{m+1}$ and external forces $(\varphi_{\text{ext}}, \psi_{\text{ext}}) \in L^2((0, 1); H^{m-2} \times H^{m-1})$ be arbitrarily fixed. Moreover,

• denote by $(v_{\delta}, \vartheta_{\delta})_{\delta \in (0,1)}$ the solution family to the linear transport problems

$$\partial_t v_{\delta} + (\overline{\mathbf{y}} \cdot \nabla) v_{\delta} = \partial_1 \vartheta_{\delta}, \quad \partial_t \vartheta_{\delta} + (\overline{\mathbf{y}} \cdot \nabla) \vartheta_{\delta} = \eta_{\delta}, \\
v_{\delta}(\cdot, 0) = w_0, \quad \vartheta_{\delta}(\cdot, 0) = \delta \theta_0, \tag{6.1}$$

where $\eta_{\delta} \subset L^2((0,1); C^{\infty}(\mathbb{T}^2;\mathbb{R}))$ is chosen in a way that

$$\int_{\mathbb{T}^2} \eta_{\delta}(\mathbf{x}, \cdot) \, \mathrm{d}\mathbf{x} = 0 \ a.e., \quad \sup_{t \in [0, 1]} \|\vartheta_{\delta}(\cdot, t)\|_{m+1} = \mathcal{O}(\delta) \ as \ \delta \longrightarrow 0; \quad (6.2)$$

• for any given $\delta \in (0,1)$ and $t \in (0,\delta)$, consider the scaled profiles

$$H_{\delta}(\cdot,t) := \delta^{-2} \eta_{\delta}(\cdot,\delta^{-1}t), \quad \overline{\mathbf{y}}_{\delta}(t) := \delta^{-1} \overline{\mathbf{y}}(\delta^{-1}t).$$

Then, one has the convergence

$$\lim_{\delta \to 0} \|S_{\delta}(w_0, \theta_0, \varphi_{\text{ext}}, \psi_{\text{ext}} + H_{\delta}, \overline{y}_{\delta})|_{t=\delta} - (v_{\delta}, \delta^{-1}\vartheta_{\delta})(\cdot, 1)\|_{\mathcal{H}^{m-1} \times \mathcal{H}^m(\mathbb{T}^2; \mathbb{R})} = 0$$

uniformly with respect to $(\varphi_{ext}, \psi_{ext})$ from bounded subsets of $L^2((0,1); H^{m-2} \times H^{m-1})$.

Proof. For any $\delta \in (0,1)$, we denote by $(w,\theta) \in X_{\delta}^m$ the solution to the nonlinear problem (2.3) driven by the scaled control H_{δ} , and with velocity average \overline{y}_{δ} . Namely, we take

$$(w,\theta) = S_{\delta}(w_0, \theta_0, \varphi_{\text{ext}}, \psi_{\text{ext}} + H_{\delta}, \overline{\mathbf{y}}_{\delta}),$$

with associated velocity $\mathbf{u} = \Upsilon(w, \overline{\mathbf{y}}_{\delta})$, where the div-curl solution operator Υ is defined via (2.4). Then, we make an ansatz of the form

$$w = z_{\delta} + r, \quad u = \overline{y}_{\delta} + Z_{\delta} + R, \quad \theta = \theta_{\delta} + s,$$
 (6.3)

where

$$z_{\delta}(\cdot,t) := v_{\delta}(\cdot,\delta^{-1}t), \quad \theta_{\delta}(\cdot,t) := \delta^{-1}\theta_{\delta}(\cdot,\delta^{-1}t), \quad \mathbf{Z}_{\delta} := \Upsilon(z_{\delta},\mathbf{0}), \quad \mathbf{R} := \Upsilon(r,\mathbf{0}).$$

The theorem will be proved by showing that

$$||r(\cdot,\delta)||_{m-1} + ||s(\cdot,\delta)||_m \longrightarrow 0 \text{ as } \delta \longrightarrow 0,$$
 (6.4)

uniformly for $(\varphi_{\text{ext}}, \psi_{\text{ext}})$ from bounded subsets of $L^2((0, 1); H^{m-2} \times H^{m-1})$.

Step 1. Description of remainders. By plugging the ansatz (6.3) into the equation (2.3) satisfied by (w, θ) , one finds that r and s solve the evolutionary system

$$\partial_{t}r - \nu\Delta r + \left((\overline{\mathbf{y}}_{\delta} + \mathbf{Z}_{\delta} + \mathbf{R}) \cdot \nabla \right) r + (\mathbf{R} \cdot \nabla) z_{\delta} = \Xi_{\delta} + \partial_{1} s,$$

$$\partial_{t}s - \tau\Delta s + \left((\overline{\mathbf{y}}_{\delta} + \mathbf{Z}_{\delta} + \mathbf{R}) \cdot \nabla \right) s + (\mathbf{R} \cdot \nabla) \theta_{\delta} = \Lambda_{\delta}$$
(6.5)

with initial conditions $r(\cdot, 0) = s(\cdot, 0) = 0$, and where

$$\Xi_{\delta} \coloneqq \varphi_{\mathsf{ext}} - (\mathbf{Z}_{\delta} \cdot \nabla) z_{\delta} + \nu \Delta z_{\delta}, \quad \Lambda_{\delta} \coloneqq \psi_{\mathsf{ext}} - (\mathbf{Z}_{\delta} \cdot \nabla) \theta_{\delta} + \tau \Delta \theta_{\delta}.$$

Moreover, one has the elliptic estimates (cf. (2.5))

$$\|\mathbf{R}(\cdot,t)\|_{m} \le C_{0} \|r(\cdot,t)\|_{m-1}, \quad \|\mathbf{Z}_{\delta}(\cdot,t)\|_{m} \le C_{0} \|z_{\delta}(\cdot,t)\|_{m-1}$$
 (6.6)

for each $t \in [0, \delta]$.

Step 2. A priori estimates. Since the vorticity-temperature coupling in (2.3) is linear, and due to the dissipation of both w and θ , the subsequent estimates are similar to those provided in a related context for the Navier–Stokes system by [20, Proof of Lemma 5.5] and [19, Proposition 2.2]. That is, after formally multiplying in (6.5) with $(-\Delta)^{m-1}r$ and $(-\Delta)^m s$ respectively, integration by parts, (6.6), and known inequalities yield

$$\begin{split} &\frac{1}{2} \| r(\cdot,t) \|_{m-1}^2 + \frac{1}{2} \| s(\cdot,t) \|_m^2 + \nu \int_0^t \| r(\cdot,\sigma) \|_m^2 \, \mathrm{d}\sigma + \tau \int_0^t \| s(\cdot,\sigma) \|_{m+1}^2 \, \mathrm{d}\sigma \\ &\leq \int_0^t \left(\| \Xi_\delta(\cdot,\sigma) \|_{m-2} \| r(\cdot,\sigma) \|_m \, \mathrm{d}\sigma + \| \Lambda_\delta(\cdot,\sigma) \|_{m-1} \| s(\cdot,\sigma) \|_{m+1} \right) \, \mathrm{d}\sigma \\ &+ \int_0^t \| s(\cdot,\sigma) \|_m \| r(\cdot,\sigma) \|_{m-1} \, \mathrm{d}\sigma \\ &+ \int_0^t \| R(\cdot,\sigma) \|_m \left(\| z_\delta(\cdot,\sigma) \|_m \| r(\cdot,\sigma) \|_{m-1} + \| r(\cdot,\sigma) \|_{m-1} \| r(\cdot,\sigma) \|_m \right) \, \mathrm{d}\sigma \\ &+ \int_0^t \| R(\cdot,\sigma) \|_m \left(\| \theta_\delta(\cdot,\sigma) \|_{m+1} \| s(\cdot,\sigma) \|_m + \| s(\cdot,\sigma) \|_m \| s(\cdot,\sigma) \|_{m+1} \right) \, \mathrm{d}\sigma \\ &+ \int_0^t \| \overline{y}_\delta(\sigma) + \mathbf{Z}_\delta(\cdot,\sigma) \|_{m+1} \| r(\cdot,\sigma) \|_{m-1}^2 \, \mathrm{d}\sigma \\ &+ \int_0^t \| \overline{y}_\delta(\sigma) + \mathbf{Z}_\delta(\cdot,\sigma) \|_{m+1} \| s(\cdot,\sigma) \|_m^2 \, \mathrm{d}\sigma. \end{split}$$

In order to further estimate the right-hand side of the previous inequality, we again use (6.6), while also accounting for the δ -scaling by substituting $\sigma \leftrightarrow \delta \sigma$ under several of the integral signs. E.g., since $t \in (0, \delta)$, it follows that

$$\int_{0}^{t} \|f(\cdot,\sigma)\|_{l} d\sigma \leq \delta \int_{0}^{1} \|f(\cdot,\delta\sigma)\|_{l} d\sigma,$$

$$\int_{0}^{t} \|f(\cdot,\sigma)\|_{l} d\sigma \leq \int_{0}^{\delta} \|f(\cdot,\sigma)\|_{l} d\sigma,$$
(6.7)

for all $f \in L^1((0,\delta); H^l(\mathbb{T}^2;\mathbb{R}))$ with $l \geq 0$. The relations in (6.7), combined with the respective boundedness of Ξ_{δ} in $L^1((0,1); H^{m-2}(\mathbb{T}^2;\mathbb{R}))$ and of \overline{y} in $C^0([0,1];\mathbb{R}^2)$, yield the limits

$$\begin{split} \lim_{\delta \to 0} \int_0^t \|\Xi_\delta(\cdot, \sigma)\|_{m-2} \, \mathrm{d}\sigma &= 0, \\ \lim_{\delta \to 0} \int_0^t \|\overline{\mathbf{y}}_\delta(\sigma) + \mathbf{Z}_\delta(\cdot, \sigma)\|_{m+1} \, \mathrm{d}\sigma &\leq \sup_{s \in [0, 1]} |\overline{\mathbf{y}}(s)|. \end{split}$$

In particular, thanks to the assumptions in (6.2), one can infer

$$\int_0^t \|\theta_{\delta}(\cdot, \sigma)\|_{m+1}^2 d\sigma \le \delta^{-1} \sup_{s \in [0, 1]} \|\vartheta_{\delta}(\cdot, s)\|_{m+1}^2 = \mathcal{O}(\delta) \text{ as } \delta \longrightarrow 0,$$

as well as

$$\lim_{\delta \to 0} \int_0^t \|\Lambda_{\delta}(\cdot, \sigma)\|_{m-1} d\sigma = 0.$$

Therefore, in view of Grönwall's lemma, and by essentially copying the analysis from [20, Proof of Lemma 5.5], it follows that there is a constant C > 0, which is independent of $\delta \in (0,1)$, $t \in [0,\delta]$ and (w_0,θ_0) varying in a bounded subset of $H^m \times H^{m+1}$, such that

$$||r(\cdot,t)||_{m-1}^2 + ||s(\cdot,t)||_m^2 \le C_\delta + C \int_0^t \left(||r(\cdot,\sigma)||_{m-1}^4 + ||s(\cdot,\sigma)||_m^4 \right) d\sigma,$$

where the family $(C_{\delta})_{\delta \in (0,1)}$ satisfies $\lim_{\delta \to 0} C_{\delta} = 0$. Finally, after denoting

$$\Psi(t) := C_{\delta} + C \int_0^t \left(\|r(\cdot, \sigma)\|_{m-1}^4 + \|s(\cdot, \sigma)\|_m^4 \right) d\sigma,$$

the convergence asserted in (6.4) follows by utilizing that Ψ obeys the differential inequality $\frac{d}{dt}\Psi \leq C\Psi^2$; for situations of similar nature, see, *e.g.*, [19, Proposition 2.2] and [20, Proof of Lemma 5.5].

Let $\zeta_1, \ldots, \zeta_{18} \in L^2((0,1); C^{\infty}(\mathbb{T}^2; \mathbb{R}))$ be the fixed profiles that have been determined in Theorem 5.1; *e.g.*, see (5.19). Theorem 2.2 is concluded by means of the following result. To that end, if $T \in (0,1)$ is taken in Theorem 2.2, then it is understood implicitly that $(\varphi_{\text{ext}}, \psi_{\text{ext}})$ are extended by zero to the reference time interval [0,1].

Proposition 6.2. Given any states $(w_0, \vartheta_0) \in H^m \times H^{m+1}$ and $\vartheta_1 \in H^{m+1}$, as well as external forces $(\varphi_{\text{ext}}, \psi_{\text{ext}}) \in L^2((0, 1); H^{m-2} \times H^{m-1})$, there exists a family of control parameters

$$(\alpha_{\delta,1},\dots,\alpha_{\delta,18})_{\delta\in(0,1)}\subset \mathrm{L}^2((0,1);\mathbb{R}),\quad \sum_{l=1}^{18}\int_{\mathbb{T}^2}\alpha_{\delta,l}\zeta_l(\boldsymbol{x},\cdot)\,\mathrm{d}\boldsymbol{x}=0\ a.e.$$

such that

$$S_{\delta}\left[w_{0}, \vartheta_{0}, \varphi_{\text{ext}}, \psi_{\text{ext}} + \delta^{-2} \sum_{l=1}^{18} \alpha_{\delta, l}(\delta^{-1}\cdot) \zeta_{l}(\cdot, \delta^{-1}\cdot), \delta^{-1} \overline{\mathbf{y}}(\delta^{-1}\cdot)\right]|_{t=\delta} \longrightarrow (w_{0}, \vartheta_{1})$$

in $H^{m-1} \times H^m$ as $\delta \longrightarrow 0$, uniformly with respect to external forces $(\varphi_{ext}, \psi_{ext})$ from bounded subsets of $L^2((0,1); H^{m-2} \times H^{m-1})$.

Proof. Let $\rho \in (0,1)$ and take $(\widetilde{v}_{\rho},\widetilde{\vartheta}_{\rho})$ as the unique solution to the homogeneous linearized vorticity-temperature problem

$$\partial_t \widetilde{v}_\rho + (\overline{\mathbf{y}} \cdot \nabla) \widetilde{v}_\rho = \partial_1 \widetilde{\vartheta}_\rho, \quad \partial_t \widetilde{\vartheta}_\rho + (\overline{\mathbf{y}} \cdot \nabla) \widetilde{\vartheta}_\rho = 0, \quad (\widetilde{v}_\rho, \widetilde{\vartheta}_\rho)(\cdot, 0) = (w_0, \rho \vartheta_0). \tag{6.8}$$

By the properties of $\boldsymbol{\mathcal{Y}}$ from Theorem 3.1, it follows that $\widetilde{\vartheta}_{\rho}(\cdot,1)=\rho\vartheta_0$, and we further define

$$\widetilde{v}_{\rho,1} := \widetilde{v}_{\rho}(\cdot,1).$$

Now, let any $\varepsilon > 0$ be fixed. Then, for each $\rho \in (0, 1)$, an application of Theorem 5.1 with the target state

$$(v_1, \theta_1) := (w_0 - \widetilde{v}_{\rho,1}, \rho \vartheta_1 - \rho \vartheta_0)$$

provides control parameters

$$(\alpha_{\rho,1},\ldots,\alpha_{\rho,18})_{\rho\in(0,1)}\subset L^2((0,1);\mathbb{R})$$

which satisfy

$$\sum_{l=1}^{18} \int_{\mathbb{T}^2} \alpha_{\rho,l} \zeta_l(\boldsymbol{x},\cdot) \, \mathrm{d}\boldsymbol{x} = 0, \tag{6.9}$$

as well as

$$\|\sum_{l=1}^{18} \alpha_{\rho,l} \zeta_l\|_{L^2((0,1);\mathbf{H}^{m+1})} \le C_{\varepsilon}(\|w_0 - \widetilde{v}_{\rho,1}\|_m + \rho\|\vartheta_1 - \vartheta_0\|_{m+1}), \tag{6.10}$$

and such that the respective solutions

$$V_{\rho} \in C^{0}([0,1]; \mathbf{H}^{m}) \cap \mathbf{W}^{1,2}((0,1); \mathbf{H}^{m-1}),$$

 $\Theta_{\rho} \in C^{0}([0,1]; \mathbf{H}^{m+1}) \cap \mathbf{W}^{1,2}((0,1); \mathbf{H}^{m})$

to the family of linearized Boussinesq problems

$$\partial_t V_{\rho} + (\overline{\mathbf{y}} \cdot \nabla) V_{\rho} = \partial_1 \Theta_{\rho}, \quad \partial_t \Theta_{\rho} + (\overline{\mathbf{y}} \cdot \nabla) \Theta_{\rho} = \sum_{l=1}^{18} \alpha_{\rho, l} \zeta_l,$$
$$V_{\rho}(\cdot, 0) = \Theta_{\rho}(\cdot, 0) = 0,$$

obeys

$$||V_{\rho}(\cdot, 1) - v_1||_{m-1} + ||\Theta_{\rho}(\cdot, 1) - \theta_1||_m < \varepsilon.$$

In addition, basic estimates for the linear homogeneous system (6.8) yield the asymptotic behavior

$$\sup_{t \in [0,1]} \|\widetilde{\vartheta}_{\rho}(\cdot,t)\|_{m+1} + \|w_0 - \widetilde{v}_{\rho,1}\|_m = \mathcal{O}(\rho) \text{ as } \rho \longrightarrow 0.$$
 (6.11)

Now, the functions

$$(v_{\rho}, \vartheta_{\rho}) \coloneqq (\widetilde{v}_{\rho} + V_{\rho}, \widetilde{\vartheta}_{\rho} + \Theta_{\rho}), \quad \eta_{\rho} = \sum_{l=1}^{18} \alpha_{\rho, l} \zeta_{l}$$

satisfy (6.1) and

$$||v_{\rho}(\cdot, 1) - w_0||_{m-1} + ||\vartheta_{\rho}(\cdot, 1) - \rho\vartheta_1||_m < \varepsilon.$$

Moreover, the assumptions in (6.2) hold by (6.9) and since one can infer from the relations (6.10) and (6.11) that

$$\sup_{t\in[0,1]}\|\vartheta_{\rho}(\cdot,t)\|_{m+1}=\mathcal{O}(\rho)\text{ as }\rho\longrightarrow0.$$

Hence, due to Theorem 6.1, there is a small number $\delta_* > 0$ so that one has for all $\delta \in (0, \delta_*)$ the estimate

$$\|S_{\delta}\left(w_{0},\vartheta_{0},\varphi_{\mathrm{ext}},\psi_{\mathrm{ext}}+\delta^{-2}\eta_{\delta}(\cdot,\delta^{-1}\cdot),\delta^{-1}\overline{\mathbf{y}}(\delta^{-1}\cdot)\right)|_{t=\delta}-(w_{0},\vartheta_{1})\|_{\mathbf{H}^{m-1}\times\mathbf{H}^{m}}<\varepsilon.$$

6.2 Initial data controls

We develop for the present setup a simplified version of the arguments given in [4, Proof of Proposition 1.2] for the three-dimensional primitive equations. As in Proposition 2.3, let $m \geq 2$, T > 0, $\xi \in C^{\infty}(\mathbb{T}^2;\mathbb{R})$, $(w_0,\theta_0) \in H^m \times H^{m+1}$, and $(\varphi_{\rm ext},\psi_{\rm ext}) \in L^2((0,T);H^{m-2}\times H^{m-1})$. To prove Proposition 2.3, our strategy relies on the observation that

$$(W_{\delta}, \Theta_{\delta}) := S_{\delta}(w_0, \theta_0 - \delta^{-1}\xi, \varphi_{\text{ext}}, \psi_{\text{ext}}) + (0, \delta^{-1}\xi)$$

solves the well-posed problem

$$\partial_{t}W_{\delta} - \nu\Delta W_{\delta} + (\boldsymbol{U}_{\delta} \cdot \boldsymbol{\nabla}) W_{\delta} = \partial_{1}(\Theta_{\delta} - \delta^{-1}\xi) + \varphi_{\text{ext}},$$

$$\partial_{t}\Theta_{\delta} - \tau\Delta(\Theta_{\delta} - \delta^{-1}\xi) + (\boldsymbol{U}_{\delta} \cdot \boldsymbol{\nabla})(\Theta_{\delta} - \delta^{-1}\xi) = \psi_{\text{ext}},$$

$$\boldsymbol{\nabla} \wedge \boldsymbol{U}_{\delta} = W_{\delta}, \quad \boldsymbol{\nabla} \cdot \boldsymbol{U}_{\delta} = 0, \quad \int_{\mathbb{T}^{2}} \boldsymbol{U}_{\delta}(\boldsymbol{x}, t) \, \mathrm{d}\boldsymbol{x} = \boldsymbol{0},$$

$$W_{\delta}(\cdot, 0) = W_{0} := w_{0}, \quad \Theta_{\delta}(\cdot, 0) = \Theta_{0} := \theta_{0},$$

$$(6.12)$$

where we assumed that $\int_{\mathbb{T}^2} \xi(x) dx = 0$. Furthermore, it is understood that $(\varphi_{\text{ext}}, \psi_{\text{ext}})$ are continued by zero to [0, 1] when $T \in (0, 1)$. In this light, the proof of Proposition 2.3 will be complete after verifying the following asymptotic result.

Proposition 6.3. Given any $m \geq 2$, $\xi \in C^{\infty}(\mathbb{T}^2; \mathbb{R})$, $(W_0, \Theta_0) \in H^m \times H^{m+1}$, and $(\varphi_{\text{ext}}, \psi_{\text{ext}}) \in L^2((0, 1); H^{m-2} \times H^{m-1})$, the solutions $(W_{\delta}, U_{\delta}, \Theta_{\delta})_{\delta \in (0, 1)}$ to the problems in (6.12) satisfy

$$\lim_{\delta \to 0} \|W_{\delta}(\cdot, \delta) - (W_0 - \partial_1 \xi)\|_{m-1} = 0.$$
 (6.13)

Proof. Establishing (6.13) means showing $\|Q_{\delta}(\cdot,\delta)\|_{m-1} \longrightarrow 0$ as $\delta \longrightarrow 0$ for the family

$$O_{\delta}(\mathbf{x},t) := W_{\delta}(\mathbf{x},t) - W_{0}(\mathbf{x}) + \delta^{-1}t\partial_{1}\xi(\mathbf{x}), \quad \delta \in (0,1).$$

In fact, each Q_{δ} obeys the initial condition $Q_{\delta}(\cdot,0) = 0$ and solves

$$\begin{aligned} & \partial_t Q_{\delta} - \nu \Delta Q_{\delta} + (\boldsymbol{V}_{\delta} \cdot \boldsymbol{\nabla}) Q_{\delta} = \varphi_{\text{ext}} + \partial_1 (\boldsymbol{\Theta}_{\delta} - \boldsymbol{R}_{\delta}) + \partial_1 \boldsymbol{R}_{\delta} - \nu \Delta (\boldsymbol{Q}_{\delta} - \boldsymbol{W}_{\delta}) \\ & + ((\boldsymbol{U}_{\delta} - \boldsymbol{V}_{\delta}) \cdot \boldsymbol{\nabla}) (\boldsymbol{Q}_{\delta} - \boldsymbol{W}_{\delta}) + (\boldsymbol{V}_{\delta} \cdot \boldsymbol{\nabla}) (\boldsymbol{Q}_{\delta} - \boldsymbol{W}_{\delta}) + ((\boldsymbol{V}_{\delta} - \boldsymbol{U}_{\delta}) \cdot \boldsymbol{\nabla}) \boldsymbol{Q}_{\delta}, \end{aligned} \tag{6.14}$$

where $V_{\delta}(x,t) = \Upsilon(Q_{\delta}, \mathbf{0})$. To understand the limit of $Q_{\delta}(\cdot, \delta)$ as $\delta \longrightarrow 0$, we further need to describe the limit of $\Theta_{\delta}(\cdot, \delta)$ as $\delta \longrightarrow 0$. Hereto, we introduce the functions

$$R_{\delta}(\boldsymbol{x},t) := \Theta_{\delta}(\boldsymbol{x},t) - \Theta_{0}(\boldsymbol{x}) + \delta^{-1}t\tau\Delta\xi(\boldsymbol{x}) - \delta^{-1}t\left(\boldsymbol{\Upsilon}\left(W_{0} - \frac{\delta^{-1}t\partial_{1}\xi}{2},\boldsymbol{0}\right)\cdot\boldsymbol{\nabla}\right)\xi(\boldsymbol{x}), \quad \delta \in (0,1),$$

$$(6.15)$$

which are defined in a way that shall create favorable cancellations. Hereby, the choice in (6.15) is possible since there are no specific requirements on the limit of $\Theta_{\delta}(\cdot, \delta)$

as $\delta \longrightarrow 0$ (we only need to know that there is some reasonable limit). In particular, one has $R_{\delta}(\cdot, 0) = 0$, and R_{δ} satisfies

$$\partial_{t} R_{\delta} - \tau \Delta R_{\delta} + (V_{\delta} \cdot \nabla) R_{\delta} = \psi_{\text{ext}} - \tau \Delta (R_{\delta} - \Theta_{\delta}) + (V_{\delta} \cdot \nabla) (R_{\delta} - \Theta_{\delta}) + ((V_{\delta} - U_{\delta}) \cdot \nabla) R_{\delta} + ((V_{\delta} - U_{\delta}) \cdot \nabla) (\Theta_{\delta} - R_{\delta}) + \delta^{-1} (V_{\delta} \cdot \nabla) \xi.$$

$$(6.16)$$

Now, given any $a \ge 1$, it follows that

$$\|(Q_{\delta} - W_{\delta})\|_{\mathbf{L}^{a}((0,\delta);\mathbf{H}^{m})}^{a} + \|(R_{\delta} - \Theta_{\delta})\|_{\mathbf{L}^{a}((0,\delta);\mathbf{H}^{m+1})}^{a} = \mathcal{O}(\delta)$$
 (6.17)

as $\delta \longrightarrow 0$; e.g., for the second term this can be seen via

$$\begin{split} \|(R_{\delta} - \Theta_{\delta})\|_{\mathrm{L}^{a}((0,\delta); \mathbf{H}^{m+1})}^{a} \\ & \leq \int_{0}^{\delta} \|\Theta_{0} - \delta^{-1} s \Delta \xi + \delta^{-1} s \left(\Upsilon \left(W_{0} - \frac{\delta^{-1} s \partial_{1} \xi}{2}, \mathbf{0} \right) \cdot \nabla \right) \xi \|_{m+1}^{a} \, \mathrm{d}s \\ & \leq \delta C \left(1 + \|W_{0}\|_{m}^{2a} + \|\Theta_{0}\|_{m+1}^{a} + \|\xi\|_{m+4}^{2a} \right). \end{split}$$

Proposition 6.3 is then concluded by utilizing (6.14), (6.16), and (6.17) to derive energy estimates for R_{δ} and Q_{δ} . Indeed, one can begin with formally multiplying (6.14) and (6.16) by $(-\Delta)^{m-1}Q_{\delta}$ and $(-\Delta)^{m}R_{\delta}$ respectively; integration by parts, Sobolev embeddings, and Grönwall's inequality subsequently imply, together with (6.17), that $\|Q_{\delta}(\cdot,\delta)\|_{m-1} \longrightarrow 0$ as $\delta \longrightarrow 0$. From the viewpoint of estimates, the procedure is similar to that presented in "Step 2" of the proof for Theorem 6.1. Here, the main difficulties are not due to the actual estimates; instead, the crucial point is to exploit hidden coupling effects of the Boussinesq system by defining Q_{δ} and R_{δ} appropriately.

References

- [1] F. Abergel and R. Temam, *On some control problems in fluid mechanics*, Theor. Comput. Fluid Dyn. **1** (1990), no. 6, 303–325.
- [2] A. A. Agrachev, *Some open problems*, Geometric control theory and sub-Riemannian geometry, 2014, pp. 1–13.
- [3] A. A. Agrachev and A. V. Sarychev, *Controllability of 2D Euler and Navier-Stokes equations by degenerate forcing*, Comm. Math. Phys. **265** (2006), no. 3, 673–697.
- [4] P.-M. Boulvard, P. Gao, and V. Nersesyan, *Controllability and ergodicity of three dimensional primitive equations driven by a finite-dimensional force*, Arch. Ration. Mech. Anal. **247** (2023), no. 1, Paper No. 2, 49.
- [5] N. Carreño, Local controllability of the N-dimensional Boussinesq system with N 1 scalar controls in an arbitrary control domain, Math. Control Relat. Fields 2 (2012), no. 4, 361–382.
- [6] F. W. Chaves-Silva, E. Fernández-Cara, K. Le Balc'h, J. L. F. Machado, and D. A. Souza, Global controllability of the Boussinesq system with Navier-slip-with-friction and Robin boundary conditions, SIAM J. Control Optim. 61 (2023), no. 2, 484–510.
- [7] J.-M. Coron, On the controllability of the 2-D incompressible Navier-Stokes equations with the Navier slip boundary conditions, ESAIM Contrôle Optim. Calc. Var. 1 (1995/96), 35–75.

- [8] J.-M. Coron, Control and nonlinearity, Mathematical Surveys and Monographs, vol. 136, American Mathematical Society, Providence, RI, 2007.
- [9] J.-M. Coron and P. Lissy, Local null controllability of the three-dimensional Navier-Stokes system with a distributed control having two vanishing components, Invent. Math. 198 (2014), no. 3, 833–880.
- [10] J.-M. Coron, F. Marbach, F. Sueur, and P. Zhang, Controllability of the Navier-Stokes equation in a rectangle with a little help of a distributed phantom force, Ann. PDE 5 (2019), no. 2, Art. 17.
- [11] E. Fernández-Cara, S. Guerrero, O. Yu. Imanuvilov, and J.-P. Puel, *Some controllability results* for the N-dimensional Navier-Stokes and Boussinesq systems with N 1 scalar controls, SIAM J. Control Optim. **45** (2006), no. 1, 146–173.
- [12] E. Fernández-Cara, M. C. Santos, and D. A. Souza, *Boundary controllability of incompressible Euler fluids with Boussinesq heat effects*, Math. Control Signals Systems **28** (2016), no. 1, Art. 7, 28.
- [13] A. V. Fursikov and O. Yu. Imanuvilov, *Local exact boundary controllability of the Boussinesq equation*, SIAM J. Control Optim. **36** (1998), no. 2, 391–421.
- [14] A. V. Getling, Rayleigh-Bénard convection: Structures and dynamics, Adv. Ser. Nonlinear Dyn., vol. 11, Singapore: World Scientific, 1998.
- [15] S. Guerrero, Local exact controllability to the trajectories of the Boussinesq system, Ann. Inst. H. Poincaré C Anal. Non Linéaire 23 (2006), no. 1, 29–61.
- [16] S. Kuksin, V. Nersesyan, and A. Shirikyan, *Exponential mixing for a class of dissipative PDEs with bounded degenerate noise*, Geom. Funct. Anal. **30** (2020), no. 1, 126–187.
- [17] J.-L. Lions, *Exact controllability for distributed systems. Some trends and some problems*, Applied and industrial mathematics (Venice, 1989), 1991, pp. 59–84.
- [18] C. Montoya, Remarks on local controllability for the Boussinesq system with Navier boundary condition, C. R. Math. Acad. Sci. Paris 358 (2020), no. 2, 169–175.
- [19] V. Nersesyan, A proof of approximate controllability of the 3D Navier-Stokes system via a linear test, SIAM J. Control Optim. 59 (2021), no. 4, 2411–2427.
- [20] V. Nersesyan and M. Rissel, Localized and degenerate controls for the incompressible navier–stokes system, arXiv preprint (2022), available at https://doi.org/10.48550/arXiv.2212.01221.
- [21] A. Shirikyan, Exact controllability in projections for three-dimensional Navier–Stokes equations, Ann. Inst. H. Poincaré C Anal. Non Linéaire **24** (2007), no. 4, 521–537.
- [22] R. Temam, *Navier-Stokes equations*, AMS Chelsea Publishing, Providence, RI, 2001. Theory and numerical analysis, Reprint of the 1984 edition.
- [23] D. J. Tritton, Physical fluid dynamics, Van Nostrand Reinhold, 1977.