The Effect of AGN Feedback on the Lyman- α Forest Signature of Galaxy Protoclusters at $z \sim 2.3$

Chenze Dong,^{1,2}* Khee-Gan Lee,^{1,2} Weiguang Cui,^{3,4} Romeel Davé^{3,5} and Daniele Sorini⁶

¹Kavli Institute for the Physics and Mathematics of the Universe (WPI), UTIAS, The University of Tokyo, Kashiwa, Chiba 277-8583, Japan

²Center for Data-Driven Discovery, Kavli IPMU (WPI), UTIAS, The University of Tokyo, Kashiwa, Chiba 277-8583, Japan

³Institute for Astronomy, University of Edinburgh, Royal Observatory, Blackford Hill, Edinburgh EH9 3HJ, UK

⁴Departamento de Física Teórica and CIAFF, Modulo 8 Universidad Autónoma de Madrid, 28049 Madrid, Spain

⁶Institute for Computational Cosmology, Durham University, South Park Road, DH1 3LE, United Kingdom

Accepted XXX. Received YYY; in original form ZZZ

ABSTRACT

The intergalactic medium (IGM) in the vicinity of galaxy protoclusters are interesting testbeds to study complex baryonic effects such as gravitational shocks and feedback. Here, we utilize hydrodynamical simulations from the SIMBA and The Three Hundred suites to study the mechanisms influencing large-scale Lyman- α transmission in 2 < z < 2.5 protoclusters. We focus on the matter overdensity-Lyman- α transmission relation ($\delta_m - \delta_F$) on Megaparsec-scales in these protoclusters, which is hypothesized to be sensitive to the feedback implementations. The lower-density regions represented by the SIMBA-100 cosmological volume trace the power-law $\delta_m - \delta_F$ relationship often known as the fluctuating Gunn-Peterson approximation. This trend is continued into higher-density regions covered by simulations that implement stellar feedback only. Simulations with AGN thermal and AGN jet feedback , however, exhibit progressively more Lyman- α transmission at fixed matter overdensity. Compared with the 7 protoclusters observed in the COSMOS field, only 2 display the excess absorption expected from protoclusters. The others exhibit deviations: 4 show some increased transparency suggested by AGN X-ray thermal feedback models while the highly transparent COSTCO-I protocluster appears to reflect intense jet feedback as the cause of the protocluster transparencies. Some form of AGN feedback is likely at play in the observed protoclusters, and possibly long-ranged AGN jets in the case of COSTCO-I. While more detailed and resolved simulations are required to move forward, our findings open new avenues for probing AGN feedback at Cosmic Noon.

Key words: galaxies: intergalactic medium – galaxies: clusters: general – methods: numerical – cosmology: large-scale structure of Universe

1 INTRODUCTION

Galaxy clusters did not form in a day; these giants were still in their adolescence stage at redshift z > 2, in structures commonly known as "galaxy protoclusters". At this cosmic noon epoch, they were still in an active stage of mass assembly, and their member galaxies may or may not end up in a present-day cluster (Chiang et al. 2013). Protoclusters contribute a significant fraction to the cosmic star formation rate density (Chiang et al. 2017) at Cosmic Noon when cosmic star-formation activity was at its peak. Galaxy protoclusters do not necessarily exhibit very conspicuous galaxy overdensities, with most nascent protocluster cores accumulating masses of $M \leq 10^{14} M_{\odot}$ by this epoch, and the mass growth of these protoclusters is not necessarily monotonic (i.e. the most massive protocluster cores at $z \sim 2$ will not always grow into the most massive $z \sim 0$ clusters, for example, Remus et al. 2023; Cui et al. 2020).

Aside from their important role in star formation and massive galaxy assembly, protoclusters also show interesting interactions with the intergalactic medium (IGM), (for example Kikuta et al. 2019; Kooistra et al. 2022a; Emonts et al. 2023; Cai et al. 2017). After the end of cosmic reionization around $z \sim 6$, the free streaming photons and the expansion of the universe quickly erase the thermal memory of IGM toward reionization. The inverse Compton scattering of electrons off the Cosmic Microwave Background (CMB) is also an important cooling mechanism at high redshift, but its cooling efficiency is about one magnitude lower than the cooling caused by cosmic expansion at 2 < z < 3 (McQuinn & Upton Sanderbeck 2016). The equilibrium between adiabatic expansion and photo-ionisation heating leads to a power-law relation between the temperature and density in the IGM, $T = T_0(1 + \delta)^{\gamma-1}$ (Hui & Gnedin 1997), where $\delta = \rho/\bar{\rho} - 1$ is the overdensity, T_0 is the typical temperature for IGM with an average density. The temperature-density equation-of-state index, $\gamma \approx 1.7$ (Lee et al. 2015; Hiss et al. 2018; Rorai et al. 2018), is a parameter arising from the balance between recombination and

⁵University of the Western Cape, Bellville, Cape Town 7535, South Africa

^{*} E-mail: dong-chenze@g.ecc.u-tokyo.ac.jp

photo-ionisation. This leads to a relation between hydrogen Lymanalpha (Ly α) forest optical depth and IGM state, often known as the Fluctuating Gunn-Peterson Approximation (FGPA; Croft et al. 1998, 2002):

$$\tau_{\rm Ly\alpha} \propto \frac{T^{-0.7}}{\Gamma_{UV}} (1+\delta)^2 \propto (1+\delta)^{\beta},\tag{1}$$

where Γ_{UV} corresponds to the background ultraviolet (UV) photoionisation rate, and $\beta = 2 - 0.7(\gamma - 1)$ is another positive powerlaw index. By observing Ly α absorption, this relation facilitates the probing of overdensity δ along lines of sight to background objects, for example, CLAMATO (Lee et al. 2014b, Horowitz et al. 2022, Lee et al. 2018) and LATIS (Newman et al. 2020). Protoclusters are usually the sites with the highest overdensities and strongest Ly α absorption, so this relation further enables the detection of protoclusters at Cosmic Noon (Stark et al. 2015; Lee et al. 2016; Cai et al. 2016; Miller et al. 2021; Qezlou et al. 2022).

Baryonic processes associated with galaxy formation in and around the protoclusters add great complexity to the connection between the IGM and galaxy protoclusters. Stellar and AGN feedback can inject energy into the IGM as they regulate the star formation, potentially causing deviations from the FGPA due to collisional heating and ionization. Furthermore, even shock heating purely driven by gravitational collapse can raise the temperature of the gas within high-mass halos (Kereš et al. 2005), eventually driving the evolution into the complex and "missing" phases of the IGM at late times (Davé et al. 2001; Cen & Ostriker 2006). Early works (Theuns et al. 2001) hinted at this more complex connection by inspecting individual quasar spectra. On the simulation side, various studies assessed the impact of feedback processes both on the summary statistics of the Ly α forest (for example Kollmeier et al. 2003; Christiansen et al. 2020; Nagamine et al. 2021; Burkhart et al. 2022; Tillman et al. 2023a,b; Khaire et al. 2023, 2024) and on Ly α absorption in the circumgalactic medium of galaxies and quasars (Kollmeier et al. 2006; Meiksin et al. 2015, 2017; Turner et al. 2017; Sorini et al. 2018, 2020; Appleby et al. 2021; Mallik et al. 2023; Maitra et al. 2024). Kooistra et al. (2022a) also predicted an elevation of IGM temperature by the manual phenomenological implementation of AGN feedback.

Recently, Dong et al. (2023) found a particularly interesting case, the COSTCO-I protocluster, which potentially holds strong implications for the interplay between heating processes on the Ly α forest in protoclusters. This protocluster was first identified in density reconstructions of the COSMOS spectroscopic catalogue (Ata et al. 2021) and resulting constrained simulations (COSTCO project; Ata et al. 2022) as the progenitor of a late-time $M = (4.6 \pm 2.2) \times 10^{14} M_{\odot}$ galaxy cluster. However, a comparison with the Wiener-filtered tomographic IGM map from the CLAMATO survey (Horowitz et al. 2022) indicated that COSTCO-I is anomalously transparent to Lyman- α absorption, contrary to the significant absorption expected through FGPA given its galaxy overdensity. It is a special case among protoclusters residing in the overlapping volume of CLAMATO and COSTCO (hereafter CLAMATO×COSTCO protoclusters), as none of the other protoclusters have such transparent Ly α absorption at first glance. Moreover, the unexpectedly high transmission is still evident after averaging with a r = 15 cMpc/h tophat kernel, indicating that this phenomenon spans multiple physical Megaparsecs. Recent work by Miller et al. (2022) suggests that the UV radiation from protocluster AGN seems unlikely to be the cause of extended Ly- α transmission to the extent that we see unless an ultra-luminous quasar is present (Schmidt et al. 2018). Therefore, according to Equation 1, such a Ly α transparency could be attributed to a high IGM temperature across several physical Mpc, given the uniform UV background and overdensity confirmed by COSTCO. We hypothesise that the extended gas around COSTCO-I is a possible site of large-scale heating processes other than UV background ionisation, which breaks the power-law relation between the temperature and density of IGM. However, the mechanism that caused the heating still remains unclear, as it could be some combination of AGN and/or stellar feedback along with gravitational shock heating.

In this paper, we use the SIMBA cosmological galaxy formation simulation and The Three Hundred Cluster zoom simulation suite to investigate the impact of gravitational shock heating and various feedback processes on the Ly α forest within and around large halos at z = 2.5. In Section 2, we introduce the data adopted in this study and describe how we derive the quantities of interest. In Section 3, we present our main findings based on the measurement from both observations and simulations. In Section 4, we discuss the results and summarise the study. Throughout this paper, we adopt the cosmology of $H_0 = 100h$ km s⁻¹ Mpc⁻¹ = 70 km s⁻¹ Mpc⁻¹, $\Omega_m = 0.315$, and $\Omega_{\Lambda} = 0.685$ for the observational data to maintain consistency with the cosmology in Dong et al. (2023).

2 DATA

In order to quantify the heating of IGM around massive protoclusters in simulations and compare with the observed case with largescale gas heating, we focus on the following quantities: overdensity δ_m and Lyman-alpha transmission δ_F . The definition and measurement methodology of these quantities for the CLAMATO×COSTCO observational data are described in Section 2.1. The simulation suites used in this study are introduced in Section 2.2, and in Section 2.4 we applied the same measurement to the simulations.

2.1 CLAMATO and COSTCO Observations

This paper was motivated by the observational discovery of the COSTCO-I galaxy protocluster at z = 2.30 (Lee et al. 2016; Ata et al. 2022; Dong et al. 2023). The unusual nature of this protocluster was first hinted at by Lee et al. (2016), but the official discovery was made through constrained N-body simulations (Ata et al. 2022) based on the reconstructed matter density field of the COSMOS galaxy spectroscopic sample in the redshift range 2.0 < z < 2.5(Ata et al. 2021). To briefly summarise, the initial conditions (ICs) of the N-body simulations were first sampled using the COSMIC-BIRTH (Kitaura et al. 2020) algorithm, conditional to the observed spectroscopic galaxy redshift distribution at $2.00 < z_{obs} < 2.52$ in the COSMOS field. Ata et al. (2022) then ran the PKDGRAV3 N-body code (Potter et al. 2017) on the ICs derived from this analysis, with a total of 57 posterior realisations and produced simulation snapshots at z = 2.3 as well as at z = 0. This allows us to compute various quantities for all the CLAMATO×COSTCO protoclusters, including some that are not typically accessible through observations such as the matter density field. In addition, this allows us to estimate the uncertainties related to the derived quantities thanks to the posterior realisations.

Table 1 lists all the CLAMATO×COSTCO protoclusters that we analyse in this study. Among the entries, ZFIRE was first detect through medium-band imaging (Spitler et al. 2012) and later confirmed by Keck / MOSFIRE spectroscopy (Yuan et al. 2014). Hyperion (Diener et al. 2015; Chiang et al. 2015; Casey et al. 2015; Lee et al. 2016; Wang et al. 2016) is a complex of galaxy protoclusters identified at redshift 2.423 < z < 2.507, where only Hyperion 1, 3, 4 and 5 are enclosed in the volume of CLAMATO. COSTCO-I and

Protocluster	RA	Dec	Zobs	Final Mass $(h^{-1}M_{\odot})$
ZFIRE	150.094	2.251	2.095	$(1.2 \pm 0.3) \times 10^{15}$
Hyperion 1	150.093	2.404	2.468	
Hyperion 3	149.999	2.253	2.444	$(2.5 \pm 0.5) \times 10^{15}$
Hyperion 4	150.255	2.342	2.469	$(2.3 \pm 0.3) \times 10^{10}$
Hyperion 5	150.229	2.338	2.507	
COSTCO-I	150.11	2.161	2.298	$(4.6 \pm 2.2) \times 10^{14}$
COSTCO-III	150.129	2.275	2.16	$(5.3 \pm 2.6) \times 10^{14}$

Table 1. CLAMATO×COSTCO galaxy protoclusters analysed in this work. Note that Ata et al. (2022) only reported the final mass for Hyperion clusters as the sum of all member clusters (Hyperion 1-7), including Hyperion 2; Hyperion 6 and Hyperion 7 are outside the volume of the CLAMATO Lyman- α map.

COSTCO-III are newly discovered galaxy protocluster reported by Ata et al. (2022) based on constrained-simulation analysis.

To derive the quantities of interest, we first measured the matter overdensity, δ_m around the protoclusters from the N-body outputs. To do this, we converted the particle data from the simulation output into a grid of $\delta_{m,raw}$ and used the mean density of the universe to normalize the matter density,

$$\delta_{m,\text{raw}} = \rho/\bar{\rho} - 1 \tag{2}$$

Then, we smoothed the $\delta_{m,raw}$ field with a Gaussian kernel of 7.5 cMpc/h smoothing radius, and took the value of δ_m at the positions of protoclusters as the overdensity associated with the protocluster.

We measured the Ly α forest transmission fluctuation, $\delta_F = F/\bar{F}-1$ (where $F = \exp(-\tau_{Ly\alpha})$ is the Ly α transmission, and \bar{F} is the mean Ly α transmission at z = 2.5 given by Becker et al. 2013) associated with the protoclusters based on the Wiener-filtered δ_F^{WF} from the CLAMATO survey (Horowitz et al. 2022). To match the measurement of overdensity above, we simply smoothed the δ_F^{WF} field with a Gaussian kernel of 7.5 cMpc / h and evaluated δ_F at the position of the protocluster, which was used to compare with the δ_F matter overdensity. In addition, Wiener filtering under irregular sightline sampling can lead to biased reconstructions, δ_F , compared to the underlying truth (see A). We corrected the bias by introducing a rescaling factor for the δ_F^{WF} values of the CLAMATO×COSTCOprotoclusters, calibrated from simulated mock sightlines.

2.2 Simulations

In order to explore a wide range of halo masses, larger simulation boxes are generally desired. However, this typically requires a trade-off between the simulation scale and the resolution given finite computational resources. In our work, we aim to achieve adequate resolution while retaining the ability to study massive halos $(M_{\text{halo}} > 10^{14} h^{-1} M_{\odot} \text{ at } z = 0)$ when picking the runs in each simulation suite. We, therefore, use the large volume available in the SIMBA suite of cosmological hydrodynamical simulation, i.e. the $L = 100 h^{-1}$ cMpc box. We also study The Three Hundred, a series of zoom-in simulations that focus on the evolution of the most massive galaxy clusters at z = 0. These simulations have been run with several different feedback prescriptions. We introduce the simulation suites below with a focus on their jet feedback implementation and summarize them in Table 2. Due to the limited snapshots available in The Three Hundred, we study the property of massive protoclusters with snapshots at z = 2.5, which correspond to the highest redshift in the CLAMATO volume. The choice of snapshot redshift can be justified for the following reasons. Firstly, the median redshift of CLAMATO×COSTCO protoclusters is z = 2.444 (see Table 1), therefore adopting z = 2.5 is nominally the closest snapshot. Secondly, most clusters in The Three Hundred sample have larger final masses (> $10^{15}h^{-1}M_{\odot}$) than CLAMATO×COSTCO sample, thus a slightly higher redshift for the simulated sample facilitates a better match with the evolutionary stage of the observed protoclusters.

2.2.1 SIMBA

The SIMBA simulation (Davé et al. 2019) is a cosmological simulation suite based on a forked version of the Gizmo (Hopkins 2015) Gravity+hydrodynamics solver. The meshless-finite-mass (MFM) scheme in Gizmo gets rid of artificial viscosity in its hydrodynamic implementation, which handles shocks in a more precise and realistic way. The SIMBA simulation includes a variety of input physics. The radiative cooling and photo-ionisation heating are implemented using Grackle-3.1 (Smith et al. 2017) with an on-the-fly, and selfconsistent self-shielding treatment (Rahmati et al. 2013). SIMBA adopts the ionizing background in Haardt & Madau (2012) (HM12), which is further modified to account for self-shielding. The star formation formalism is similar to its precursor. MUFASA (Davé et al. 2016). The star formation rate (SFR) is calculated with an H_2 -based Schmidt (1959) law, where the SFR is proportional to the H_2 density and the inverse of dynamic time. SIMBA incorporates the stellar feedback from Type Ia & Type II Supernovae (SNe) and Asymptotic Giant Branch (AGB) stars. The SIMBA applied the decoupled two-phase winds for stellar feedback, of which the effect is aligned with high-resolution FIRE simulation. (Feedback In Realistic Environments, Hopkins et al. 2014)

The major improvement in SIMBA sub-grid models relative to MUFASA is the black hole physics. For the black hole accretion, SIMBA employs a combination of Bondi-Hoyle-Lyttleton accretion Bondi (1952) (from hot gas) and Torque-limited accretion Hopkins & Quataert (2011) (from cold gas). The AGN feedback is modelled in a two-phase approach, featuring criteria on the black hole mass $M_{\rm BH}$ and Eddington ratio $f_{\rm Edd}$. The "radiative" mode is activated for the black holes in high accretion state ($f_{Edd} > 0.2$) or with low mass $(M_{\rm BH} < 10^{7.5} M_{\odot})$, in which the black holes exert kinetic kick on surrounding gas to create "AGN winds" with a speed of $\sim 10^3$ km/s. For more massive black holes with lower accretion rate, the feedback enters "jet" mode, where the gas at black hole vicinity is heated to $\gtrsim 10^7$ K and launched with a speed of ~ 7000 km/s. The crucial feature of SIMBA's AGN feedback arises from the directionality of momentum ejection. For both wind and jet feedback, the ejected gas launches from the direction perpendicular to the inner disc around the SMBH with an opening angle of zero. Given the high velocity of the jet feedback, it leads to a highly collimated bipolar outflow, which has an impact on the scale of observed radio lobes. The authors argue the highly collimated implementation of feedback is later alleviated by other processes on longer time scales, such as the precession of the inner disk and the interaction of outflow and ambient gas. For more detail, we refer the readers to the introductory paper of SIMBA (Davé et al. 2019).

SIMBA has simulation boxes with settings different in different box sizes and resolutions publicly available. In this study, We adopt the flagship run (hereafter SIMBA-100) with the box size of 100 cMpc/h and 2×1024^3 particles to increase the volume and hence halo mass coverage compared with the 50 h^{-1} cMpc versions.

2.2.2 The THREE HUNDRED

The Three Hundred project (Cui et al. 2018, 2022) is a set of re-simulations of 324 large galaxy clusters. These clusters were first selected from the 1 cGpc/h MDPL2 dark-matter-only simulation (Klypin et al. 2016) based on their halo mass at z = 0 ($M_{h,z=0} > 6.42 \times 10^{14} M_{\odot}$). A spherical volume with a radius r = 15 cMpc/h was then selected as the re-simulation region. The ICs were generated by the GINNUNGAGAP code with the re-simulation region split into gas and dark matter particles, and the outer regions are re-sampled using low-resolution particles to save the computation cost. The Three Hundred resimulation set provides a mass-complete sample of the extremely massive halos with flexibility in baryon model prescriptions. Our study includes the runs with GadgetX, GadgetMUSIC and GIZMO-SIMBA models for all 324 clusters.

The detail of three prescriptions in The Three Hundred is listed as follows.

• GadgetMUSIC (hereafter 300-GadgetMUSIC): This prescription is based on Sembolini et al. (2012), running with GADGET-3 Tree-PM code, an updated version of GADGET-2 (Springel 2005) The classic entropy-conserving SPH formulation with a 40 neighbour M3 interpolation kernel is used in the hydrodynamic solver of 300-GadgetMUSIC. It adopts a metal-independent approach for radiative cooling and a homogeneous UV background (UVB) by Haardt & Madau (2001) (HM01) for photo-ionisation heating. On star formation, it follows the hybrid multi-phase model in Springel & Hernquist (2003) with the Salpeter (1955) initial mass function (IMF). The kinetic stellar feedback and thermal stellar feedback in 300-GadgetMUSIC are realized based on Springel & Hernquist (2003) and the 2-phase model in Yepes et al. (1997), respectively. There is neither black hole accretion nor black hole feedback implemented in 300-GadgetMUSIC.

• GadgetX (hereafter 300-GadgetX): This prescription has a few differences compared with 300-GadgetMUSIC. It uses an updated SPH scheme (Beck et al. 2015) with improvement in artificial thermal diffusion, time-dependent artificial viscosity, high-order Wendland C4 interpolating kernel and wake-up scheme. On the gas heating and cooling, 300-GadgetX adopts Haardt & Madau (1996) (HM96) UVB and a metal-dependent cooling calculation Wiersma et al. (2009). It models star formation using Tornatore et al. (2007) and Chabrier (2003) IMF. 300-GadgetX also implemented kinetic stellar feedback following Springel & Hernquist (2003). Contrary to 300-GadgetMUSIC, 300-GadgetX suite has a black hole physics implementation by Steinborn et al. (2015), which includes a multi-phase gas accretion and thermal AGN feedback.

• GIZMO-SIMBA (hereafter 300-SIMBA): This prescription adopted a slightly modified model based on the SIMBA cosmological runs. Because the resolution of The Three Hundred is downgraded compared to SIMBA-100, Cui et al. (2022) re-calibrated the feedback model based on a series of criteria related to stellar mass and halo mass in their Section 3.2. The modification is mainly motivated by the deficit of star formation in satellite galaxies. The star formation efficiency was then tuned higher to alleviate the deficit, which led to an overproduction of stars in central galaxies. In turn, the jet feedback was tuned more powerful (with a max speed of ~ 15000 km/s) to regulate stellar mass in the central galaxies. As a result, the jets in 300-SIMBA are the strongest among the simulation suites in this study, which results in a relatively flat gas density profile at z=0 (Li et al. 2023).

Apart from the snapshot at z = 2.5, we also use the output of halo

finder AHF (Knollmann & Knebe 2009) to determine the position of the most massive halos in each re-simulation.

2.3 Mock Lyman-alpha Skewers

As all the simulations used in this study utilized GADGET as their backbone, we use a light-weighted Python package pygad to handle the simulation output. The package integrates the modules for reading simulation data with automatically inferred units, producing maps of quantities with the given SPH kernel, and generating the Lyman- α optical depth. When generating the Lyman- α skewers, the package will use the cosmology defined in the simulation output (see Table 2). The cosmologies adopted in simulations have subtle percent-level differences from the one used for the observational data reduction (Horowitz et al. 2022; Ata et al. 2022). In this paper, we are aiming at a largely qualitative comparison, so we do not consider these differences to be important. Future analyses should, however, take careful account of the assumed cosmology.

In addition, the cosmological simulations suites adopted in this study adopted different empirical UVBs, which may cause inconsistencies between the simulation and observed Lyman- α mean flux. To facilitate a fair comparison between simulations and observation, swe calibrated the transmission flux in simulations following the approach in Christiansen et al. (2020). The details can be found in Appendix B.

2.4 Simulation Observables

For the simulations, we first identified the positions of massive halos $(M_h > 10^{14} M_{\odot})$ at present day) in SIMBA-100 and the most massive halo in each of the The Three Hundred zoom-in simulation at z = 2.5, then calculated the same Lyman- α forest and mass proxies as for CLAMATO×COSTCO protoclusters: δ_m and δ_F . This involved computing the gridded matter density and Lyman- α transmission for each zoom-in simulation snapshot using pygad. We then applied the same smoothing kernels as described in 2.1, and finally evaluated the value at the position of corresponding halos. Some of the central halos in The Three Hundred were at the edge of the simulation zoom-in regions and were not properly simulated at full resolution, so we removed these halos from our subsequent analysis.

3 RESULTS

Figure 1 illustrates the distribution of gas particles on the temperature-density phase diagram. As a "baseline" run for this study, SIMBA-100 reproduces the power-law temperature-density relation in the diffuse cold gas regime, and shows a population of WHIM gas on $T > 10^5$ K. All The Three Hundred phase diagrams exhibit a more notable WHIM component since The Three Hundred runs are zoom-in simulations around extremely massive regions rather than a regular cosmological volume used in SIMBA-100. Among these phase diagrams, the WHIM fraction of 300-SIMBA run exceeds 300-GadgetX run, and 300-GadgetX outmatches 300-GadgetMUSIC run, which reflects the latter has relatively weak feedback.

In Figure 2 we display the projected matter density, gas temperature, and Lyman- α transmission maps of The Three Hundred cluster #0001. The matter density distribution is almost identical among the different feedback prescriptions, which supports the idea that even strong feedback does not significantly alter the overall matter distribution (Sunseri et al. 2023). The gas temperature maps, however, show distinct differences. The 300-SIMBA AGN jet-feedback runs

Simulation	Box size (cMpc/h)	$\text{Cosmology}\left(h,\sigma_8,\Omega_m,\Omega_b\right)$	Mass resolution $(h^{-1}M_{\odot})$	Feedback model
SIMBA-100	100	(0.68, 0.82, 0.3, 0.048)	6.51×10^{7}	SIMBA full physics
300-SIMBA	zoom-in	(0.678, 0.823, 0.307, 0.048)	1.27×10^{9}	SIMBA full physics
300-GadgetX	zoom-in	(0.678, 0.823, 0.307, 0.048)	1.27×10^{9}	Stellar & AGN thermal feedback
300-GadgetMUSIC	zoom-in	(0.678, 0.823, 0.307, 0.048)	1.27×10^{9}	Stellar feedback

Table 2. Hydrodynamical simulations used in this work. We specify the alias, box size, cosmology, resolution and feedback model in each run.

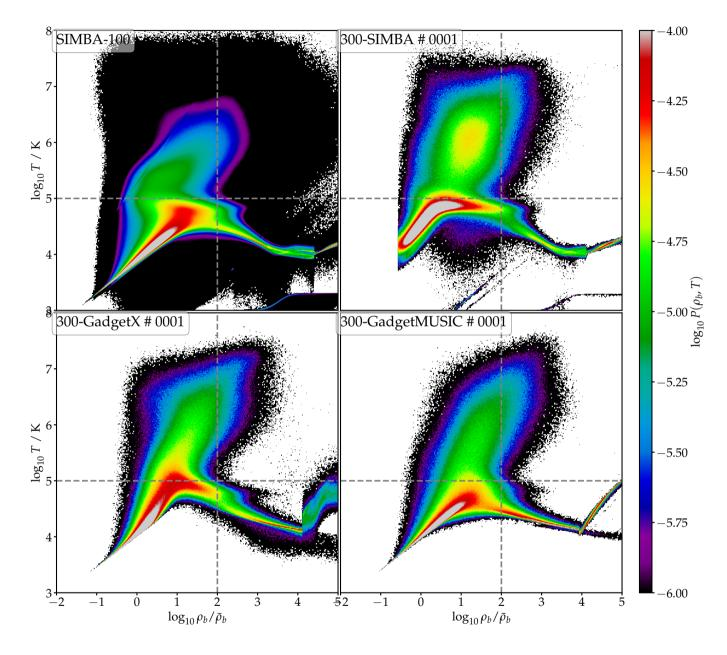


Figure 1. The mass-weighted temperature-density relation for SIMBA-100 (upper left) and three feedback prescriptions (rest panels) on The Three Hundred cluster #0001 at z = 2.5. In each panel, the vertical grey dash line represents $\log_{10} \rho_b / \bar{\rho}_b = 2$ while the horizontal line is $T = 10^5$ K. The two dash lines divide the $\rho - T$ phase space into diffused cold gas (lower left), warm-hot intergalactic medium (WHIM, upper left), hot halo gas (upper right) and condensed gas (lower right). Among the Three Hundred runs, the fraction of the WHIM component in each panel reflects the strength of feedback.

show the highest overall IGM temperature in The Three Hundred, which is centered on hot (> 10^7 K) bubbles at the nodes of the cosmic web and elevated gas temperature (~ 10^5 K) that extends over several Megaparsecs into regions with milder overdensity. As a result, the Lyman- α forest absorption is almost completely suppressed in this

300-SIMBA protocluster (top-right panel of 2), and the protocluster appears as a roughly mean-density region when viewed through the Lyman- α forest. A search for protoclusters using only Lyman- α forest data (for example, Stark et al. 2015; Lee et al. 2016; Cai et al. 2016) would probably miss protoclusters like this.

Hot bubbles are also seen in the 300-GadgetX thermal AGN run, but they do not extend into underdensities and the gas temperature in those regions remain cool (~ 10^4 K). As a result, these regions exhibit some Ly α forest absorption such that the 300-GadgetX case is not as transparent as in 300-SIMBA.

In the 300-GadgetMUSIC runs, high temperature gas is seen only in the direct vicinity of filaments within ≤ 1 Mpc from galaxies, and the Lyman- α transmission value is therefore the lowest among the different feedback prescriptions of The Three Hundred. The Lyman- α absorption of this protocluster is clearly evident and would be easily detected in a search of the Ly- α forest.

Figure 3 shows the smoothed Lyman- α forest transmission, δ_F , plotted against the correspondingly smoothed matter overdensity, δ_m , measured for the ensemble of simulated protoclusters at z =2.5. We find a correlation between the two quantities within the individual simulation suites: δ_F generally decreases when a halo has higher δ_m . The 300-SIMBA suite has the highest overall Lyman- α transmission among The Three Hundred runs, while the δ_F value of 300-GadgetX protoclusters shows an offset of $\Delta \delta_F \sim -0.1$, i.e. more Lyman- α opacity. The 300-GadgetMUSIC suite exhibits the least transparent Lyman- α forest, which is probably due to the lack of AGN feedback in its feedback prescription. For SIMBA-100, we show the matter-transmission relationship based on the fluctuating Gunn-Peterson relationship over the entire box as the black dashed line in Figure 3. In addition, we generate pygad Lyman- α skewers from the simulated HI gas density and show the skewer-based mattertransmission relationship over the entire box as a grey-scale contour. The corresponding values centred on individual protoclusters within SIMBA-100 are also indicated separately as purple points. The FGPA of SIMBA-100 appears to flatten out in δ_F with increasing δ_m , but interestingly the points in 300-GadgetMUSIC seem to continue following the FGPA relation traced out by the lower-density SIMBA-100 points. This is in qualitative agreement with Viel et al. (2013b), who argued that stellar feedback does not have a significant effect on the power spectrum (i.e. fluctuations) of the Lyman- α forest.

The most massive halos in the SIMBA-100 box are generally not as massive as those in The Three Hundred, but they do not appear to follow a continuous relationship with those in 300-SIMBA. This is suspicious as one would expect the halos in SIMBA-100 to have similar properties as halos in 300-SIMBA due to the similar feedback prescriptions; we believe this to be due to the coarser resolution and the somewhat strengthened feedback 300-SIMBA, which we will discuss further in Section 4. The data point for COSTCO-I closest to the trend of 300-SIMBA simulations: its overdensity is comparable with the less massive halos in The Three Hundred, while its transmission falls in the range of δ_F of 300-SIMBA.

We have also overplotted in Figure 3 the measured δ_F from the CLAMATO Wiener-filtered maps and the δ_m derived from the COSTCO constrained simulations, for the observed protoclusters listed in Table 1. The error bars were estimated from the ensemble of posterior realizations in the COSTCO simulation suite.

The δ_m values of the observed CLAMATO×COSTCO protoclusters are generally $\delta_m > 1$ as expected for overdensities, although those for Hyperion 3 and Hyperion 5 are only mildly overdense. This is not in contradiction with their identification as protoclusters, because protoclusters are often only mildly overdense over scales of multiple Megaparsecs (Chiang et al. 2013). Hyperion 3 and Hyperion 5 are components of the Hyperion proto-supercluster (Cucciati et al. 2018), which was shown by Ata et al. (2022) to be the progenitor of an eventual $L \sim 100$ Mpc long filamentary supercluster with a total mass of $M_{h,z=0} \approx 2.5 \times 10^{15} h^{-1} M_{\odot}$. However, when compared with SIMBA simulation, these two protoclusters fall slightly below the FGPA δ_m - δ_F relationship, i.e., they are more Lyman- α opaque than expected. However, this discrepancy is at the $\sim 1-2\sigma$ level and is likely due to random scatter caused by observational uncertainties.

On the other hand, one sees clear deviations from SIMBA-100 FGPA in the other CLAMATO×COSTCO structures. The majority of the protoclusters (COSTCO-III, ZFIRE, Hyperions 1 and 4) overlaps with the δ_m - δ_F points from the 300-GadgetX cluster simulations, which incorporates the effect of thermal AGN feedback. It indicates a clear departure from the global FGPA-like power-law relationship for these protoclusters, in that the amount of observed Lyman- α absorption is not commensurate with the matter overdensity traced by the COSMOS galaxies.

COSTCO-I exhibits an even more significant departure from the FGPA relationship, with a slightly positive δ_F value more usually indicative of underdensities. Its δ_m - δ_F relationship does not appear consistent with those of the 300-GadgetX protoclusters, and lies among those of the 300-SIMBA simulations where AGN jet feedback has been implemented.

4 DISCUSSION

4.1 Gravitational Collapse as the Origin of Protocluster Heating?

In this work, we made a comparison of the large-scale Lyman- α forest transmission of several galaxy protoclusters observed within the COSMOS field (Horowitz et al. 2022; Ata et al. 2022) with several hydrodynamical simulation suites that have varied galaxy and AGN feedback prescriptions. In particular, we aimed to investigate the anomalously low amount of absorption seen in the COSTCO-I protocluster at *z*=2.30 (Dong et al. 2023).

Interestingly, the different feedback prescriptions lead to clearly distinct Lyman- α transmission values δ_F in the simulated protoclusters, especially if the controlling variable of underlying matter overdensity δ_m is taken into account. This indicates that measuring the FGPA-like relationship between Lyman- α flux and matter overdensity within galaxy protoclusters can be a sensitive probe of galaxy feedback. In a previous paper, Kooistra et al. (2022b) showed that hydrodynamical simulations with different feedback distributions exhibit different effective slopes in their global $\delta_F - \delta_m$ relationships, but this is a subtle effect that would probably require next-generation telescopes with ~ 30m diameter apertures to obtain sufficient signal to beat down the observational uncertainties. The results of Figure 3, on the other hand, suggests that focusing on galaxy protoclusters could provide clearer constraints on the feedback mechanisms.

Only two of the observed protoclusters within the CLAMATO×COSTCO volume appear to follow the global power-law FGPA relationship, while most of the protoclusters exhibit clear deviations from FGPA. The majority of our protoclusters appear to follow the $\delta_F - \delta_m$ relationship traced by the 300-GadgetX simulations, which incorporate the effect of AGN thermal X-ray feedback. The COSTCO-I protocluster, on the other hand, exhibits an even more extreme deviation from the FGPA, which places it within the relationship traced by the AGN jet-feedback model of the 300-SIMBA runs. Indeed, COSTCO-I is at a ~ 5σ discrepancy with the simulated 300-GadgetMUSIC protoclusters, which model only stellar/supernova feedback as well as the generic hydrodynamical effect of gravitational shock-heating.

In Dong et al. (2023), we discussed the possibility that the transparent Lyman- α forest of COSTCO-I might simply be due to shock-heating of the cosmic web driven by nonlinear gravitational collapse

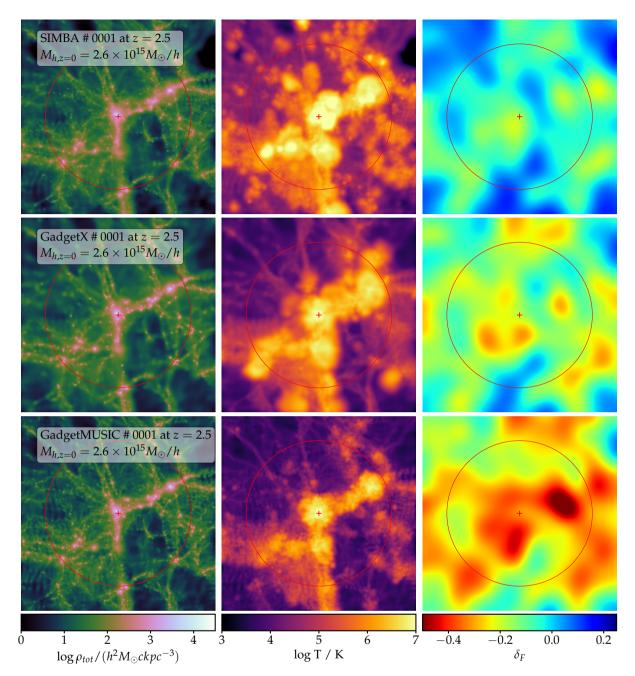


Figure 2. $20 \times 20 \times 2$ cMpc/h slice of The Three Hundred # 0001. The left column shows matter density maps, the middle panels are the gas temperature maps, and the right panel are the maps of Lyman- α transmission fluctuation δ_F . The δ_F map is smoothed with a Gaussian kernel with R = 1 cMpc/h. From top to bottom, the maps are from GIZMO-SIMBA, GadgetX and GadgetMUSIC prescriptions, respectively. The centres of halos are marked with red plus signs; the red circles illustrate the 7.5 cMpc/h scale used in Section 2.1 and Section 2.4. The jet feedback of the 300-SIMBA run significantly heats up the surrounding IGM, leading to a high overall Lyman- α transmission even with the massive galaxy protocluster overdensity.

within the overdense protocluster region. Given that stellar feedback appears to have only a minor effect on the FGPA-like photo-ionisation equilibrium of the Lyman- α forest in the 300-GadgetMUSIC protoclusters (Viel et al. 2013a), the 300-GadgetMUSIC protoclusters set an upper limit to the impact of gravitational shock heating in protoclusters at this redshift. While there is a possibility that The Three Hundred has not fully converged for the Lyman- α forest (see Appendix C, also the discussion on simulation resolution in Bourne et al. 2015), the clear deviations from FGPA in the majority of the observed protoclusters suggest that effects beyond simple gravitational collapse are likely at play. Upcoming datasets from The Three Hundred with higher resolutions (Cui et al., in prep.) would help to distinguish the effect of the unresolved baryon process in the case. The fact also appears to be true for the COSTCO-III, Hyperion 1, Hyperion 4, and ZFIRE protoclusters: although their δ_F are not as high as COSTCO-I, they appear to deviate clearly from the adiabatic δ_m - δ_F relationship. Even for the most massive simulated protocluster progenitors ($M_{h,z=0} > 10^{15} M_{\odot}$) in the weak feedback model of 300-GadgetMUSIC, the Megaparsec-scale overdensities have not yet collapsed sufficiently at Cosmic Noon to drive enough

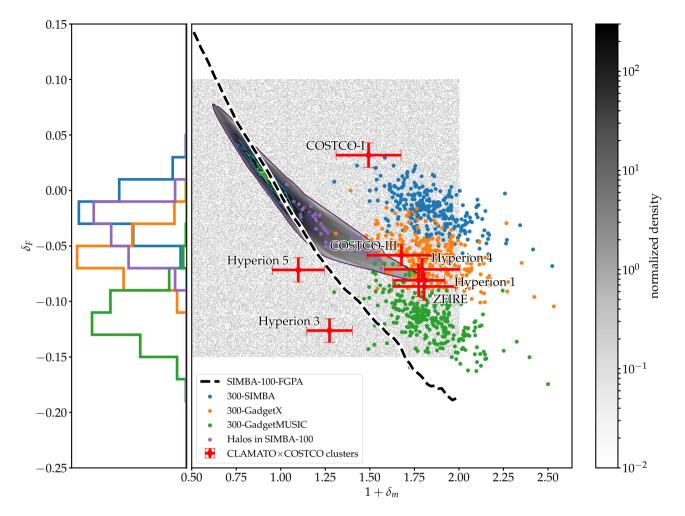


Figure 3. The relation between δ_m and δ_F in simulations as well as data. The scatter plots with blue, orange and green dots are measured from 300-SIMBA, 300-GadgetX, and 300-GadgetMUSIC, respectively. The black dashed line depicts the FGPA relationship (equation 1) in SIMBA-100, where $\beta = 1.6$. The shadow region and contours show the global relation of the two quantities in SIMBA-100 simulation box, where the purple points are the values of massive halos in SIMBA-100. The red points with error bars are the measurements from the CLAMATO×COSTCO protocluster. The left histogram shows the distribution of δ_F measured from massive protoclusters in our simulation samples, with the same color code as in the right panel. Most of the CLAMATO×COSTCO protoclusters appear to be deviating from the standard transmission-density relationship, while COSTCO-I shows a good match with the 300-SIMBA protoclusters that are implemented with jet feedback.

gravitational shock heating to suppress the Lyman- α forest signal to the level seen in the majority of the CLAMATO×COSTCO protoclusters. This should also true for lower-mass, COSTCO-I-like halos $M_{h,z=0} = (4.6 \pm 2.2) \times 10^{14} h^{-1} M_{\odot}$, as they are even further from virialization.

In the literature, the importance of gravitational heating has mostly been discussed in the context of star formation quenching in galaxies. The pioneering work by Dekel & Birnboim (2006) suggests that the occurrence of gravitational shocks leads to the bimodality of galaxies, as the gravitational shocks shut down the continuous gas supply via cold streams. However, such a scenario is largely restricted by the redshift evolution of halo mass and shock heating mass (c.f., Figure 7 of Dekel & Birnboim 2006), limiting the effect of gravitational shocks to z < 2 galaxies. More recent works, for example, Liu & Cen (2017); Zhu & Feng (2017), also set the scope of such shock-heatinginduced quenching to z < 2. In addition to the redshift restriction of gravitational-induced shocks, the shock radii of these $z \sim 2.5$ halos also suggest that the shock scenario is not preferable. As a rough estimation, the most massive halo in the z = 2.5 snapshot of SIMBA- 100 has a total mass of $8.53 \times 10^{13} M_{\odot}/h$, which translates into $r_{200c} = 946 \text{ ckpc/h}$. The central galaxy group in COSTCO-I ($M_h \approx 6 \times 10^{13} h^{-1} M_{\odot}$; Dong et al. 2023) has a similar halo mass, thus the extent of the central core halo spans a significantly smaller region than the observed scale of enhanced Lyman- α transparency in COSTCO-I, which is a few comoving Megaparsecs. These scales would need to encompass the filamentary structures within the protocluster region, which are at lower densities than halos and therefore expected to collapse and shock-heat later at $z \sim 1$ (for example, Martizzi et al. 2019).

4.2 Can AGN jet feedback explain COSTCO-I?

Among the feedback prescriptions implemented in The Three Hundred, we find that the 300-SIMBA AGN jet feedback model yields the best match with the observed Lyman- α transmission of COSTCO-I. We also find a discrepancy between 300-SIMBA zoom-in runs and the SIMBA-100 cosmological volume, which ostensibly have similar feedback prescriptions.

The massive cluster environment and the modified parameters from the original SIMBA model to 300-SIMBA contribute to the difference in transmission, but the simulation resolution might also be an issue. In Appendix C we compare the SIMBA-100 run with two additional tests with the 300-SIMBA prescription. We find that the stronger jet feedback gives rise to the WHIM gas with $T \sim 10^7$ K by z = 2.5, whereas the downgraded resolution changes the power-law $\rho - T$ relation in the diffuse cold gas regime. As stated in Section 4.1, the fact suggests that the 300-SIMBA runs have yet to reach resolution convergence, but this will not undermine the robustness of comparison between the different models implemented for The Three Hundred, nor does it affect our discovery that the majority of our observed protoclusters are in disagreement with FGPA. Understanding the impact of resolution better necessitates zoom-in simulation suites with improved resolution (for example, TNG-Cluster; Nelson et al. 2023).

We conclude that extreme transmission in the 300-SIMBA sample stems from the collective effect of a massive cluster environment, stronger feedback and low resolution, thus it is premature to claim that this particular AGN jet feedback model is necessarily an accurate depiction of the Lyman- α forest observed in COSTCO-I. Nevertheless, 300-SIMBA results are still useful for qualitative investigations into mechanisms that might facilitate large-scale heating of the IGM. In particular, it confirms the highly-collimated jet feedback can boost the large-scale heating of surrounding gas, and make massive protoclusters transparent in the Ly α forest. This is broadly consistent with results from previous works on the effect of the different feedback prescriptions in the SIMBA suite of simulations on the distribution and thermal state of gas in the IGM and CGM (Bradley et al. 2022; Sorini et al. 2022; Khrykin et al. 2024; Yang et al. 2024).

Within the next few years, the IGM tomography component of the Subaru Prime Focus Spectrograph (PFS, Takada et al. 2014; Greene et al. 2022) will discover ≥ 100 galaxy protoclusters at 2.2 < z < 2.7 to enable a statistical sample to compare with the hydrodynamical feedback models. By then, we aim to have resolved suites of simulations to compare with the observations.

5 SUMMARY AND CONCLUSIONS

In this paper, we examined the effect of various galaxy and AGN feedback mechanisms on the large-scale (~Mpc) Lyman- α forest transmission of galaxy protoclusters at Cosmic Noon (z = 2.5). This was motivated by the recent observational discovery of a z = 2.30 galaxy protocluster, dubbed COSTCO-I (Dong et al. 2023), which exhibits excess Lyman- α transmission (i.e. too little absorption) given the significant matter overdensity that it represents.

In addition to the $100 h^{-1}$ cMpc SIMBA-100 cosmological hydrodynamical simulation that features multiple stellar- and AGN-feedback mechanisms, we also analyzed a sample of cluster zoom-in simulations from The Three Hundred suite, in which each cluster was also simulated with three different feedback prescriptions (stellar feedback, AGN thermal feedback, and AGN jet feedback). We focused on the redshift snapshot at z = 2.50 when most of the cluster sample from The Three Hundred suite covers a range of cluster masses up to $3 \times 10^{15} M_{\odot}/h$ at z = 0, providing a good statistical sample to study COSTCO-I.

The observable we focused on was the smoothed Lyman- α transmission, δ_F , as a function of the similarly-smoothed underlying matter overdensity δ_m . While these quantities can be straightforwardly calculated in the simulations, on the observational side we can do

direct comparisons thanks to the combination of the 3D Lyman- α forest tomographic maps from the CLAMATO survey, as well as the COSTCO constrained simulations covering the same volume, that were based on the observed spectroscopic galaxy distribution in the COSMOS field.

We summarize our findings as follows:

• When averaged over apertures of several Megaparsecs around individual galaxy protoclusters, we find clear differences in the Ly α transmission depending on the feedback model. There is a weak dependence of Ly α transmission on the underlying matter density, but the different feedback models studied here all occupy distinct populations in the matter density-transmission ($\delta_m - \delta_F$) plane. This establishes that the Lyman- α forest around protoclusters is a potentially powerful probe of feedback mechanisms at Cosmic Noon ($z \sim 2-3$).

• From the $\delta_m - \delta_F$ relation for several of the observed CLAMATO×COSTCO protoclusters, we find deviations from the global power-law relationship that is expected to hold for the photoionised IGM at these epochs, i.e. there is a deficit of Lyman- α absorption in these structures. These protoclusters are in marginal disagreement with the simulated protoclusters that incorporate stellar feedback only (300-GadgetMUSIC model). Since this model also sets an upper limit on the effect of shock heating from gravitational collapse, we argue that processes beyond gravitational shock-heating or stellar feedback are possibly at play in enhancing the transparency of the Ly α forest seen in these protoclusters.

• The COSTCO-I protocluster, in particular, exhibits an even stronger deviation (~ 5σ) from the FGPA relationship and 300-GadgetMUSIC. At face value, COSTCO-I is best matched to the protocluster population simulated with the AGN jet feedback model (300-SIMBA). However, lower-mass protoclusters in the SIMBA-100 cosmological hydrodynamical box, which nominally has a similar feedback model, do not form a continuous relation with the 300-SIMBA population in the $\delta_m - \delta_F$ plane. This is probably due to the large-scale extreme environment within the 300-SIMBA regions even in early times, but there is a possibility that The Three Hundred is not fully converged concerning the Lyman- α forest. Future analyses will need to be careful to ensure simulation convergence.

Strong AGN feedback in galaxy protoclusters has potential implications toward the use of the Lyman- α forest as a cosmological probe. Cosmological analyses of the Lyman- α forest power spectrum typically make the implicit assumption that the IGM at Cosmic Noon follows the FGPA, which stellar feedback largely does not perturb (Viel et al. 2013b). Galaxy protoclusters represent regions of the Universe with the strongest density fluctuations at the $z \ge 2$ epoch, therefore widespread AGN feedback in these structures could potentially smooth out the corresponding fluctuations that manifest into the Lyman- α forest. While Chabanier et al. (2020) analyzed the effect of AGN jet feedback on the 1D Lyman- α forest power spectrum in the context of the HorizonAGN simulations, they did not check the specific case of galaxy protoclusters. It is therefore unclear whether their AGN model would reproduce the protocluster effects seen in this paper. A recent paper by Rogers & Poulin (2023) found an anomalous small-scale suppression in the Lyman- α forest power spectrum in tension with Planck, but our findings indicate that the effect of AGN feedback needs to be taken into account in such analyses.

In the near future, larger samples of Cosmic Noon galaxy protoclusters, such as those to be observed by the Subaru PFS Galaxy Evolution survey, in combination with converged hydrodynamical simulations, will provide strong constraints on the AGN feedback mechanisms at play in galaxy protoclusters.

ACKNOWLEDGEMENTS

The authors thank the anonymous reviewer for the constructive feedback helping enhance the quality of this paper. The authors also thank Drew Newman for useful discussions on the correction of Wiener-filter effects in the observational data. Kavli IPMU is supported by World Premier International Research Center Initiative (WPI), MEXT, Japan. This work was performed in part at the Center for Data-Driven Discovery, Kavli IPMU (WPI). This research was supported by Forefront Physics and Mathematics Program to Drive Transformation (FoPM), a World-leading Innovative Graduate Study (WINGS) Program, the University of Tokyo. KGL acknowledges support from JSPS Kakenhi grant Nos. JP18H05868 and JP19K 14755. WC is supported by the STFC AGP Grant ST/V000594/1, the Atracción de Talento Contract no. 2020-T1/TIC-19882 granted by the Comunidad de Madrid in Spain and the science research grants from the China Manned Space Project. He also thanks the Ministerio de Ciencia e Innovación (Spain) for financial support under Project grant PID2021-122603NB-C21, ERC: HORIZON-TMA-MSCA-SE for supporting the LACEGAL-III project with grant number 101086388, and the science research grants from the China Manned Space Project with No. CMS-CSST-2021-A01, and CMS-CSST-2021-A03..

This work has been made possible by the 'The Three Hundred' collaboration.¹ The 300 simulations were performed at the MareNostrum Supercomputer of the BSC-CNS through The Red Española de Supercomputación grants (AECT-2022-3-0027, AECT-2023-1-0013), and at the DIaL – DiRAC machines at the University of Leicester through the RAC15 grant: Seedcorn/ACTP317. For the purpose of open access, the author has applied a Creative Commons Attribution (CC BY) licence to any Author Accepted Manuscript version arising from this submission.

DATA AVAILABILITY

The results shown in this work use data from The Three Hundred galaxy clusters sample. These data are available on request following the guidelines of The Three Hundred collaboration, at https://www.the300-project.org. The data specifically shown in this paper will be shared upon request to the authors. The SIMBA-100 cosmological simulation is publicly available at http://simba. roe.ac.uk/.

REFERENCES

- Appleby S., Davé R., Sorini D., Storey-Fisher K., Smith B., 2021, MNRAS, 507, 2383
- Ata M., Kitaura F.-S., Lee K.-G., Lemaux B. C., Kashino D., Cucciati O., Hernández-Sánchez M., Le Fèvre O., 2021, MNRAS, 500, 3194
- Ata M., Lee K.-G., Vecchia C. D., Kitaura F.-S., Cucciati O., Lemaux B. C., Kashino D., Müller T., 2022, Nature Astronomy, 6, 857
- Beck A. M., et al., 2015, Monthly Notices of the Royal Astronomical Society, 455, 2110
- Becker G. D., Hewett P. C., Worseck G., Prochaska J. X., 2013, MNRAS, 430, 2067

Bondi H., 1952, MNRAS, 112, 195

- Bourne M. A., Zubovas K., Nayakshin S., 2015, MNRAS, 453, 1829
- Bradley L., Davé R., Cui W., Smith B., Sorini D., 2022, arXiv e-prints, p. arXiv:2203.15055

¹ https://www.the300-project.org

- Burkhart B., Tillman M., Gurvich A. B., Bird S., Tonnesen S., Bryan G. L., Hernquist L., Somerville R. S., 2022, ApJ, 933, L46
- Cai Z., et al., 2016, ApJ, 833, 135
- Cai Z., et al., 2017, ApJ, 837, 71
- Casey C. M., et al., 2015, ApJ, 808, L33
- Cen R., Ostriker J. P., 2006, ApJ, 650, 560
- Chabanier S., Bournaud F., Dubois Y., Palanque-Delabrouille N., Yèche C., Armengaud E., Peirani S., Beckmann R., 2020, MNRAS, 495, 1825
- Chabrier G., 2003, PASP, 115, 763
- Chiang Y.-K., Overzier R., Gebhardt K., 2013, ApJ, 779, 127
- Chiang Y.-K., et al., 2015, ApJ, 808, 37
- Chiang Y.-K., Overzier R. A., Gebhardt K., Henriques B., 2017, ApJ, 844, L23
- Christiansen J. F., Davé R., Sorini D., Anglés-Alcázar D., 2020, MNRAS, 499, 2617
- Croft R. A. C., Weinberg D. H., Katz N., Hernquist L., 1998, ApJ, 495, 44
- Croft R. A. C., Weinberg D. H., Bolte M., Burles S., Hernquist L., Katz N., Kirkman D., Tytler D., 2002, ApJ, 581, 20
- Cucciati O., et al., 2018, A&A, 619, A49
- Cui W., et al., 2018, MNRAS, 480, 2898
- Cui W., Qiao J., Davé R., Knebe A., Peacock J. A., Yepes G., 2020, MNRAS, 497, 5220
- Cui W., et al., 2022, MNRAS, 514, 977
- Davé R., et al., 2001, ApJ, 552, 473
- Davé R., Thompson R., Hopkins P. F., 2016, MNRAS, 462, 3265
- Davé R., Anglés-Alcázar D., Narayanan D., Li Q., Rafieferantsoa M. H., Appleby S., 2019, MNRAS, 486, 2827
- Dekel A., Birnboim Y., 2006, MNRAS, 368, 2
- Diener C., et al., 2015, ApJ, 802, 31
- Dong C., Lee K.-G., Ata M., Horowitz B., Momose R., 2023, ApJ, 945, L28
- Emonts B. H. C., et al., 2023, Science, 379, 1323
- Greene J., Bezanson R., Ouchi M., Silverman J., the PFS Galaxy Evolution Working Group 2022, arXiv e-prints, p. arXiv:2206.14908
- Haardt F., Madau P., 1996, ApJ, 461, 20
- Haardt F., Madau P., 2001, in Neumann D. M., Tran J. T. V., eds, Clusters of Galaxies and the High Redshift Universe Observed in X-rays. p. 64 (arXiv:astro-ph/0106018), doi:10.48550/arXiv.astro-ph/0106018
- Haardt F., Madau P., 2012, ApJ, 746, 125
- Hiss H., Walther M., Hennawi J. F., Oñorbe J., O'Meara J. M., Rorai A., Lukić Z., 2018, ApJ, 865, 42
- Hopkins P. F., 2015, Monthly Notices of the Royal Astronomical Society, 450, 53
- Hopkins P. F., Quataert E., 2011, MNRAS, 415, 1027
- Hopkins P. F., Kereš D., Oñorbe J., Faucher-Giguère C.-A., Quataert E., Murray N., Bullock J. S., 2014, Monthly Notices of the Royal Astronomical Society, 445, 581
- Horowitz B., et al., 2022, ApJS, 263, 27
- Hui L., Gnedin N. Y., 1997, MNRAS, 292, 27
- Kereš D., Katz N., Weinberg D. H., Davé R., 2005, MNRAS, 363, 2
- Khaire V., Hu T., Hennawi J. F., Burchett J. N., Walther M., Davies F., 2023, arXiv e-prints, p. arXiv:2311.08470
- Khaire V., Hu T., Hennawi J. F., Walther M., Davies F., 2024, MNRAS, 527, 4545
- Khrykin I. S., Sorini D., Lee K.-G., Davé R., 2024, MNRAS, 529, 537
- Kikuta S., et al., 2019, PASJ, 71, L2
- Kitaura F.-S., Ata M., Rodríguez-Torres S. A., Hernández-Sánchez M., Balaguera-Antolínez A., Yepes G., 2020, Monthly Notices of the Royal Astronomical Society, 502, 3456
- Klypin A., Yepes G., Gottlöber S., Prada F., Heß S., 2016, Monthly Notices of the Royal Astronomical Society, 457, 4340
- Knollmann S. R., Knebe A., 2009, ApJS, 182, 608
- Kollmeier J. A., Weinberg D. H., Davé R., Katz N., 2003, ApJ, 594, 75
- Kollmeier J. A., Miralda-Escudé J., Cen R., Ostriker J. P., 2006, ApJ, 638, 52
- Kooistra R., Inoue S., Lee K.-G., Cen R., Yoshida N., 2022a, ApJ, 927, 53
- Kooistra R., Lee K.-G., Horowitz B., 2022b, ApJ, 938, 123
- Lee K.-G., Hennawi J. F., White M., Croft R. A. C., Ozbek M., 2014a, ApJ, 788, 49
- Lee K.-G., et al., 2014b, ApJ, 795, L12

- Lee K.-G., et al., 2015, ApJ, 799, 196
- Lee K.-G., et al., 2016, ApJ, 817, 160
- Lee K.-G., et al., 2018, ApJS, 237, 31
- Li Q., et al., 2023, MNRAS, 523, 1228
- Liu J., Cen R., 2017, arXiv e-prints, p. arXiv:1701.00866
- Lukić Z., Stark C. W., Nugent P., White M., Meiksin A. A., Almgren A., 2014, Monthly Notices of the Royal Astronomical Society, 446, 3697
- Maitra S., Mallik S., Srianand R., 2024, MNRAS,
- Mallik S., Srianand R., Maitra S., Gaikwad P., Khandai N., 2023, MNRAS, 523, 2296
- Martizzi D., et al., 2019, MNRAS, 486, 3766
- McQuinn M., Upton Sanderbeck P. R., 2016, MNRAS, 456, 47
- Meiksin A., Bolton J. S., Tittley E. R., 2015, MNRAS, 453, 899
- Meiksin A., Bolton J. S., Puchwein E., 2017, MNRAS,
- Miller J. S. A., Bolton J. S., Hatch N. A., 2021, MNRAS, 506, 6001
- Miller T. B., et al., 2022, ApJ, 941, L37
- Nagamine K., et al., 2021, ApJ, 914, 66
- Nelson D., Pillepich A., Ayromlou M., Lee W., Lehle K., Rohr E., Truong N., 2023, arXiv e-prints, p. arXiv:2311.06338
- Newman A. B., et al., 2020, ApJ, 891, 147
- Potter D., Stadel J., Teyssier R., 2017, Computational Astrophysics and Cosmology, 4, 2
- Qezlou M., Newman A. B., Rudie G. C., Bird S., 2022, ApJ, 930, 109
- Rahmati A., Pawlik A. H., Raičević M., Schaye J., 2013, MNRAS, 430, 2427
- Remus R.-S., Dolag K., Dannerbauer H., 2023, ApJ, 950, 191
- Rogers K. K., Poulin V., 2023, arXiv e-prints, p. arXiv:2311.16377
- Rorai A., Carswell R. F., Haehnelt M. G., Becker G. D., Bolton J. S., Murphy M. T., 2018, MNRAS, 474, 2871
- Salpeter E. E., 1955, ApJ, 121, 161
- Schmidt M., 1959, ApJ, 129, 243
- Schmidt T. M., Hennawi J. F., Worseck G., Davies F. B., Lukić Z., Oñorbe J., 2018, ApJ, 861, 122
- Sembolini F., Yepes G., De Petris M., Gottlöber S., Lamagna L., Comis B., 2012, Monthly Notices of the Royal Astronomical Society, 429, 323
- Smith B. D., et al., 2017, MNRAS, 466, 2217
- Sorini D., Oñorbe J., Hennawi J. F., Lukić Z., 2018, ApJ, 859, 125
- Sorini D., Davé R., Anglés-Alcázar D., 2020, MNRAS, 499, 2760
- Sorini D., Davé R., Cui W., Appleby S., 2022, MNRAS, 516, 883
- Spitler L. R., et al., 2012, ApJ, 748, L21
- Springel V., 2005, MNRAS, 364, 1105
- Springel V., Hernquist L., 2003, Monthly Notices of the Royal Astronomical Society, 339, 289
- Stark C. W., White M., Lee K.-G., Hennawi J. F., 2015, MNRAS, 453, 311
- Steinborn L. K., Dolag K., Hirschmann M., Prieto M. A., Remus R.-S., 2015, MNRAS, 448, 1504
- Sunseri J., Li Z., Liu J., 2023, Phys. Rev. D, 107, 023514
- Takada M., et al., 2014, PASJ, 66, R1
- Theuns T., Mo H. J., Schaye J., 2001, MNRAS, 321, 450
- Tillman M. T., et al., 2023a, AJ, 166, 228
- Tillman M. T., Burkhart B., Tonnesen S., Bird S., Bryan G. L., Anglés-Alcázar D., Davé R., Genel S., 2023b, ApJ, 945, L17
- Tornatore L., Borgani S., Dolag K., Matteucci F., 2007, Monthly Notices of the Royal Astronomical Society, 382, 1050
- Turner M. L., Schaye J., Crain R. A., Rudie G., Steidel C. C., Strom A., Theuns T., 2017, MNRAS, 471, 690
- Viel M., Becker G. D., Bolton J. S., Haehnelt M. G., 2013a, Phys. Rev. D, 88, 043502
- Viel M., Schaye J., Booth C. M., 2013b, MNRAS, 429, 1734
- Wang T., et al., 2016, ApJ, 828, 56
- Wiersma R. P. C., Schaye J., Smith B. D., 2009, Monthly Notices of the Royal Astronomical Society, 393, 99
- Yang T., Davé R., Cui W., Cai Y.-C., Peacock J. A., Sorini D., 2024, MNRAS, 527, 1612
- Yepes G., Kates R., Khokhlov A., Klypin A., 1997, Monthly Notices of the Royal Astronomical Society, 284, 235
- Yuan T., et al., 2014, ApJ, 795, L20
- Zhu W., Feng L.-L., 2017, ApJ, 847, 17

_	Simulation	UVB	neutral Hydrogen abundance	$\langle F \rangle_{\rm raw}$	$A_{\rm UVB}$
	SIMBA-100	HM12	1.48×10^{-2}	0.79	0.91
	300-GadgetMUSIC	HM01	5.97×10^{-3}	0.77	0.87
	300-GadgetX	HM96	3.14×10^{-3}	0.78	0.93
	300-SIMBA	HM12	4.20×10^{-3}	0.83	1.38

Table B1. A summary table on the UVB adopted, the global neutral Hydrogen abundance, un-calibrated mean Lyman- α flux and calibration factor in each simulation. The calibration factor $A_{\rm UVB}$ is the multiplier such that $\langle \exp(-A_{\rm UVB} \cdot \tau_{\rm raw}) \rangle = \langle F \rangle_{z=2.5,\rm obs} = 0.79$, where $\tau_{\rm raw}$ is the optical depth before the calibration.

APPENDIX A: CORRECTION FOR OBSERVATIONAL WIENER-FILTER EFFECTS

The Wiener filter - which was applied to the CLAMATO Lyman- α forest absorption data to create 3D flux maps — has a prior of reconstructed transmission fluctuation $\delta_F^{\text{rec}} = 0$ (i.e. the mean transmission) for voxels in the reconstruction field. This introduces a bias toward the mean flux value in regions without sufficient line-of-sight sampling. According to Figure 7 of Lee et al. (2014a), the Wiener filter will introduce a tilt to the relationship between reconstructed flux δ_{E}^{rec} and underlying smoothed matter density, in cases where the 'true' flux δ_E^{true} is known from numerical simulations. In this work, we correct this effect by fitting a relation between COSTCO-FGPA transmission data and the mock reconstruction result (see Dong et al. 2023) based on N-body simulations, assuming the same sightline sampling as in CLAMATO. To account for the effect of smoothing in this work, we applied the same smoothing scale 7.5 cMpc/h for the data. In Figure A1, we find applying a correction factor of 0.735 yields the best match between the reconstruction value and the underlying truth.

APPENDIX B: CALIBRATION OF LYMAN- α TRANSMISSION AT Z = 2.5 IN SIMULATIONS

According to Christiansen et al. (2020), for the optically thin case, $\tau \propto 1/\Gamma_{HI}$ is a good approximation. Practically, this implies that changing the UV background is effectively multiplying the HI optical depth by a calibration factor. This allows us to derive the factor $A_{\rm UVB}$ for each simulation and match the observation via rescaling the "raw" output of skewer generator.

For the SIMBA-100 simulation, we first obtained the "raw" Lyman- α optical depth τ_{raw} grid in SIMBA-100 with pygad, and then derived a calibration factor A_{UVB} such that $\langle A_{UVB} \cdot \tau_{raw} \rangle = \langle F \rangle_{z=2.5,obs} =$ 0.79, where the observational mean flux value is taken from (Becker et al. 2013).

The Three Hundred simulations are centered on highly overdense regions that are not expected to yield the mean flux $\langle F \rangle$ when averaging over their Ly α sightlines. Therefore, we run complementary cosmological simulations to carry out the $A_{\rm UVB}$ calibration. These complementary runs adopted the same cosmology, numerical resolution and feedback models as shown in 2. However, instead of zoom-in simulations of individual clusters, these complementary cosmological simulations are run with random initial conditions in a $(33 \text{ cMpc/h})^3$ cosmological box. The choice of IC avoided the extremely massive protoclusters in The Three Hundred sample, thus providing a better calibration.

We present the calibration factors together with other information related to the UVB in Table B1.

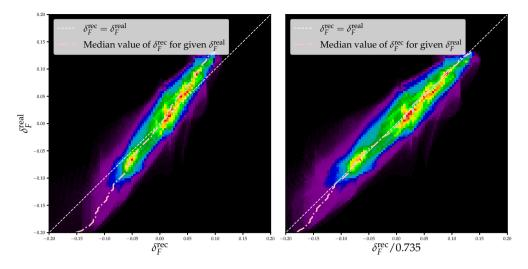


Figure A1. Left: the relation between the Wiener filter-reconstructed flux δ_F^{rec} and the underlying true value δ_F^{real} in one COSTCO-FGPA realization, smoothed with a 7.5 cMpc/h Gaussian kernel. Right: the same relation after applying a correction factor of 0.735 to the reconstructed values. After the correction, δ_F^{rec} and δ_F^{real} are in good agreement.

APPENDIX C: CONSISTENCY TEST BETWEEN SIMBA-100 AND 300-SIMBA

In this appendix, we show our observations on consistency between SIMBA-100 and 300-SIMBA. To achieve this, we run two test simulation boxes with randomly generated ICs (i.e., not in the environment of massive clusters) but keep the feedback prescription identical as in The Three Hundred. One simulation box has the identical resolution as SIMBA-100 and a box size of 25 cMpc/h, while another box has a degraded resolution as in The Three Hundred, and a box size of 33 cMpc/h.

Fig. C1 illustrates the mass-weighted temperature-density relation of gas in the simulation (TDR, e.g., Cen & Ostriker (2006), Martizzi et al. (2019)) in SIMBA-100 and two test runs at z = 2.5. For the connivance of discussion, we adopted the IGM phase classification of Lukić et al. (2014). The IGM gas is divided into four phases according to their temperature and density: diffuse cold gas (T < $10^5 K, \rho_b/\bar{\rho}_b < 100$, warm-hot intergalactic medium (WHIM, T $> 10^5 K, \rho_b/\bar{\rho}_b < 100$, hot halo gas (T $> 10^5 K, \rho_b/\bar{\rho}_b > 100$) and condensed gas (T < $10^5 K$, $\rho_b / \bar{\rho}_b > 100$). We find, in the diffuse regime, all the three simulation boxes reproduced a power-law ρ -T relation $T = T_0(1 + \delta)^{\gamma-1}$, but the low-resolution run has a larger power-law index γ , which may be relevant to the high overall Ly α transmission shown in Section 3. The pattern of gas distribution in the WHIM regime is different from simulation to simulation: most of WHIM in SIMBA-100 has $T \le 10^6$ K, though there is a small fraction of WHIM reaching a temperature of $10^7 - 10^8$ K, which can be attributed to the high resolution and large box size of SIMBA-100. In the 300-SIMBA high-resolution test run, we find a branch of WHIM gas spanning from $(\log_{10} \rho_b / \bar{\rho}_b, \log_{10} T) = (1, 6)$ to $(\log_{10} \rho_b / \bar{\rho}_b, \log_{10} T) = (0, 7)$, implying the effect of stronger jet feedback in 300-SIMBA. The branch, however, only contributes a negligible portion of the total gas mass. A similar trend is found in the 300-SIMBA low-resolution test run, but the limitation on resolution makes the pattern less notable. We conclude that the modification of feedback strength mainly leads to a population of WHIM gas with $T > 10^7$ K at redshift z = 2.5, and a lower resolution is likely to have an impact on the diffuse cold gas.

This paper has been typeset from a TEX/LATEX file prepared by the author.

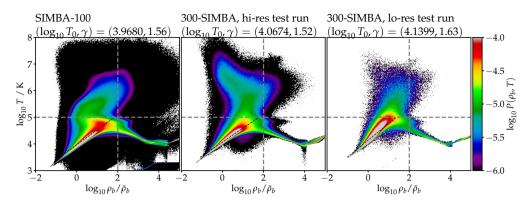


Figure C1. From left to right: the mass-weighted z = 2.5 temperature-density relation for SIMBA-100 and two (high resolution and low resolution) 300-SIMBA runs with ICs that are roughly at mean cosmic density. In each panel, the vertical grey dash line represents $\log_{10} \rho_b / \bar{\rho}_b = 2$ while the horizontal line is $T = 10^5$ K. The two dash lines divide the $\rho - T$ phase space into diffused cold gas (lower left), warm-hot intergalactic medium (WHIM, upper left), hot halo gas (upper right) and condensed gas (lower right). In each panel, we add a reference dashed line to emphasize the linear $\rho - T$ relation of the diffuse cold gas regime and list the best-fit parameters, $\log_{10} T_0$ (in Kelvin) and γ (defined in Section 1). All three panels show a similar pattern in the WHIM regime, while the low-resolution run has a distinct $\rho - T$ relation in the diffuse cold gas regime.